

# 2017

Season in Review



# **2017 FINAL NFL REGULAR-SEASON STANDINGS**

		Α	FC					N	IFC				
East Division							East Division			_			
*** =	<u>W</u> 13	<u>L</u> 3	<u>T</u> 0	Pct.	Pts	<u>OP</u>	* 51.11	<u>W</u> 13	<u>L</u> 3	<u>T</u> 0	Pct.	Pts	<u>OP</u>
*-New England				.813	458	296	*-Philadelphia				.813	457	295
y-Buffalo	6	10	0	.375	281	393	Dallas	9	7	0	.563	354	332
Miami	9	7	0	.563	302	359	Washington	7	9	0	.438	342	388
N.Y. Jets	5	11	0	.313	298	382	N.Y. Giants	3	13	0	.188	246	388
North Division							North Division						
	W	<u>L</u>	<u>T</u>	Pct.	<u>Pts</u>	<u>OP</u>		W	<u>L</u>	<u>T</u>	Pct.	<u>Pts</u>	<u>OP</u>
z-Pittsburgh	<u>W</u> 13	<u>L</u> 3	0	.813	406	308	z-Minnesota	<u>W</u> 13	<u>L</u> 3	0	.813	382	252
Baltimore	9	7	0	.563	395	303	Detroit	9	7	0	.563	410	376
Cincinnati	7	9	0	.438	290	349	Green Bay	7	9	0	.438	320	384
Cleveland	0	16	0	.000	234	410	Chicago	5	11	0	.313	264	320
South Division							South Division						
	W	L	<u>T</u>	Pct.	<u>Pts</u>	<u>OP</u>		W	L	Т	Pct.	<u>Pts</u>	<u>OP</u>
z-Jacksonville	<u>W</u> 10	<u>L</u> 6	0	.625	417	268	z-New Orleans	<u>W</u> 11	<u>L</u> 5	<u>T</u>	.688	448	326
y-Tennessee	9	7	0	.563	334	356	v-Carolina	11	5	0	.688	363	327
Índianapolis	4	12	0	.250	263	404	y-Atlanta	10	6	0	.625	353	315
Houston	4	12	0	.250	338	436	Tampa Bay	5	11	0	.313	335	382
West Division							West Division						
	w	1	т	Pct	<u>Pts</u>	<u>OP</u>		w	1	т	Pct.	<u>Pts</u>	<u>OP</u>
z-Kansas City	<u>W</u> 10	<u>L</u> 6	<u>T</u> 0	<u>Pct.</u> .625	415	339	z-L.A. Rams	<u>W</u> 11	<u>L</u> 5	<u>T</u> 0	.688	478	329
L.A. Chargers	9	7	Ö	.563	355	272	Seattle	9	7	Ö	.563	366	332
Oakland	6	10	Õ	.375	301	373	Arizona	8	8	Õ	.500	295	361
Denver	5	11	0	.313	289	382	San Francisco	6	10	0	.375	331	383

- y-Clinched Wild Card

# **AFC Seeds:**

- 1. New England (AFC East Champion)
- 2. Pittsburgh (AFC North Champion)
- 3. Jacksonville (AFC South Champion)
- 4. Kansas City (AFC West Champion)
- 5. Tennessee (Wild Card)
- 6. Buffalo (Wild Card)

# **NFC Seeds:**

- 1. Philadelphia (NFC East Champion)
- 2. Minnesota (NFC North Champion)
- 3. L.A. Rams (NFC West Champion)
- 4. New Orlean's (NFC South Champion)
- 5. Carolina (Wild Card)
- 6. Atlanta (Wild Card)

z-Clinched Division Title
\*-Clinched Division and Homefield Advantage

# PITTSBURGH STEELERS 2017 SEASON IN REVIEW

# **TABLE OF CONTENTS**

- · 2017 Final NFL Standings
- · 2017 Season at a Glance
- · Head Coach Mike Tomlin Bio
- · Tomlin Season-Ending Press Conference

#### 2017 Season In Review

- · Season-In-Review Notes
- Game Summaries
- · Steelers 2017 Attendance Facts
- AFC North Playoff Race Week-by-Week
- Steelers NFL Rankings
- · Steelers In Domes (since 1970)
- Steelers Rushing/Receiving Combinations
- · Steelers Quarterbacks Starting Records
- · Steelers All-Time Leaders

#### 2017 Final Rosters

- · Depth Chart/Final Rosters
- Roster Moves
- · How the 2017 Steelers Were Built

#### 2017 Steelers

Updated Bios, Supplemental Bios

#### 2017 Final Preseason Stats

- · Statistics (Offense/Def./Spec. Teams)
- Starting Lineups

#### 2017 Final Regular-Season Stats

- · Statistics (Offense/Def./Spec. Teams)
- · Starting Lineups, Player Participation
- · Individual Highs
- · Drive Engineering, Scoring Drives
- · Third/Fourth Down Conversions

#### 2017 Final Regular-Season Misc. Stats

- · Steelers/Opponents Long Plays
- Game-by-Game Off./Def./Spec. Teams
- · Top Individual Performances
- Opening Drives By-The-Half
- · Individual Statistics By-The-Half
- · Player Stats Breakdown
- Quarterback Sacks/Hurries/Pressures
- Passes Defensed/Blocked Kicks
- Forced Turnovers-Results/Game-By-Game
- · Weekly Rankings
- Opposing Quarterbacks vs. Steelers

# 2017 Final Postseason Stats

- Statistics (Offense/Def./Spec. Teams)
- Starting Lineups, Player Participation
- · Individual Highs
- Drive Engineering, Scoring Drives
- Third/Fourth Down Conversions

#### 2017 Final Postseason Misc. Stats

- · Steelers/Opponents Long Plays
- · Game-by-Game Off./Def./Spec. Teams
- Top Individual Performances
- · Opening Drives By-The-Half
- Individual Statistics By-The-Half
- Quarterback Sacks/Hurries/Pressures
- Passes Defensed/Blocked Kicks
- · Forced Turnovers-Results/Game-By-Game

# · Opposing Quarterbacks vs. Steelers Steelers Postseason History

- · Steelers In the Postseason
- · Steelers Postseason Experience
- · Steelers Postseason Record
- · Steelers Postseason Game Summaries

# **PITTSBURGH STEELERS 2017 SCHEDULE**

Preseason	(3-1)
-----------	-------

Friday, Aug. 11	at New York Giants	W, 20-12 (KDKA)
Sunday, Aug. 20	ATLANTA	W, 17-13 (KDKA)
Saturday, Aug. 26	INDIANAPOLIS	L, 19-15 (KDKA)
Thursday Aug 31	at Carolina	W 17-14 (KDKA)

Thursday, Aug. 31	at Carolina	W, 17-14 (KDKA)
Regular Season (13-3)		
Sunday, Sept. 10	@ Cleveland	W, 21-18 (CBS)
Sunday, Sept. 17	MINNESOTA	W, 26-9 (FOX)
Sunday, Sept. 24	@ Chicago	L, 23-17 OT (CBS)
Sunday, Oct. 1	@ Baltimore	W, 26-9 (CBS)
Sunday, Oct. 8	JACKSONVILLE	L, 30-9 (CBS)
Sunday, Oct. 15	@ Kansas City	W, 19-13 (CBS)
Sunday, Oct. 22	CINCINNATI	W, 29-14 (CBS)
Sunday, Oct. 29	@ Detroit	W, 20-15 (NBC)
Sunday, Nov. 5	BYE WEEK	
Sunday, Nov. 12	@ Indianapolis	W, 20-17 (CBS)
Thursday, Nov. 16	TENNESSEE	W, 40-17 (NBC/
		NFL Network/Amazon)
Sunday, Nov. 26	GREEN BAY	W, 31-28 (NBC)
Monday, Dec. 4	@ Cincinnati	W, 23-20 (ESPN)
Sunday, Dec. 10	BALTIMORE	W, 39-38 (NBC)
Sunday, Dec. 17	NEW ENGLAND	L, 27-24 (CBS)
Monday, Dec. 25	@ Houston	W, 34-6 (NBC/
		NFL Network/Amazon)
Sunday, Dec. 31	CLEVELAND	W, 28-24 (CBS)

# Postseason (0-1)

Sunday, Jan. 14 JACKSONVILLE L, 45-42 (CBS)

NOTE: All times are Eastern. Home games in **Bold/CAPS**.

**Steelers 2018 Home Opponents**: Baltimore Ravens, Cincinnati Bengals, Cleveland Browns, Atlanta Falcons, Carolina Panthers, Kansas City Chiefs, Los Angeles Chargers, New England Patriots

Steelers 2018 Away Opponents: Baltimore Ravens, Cincinnati Bengals, Cleveland Browns, Denver Broncos, Jacksonville Jaguars, New Orleans Saints, Oakland Raiders, Tampa Bay Buccaneers

# **2017 AFC NORTH FINAL STANDINGS**

	<u>W</u>	<u>L</u>	<u>T</u>	Pct.	<u>PF</u>	<u>PA</u>	<u>Home</u>	<u>Road</u>	<u>AFC</u>	<u>NFC</u>	<u>DIV</u>
z-Pittsburgh	13	3	0	.813	406	308	6-2	7-1	10-2	3-1	6-0
Baltimore	9	7	0	.563	395	303	5-3	4-4	7-5	2-2	3-3
Cincinnati	7	9	0	.438	290	349	4-4	3-5	6-6	1-3	3-3
Cleveland	0	16	0	.000	234	410	0-8	8-0	0-12	0-4	0-6

z - Clinched Division Title

www.steelers.com

# Mike Tomlin Head Coach

In his 11 seasons as head coach for the Pittsburgh Steelers, Tomlin accomplished many things that have never been done in the team's storied history. A franchise known for stability at the head coaching position, Tomlin ranks among the League's longest-tenured head coaches following the 2017 season.

Tomlin became the youngest head coach in NFL history to both coach in and win a Super Bowl when he led the Steelers to a 27-23 victory over the Arizona Cardinals in Super Bowl XLIII (36 years, 323 days). By winning the Super Bowl in only his second season as a head coach, he also became the fastest to win a Super Bowl title in Steelers history.

In his 11 years as head coach of the Steelers, Tomlin has led Pittsburgh to six AFC North titles, most recently in 2017, and has guided the Steelers to the playoffs eight times, including two trips to the Super Bowl (XLIII and XLV). Tomlin has won at least five home games in each of his first 11 years, including six at Heinz Field in 2017.

Tomlin has sent a total of 50 selections to the NFL's annual Pro Bowl, including the nine players who received Pro Bowl honors for the 2017 season. Additionally, Tomlin was appointed by Commissioner Roger Goodell to the NFL's Competition Committee in March 2013.

Tomlin is one of only seven coaches in league history to win a Super Bowl within his first two seasons as an NFL head coach. He is the only head coach in Steelers history to lead the team to two Super Bowls in his first four seasons at the helm, including an appearance against the Green Bay Packers in Super Bowl XLV. He is one of only two Steelers head coaches to win three division titles in his first four seasons.

Tomlin's 116-60 regular-season record (.659) is the best start in franchise history. He reached 100 career wins in the fewest games (157) in team history, and he became the eighth head coach in NFL history to reach 100 regular-season wins in their first 10 seasons. His 116 regular-season wins are the second-most wins by an NFL head coach in their first 11 seasons as a head coach, trailing only Hall of Fame coach Don Shula.

Over the past five seasons (2013-17), Tomlin has led the team to a 20-3 record in the month of December/January, which are the most wins in December/January over that span.

Tomlin is very active in the community and was recognized, along with his wife Kiya, in February 2013, by the Chuck Cooper Foundation with the Career Achievement in Leadership Diversity and Community Service Award. He has also been a spokesman for the Steelers' and UPMC Sports Medicine's "Don't Hit the Head, Don't Use the Head" program, which was in conjunction with USA Football's Heads Up program that promotes safety in all levels of football. Tomlin also participates in the annual ManUp Pittsburgh conference which encourages local men to be better fathers and role models.

In 2017, Tomlin led the Steelers to a 13-3 record, including a 6-0 sweep of the AFC North, securing his sixth division title and a No. 2 seed in the AFC for the postseason. The team's 13 wins marks the most wins in a single season in the Tomlin era.

Under Tomlin's guidance, quarterback Ben Roethlisberger became the eighth quarterback in NFL history to reach 50,000 passing yards, finishing the season with a career total of 51,065. Wide receiver Antonio Brown was voted team MVP for his outstanding performance and became the first Steeler to earn the honor four times (2011, '13, '15 and '17). Brown led the league with 1,533 receiving yards and set an NFL record for the most receptions (582) and receiving yards (7,848) by a player in any five-year span in League history. For the second-straight season, running back Le'Veon Bell led the AFC in scrimmage yards per game (129.7) and surpassed his own Steelers single-season record for receptions by a running back with 85. Defensively, the team led the NFL and set a Steelers single-season record with 56 sacks in 2017.

For their efforts, Roethlisberger, Brown and Bell were named to the Pro Bowl along with kicker Chris Boswell, linebacker Ryan Shazier, and offensive linemen David DeCastro, Maurkice Pouncey and Alejandro Villanueva. Brown, Bell and DeCastro were also named AP All-Pro, along with defensive end Cameron Heyward. Heyward was also added to the Pro Bowl roster prior to the game.

The Steelers finished with an 11-5 record in 2016, and won each of the team's final seven regular-season games, to secure the AFC North title and No. 3 seed in the AFC for the postseason. It marked the fifth time Tomlin led the Steelers to at least 11 wins in the regular season. Pittsburgh won its first two postseason games, vs. Miami in an AFC Wild Card Game and at Kansas City in an AFC Divisional Playoff, before falling to the New England Patriots in the AFC Championship Game.

Running back Le'Veon Bell was voted the Steelers' MVP for his 2016 efforts. He led the NFL in scrimmage yards per game (157.0), and he became the fastest player in NFL history to reach 3,000 rushing yards and 1,500 receiving yards in his career (38 games). In the Steelers' Week 14 victory at Buffalo in 2016, Bell set the single-game team record with 236 rushing yards and tied the single-game team mark with three rushing touchdowns.

Roethlisberger and Brown continued to etch their names in NFL history. Roethlisberger finished the season with the ninth-most passing touchdowns in NFL history (301) and the 10th-most passing yards in NFL history (46,814). Brown set numerous NFL records, including one for the most receptions in a player's first 100 career regular-season games (622) and one for the most receptions in NFL history by a player in any four-year span (481).

Despite significant injuries to multiple starters during the 2015 season, the Steelers finished with a 10-6 record (2nd in the AFC North) and advanced to the Divisional Round of the playoffs. The Steelers finished third in the NFL in total offense (1st in the AFC), while the defense posted 48 sacks under first-year defensive coordinator Keith Butler. The 48 sacks were the third most in the NFL in 2015.

In 2014, Tomlin orchestrated one of the top offensive outputs in team history. The Steelers broke numerous offensive records, including points scored (436), total yards (6,577), passing yards/game (301.6) and total first downs (379). On an individual basis in 2014, Tomlin guided Roethlisberger, Brown and Bell – who all made the Pro Bowl – to record-setting years.

Arguably one of his best coaching performances may have come in the second half of the 2013 season. Despite an 0-4 and 2-6 start to the season, the Steelers finished the regular season surging to a 6-2 second-half record, falling just short of the playoffs.

In 2012, Tomlin led the Steelers to a 27-10 victory over the New York Jets in the home opener, becoming the first coach in team history to win his first six home openers. The Steelers finished the season with the top-ranked overall defense (275.8 yards/game) and finished first in passing defense (185.2 yards/game).

In 2011, Tomlin led the Steelers to a 12-4 record, marking the second straight season the team posted 12 wins, which was only the second time in team history it had been achieved. The Steelers finished the season with the top-ranked total defense (271.8 ypg) and scoring defense (14.2 ppg). Pittsburgh posted a 7-1 record at home in 2011, for the second time in Tomlin's career (2007). He also had five players (Roethlisberger, Mike Wallace, Maurkice Pouncey, Troy Polamalu and Brown) selected to the Pro Bowl following the season.

Tomlin's seven road wins during the 2010 regular season tied a Steelers record previously set in 1978 and 2004. The Steelers finished second in total defense under Tomlin's guidance in 2010, allowing only 276.8 yards per game. Pittsburgh led the NFL and set a team record in rushing defense, yielding only 62.8 yards per game (1,004 yards), the third-best total in NFL history dating back to 1970. The Steelers also established an NFL record in 2010 by not allowing an opponent to rush for more than 75 yards in any of their first eight games during the regular season.

In all, the Steelers' defense led the NFL in 2010 in rushing yards allowed (62.8 yds./game), points allowed (232), touchdowns (22), quarterback sacks (48), rushing average (3.0), yards per play (4.5) and yards allowed on first down (4.08). It finished second in the league in passing average (6.31), turnover advantage (+14) and red-zone efficiency (40.0, tied).

Under Tomlin, the Steelers broke new ground on offense in 2009. Pittsburgh's offense ranked seventh in the NFL (ninth passing, 19th rushing) but became the first unit in team history to boast a 4,000-yard passer (Roethlisberger), two 1,000-yard receivers (Hines Ward, Santonio Holmes) and a 1,000-yard rusher (Rashard Mendenhall) in the same season. Pittsburgh's defense ranked fifth in the NFL (third vs. run, 16th vs. pass) while leading the AFC and finishing one shy of the NFL lead with 47 quarterback sacks.

The Steelers continued to be dominant at Heinz Field under Tomlin in 2009. Pittsburgh finished with a 6-2 home record after finishing 7-1 (2007) and 6-2 (2008) at home during Tomlin's first two seasons.

Tomlin finished the 2008 season with a 12-4 record and his second consecutive AFC North Division title, becoming the only Steelers head coach to win division crowns in each of his first two seasons. He also set a record with 22 regular-season wins in his first two years at the helm and is the only Steelers head coach to win at least 10 games in each of his first two seasons. Tomlin's .688 winning percentage (22-10) after two years is the best in Steelers history.

The Steelers' defense was dominant under Tomlin's guidance in 2008, leading the NFL in total defense (237.2), pass defense (156.9), points per game (13.9), total yards per play (3.9), rushing yards per attempt (3.3), passing yards per attempt (4.7) and third-down efficiency (31.4), while finishing second in rushing defense (80.3).

Tomlin led the Steelers to a 10-6 record in 2007 and became just the second coach in team history to post a winning record, win a division title and earn a playoff berth in his inaugural season. Tomlin began his head coaching career by becoming only the second Steelers head coach to win his first three games. During 2007, the Steelers became just the fifth team in NFL history to win their first four home games by at least 20 points.

Tomlin guided the Steelers to the NFL's top-ranked defense in 2007, yielding only 266.4 yards per game. The Steelers' defense ranked third in the NFL against both the run (89.9 avg.) and the pass (176.5 avg.), and finished third in the league in total yards allowed per play (4.6). Pittsburgh's defense led the NFL in passing yards per play (5.7) and first downs allowed per game (15.6), and finished second in the league in points allowed per game (16.8).

The Steelers' offense finished third in the NFL in rushing (135.5 avg.) during Tomlin's first season, sparked by Willie Parker, who led the league in rushing before injuring his leg in Week 16. Roethlisberger enjoyed a record-setting season during Tomlin's first year, establishing new team records for touchdown passes (32) and passer rating (104.1) while earning his first career Pro Bowl appearance.

Tomlin was the NFL's second-youngest head coach in 2007, and he became only the second Steelers coach in team history to win at least 10 games during his first year at the helm. The Steelers posted a 7-1 record at home in 2007 and were 5-1 in the AFC North (3-0 at home).

Tomlin spent the 2006 season as the Minnesota Vikings' defensive coordinator. That season, the Vikings ranked eighth in the NFL in total defense and first against the run while not allowing a 100-yard rusher the entire season.

Tomlin was the defensive backs coach with the Tampa Bay Buccaneers from 2001-05. In 2002, Tomlin guided one of the most productive defensive backfields in the NFL, culminating with its performance in Super Bowl XXXVII. The secondary recorded four of the team's five interceptions, returning two for touchdowns, to help Tampa Bay capture the franchise's first Super Bowl title.

Before joining Tampa Bay's staff, Tomlin served two seasons as the defensive backs coach at the University of Cincinnati (1999-00). He took over a secondary that ranked 111th in the nation in pass defense in 1998 and helped them improve to 61st overall in his first season. Under Tomlin's direction in 2000, the Bearcats ranked eighth in the nation in interceptions as well as fourth nationally in total turnovers.

Prior to joining the Cincinnati staff, Tomlin had a short stint on the coaching staff at Tennessee-Martin and then spent two seasons at Arkansas State, coaching wide receivers in 1997 before switching to defensive backs in 1998.

Tomlin spent the 1996 season as a graduate assistant at the University of Memphis, where he worked with the Tiger defensive backs and special teams units. He began his coaching career in 1995 as wide receivers coach at Virginia Military Institute.

Tomlin was a three-year starter at wide receiver at William & Mary (1990-94) and finished his career with 101 receptions for 2,054 yards and 20 touchdown catches. A first-team All-Yankee Conference selection in 1994, he established a school record with a 20.2 yards-per-catch average.



Opening Statement: Good afternoon. We met as a football team yesterday at two o'clock and basically the outline of that meeting was it was a very disappointing end to an outstanding season. We talked about that some. We talked about the game. We talked about how we move forward individually and collectively. We also talked about the appreciation for the journey that we were able to walk. I'd probably like to just start with that. I am extremely appreciative of these players and coaches of their efforts. It was a wild, challenging and fun ride as it always is. I'm appreciative of the support we get from our fans and this city. I'm appreciative of those things. We had a wild ride. We were able to accomplish a lot of things. Some things that we set out to do. We realize that our ball goes through the AFC North. We met the charge in that regard. We wanted to position ourselves as strongly as we could in playoff football to make the ball go through Pittsburgh, [Pa]. We were able to get a bye and that nature. It ended the way it ended, and looking back at it, there's nothing that we can do about that but learn from the experience. We didn't play winning football last weekend and there are consequences to that. We understand that. Oftentimes the people who care about us talk about putting perspective on it, it not being the most important thing in the world and so forth. I get that, they get that, but it doesn't lessen the will that we have. The commitment that we have toward and that is blessing and for that I am thankful. They are thankful, but it also doesn't lessen the hurt that comes with it. When you are not successful and we've learned to embrace that element of it, too, because it is real. So, at the appropriate time they will all process it in their own ways. We will, too. Hopefully that strengthens us for our next journey. We understand that some of us will be on this journey and some of us are not. That is the nature of it. That's why we have the type of urgency that we have. That is why we have the type of appreciation for what one another is willing to do in the midst of the journey. Those of us that have been on multiple journeys we know that none of them are the same. That there are always going to be changes and that is just life but it's also life from football and we embrace that. We are going through our same end of the year type procedures that we go through. Exit meetings and physicals and so forth. Starting the assessment process. How we end this is very critical in terms of how we behind the next one so you do not want to be in a hurry to end it even though it can be uncomfortable and painful and so forth. It's important that we turn the stones over and gather information and really assess. So that is what we are in the process of what we are doing. It's not a short process and by no means in the business of rushing it. I started this morning meeting with rookie players first and assess what has transpired with them and building from there. It will continue. We have medical things we need to address. I do not have a lot of details there. Some of you guys know that guys are dealing with ongoing things. Some of those things may have been scheduled. One that comes to mind I think Tyler Matakevich is scheduled for shoulder surgery on Wednesday. Some of the other stuff is obviously a lot more tentative. We have to check those boxes as well and we will but simply just going through the normal procedure and not underscoring that. It's important that we do a good job of that because really defines the start of the next journey. And let's face it, that's all we have because this journey is over. There is formality in it and as abruptly as it ends, we understand it and embrace it.

# Do you expect your coaching staff to come back next year?

I don't know where these roads are going to lead. Some conversations need to be had. Some contracts are up, some contracts aren't. I am not ready to discuss that at this point. Part of gaining that understanding is those conversations and so forth so you'll hear about them as they unfold. I'm sure if there is anything to be heard but not there yet, no.

# Re: Ben Roethlisberger and Todd Haley's relationship moving forward:

I'm gathering information on all relationships and things of that nature. That's what this assessment is about, so I'm not ready to state opinions about the nature of any of our relationships whether I'm assessing in terms of what transpired or what's going to transpire moving forward. That is the process that I am in right now.



# Are you happy with the way the offense has developed with Todd Haley?

Again, I'm not going to have a lot of definitive answers for you guys because I don't want to provide you misinformation. Some of the things, some of the details, whether we are talking about offense or defense or special teams, or roads within it or personnel, I have very definitive positions on and information about. Some of it I understand that I am not privy to all circumstances and information during a course of a journey, so I'm letting others deliver information to me. I'm gathering information. I'm providing information to help to those individuals that I am talking to in terms of what they need to do. It's all a good process for me – one that I take very seriously and look forward to learning and gathering. So some of these things I'm just not quite frankly ready to talk about it in really strong ways at this point.

## What criteria do you use when evaluating a coaching staff?

We are all a product of the end result. It starts there, whether it is players or coaches. We are what the record says we are so it starts there but then it's also you're will. Players and coaches, what are you willing to do. I know what you are capable of or I have a pretty good assessment of what men are capable but what you are capable of very rarely defines you in this business whether you are a player or coach. What you are willing to do is what defines you and what you are willing to do on a consistent basis. How selfless are you? How willing are you to put our goals and agenda in front of anything that might be on your checklist of to do list so those are general things that assess of all people that put their hand into the pile with. Whether it is player, coach, support personnel, training staff, equipment staff, medical staff. I take really generally the same approach to evaluate all people.

# Is Hines Ward in line to replace Richard Mann as a receiver coach?

Again, I'm not willing to talk about anybody being in line for anything. I have yet to visit with Richard Mann. So that's where it starts for me.

## What is the status of Mike Munchak and the Arizona Cardinals?

He's been on an interview. I don't know what's next or if there is anything next. Oftentimes those people hold those cards and they are probably equipped to answer that than myself for sure.

# Do you think some of the Patriots success comes from the ability to make other teams obsess over them?

I don't know that. That's not tangible. That is somewhat mystical. I don't know how you measure that. I know they do some tangible things well that need to be addressed and that probably has a lot to do with why they are successful.

With Ben Roethlisberger coming back does that help go into your preparation in the offseason? Ben is under contract so we proceed with that assumption. We proceeded with that assumption a year ago.

## Would you make the quarterback sneak more a part of the offense?

That's one of the best things about that guy. His will is continually on display particularly at those critical moments. He wants to be the guy. He wants to be the reason why. I work to not discipline that, I encourage that, I appreciate that but then we make decisions that we deem appropriate in circumstances so it may include what you talked about. It may not include what you talked about. Sometimes coming to those decisions has nothing to do with his skillset or what he is willing to do. It might just be based on what the opponent does. Those are decisions that we have to make. It's really not anything extraordinary about it. It's just a part of ball.

In retrospect, did Le'Veon Bell's contract holdout cause him to start slowly at all?



He's better equipped to answer that than I am. I thought he played great. I thought it was exemplified by the consistency of his play over the course of the season and the fact that he's First Team All-Pro. You can judge from there.

# Why have you guys gone away from the quarterback sneak?

I don't know that we have. Whether or not we choose to call it in a specific moment is up for debate, but to suggest that there's a resistance to it in concept, I'm not willing to say that.

## Would you like the players to be less active on social media or talking before games?

I have teenage kids who are 16 and 17, so I understand that that's a part of this world. It's not the world I grew up in. I'm 45, so I'm learning to understand it, learning to do it in the appropriate ways. I think that's the discussion. I think that's the realistic discussion, whether we're talking about young players or we're just talking about young people. Social media and the things that come with it aren't going anywhere, and 45-year-olds like myself that work to understand it and understand the positive aspects of it and work to train younger people to utilize it and utilize it for good. I think that's the discussion.

# How much of an issue will it be for you not to attend the Senior Bowl with your staff because of the Pro Bowl?

We lose something there, but we lost something there because we were playing a year ago. So, I didn't necessarily plan to be in Mobile, [Ala.].

# What goes into the thinking of some of the 4th-and-1 calls and the on-side kick?

I know analytically they probably fall into the lower percentages and things of that nature, but if I err, I'm always going to err on the side of taking action to win. I think my guys know that about me. I think more importantly than knowing that about me, they expect that from me. I don't fear failure. I'm going to do what's required to pursue victory, even if it comes across as unconventional. I'm certainly not going to steer away from decision-making for fear of ridicule. Those guys put a lot on the line when we step in stadiums to play. I, in turn, am responsible to put a lot on the line and embrace doing so. So, I understand when things don't work out, there's criticisms that are associated with it. I embrace that, but I go to work every day with men who lay a lot on the line when they step in stadiums as well. And I'm just going to provide the same efforts that they provide me.

How helpful is it to have a guy like Shaun Sarrett if offensive line coach Mike Munchak does leave? I'm not anticipating and getting into that dance. You can dance that dance. I'm in assessment mode. We've got some good people here, people who work hard. I'm appreciative of that. These are necessary conversations that go on this time of year. Whether someone goes or stays and so forth. Very natural in our business. I just don't have a lot of detail at this juncture.

# What is Richard Mann's legacy to you?

We've covered a lot of ground together. The first world championship I was a part of, I was a secondary coach, he was a wide outs coach, so obviously there's a cooperative workspace there. I was a young assistant. He was a seasoned assistant. It's been a pleasure to work with that guy on a lot of fronts, but professionally, personally, I've learned a lot from him. I also realize that efforts from guys like him have provided opportunities for guys like me. When he was coming up, I'm sure, carving out a niche for himself in this business, opportunities like I had weren't afforded to African American coaches. And so, I'm appreciative of guys like Richard Mann on a lot of levels, not only in terms of what he's done and what he's capable of doing, but maybe some of the hurdles that he overcame provided opportunities for guys like me and I'm sensitive and appreciative of that and on that level as well.



# What do you say to the perception that you were looking ahead to opponents this year?

I can't worry about those things, guys. One of the things that's changing in our business is the attention, the media attention, and part of it is the development of social media and things of that nature. So, I'm fortunate enough and I've been in it long enough that I realize that it's changing in some ways and some of the norms are changing, and we've got to change with it. And so, I'm less resistant to old norms. I'm not worried about those type of things because they're irrelevant. The amount of attention that we all get is 10-fold what it was 10, 15 years ago. To try to keep that Jell-O in the box is a waste of time, and really kind of fruitless. We don't spend a lot of time worrying what's said about us or misinterpretations of what we say. We simply go about our work, and what's important is what we say to one another. If it doesn't come from one man to another, we don't give it much thought or attention, we don't. We realize oftentimes it may create a storm around us, but that's not us. We don't care. We can't care. We can't control it anyway. It's an impossibility in today's professional sports climate. So that's my soapbox.

# How do you change with the times?

I care less. We focus on what we do in preparation and ultimately our play, and we understand it as such. Some of it quite frankly is just, you know, a joke. I could get asked about something in here and I could say I have no comment, and then it's like, well, I denied something. No, I just didn't have a comment. I can't dance that dance. I can't waste time in my day worried about that. There's too much real stuff going on, tangible things, preparation things, role things, workplace things that are real as opposed to perceived or interpreted or potential. That's just how it is. I'm sure we're not different from anybody else in that light. We're probably more upfront in talking about it than the others, but that's just how we chose to deal with it. People have different modes of operation in terms of dealing with the things that they deal with in this business, things that are part of this business. That's just our developing mentality. We're just not overly concerned with things that you might think we would be because it's a waste of our time.

# Cameron Heyward expressed that he was disappointed that the team didn't go further this year dawning their patches in honor of late owner Ambassador Dan Rooney, but that there is enough to pull on there for next year, too. Do you feel the same way?

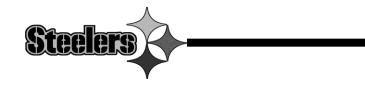
We cannot win enough games to pay tribute to that man. We can't stack enough Lombardi Trophies in there to adequately pay tribute to that man. So, I share his sentiments, but if the confetti would've rained on us and we would've walked off with the Lombardi, it still probably doesn't express my appreciation for all that he's given me. Everybody has an opinion, everybody has a perception, and I respect that. But what he's provided me personally, I can't win enough games, I can't win enough championships. That was just a symbol of our appreciation for the standard he's provided us, the legacy he's provided us, the leadership, friendship, whatever he's provided us. It was a token of our appreciation. The outcome of games and stuff are not going to meet the standard.

# Mike Mitchell, according to the Jaguars, was yelling stuff outside their locker room. Is that something that shouldn't happen?

I'm not commenting on stuff like that. That's part of what I was talking about in today's climate that's really kind of irrelevant to me. I'd imagine Jacksonville isn't concerned about it as they prepare to play New England, so what are we talking about.

# Yesterday, Martavis Bryant made it clear that he felt a change in the middle of the season and he wants to stay here. What did you see change with him in that time?

It was just a natural evolution of understanding the roles and the development roles that happen over the course of a season whether it's him or anyone else. Part of being a team on the rise is each man gaining understanding in those areas and embracing it and making it special. What he went through isn't any



different than what these guys go through. Some of it is more public that others. Some of it's not. That's the journey of the season.

# Re: The opportunity for you to coach in the Pro Bowl:

I'm really excited about it. To get an opportunity to work with guys who are honored as the best in the business, to spend some intimate moments with them, to enjoy them – it's awesome. I haven't been to the Pro Bowl in a lot of years. It's a great environment to be in. To spend time with the best in the world at what they do, to watch that comradery, to be a part of that is a special thing and an honor.

## How many of your players do you expect to be coaching in the Pro Bowl?

I haven't thought a lot about it. I guess I'll find out or get thinking along those lines here as it gets closer. I think I fly out next Tuesday. In the meantime, I've just really been focused on some of this housekeeping that we've been talking about over the last 24-48 hours.

# Do you have any more information on Ryan Shazier?

Nothing has changed there. He's fighting and fighting every day. We're probably going to have more time to support him, and I'm sure guys are doing that. It's less formal and just more appropriate right now. He's a teammate and a brother. Guys have acted appropriately so. The 2017 season is over, but obviously he's in the midst of a fight, and we're going to continue to support him daily in that.

# Before the final touchdown, were you happy with the pace that the offense moved on the field?

The pace was necessary. Obviously, it was uncomfortable because of the game circumstance. Sometimes you've got no control over it because of positions that you put yourself in. We were moving at as good of pace as we could, but obviously the position we were in was not ideal.



# 2017 Season In Review

- ♦ Season-In-Review Notes
- Game Summaries
- ♦ Steelers 2017 Attendance Facts
- ★ AFC North Playoff Race Week-by-Week
- ♦ Steelers NFL Rankings
- → Steelers in Domes (Since 1970)
- ★ Steelers Rushing/Receiving Combinations
- ★ Steelers Quarterbacks Starting Records
- **♦ Steelers All-Time Leaders**



# **2017 HONORS AND AWARDS**

The 2017 Steelers led all NFL teams in Pro Bowl selections (eight) and Player of the Week honors (nine). The team's nine Player of the Week selections in 2017 are the most by the Steelers in team history, surpassing the previous mark of eight set in 2004.

#### Le'Veon Bell

- 2018 Pro Bowl Selection
- Associated Press All-Pro First-Team (Flex)
- · Associated Press All-Pro Second-Team (RB)
- PFWA All-NFL and All-AFC Team
- FedEx Ground Player of the Week (Week 4)
- AFC Offensive Player of the Week (Week 6)
- AFC Offensive Player of the Month (December)

#### **Chris Boswell**

- 2018 Pro Bowl Selection
- AFC Special Teams Player of the Week (Week 13)

## Antonio Brown

- 2018 Pro Bowl Selection
- Associated Press All-Pro First-Team
- Steelers' MVP
- PFWA All-NFL and All-AFC Team
- AFC Offensive Player of the Week (Week 11)
- Castrol Edge Clutch Performer of the Week (Week 12)

#### Artie Burns

Ed Block Courage Award

#### **David DeCastro**

- 2018 Pro Bowl Selection
- Associated Press All-Pro First-Team
- PFWA All-NFL and All-AFC Team
- Pro Football Writers' "The Chief Award"

#### **Cameron Heyward**

- Associated Press All-Pro First-Team
- AFC Defensive Player of the Week (Week 4)
- AFC Defensive Player of the Week (Week 12)

#### Mike Hilton

AFC Defensive Player of the Week (Week 16)

#### **Maurkice Pouncey**

- 2018 Pro Bowl Selection
- PFWA All-AFC Team

#### Ben Roethlisberger

- 2018 Pro Bowl Selection
- AFC Offensive Player of the Week (Week 14)
- FedEx Air Player of the Week (Week 14)

#### Ryan Shazier

- 2018 Pro Bowl Selection
- PFWA All-AFC Team

#### JuJu Smith-Schuster

- PFWA All-Rookie Team
- AFC Offensive Player of the Week (Week 8)
- AFC Special Teams Player of the Week (Week 17)
- Joe Greene Great Performance Award

## Alejandro Villanueva

- 2018 Pro Bowl Selection
- PFWA All-AFC Team

#### T.J. Watt

PFWA All-Rookie Team

# A TRIBUTE TO DAN ROONEY

Throughout the 2017 season, Steelers players wore a patch on the right side of their jerseys in memory of the late Chairman Ambassador Dan Rooney. The patch - with Rooney's initials - DMR - which stands for Daniel Milton Rooney is lovingly enveloped in black and gold shamrock to honor, remember and show love and



respect for the man who was more than an owner, but family to the players.

# STEELERS PRONUNCIATION GUIDE

Tyson Alualu	(AH-loo AH-loo)
Le'Veon Bell	(Lay-vee-on)
Anthony Chickillo	(Chick-il-oh)
Matt Feiler	(Fy-ler)
Ramon Foster	(Ruh-moan)
Javon Hargrave	(Jay-von)
Tyler Matakevich	(Matt-uh-kev-ich)
Stevan Ridley	(Steven)
Ben Roethlisberger	(Roth-lis-ber-ger)
Stephon Tuitt	(Steff-on Too-it)

# **2017 SCHEDULE NOTES**

The Steelers won each of their five regular-season primetime games of 2017:

- Week 8: Sunday Night Football at Detroit, W 20-15
- Week 11: Thursday Night Football vs. Tennessee, W 40-17
- Week 12: Sunday Night Football vs. Green Bay, W 38-21
- Week 13: Monday Night Football at Cincinnati, W 23-20
- Week 14: Sunday Night Football vs. Baltimore, W 39-38

For the second consecutive year, and for the second time in franchise history, the Steelers played on Christmas Day. Pittsburgh traveled to Houston for a Monday, Dec. 25, matchup at the Texans (W, 34-6).

The Steelers' bye week took place on Nov. 5 (Week 9).

# THE ROAD LESS TRAVELED

The Steelers logged just 6,694 miles traveled during the 2017 season - the fewest miles among all 32 NFL teams:

#### **FEWEST MILES TRAVELED IN 2017**

<u>TEAM</u>	NUMBER OF MILES TRAVELED
Pittsburgh	6,694
Cincinnati	7,662
Green Bay	8,074
Detroit	8,218
Chicago	8,318

Based on the estimated round-trip distance for every regular-season road game

# **THE STEELERS IN 2017**

Overall: At Home: On the Road: Neutral:	Regular Season 13-3 6-2 7-1 0-0	Post Season 0-1 0-1 0-0 0-0
By Month: September October November December January	2-1 4-1 3-0 4-1 0-0	0-0 0-0 0-0 0-0 0-1
vs. AFC: vs. AFC North vs. AFC East vs. AFC South vs. AFC West	<b>10-2</b> 6-0 0-1 3-1 1-0	<b>0-1</b> 0-0 0-0 0-1 0-0
vs. NFC: vs. NFC East vs. NFC North vs. NFC South vs. NFC West	<b>3-1</b> 0-0 3-1 0-0 0-0	<b>0-0</b> 0-0 0-0 0-0 0-0
When:  When Scoring First: When Opponent Scored First: When Scoring 20 or More Points: When Scoring Less Than 20 Points: When Leading after the first quarter: When Trailing after the first quarter: When Tied after the first quarter: When Leading at the Half: When Trailing at the Half: When Tied at the Half: When Leading after three quarters: When Trailing after three quarters: When Trailing after three quarters: When Tied after three quarters: When Outrushing the Opponent: With 35 or More Rushing Attempts: With Less Than 25 Passing Attempts: When Led in Time of Possession: When Trailed in Time of Possession:	10-1 2-2 12-1 1-2 6-1 3-1 4-1 9-1 3-2 1-0 9-1 3-2 1-0 9-1 3-0 0-0 8-2 5-1	0-0 0-1 0-1 0-0 0-0 0-1 0-0 0-1 0-0 0-1 0-0 0-0
On Turf: On Grass:  When led in Takeaway/Turnover Ratio: When even in Takeaway/Turnover Ratio: When trailed in Takeaway/Turnover Ratio: With an Individual 100-Yard Rusher: With an Individual 300-Yard Passer: With an Individual 100-Yard Receiver: With an Ind. Opponent 100-Yard Rusher: With an Ind. Opponent 300-Yard Passer: With an Ind. Opponent 100-Yard Receiver:	4-0 9-3 6-0 4-2 3-1 3-1 8-3 2-2 2-0 4-1	0-0 0-1 0-0 0-0 0-1 0-0 0-1 0-1 0-0 0-0
When winning the coin toss: When losing the coin toss: When playing outdoors: When playing indoors: In overtime games:	7-1 6-2 10-3 3-0 0-1	0-1 0-0 0-1 0-0 0-0

# **STEELERS HALL OF HONOR**

The Steelers announced their inaugural Hall of Honor class on Aug. 29 at an event in the PNC Champions Club at Heinz Field. Twenty-seven members were announced in the class who were inducted during a formal ceremony during Alumni Weekend, Nov. 25-26. The inaugural class was introduced during halftime of the Steelers Sunday Night Football game vs. the Green Bay Packers in Week 12.

The inaugural class includes the following (in alphabetical order):

- Jerome Bettis
- Mel Blount
- Terry Bradshaw
- Jack Butler
- · Dermontti Dawson
- Bill Dudley
- Joe Greene
- Kevin Greene
- L.C. Greenwood
- Jack Ham
- Franco Harris
- Dick Hoak
- John Henry Johnson
- Walt Kiesling
- Jack Lambert
- Bobby Layne
- John McNally
- Chuck Noll
- Arthur J. Rooney, Sr.
- Daniel M. Rooney
- Andy Russell
- · Donnie Shell
- John Stallworth
- Ernie Stautner
- Lynn Swann
- Mike Webster
- Rod Woodson

Each inductee received a replica of a solid steel football, which will replicate the original that was given to Steelers' founder Art Rooney Sr. by the United States Steel Corporation and United Steel Workers in 1982 on the occasion of the team's 50th Season.

They are part of a display to be located inside the FedEx Great Hall at Heinz Field.

The Steelers announced plans for a Hall of Honor on Aug. 1. The Hall of Honor will induct former players, coaches, and front office personnel who were integral in creating and sustaining the franchise's success dating back to when the team was founded in 1933.

# STEELERS CLAIM THE NORTH

With a 39-38 win in Week 14 vs. the Baltimore Ravens, the Pittsburgh Steelers clinched the 2017 AFC North division crown.

Pittsburgh secured the AFC North division title for the eighth time since NFL realignment in 2002 - the most among division teams (Pittsburgh: 8, Baltimore: 4 and Cincinnati: 4).

The Steelers are one of the most successful teams in NFL history. The team's 23 division titles, 30 playoff berths and 36 postseason wins are the most since the AFL-NFL merger in 1970:

#### **DIVISION TITLES**

SINCE THE 1970	AFL-NFL MERGER
<u>TEAM</u>	<b>DIVISION TITLES</b>

Pittsburgh Steelers23Dallas Cowboys19New England Patriots19San Francisco 49ers19Minnesota Vikings18

#### **PLAYOFF BERTHS**

# SINCE THE 1970 AFL-NFL MERGER

<u>TEAM</u>	<b>PLAYOFF BERTHS</b>
Pittsburgh Steelers	30
Dallas Cowboys	28
Minnesota Vikings	27
New England Patriots	24
San Francisco 49ers	24
Miami Dolphins	23
Baltimore/Indianapolis Colts	22
Denver Broncos	22

#### **POSTSEASON WINS**

# SINCE THE 1970 AFL-NFL MERGER

<u>TEAM</u>	<b>PLAYOFF WINS</b>
Pittsburgh Steelers	36
Dallas Cowboys	33
New England	32
San Francisco	30
Denver	23

# STEELERS IN THE DIVISIONAL

The Pittsburgh Steelers made their 27th appearance in an NFL Divisional Playoff game when they hosted the Jacksonville Jaguars on Sunday, Jan. 14 at Heinz Field (L, 45-42).

Pittsburgh owns a 16-10 record in its 26 Divisional Playoff games:

<u>DATE</u>	<u>OPPONENT</u>	RESULT
12/21/47	vs. Philadelphia Eagles	L, 21-0
12/23/72	vs. Oakland Raiders	W, 13-7
12/22/73	at Oakland Raiders	L, 33-14
12/22/74	vs. Buffalo Bills	W, 32-14
12/27/75	vs. Baltimore Colts	W, 28-10
12/19/76	at Baltimore Colts	W, 40-14
12/24/77	at Denver Broncos	L, 34-21
12/30/78	vs. Denver Broncos	W, 33-10
12/30/79	vs. Miami Dolphins	W, 34-14
1/1/84	at Los Angeles Raiders	L, 38-10
12/30/84	at Denver Broncos	W, 24-17
1/7/90	at Denver Broncos	L, 24-23
1/9/93	vs. Buffalo Bills	L, 24-3
1/7/95	vs. Cleveland Browns	W, 29-9
1/6/96	vs. Buffalo Bills	W, 40-21
1/5/97	at New England Patriots	L, 28-3
1/3/98	vs. New England Patriots	W, 7-6
1/20/02	vs. Baltimore Ravens	W, 27-10
1/11/03	at Tennessee Titans	L, 34-31 (OT)
1/15/05	vs. New York Jets	W, 20-17 (OT)
1/15/06	at Indianapolis Colts	W, 21-18
1/11/09	vs. San Diego Chargers	W, 35-24
1/15/11	vs. Baltimore Ravens	W, 31-24
1/17/16	at Denver Broncos	L, 23-16
1/15/17	at Kansas City Chiefs	W, 18-6
1/14/18	vs. Jacksonville Jaguars	L, 45-42
TOTAL		16-10 (.615)

# **STEELERS VS. TEAMS: PLAYOFFS**

<u>TEAM</u>	RECORD	Pct.
Baltimore/Indianapolis Colts	5-0	1.000
Cincinnati Bengals	2-0	1.000
Cleveland Browns	2-0	1.000
New York Jets	2-0	1.000
Arizona Cardinals**	1-0	1.000
Los Angeles Rams**	1-0	1.000
Minnesota Vikings**	1-0	1.000
Seattle Seahawks**	1-0	1.000
Baltimore Ravens	3-1	.750
Houston Oilers/Tennessee Titans	3-1	.750
Buffalo Bills	2-1	.667
Dallas Cowboys**	2-1	.667
Kansas City Chiefs	1-1	.500
Miami Dolphins	2-2	.500
Oakland/Los Angeles Raiders	3-3	.500
Denver Broncos	3-5	.375
San Diego Chargers	1-2	.333
New England Patriots	1-4	.200
Green Bay Packers**	0-1	.000
Detroit Lions	0-1	.000
Philadelphia Eagles*	0-1	.000
Jacksonville Jaguars	0-2	.000
Total	36-26	.581

<sup>\* 1947</sup> Eastern Division playoff game.

# **STEELERS PLAYOFF OT GAMES**

Pittsburgh's last overtime playoff game - a loss at Denver in a 2011 Wild Card - was the team's fifth overtime postseason game in franchise history.

The Steelers are 2-3 in those contests (1-3 on the road), with all games being decided by six points (except for the Broncos game). All three of the Steelers' overtime losses have come on the road.

SULT ROUND
26-23 Wild Card
27-24 Wild Card
34-31 Divisional
20-17 Divisional
29-23 Wild Card

# **HEINZ FIELD: PLAYOFF HISTORY**

The Steelers have hosted 13 playoff games at Heinz Field since the stadium opened in 2001 - the second-most home postseason games in the NFL in the time span (New England: 21).

Pittsburgh holds an 8-5 (.615) mark in home playoff games at Heinz Field:

#### STEELERS HEINZ FIELD PLAYOFF GAME HISTORY

DATE	<u>OPPONENT</u>	RESULT	GAME
1/20/02	Baltimore	W, 27-10	AFC Divisional Playoff
1/27/02	New England	L, 24-17	AFC Championship
1/5/03	Cleveland	W, 36-33	AFC Wild Card
1/15/05	NY Jets	W, 20-17 (OT)	AFC Divisional Playoff
1/23/05	New England	L, 41-27	AFC Championship
1/5/08	Jacksonville	L, 31-29	AFC Wild Card
1/11/09	San Diego	W, 35-24	AFC Divisional Playoff
1/18/09	Baltimore	W, 23-14	AFC Championship
1/15/11	Baltimore	W, 31-24	AFC Divisional Playoff
1/23/11	NY Jets	W, 24-19	AFC Championship
1/3/15	Baltimore	L, 30-17	AFC Wild Card
1/8/17	Miami	W, 30-12	AFC Wild Card
1/14/18	Jacksonville	L, 45-42	AFC Divisional Playoff
Total		8-5 (.615)	

# **STEELERS SUPER BOWL HISTORY**

The Steelers are 36-25 (.590) in the postseason, including a 21-11 record at home, a 9-12 mark on the road and a 6-2 record at neutral sites (Super Bowls IX, X, XIII, XIV, XXX, XL, XLIII and XLV).

Pittsburgh has played in the Super Bowl three times since 2005 and the team's eight trips to the Super Bowl are tied for the second most in NFL history with the Dallas Cowboys and Denver Broncos (New England: 9). The Steelers' six wins in the Super Bowl are the most in league history.

The following is a look at Pittsburgh's Super Bowl history:

<u>DATE</u>	<u>OPPONENT</u>	<b>RESULT</b>	<u>SITE</u>
1/12/75	Minnesota Vikings	W, 16-6	New Orleans, La.
1/18/76	Dallas Cowboys	W, 21-17	Miami, Fla.
1/21/79	Dallas Cowboys	W, 35-31	Miami, Fla.
1/20/80	L.A. Rams	W, 31-19	Pasadena, Calif.
1/28/96	Dallas Cowboys	L, 27-17	Tempe, Ariz.
2/5/06	Seattle Seahawks	W, 21-10	Detroit, Mich.
2/1/09	Arizona Cardinals	W, 27-23	Tampa, Fla.
2/6/11	Green Bay Packers	L, 31-25	Arlington, Texas
Total		6-2 (.750)	

<sup>\*\*</sup> Super Bowl opponent.

# **TOMLIN IN THE PLAYOFFS**

Head Coach **Mike Tomlin** is only the second coach in NFL history to reach two Super Bowls in his first four seasons as a head coach (Joe Gibbs - Washington Redskins).

The Steelers are 8-7 during the Mike Tomlin era in the postseason, with four of the seven losses being by six points or less.

Mike Tomlin is the youngest coach in NFL history to win a Super Bowl. The following is a look at the youngest head coaches in Super Bowl history:

<b>SEASON</b>	<u>COACH</u>	<u>TEAM</u>	YEAR, DAYS	
2008	Mike Tomlin	Pittsburgh	36, 323*	
1995	Bill Cowher	Pittsburgh	38, 265	
1968	Don Shula	Baltimore	39, 8	
2002	Jon Gruden	Tampa Bay	39, 162	
1967	John Rauch	Oakland	40, 147	
* Age on Feb. 1, 2009				

Mike Tomlin became just the seventh coach in NFL history to win a Super Bowl within his first two seasons as head coach. The following is a look at the seven coaches who have won a Super Bowl within their first two seasons:

YEAR COACH		COACH	<u>TEAM</u>	<b>SEASON</b>
	2008	Mike Tomlin	Pittsburgh Steelers	2nd
	2000	Brian Billick	Baltimore Ravens	2nd
		Barry Switzer	Dallas Cowboys	2nd
	1989	George Siefert	San Francisco 49ers	1st
	1982	Joe Gibbs	Washington Redskins	2nd
	1980	Tom Flores	Oakland Raiders	2nd
	1971	Don McCafferty	Baltimore Colts	2nd

# **TOMLIN CLAIMS THE NORTH**

Since 2007 - Mike Tomlin's first season as the Steelers' head coach - he has led Pittsburgh to six AFC North division titles - tied as the second-most division titles in the NFL from 2007-17:

DIVISION TITLES: 2007-17			
<u>TEAM</u>	<b>DIVISION TITLES</b>		
New England Patriots	10		
Pittsburgh Steelers	6		
Green Bay	6		
Denver	5		
Indianapolis	5		
Seattle	5		

NAME	W	<u>L</u>	PCT.	
Doug Marrone	2	0	1.000	
Doug Pederson	1	0	1.000	
Bill Belichick	27	10	.730	
John Harbaugh	10	5	.667	
Dan Quinn	3	2	.600	
Pete Carroll	10	7	.588	
Sean Payton	7	5	.583	
Mike McCarthy	10	8	.556	
Mike Tomlin	8	7	.533	
Mike Zimmer	1	1	.500	
Andy Reid	11	13	.458	
Ron Rivera	3	4	.429	
Jason Garrett	1	2	.333	
Bill O'Brien	1	2	.333	
Adam Gase	0	1	.000	
Jay Gruden	0	1	.000	
Marvin Lewis	0	7	.000	
Sean McDermott	0	1	.000	
Sean McVay	0	1	.000	
Records Through 2017 Divisional Weekend				

# MISC. STEELERS POSTSEASON NOTES

- In 2005, the Steelers became the first No. 6 seed in NFL history to win the Super Bowl. Since then two other Wild Card teams have gone on to win the Super Bowl ('10 Green Bay, sixth seed and '07 Giants, fifth seed).
- Pittsburgh has played in 61 playoff games, which is tied for the most all-time with Dallas.
- The Steelers have won 12 of their last 19 postseason games.
- Pittsburgh is 8-5 all-time in the postseason at Heinz Field since the stadium opened in 2001, including winning five of their previous seven.
- The Steelers won the AFC Central title a team-record six consecutive seasons from 1974-79. They also won four consecutive division titles from 1994-97.
- The Steelers won a team-record seven consecutive postseason games, including two Super Bowls (IX and X), from Dec. 22, 1974 through Dec. 19, 1976. They won six consecutive postseason games from Dec. 30, 1978 through Jan. 20, 1980, including victories in Super Bowls XIII and XIV.
- The Steelers have been shut out only once in the postseason, during the 1947 Eastern Division Playoff game, Dec. 21, 1947, versus the Philadelphia Eagles. The Steelers and Eagles finished that season with 8-4 records and tied for first place in the Eastern Division. In those days, there was only one NFL Championship Game, so the two Pennsylvania neighbors squared off for the right to face the Chicago Cardinals in the Championship Game. The Eagles won, 21-0, but lost in the Championship Game, 28-21, to the Cardinals, the same franchise the Steelers faced in Super Bowl XLIII.
- The Steelers record for fewest points allowed in a playoff game is five, during a 34-5 win in the 1978 AFC Championship Game versus the Houston Oilers at Three Rivers Stadium, on Jan. 7, 1979. The Steelers allowed a team-high 45 points during a 45-28 AFC Championship Game road loss to the Miami Dolphins on Jan. 6, 1985.
- Pittsburgh has faced 22 different teams in the postseason and has a winning record against 12 of those opponents.
   The Steelers have split their postseason contests with three teams and have a losing record versus seven teams.

# @SteelersPRDept

The Steelers Communications Department has created a Twitter account – @SteelersPRDept – for media to follow for news and information relating to the team. The department's Twitter account is the the primary platform for how the team disseminates news and information including press releases, media advisories, practice and media availability times and more.

# **SECOND TIME AROUND**

The Steelers faced the Jacksonville Jaguars for the second time in the 2017 season (Week Five, L, 31-29 at Heinz Field in an AFC Divisional Playoff game.

Pittsburgh is 10-14 all-time against a non-divisional opponent in the second matchup of the season in such games:

	•		3
<u>DATE</u>	OPPONENT vs. Oakland Raiders vs. Oakland Raiders	RESULT	<b>GAME</b>
9/17/72		W, 34-28	Regular Season
12/23/72		W, 13-7	AFC Divisional Playoff
11/11/73	at Oakland Raiders	W, 17-9	Regular Season
12/22/73	at Oakland Raiders	L, 33-14	AFC Divisional Playoff
9/29/74	vs. Oakland Raiders	L, 17-0	Regular Season
12/29/74	at Oakland Raiders	W, 24-13	AFC Championship
9/12/76	at Oakland Raiders	L, 31-28	Regular Season
12/26/76	at Oakland Raiders	L, 24-7	AFC Championship
11/6/77	at Denver Broncos	L, 21-7	Regular Season
12/24/77	at Denver Broncos	L, 34-21	AFC Divisional Playoff
12/16/78	at Denver Broncos	W, 21-17	Regular Season
12/30/78	vs. Denver Broncos	W, 33-10	AFC Divisional Playoff
10/7/84	vs. Miami Dolphins	L, 31-7	Regular Season
1/6/85	at Miami Dolphins	L, 45-28	AFC Championship
11/5/89	at Denver Broncos	L, 34-7	Regular Season
1/7/90	at Denver Broncos	L, 24-23	AFC Divisional Playoff
11/8/92	at Buffalo Bills	L, 28-20	Regular Season
1/9/93	vs. Buffalo Bills	L, 24-3	AFC Divisional Playoff
12/24/94	at San Diego Chargers	L, 37-34	Regular Season
1/15/95	vs. San Diego Chargers	L, 17-13	AFC Championship
12/7/97	vs. Denver Broncos	W, 35-24	Regular Season
1/11/98	vs. Denver Broncos	L, 24-21	AFC Championship
12/13/97	at New England Patriots vs. New England Patriots	W, 24-21 (OT)	Regular Season
1/3/98		W, 7-6	AFC Divisional Playoff
11/17/02	at Tennessee Titans	L, 31-23	Regular Season
1/11/03	at Tennessee Titans	L, 34-31 (OT)	AFC Divisional Playoff
10/31/04	vs. New England Patriots vs. New England Patriots	W, 34-20	Regular Season
1/23/05		L, 41-27	AFC Championship
12/12/04	vs. New York Jets	W, 17-6	Regular Season
1/15/05	vs. New York Jets	W, 20-17 (OT)	AFC Divisional Playoff
11/28/05	at Indianapolis Colts	L, 26-7	Regular Season
1/15/06	at Indianapolis Colts	W, 21-18	AFC Divisional Playoff
12/16/07	vs. Jacksonville Jaguars	L, 29-22	Regular Season
1/5/08	vs. Jacksonville Jaguars	L, 31-29	AFC Wild Card
11/16/08	vs. San Diego Chargers	W, 11-10	Regular Season
1/11/09	vs. San Diego Chargers	W, 35-24	AFC Divisional Playoff
12/19/10	vs. New York Jets	L, 22-17	Regular Season
1/23/11	vs. New York Jets	W, 24-19	AFC Championship
12/20/15	vs. Denver Broncos	W, 34-27	Regular Season
1/17/16	at Denver Broncos	L, 23-16	AFC Divisional Playoff
10/16/16	at Miami Dolphins	L, 30-15	Regular Season
1/8/17	vs. Miami Dolphins	W, 30-12	AFC Wild Card
10/2/16	vs. Kansas City Chiefs	W, 43-14	Regular Season
1/15/17	at Kansas City Chiefs	W, 18-16	AFC Divisional Playoff
10/23/16 1/22/17	vs. New England Patriots at New England Patriots		Regular Season AFC Championship
10/8/17	vs. Jacksonville Jaguars		Regular Season
1/14/1	vs. Jacksonville Jaguars		AFC Divisional Playoff

# **STEELERS PLAYOFF GAME SUPERLATIVES**

	SIEELERS PLATUR	F GAINE SUPERLATIVES		
PA	SSING YARDS			
469		1/14/18 vs. JAC L, 45-42		
367		1/5/03 vs. CLE W, 36-33		
349		1/15/95 vs. SD L, 17-13		
339	Ben Roethlisberger	1/17/16 at DEN L, 23-16		
337				
	SS COMPLETIONS			
37	Ben Roethlisberger			
32 <b>31</b>	Neil O'Donnell  Ben Roethlisberger	1/15/95 vs. SD L, 17-13 1/22/17 at NE L, 36-17		
31				
30	Tommy Maddox	1/5/03 vs. CLE W, 36-33		
	•	·		
	SS ATTEMPTS			
58	Ben Roethlisberger			
54		1/15/95 vs. SD L, 17-13		
49 48		1/28/96 vs. DAL L, 27-17 1/5/03 vs. CLE W, 36-33		
47		1/22/17 at NE L, 36-17		
71	Den Nocumsberger	1122111 at 142 2, 00-11		
PA	SSING TOUCHDOWNS			
5	Ben Roethlisberger	1/14/18 vs. JAC L, 45-42		
4	Terry Bradshaw	1/21/79 vs. DAL W, 35-31		
3	Five occasions, mos			
	Ben Roethlisberger	1/8/06 at CIN W, 31-17		
RII	SHING YARDS			
170		1/15/17 at KC W, 18-16		
167		1/8/17 vs. MIA W, 30-12		
158		1/12/75 vs. MIN W, 16-6		
153	3 Franco Harris	12/27/75 vs. BAL W, 28-10		
Б.				
	SHING TOUCHDOWNS Franco Harris	12/22/74 vs. BUF W, 32-14		
3 2	13 occasions, most r			
2	Le'Veon Bell	1/8/17 vs. MIA W, 30-12		
RE	<u>CEPTIONS</u>			
11	Hines Ward	1/5/03 vs. CLE W, 36-33		
	Franco Harris	1/9/83 vs. SD L, 31-28		
10	Five occasions, mos Vance McDonald	1/14/18 vs. JAC L, 45-42		
	valice wicDollaid	1/14/16 VS. JAC L, 45-42		
RE	CEIVING YARDS			
	1 Lynn Swann	1/18/76 vs. DAL W, 21-17		
156	John Stallworth	12/30/78 vs. DEN W, 33-10		
154	4 Martavis Bryant	1/17/16 at DEN L, 23-16		
DE	CEIVING TOUGUDOWNG			
<u>K</u> ⊑	CEIVING TOUCHDOWNS Six occasions, most	recently		
2	Antonio Brown	1/14/18 vs. JAC L, 45-42		
<u>YA</u>	RDS FROM SCRIMMAGE			
194		1/17/16 at DEN L, 23-16		
180		1/7/90 at DEN L, 24-23		
174	4 Le'Veon Bell	1/8/17 vs. MIA W, 30-12		
SA	<u>CKS</u>			
3.0		est recently		
	James Harrison <sup>'</sup>	1/15/11 vs. BAL W, 31-24		
	<u>TERCEPTIONS</u>			
2	Three occasions, mo			
	Brent Alexander 1/20/02 vs. BAL W, 27-10			
ΡΩ	POINTS SCORED			
<u>45</u>	1/14/18 vs. JAC L, 4	5-42		
	42 12/29/96 vs. IND W, 42-14			
42		40 1/6/96 vs. BUF W, 40-21		
	1/6/96 vs. BUF W, 40			
40		40-14		

5

6

7

1/7/79 vs. HOU W, 34-5

12/23/72 vs. OAK W, 13-7

1/3/98 vs. NE W, 7-6 1/12/75 vs. MIN W, 16-6

# **STEELERS POSTSEASON NOTES**

## **HEAD COACH MIKE TOMLIN**

- Owns an 8-7 all-time record in the postseason (5-3 at Heinz Field).
- Became the second head coach in NFL history to reach two Super Bowls in his first four seasons as a head coach.
- Became the youngest head coach in NFL history to win a Super Bowl (Super Bowl XLIII).
- Became just the seventh coach in NFL history to win a Super Bowl within his first two seasons as head coach.

## **QB BEN ROETHLISBERGER**

- Is 13-8 all-time (.619) in the postseason as a starter.
- Is one of six quarterbacks in NFL postseason history to start at least 20 games (Tom Brady, John Elway, Brett Favre, Peyton Manning and Joe Montana) and one of four to do so with one team (Brady: New England, Elway: Denver and Favre: Green Bay).
- In 21 career postseason games most in Steelers history - has a 62.4 completion percentage (422-of-676) for 5,256 yards and 30 touchdowns with 24 interceptions for a 86.5 passer rating.
- His 422 completions and 5,256 passing yards are the most in Steelers postseason history and his 30 touchdown passes are tied for the most in team postseason annals (Terry Bradshaw: 30).
- Ranks fifth in NFL postseason history in completions (422) and in passing yards (5,256) and tied for eighth in touchdown passes (30) with Terry Bradshaw.
- Led the Steelers to the Super Bowl in three of his first seven seasons as the starting quarterback.
- Became just the sixth quarterback in NFL history to start three Super Bowls in his first seven seasons (Troy Aikman, Tom Brady, John Elway, Bob Griese and Jim Kelly).
- Led the Steelers to four AFC Championship Games in his first seven seasons as the starting quarterback, becoming just the eighth quarterback in NFL history to do so (Troy Aikman, Tom Brady, Terry Bradshaw, Jim Kelly, Donovan McNabb, Ken Stabler and Roger Staubach).
- Became the youngest quarterback in league history to win a Super Bowl (Super Bowl XL) at 23 years old.
- Became the second-youngest starting quarterback to win two Super Bowls (26 years, 336 days old on Feb. 1, 2009; Tom Brady 26 years, 182 days on Feb. 1, 2004).
- Engineered a game-winning, 78-yard drive that culminated with a six-yard touchdown pass to WR Santonio Holmes for the go-ahead score with 35 seconds left in Super Bowl XLIII.
- Became just the 10th quarterback in NFL history to win more than one Super Bowl (Tom Brady - 5; Terry Bradshaw, Joe Montana - 4; Troy Aikman- 3; Ben Roethlisberger, John Elway, Bob Griese, Jim Plunkett, Bart Starr, Roger Staubach - 2).
- Has nine multi-touchdown postseason passing games.
- Had a career playoff-high 65-yard touchdown pass to WR Santonio Holmes in the 2008 AFC Championship Game versus Baltimore.
- Has five 300-yard postseason games, the most in team playoff history.
- Posted a then playoff-high 339 yards passing in a 2015
   AFC Divisional Playoff game at the Denver Broncos.
- Threw two touchdowns (50 and 62 yards) to WR Antonio Brown against Miami in a 2016 AFC Wild Card Game.
- Has engineered four postseason fourth quarter/overtime game-winning drives, including most recently in a 2015 AFC Wild Card Game at Cincinnati.
- Set franchise single-game playoff records for passing attempts (58), pass completions (37), passing yards (469) and touchdown passes (5) in a 2017 AFC Divisional Playoff vs. Jacksonville.

# STEELERS POSTSEASON NOTES

#### WR ANTONIO BROWN

- Has postseason career totals of 51 catches for 837 yards and four touchdown receptions in 10 games.
- His 51 receptions are tied with Franco Harris for third-most in team postseason record books...his 837 receiving yards ranks fourth and he is tied for fourth with four touchdown catches in Steelers postseason history.
- In his first career postseason game, finished with a game-high 75 receiving yards in a 2010 AFC Divisional Playoff win over the Baltimore Ravens.
- Hauled in a catch of 58 yards on the team's final drive to set up the game-winning touchdown against the Ravens.
- In the 2010 AFC Championship game, caught a 14-yard pass on third-and-six to seal the victory in the final two minutes of the game.
- Made his first career postseason start vs. Baltimore in a 2014 AFC Wild Card, setting a single-game postseason high of nine catches for 117 yards.
- Recorded 119 receiving yards on seven catches, both gamehighs in a 2015 AFC Wild Card game at Cincinnati.
- Totaled a game-high 124 receiving yards and the first touchdown catches of his postseason career in a 2016 AFC Wild Card game vs. Miami, on five catches. Caught each of his two touchdown receptions (50 and 62 yards) in the first quarter.
- Led all players in receptions (6) and receiving yards (108) in a 2016 AFC Divisional Playoff game at Kansas City.
- Became the second player in NFL postseason history to record at least 100 receiving yards in four consecutive games, joining Larry Fitzgerald (four).
- His 309 receiving yards in the 2016 playoffs are the most by a Steeler in a single postseason, and are the fifth most yards from scrimmage.
- Caught 18 catches in the 2016 postseason tying Hines Ward (2002) as the most by a Steeler in a single posteason.
- Has caught at least five passes for 50 yards in seven consecutive playoff games the longest such streak in team playoff history.
- Thirty-one of his 51 playoff catches have resulted in a first down.
- Totaled a game-high and personal playoff best 132 receiving yards in a 2017 AFC Divisional vs. Jacksonville, along with two touchdown catches...tied John Stallworth for the most 100-yard receiving postseason games in team history (five) and for the most multi-tocudhown catch playoff games (two).

#### RB Le'VEON BELL

- Has postseason totals of 424 rushing yards on 81 carries with two touchdowns and nine catches for 88 yards and a touchdown catch.
- His 357 rushing yards in the 2016 postseason stand as the most by a Steeler in a single postseason.
- Recorded at least 150 rushing yards in each of his first two career playoff games, totaling 337 yards on 59 carries (5.7 avg.) with two rushing touchdowns.
- Made his NFL playoff debut in a 2016 AFC Wild Card game vs. Miami and set a then team single-game postseason record for rushing yards (167) and tied for the second-most rushing touchdowns in a playoff game (2).
- •His 174 yards from scrimmage (167 rushing / 7 receiving) against Miami are the third-most in a Steelers playoff game.
- Surpassed his own team single-game postseason record for rushing yards in his second career playoff game, gaining 170 yards on 30 attempts in a 2016 AFC Divisional Playoff game at Kansas City.
- Became the first player in Steelers playoff history to score a rushing and receiving touchdown in a playoff game during a 2017 AFC Divisional Playoff vs. Jacksonville.

# STEELERS POSTSEASON NOTES

#### **RB STEVAN RIDLEY**

• In five career postseason games - all with New Englandhas rushed for 242 yards (56 carries) and three touchdowns and added two catches for 17 yards.

# **WR MARTAVIS BRYANT**

- Has caught at least five catches in three of his four career playoff games, tallying 21 receptions for 322 receiving yards and three touchdown catches, to go along with four rushing attempts for 90 yards.
- Tied a Steelers postseason playoffgame record among rookies with five catches in his NFL postseason debut vs. Baltimore in a 2014 AFC Wild Card game, finishing with 61 receiving yards and a touchdown catch.
- Caught his second career postseason touchdown in a 2015 AFC Wild Card game at Cincinnati, and finished with five catches for 29 yards and a 44-yard run.
- Led all players with single-game playoff game bests in receptions (9), receiving yards (154) and yards from scrimmage (194) in a 2015 Divisional Playoff at Denver. His 194 yards from scrimmage set a franchise record and his 154 receiving yards were the third-most in Steelers playoff history.
- Has a 40-yard run in two playoff games (2016 AFC Wild Card and 2016 AFC Divisional) the first wide receiver in NFL postseason history with such a streak and the first by any Steeler since Merril Hoge in the 1989 postseason. Caught two passes for 78 yards, including a 36-yard touchdown
- pass from QB Ben Roethlisberger on a 4th-and-11 play with 32 seconds remaining in the first half of a 2017 AFC Divisional Playoff vs. Jacksonville.

# **WR ELI ROGERS**

 His career postseason numbers include 18 receptions for 154 yards in four playoff games (two starts).

## WR JUJU SMITH-SCHUSTER

 Caught three passes for five yards and a touchdown pass in his NFL postseason debut against Jacksonville (2017 AFC Divisional Playoff).

#### **TE JESSE JAMES**

 In six career playoff games, has caught 13 passes for 171 yards (13.2 avg.).

# TE VANCE MCDOANLD

 Caught a game-high 10 receptions for 112 yards in a 2017 AFC Divisional Playoff vs. Jacksonville...his 10 catches and 112 receiving yards are playoff game highs for a tight end in Steelers playoff history.

## **DE CAMERON HEYWARD**

- Started four of his five postseason games played and has 8 tackles (7 solo) and a sack.
- Notched his first career postseason sack in the 2015 AFC Wild Card game at Cincinnati, forcing a fumble on the play.

# **DE STEPHON TUITT**

 Has started each of his seven postseason games played, all with Pittsburgh, and totaled 18 tackles (11 solo), five quarterback hits, two tackles for losses and two defensive fumble recoveries.

#### LB BUD DUPREE

- Has started each of his six postseason games played, en route to notching 25 tackles (17 solo), a half-sack, three quarterback hits and 3 tackles for losses.
- Split a sack with LB James Harrison of Miami QB Matt Moore in the fourth quarter of a 2016 AFC Wild Card game.

# **STEELERS POSTSEASON NOTES**

## **CB WILLIAM GAY**

- Has played in 15 career postseason games (seven starts).
- Has two career postseason defensive fumble recoveries.
- •In the 2010 AFC Championship Game, posted his first career postseason touchdown as he scooped up a Jets' fumble and returned it 19 yards for a touchdown late in the first half.

## **CB COTY SENSABAUGH**

•Totaled 6 tackles (5 solo) and a sack in one career playoff game - a 2016 NFL Wild Card game at Green Bay while with the N.Y. Giants.

#### **S MIKE MITCHELL**

• In eight postseason games (one with Carolina and seven with Pittsburgh), has totaled 39 tackles (19 solo), a sack, one quarterback hit, a forced fumble and two passes defensed.

## K CHRIS BOSWELL

- Has converted each of his first 15 postseason career field goal attempts - an NFL record for consecutive field goals made to begin a playoff career - and rank him tied for second in team playoff history with Gary Anderson and Roy Gerela.
- •Is tied with Jerome Bettis and Lynn Swann (54) for the seventh-most points in Steelers playoff history.
- Set a Steelers record for the most field goals by a kicker in a single postseason with eight in the 2016 playoffs.
- Set an NFL record for the most field goals (four) by a rookie/ first-year player in a playoff game in a 2015 AFC Wild Card at Cincinnati. His four field goals also tied for the most in Steelers playoff history (third occasion).
- Established an NFL single-game postseason record with six field goals made in a 2016 AFC Divisional Playoff game at Kansas City.
- His six field goals made marked his second career postsesaon game with at least four field goals made to become the first player in team playoff history with multiple four field goal games.

# **2017 BY THE NUMBERS**

## 3RD

**LB T.J. Watt** became the third player in NFL history - first on Kickoff Weekend - to record 2.0 sacks and an interception in an NFL debut, accomplishing the feat in Week One at Cleveland. He joined Charles Glaze (Oct. 4, 1987) and Tommy Haynes (Oct. 4, 1987).

#### 4

The number of Steelers defenders who had at least 5.0 sacks each in 2017: **DE Cameron Heyward**: 12.0, **LB Vince Williams**: 8.0, **LB T.J. Watt**: 7.0 and **LB Bud Dupree**: 6.0.

#### 6

The number of games in 2017 **WR Antonio Brown** recorded at least 10 catches and 100 receiving yards - the most such games among all NFL players.

#### 7.0

**LB T.J. Watt** led all NFL rookie linebackers with 7.0 sacks in 2017 - the second-most by a rookie in team history (Kendrell Bell, 2001: 9.0)

#### 12.0

**DE Cameron Heyward** led the Steelers' defense with a single-season career-high 12.0 sacks in 2017. It was the first 10-sack season by a Steeler since 2010 (James Harrison and LaMarr Woodley).

## 13-3

The Steelers clinched a season with at least 13 wins for the fourth time in team history and for the first time since 2004 (15-1).

#### **10TH**

**TE Jesse James** opened the 2017 season with his first career multi-touchdown game - catching two scoring tosses from **QB Ben Roethlisberger**. It marked the 10th such game by a Steelers tight end since 1960 and first since 2012 (Heath Miller, Sept. 23, at Oakland).

#### 16

The Steelers tied for ninth in the NFL with 16 interceptions on the season.

#### 19.3

Pittsburgh ranked seventh in the NFL in holding opponents to an average of 19.3 points per game.

#### 23

Pittsburgh clinched the 2017 AFC North title to mark the team's 23rd division title, eighth since 2002 and the third in the last four years (2014, 2016 and 2017).

#### 30

The Steelers clinched a playoff berth for the 30th time since the 1970 AFL-NFL merger in 2017 - the most playoff berths by an NFL team in that span.

# **2017 BY THE NUMBERS**

# 30-4-0

QB Ben Roethlisberger completed 30 passes with four touchdowns and zero interceptions in Week 11 vs. Tennessee - the fourth regular-season game of his NFL career with at least 30 completions, four touchdowns and zero interceptions - tied with Tom Brady as the second-most such games in NFL history (Drew Brees: 7).

## 31:56

The average time of possession for the Steelers' offense per game in 2017 - the fourth-best average in the NFL.

#### 56

The number of sacks the Steelers defense has registered in in 2017 - a franchise single-season record and an NFL-best in 2017.

#### 50

**QB Ben Roethlisberger** won his 50th game as a starter vs. an AFC North opponent in Week One, quarterbacking the Steelers to a 21-18 win at Cleveland.

## 53

K Chris Boswell converted a game-winning and career-long 53-yard field goal in Week 12 vs. Green Bay at Heinz Field - the longest field goal by a Steeler at the venue and tying as the longest kick by an NFL player at Heinz Field.

#### 104

**WR Antonio Brown** set an NFL record for the fewest games to reach 650 career receptions in his 104th in Week Three at Chicago.

# 111

**WR Antonio Brown** reached 700 career receptions in his 111th regular-season game in Week 11 vs. Teneessee, setting an NFL record for the fewest games to the mileston (Marvin Harrison: 114).

#### 125

**QB Ben Roethlisberger** became the seventh player in NFL history to record 125 regular-season wins as a starter with a 26-9 win in Week Two vs. Minnesota.

#### 306.9

The Steelers defense ranked fifth in the NFL in total defense - holding opponents to an average of 306.9 yards per game.

#### 377.9

Pittsburgh's offense averaged 377.9 yards per game in 2017 - the third-best output in the NFL.

#### 1998

The last time the Steelers recovered a punt blocked for a touchdown - LB Anthony Chickillo recovered a punt blocked by LB Tyler Matakevich in the end zone in Week One at Cleveland.

#### 7.996

The number of yards from scrimmage **RB Le'Veon Bell** has totaled in his first five years with the Steelers - a new franchise record for a player in their first five seasons with Pittsburgh

# **TOMLIN AMONG THE BEST**

Since being named head coach of the Steelers in 2007, **Mike Tomlin** has led Pittsburgh to a 116-60 record in the regular season - the second-best record in the NFL during that time span:

#### **NFL TEAM RECORDS: 2007-CURRENT**

<u>TEAM</u>	<u>RECORD</u>	<u>PLAYOFF APP.</u>	SUPER BOWL APP.
New England	139-37	10*	4
Pittsburgh	116-60	8*	2
Green Bay	113-62-1	9	1
Indianapolis	104-72	7	1
New Orleans	102-74	5*	1

Tomlin's .659 regular-season winning percentage is the second-best regular season winning mark among active NFL head coaches (min. 50 games):

\*Includes 2017 postseason

# **ACTIVE HEAD COACH WINNING PCT (MIN. 50 GAMES)**

COACH	W	L	I	Win Pct.
Bill Belichick (CLE 1991-95, NE 2000-pres.)	250	118	0	.679
Mike Tomlin (PIT 2007-pres.)	116	60	0	.659
Mike McCarthy (GB 2006-pres.)	121	70	1	.633
Mike Zimmer (MIN 2014-pres.)	39	25	0	.609
Andy Reid (PHI 1999-2012, KC 2013-pres.)	183	120	1	.604
Sean Payton (NO 2006-pres.)	105	71	0	.597
John Harbaugh (BAL 2008-pres.)	94	66	0	.588
Pete Carroll (NYJ 1994, NE 1997-99, SEA 2010-pres.)	112	79	1	.586
Ron Rivera (CAR 2011-pres.)	64	47	1	.576
Jason Garrett (DAL 2010-pres.)	67	53	0	.558

# **TOMLIN VS. NFC**

During his career, **Mike Tomlin**'s regular-season record against the NFC is 29-15, including 17-5 at home.

The Steelers' .659 regular-season winning percentage against the NFC since 2007 under Tomlin is second-best among AFC teams:

#### **AFC RECORDS VS. NFC: 2007-CURRENT**

<u>Team</u>	W	<u>L</u>	I	Pct.
New England	34	10	0	.773
Pittsburgh	29	15	0	.659
Denver	26	18	0	.591
Baltimore	26	18	0	.591
Tennessee	25	19	0	.568

Including the postseason Tomlin has a .652 winning percentage (30-16) against the NFC during his first 11 years, which ranks first among Steelers' head coaches.

# PRIMETIME SPECIALIST

Since the 2011 season, the Steelers have played in 33 primetime games, including a Week Eight on Sunday Night Football at Detroit (W, 20-15), a Thursday Night Football tilt at Heinz Field in Week 11 vs. Tennessee (W, 40-17), a Sunday Night Football game vs. Green Bay at Heinz Field in Week 12 (W, 31-28), a Week 13 Monday Night Football match-up in Cincinnati (W, 23-20) and a Sunday Night Football game in Week 14 against Baltimore (W, 39-28) in 2017.

Mike Tomlin, the 11th-year head coach, has guided Pittsburgh to a 36-16 overall record in regular-season primetime games.

He is 12-2 on Monday Night Football, 17-8 on Sunday Night Football and 7-6 on Thursday Night Football.

# **TOMLIN AT HOME**

**Mike Tomlin** has guided the Steelers to a 65-23 career regularseason record at Heinz Field.

Tomlin earned his 50th regular season home win in Week Nine in 2015 vs. Oakland and joined Chuck Noll (119) and Bill Cowher (85) as the third head coach in Steelers history with 50 regular season home victories.

Tomlin has led Pittsburgh to at least five home wins in each of his first 11 seasons - through 2017 - as the team's head coach and six home wins in eight of his 11 at the helm through 2017.

His 65-23 (.739) mark at home and his 65 home wins are the third best in the NFL since 2007:

#### **HOME GAME RECORDS: 2007-CURRENT**

<u>Team</u>	<u>W</u>	<u>L</u>	I	Pct.
New England	76	12	0	.864
Green Bay	66	21	1	.756
Pittsburgh	65	23	0	.739
Baltimore	63	25	0	.716
Seattle	60	28	0	.682

# **TOMLIN IN THE DIVISION**

**Mike Tomlin** owns a 47-19 all-time record against teams in the AFC North since becoming the Steelers' head coach in 2007. His 47 regular-season wins against division opponents are the most of any AFC North team since 2007:

# AFC NORTH INTER-DIVISION GAME RECORDS SINCE 2007

<u>TEAM</u>	<u>W</u>	L	I	Win Po	ct.
Pittsburgh Steelers	47	19	0	.712	
Baltimore Ravens	38	38	0	.576	
Cincinnati Bengals	34	32	0	.515	
Cleveland Browns	13	53	0	.197	

He owns an impressive 26-7 record against divisional foes at Heinz Field during the regular season:

# AFC NORTH INTER-DIVISION HOME GAME RECORDS SINCE 2007

TEAM	W	L	I	Win Pct.
Pittsburgh Steelers	26	7	0	.788
Baltimore Ravens	22	11	0	.667
Cincinnati Bengals	19	14	0	.576
Cleveland Browns	9	24	0	.273

Tomlin has won at least four games against division opponents in seven of his 11 seasons as the team's head coach through 2017.

# A SWEEP OF THE NORTH

**Mike Tomlin** coached the Steelers to a 6-0 sweep of the AFC North in 2017 - the second season since becoming the team's head coach in 2007 that he has earned an unbeaten mark in divisional play (2008 and 2017).

# 12-PLUS IN

**Mike Tomlin** produced a career-best 13 wins in 2017 with the Steelers - his fourth season as the team's head coach with at least 12 regular-season wins since becoming the team's head coach in 2007.

Since 2007, Pittsburgh's four seasons with at least 12 regular-season wins are tied with the Denver Broncos for the second-most 12-win seasons in the NFL (New England: 9).

# **TOMLIN IN 11**

In his first 11 seasons as the head coach of the Steelers, Mike Tomlin has an extensive list of accomplishments.

His 116 wins in his first 11 seasons are the most wins in team history for any coach in his first 11 campaigns and his two Super Bowl appearances are second-most for the franchise for a coach in his first 11 seasons.

Tomlin's eight postseason berths are tied as the most in a coach's first 11 seasons with the Steelers and his six division titles are third-most.

Below is a look at where Tomlin ranks among Steelers coaches in their first 11 seasons:

# STEELERS HEAD COACHES IN THEIR 11th YEAR

HEAD COACH RECORD
Mike Tomlin (2007-current) 116-60 (.6

116-60 (.659) (2007-current)

Chuck Noll (1969-1991) Bill Cowher (1992-2006) 100-57-1 (.636) (1969-1979) 109-66-1 (.622) (1992-2002)

 HEAD COACH
 SUPER BOWL APP.
 SUPER BOWL WINS

 Chuck Noll
 4 (1974, '75, '78)
 4 (1974, '75, '78, '79)

 Mike Tomlin
 2 (2008, '10)
 1 (2008)

Bill Cowher 1 (1995)

HEAD COACH PLAYOFF APPEARENCES

Bill Cowher 8 (1992-97, 2001, '02)

Chuck Noll 8 (1972-79)

Mike Tomlin 8 (2007, '08, '10, '11, '14, '15, '16, '17)

HEAD COACH DIVISION TITLES

Bill Cowher 7 (1992, '94-'97, 2001, '02) (AFC Central/AFC North)
Chuck Noll 7 (1972, '74, '75, '76, '77, '78, '79) (AFC Central)

Mike Tomlin 6 (2007, '08, '10, '14, '16, '17) (AFC North)

# **AMONG COACHES IN FIRST 11**

**Mike Tomlin** earned 116 regular-season wins in his first 11 years as an NFL head coach - the second-most by an NFL head coach in their first 11 years, behind only Don Shula (117):

COACH	TEAM(S)	<b>WINS</b>
Don Shula	Baltimore/Miami	117
Mike Tomlin	Pittsburgh	116
Joe Gibbs	Washington	115
Mike McCarthy	Green Bay	114
Tony Dungy	Tampa Bay/Indianapolis	114
George Seifert	San Francisco/Carolina	114

# **AMONG COACHES IN FIRST 10**

**Mike Tomlin** earned his 100th regular-season victory in Week 14 at Buffalo in 2016, and has accumulated a 103-57 regular-season record in his first 10 seasons as a head coach in NFL (2007-16).

Tomlin is one of eight head coaches in NFL history with 100 or more regular-season wins in their first 10 seasons as a head coach:

## MOST WINS AMONG NFL HEAD COACHES IN THEIR FIRST 10 SEASONS AS A HEAD COACH

HEAD COACH	YEARS	<b>WINS</b>		
George Seifert	1989-96, 1999-2000	113		
Don Shula	1963-72	105		
Mike McCarthy	2006-15	104		
Mike Tomlin	2007-16	103		
John Madden	1969-78	103		
Tony Dungy	1996-2005	102		
Mike Ditka	1982-91	101		
Joe Gibbs	1981-90	101		

# TOMLIN'S 100TH IN 10

**Mike Tomlin** became the third head coach in Steelers history to record 100 regular season wins in Week 14 of 2016, with the team's 27-20 victory at Buffalo.

He joined Chuck Noll (1969-91: 193) and Bill Cowher (1992-2006: 149) in the team's 100-win club to make the Steelers the first NFL franchise with three 100-win head coaches.

Tomlin earned his 100th regular-season victory in Week 14 of 2016 at Buffalo in his 157th career regular-season games to mark the fewest games by a Steelers head coach to reach the century mark in the win column (Chuck Noll: 158 and Bill Cowher: 163).

Tomlin's 100th win occurred in his 10th season with the Steelers, becoming the first Pittsburgh head coach to reach 100 wins in his first 10 years (Bill Cowher: 1992-2001: 99 and Chuck Noll: 1976-78: 88).

Tomlin also joined an elite head coach fraternity in NFL history by reaching 100 wins in his 10th season:

 He is the ninth head coach in NFL history to win 100 games in his first 10 seasons with one franchise, joining Bill Belichick (New England), Mike Ditka (Chicago), Joe Gibbs (Washington), John Madden (Oakland), Mike McCarthy (Green Bay), Marty Schottenheimer (Kansas City), Mike Shanahan (Denver) and Don Shula (Miami).

# FEWEST TO 100

**Mike Tomlin** reached 100 regular-season wins in 157 games, the sixth-fewest games to reach 100 career victories among coaches who began their career since 1970:

#### **FEWEST GAMES COACHED TO 60 WINS**

<u>COACH</u>	TEAM(S) N	O. OF GAMES				
George Seifert	San Francisco-Carolin	a 133				
Mike Ditka	Chicago	150				
Joe Gibbs	Washington	150				
Mike McCarthy	Green Bay	150				
Tony Dungy	Tampa Bay-Indianapol	is 156				
Mike Tomlin	Pittsburgh	157				

# **TOMLIN GOING FOR TWO**

**QB Ben Roethlisberger** connected with **WR Antonio Brown** on a two-point attempt in Week 12 vs. Green Bay in 2017, the team's second successful two-point attempt of the season.

Pittsburgh converted three of its nine two-point attempts in 2016, their first two conversions both coming in the first quarter of games (Oct. 2 vs. Kansas City and Oct. 16 at Miami).

The Steelers converted 8-of-11 two-point attempts in 2015. Their eight successful two-point conversions set a new NFL record in a single season.

Below is a look at the number of two-point conversions and attempts since **Mike Tomlin** became the team's head coach in 2007:

# STEELERS TWO-POINT CONVERSION PCT. UNDER MIKE TOMLIN: 2007-CURRENT

<u>YEAR</u>	<b>CONV-ATT</b>	PCT.
2007	2-of-2	100%
2008	0-of-1	0%
2009	0-of-0	0%
2010	2-of-2	100%
2011	0-of-0	0%
2012	1-of-2	50%
2013	1-of-2	50%
2014	4-of-4	100%
2015	8-of-11	72.7%
2016	3-of-9	33%
2017	2-of-4	50%
TOTALS	23-of-37	62.2%

# **HEINZ FIELD ADVANTAGE**

The Steelers won six of their eight regular-season home games at Heinz Field in 2017, including Week 14's Sunday Night Football matchup against Baltimore, 39-38, which clinched the AFC North division title for Pittsburgh.

Pittsburgh has won at least six home games in 10 seasons at Heinz Field since the stadium opened in 2001.

The Steelers are 99-36-1 (.732) in regular season games at Heinz Field since the stadium opened in 2001, which is the second-best home game winning percentage in the NFL during that time span:

# BEST HOME RECORD IN THE NFL: 2001-CURRENT

<u>TEAM</u>	<b>RECORD</b>	WIN PCT.
New England Patriots	113-23	.831
Pittsburgh Steelers	99-36-1	.732
Baltimore Ravens	99-37	.728
Green Bay Packers	96-39-1	.710
Seattle Seahawks	95-41	.699

The Steelers are tied for the second-best record among AFC teams in home games since the 2001 season in interconference games:

# BEST HOME RECORD IN THE AFC vs. AFC: 2001-CURRENT

<u>TEAM</u>	RECORD	WIN PCT.
New England Patriots	87-15	.853
Pittsburgh Steelers	72-30	.706
Baltimore Ravens	72-30	.706
Indianapolis Colts	70-32	.686
Denver Broncos	67-35	.657

Pittsburgh's 27-6-1 record at home against NFC opponents since opening Heinz Field in 2001 is the best in the AFC:

# BEST HOME RECORD IN THE AFC vs. NFC: 2001-CURRENT

<u>TEAM</u>	RECORD	WIN PCT.
Pittsburgh Steelers	27-6-1	.809
Baltimore Ravens	27-7	.794
New England Patriots	26-8	.765
Denver Broncos	24-10	.706
Cincinnati Bengals	21-10-3	.662

# **WINNING AT LEAST 4 AT HOME**

The Steelers have won at least four home games in each of the previous 18 seasons (since 2000), marking the longest active streak in the NFL:

# MOST CONSECUTIVE SEASONS WITH AT LEAST FOUR HOME WINS - ACTIVE STREAK

<u>TEAM</u>	<b>CONSECUTIVE SEASONS</b>
Pittsburgh Steelers	18 (2000-17)
New England Patriots	17 (2001-17)
Arizona Cardinals	11 (2007-17)
Green Bay Packers	11 (2007-17)

# **HOME NUMBER TO NOTE**

#### 268-103-1

The Steelers own the best home record in the NFL with a 268-103-1 record (.722) since 1970.

# **HEINZ FIELD UNDER THE LIGHTS**

The Steelers won each of their four regular-season primetime home games at Heinz Field in 2017, including a 39-38 AFC North division clincher against the Baltimore Ravens on Sunday Night Football in Week 14.

Pittsburgh has won 25 of its 32 home games under the lights since Heinz Field opened in 2001.

The team's .781 winning percentage at Heinz Field in home primetime games is the best and its 25 wins are tied as the most in the NFL since 2001:

# BEST REGULAR-SEASON HOME PRIMETIME GAME RECORDS

	2001-CORRENT				
<u>TEAM</u>	RECORD	WIN PCT.			
Pittsburgh Steelers	25-7	.781			
Seattle Seahawks	21-6	.778			
Baltimore Ravens	18-6	.750			
New England Patriots	24-9	.727			
Green Bay Packers	24-10	.706			

# **WINNING ERA OF FREE AGENCY**

Pittsburgh has the second-best regular-season record in the NFL since the free-agency era (since 1993) with a 254-145-1 (.636) record.

The Steelers are one of three teams (New England: 273 and Green Bay: 252) to record at least 250 regular season wins since 1993

The following is a look at the best regular-season records in the free agency era (since 1993):

# BEST REGULAR-SEASON RECORDS IN THE FREE AGENCY ERA

16	733-COINILINI	
<u>TEAM</u>	RECORD	WIN PCT.
New England Patriots	273-127	.683
Pittsburgh Steelers	254-145-1	.636
Green Bay Packers	252-147-1	.631
Denver Broncos	238-162	.595
Indianapolis Colts	229-171	.573

# FIRST TO 450

Pittsburgh recorded regular-season win No. 450 since the 1970 AFL-NFL merger in Week Eight of 2017 at Detroit - becoming the first NFL team since the merger to reach 450 wins.

# MOST REGULAR-SEASON WINS: SINCE 1970 AFL-NFL MERGER

<u>TEAM</u>	<u>WINS</u>
Pittsburgh Steelers	457
Dallas Cowboys	435
Denver Broncos	431
Miami Dolphins	430
Boston/New England Patriots	426

# **ACTIVE NON-LOSING SEASONS**

The Steelers clinched their 14th consecutive season in 2017 with a .500 record or better - the second-longest active in the NFL, and setting the longest streak in team history (1972-1984: 13):

# MOST CONSECUTIVE NON-LOSING SEASONS: ACTIVE STREAKS

<u>TEAM</u>	<b>STREAK</b>	<b>YEARS</b>
New England Patriots	17	2001-17
Pittsburgh Steelers	14	2004-17
Seattle Seahawks	6	2012-17
Kansas City Chiefs	5	2013-17

# **BEN IN 2017**

**QB Ben Roethlisberger** quarterbacked the Steelers to a 12-3 record, including a 5-0 mark vs. AFC North foes, in his 15 games played and started during the 2017 regular season.

Roethlisberger became the first quarterback in NFL history to record three 500-passing yard games in a career with a 506-yard performance in Week 14's AFC North Division clinching win against Baltimore at Heinz Field (39-38). He set single-game team records for pass completions (44) and pass attempts (66).

Roethlisberger earned his 125th regular-season victory as a starter in the 26-9 win against Minnesota in Week Two. He completed 23-of-35 passing for 243 yards with two touchdowns for a passer rating of 104.8 in the win.

In Week Five, Roethlisberger's 312 passing yards marked the 50th 300-yard game of his regular-season career to become the 11th quarterback in NFL history to throw for at least 300 yards in 50 regular-season games and the ninth to do so with one team.

Below is a look at where Roethlisberger ranked in the NFL in 2017:

Multi-Touchdown Passing Games: 10 (T-2nd)

Passes for First Downs: 207 (4th)
Pass Completions: 360 (T-4th)
Passing Yards: 4,251 (5th)
Passing Touchdowns: 28 (T-5th)

Passes for 25-Plus Yards: 33 (8th)

# STARTING IN STYLE

In his career, **QB Ben Roethlisberger** owns a 135-63 (.682) record as a starting quarterback in the regular season - the second best regular season record in the NFL among all active quarterbacks (min. 50 starts).

The following is a look at the top five starting records among active quarterbacks in the NFL (min. 50 starts):

# STARTING RECORDS AMONG ACTIVE QBs (Min. 50 Starts)

Rk.	PLAYER, TEAM	<u>W</u>	LΙ	Pct.
1.	Tom Brady, NE	196	55 0	.781
2.	Ben Roethlisberger, PIT	135	63 0	.682
3.	Russell Wilson, SEA	65	30 1	.677
4.	Aaron Rodgers, GB	94	48 0	.662
5	Andrew Luck IND	43	27.0	614

Roethlisberger earned 117 wins in his first 175 regular-season starts - the second-most by an NFL QB in League history through 175 starts:

# Rk. PLAYER IN FIRST 175 STARTS 1. Tom Brady 136 2. Ben Roethlisberger 117 T3. Peyton Manning Brett Favre Johnny Unitas 116

Roethlisberger made his 150th career regular season start in Week 8 vs. Indianapolis in 2014 to become just the fourth quarterback in NFL history to record 100 wins in their first 150 regular season starts (Tom Brady: 116, Joe Montana: 108, Terry and Bradshaw: 102).

Roethlisberger registered his 90<sup>th</sup> career win in his 135<sup>th</sup> career start, becoming the fifth fastest quarterback who began their career in the Super Bowl era to reach 90 wins.

He earned his 130th win as a starting quarterback in his 192nd start in Week 10 of 2017 at Indianapolis to mark the third-fewest starts in NFL history to win 130 games (Tom Brady: 168 and Peyton Manning: 189).

# **CONTROLLING THE NORTH**

**QB Ben Roethlisberger** is 54-17 (.761) as a starter against AFC North opponents during his career and led the Steelers to the best divisional record during the 2013 and 2014 regular seasons (4-2) and in 2016 (4-1).

Since 2010, Roethlisberger is 30-10 against divisional foes during the regular season.

Roethlisberger has finished with a .500 or above record against AFC North opponents during the regular season in 13 of his 14 NFL seasons, including winning at least five games in five campaigns:

# ROETHLISBERGER RECORD VS. AFC NORTH AS A STARTER

<b>SEASON</b>	•	RECORD
2008		6-0
2017		5-0
2010		5-0
2007		5-0
2004		5-0
2016		4-1
2014		4-2
2013		4-2
2011		4-2
2005		3-1
2012		2-1
2006		3-3
2015		2-2
2009		2-3

In his 70 career starts versus division opponents, Roethlisberger has posted a perfect passer rating once (11/5/07 vs. Baltimore) and has recorded a passer rating of over 100.0 a total of 23 times.

The following is a look at his statistics against the AFC North in his 70 games as a starter:

## ROETHLISBERGER'S STATS VS. AFC NORTH

CATEGORY	<u>STATISTIC</u>
Record	54-17
Completion Pct. (CompAtt.)	65.2 (1,470-2,257)
Passing Yards	17,018
Passing Touchdowns	104
Interceptions	65
Passer Rating	91.1

Also, the following is a look at Roethlisberger's career statistics against AFC North opponents as a starter at home compared to the road:

#### ROETHLISBERGER VS. AFC NORTH AT HOME AND AWAY

<u>Statistic</u>	Home vs. AFC North	Away vs. AFC North
Record	28-7	26-10
Completion Pct. (CompAtt.)	62.4 (669-1,070).	61.6 (731-1,187)
Passing Yards	8,580.	8,418
Passing Touchdowns	60 .	44
Interceptions		
Passer Rating		

# **FEELING AT HOME IN OHIO**

**QB Ben Roethlisberger** is from Findlay, Ohio, and played collegiately at Miami (Ohio), so it is no wonder he feels at home while playing at Cincinnati or Cleveland.

Including the postseason, Roethlisberger is a combined 24-4 playing in games played in Ohio (Paul Brown Stadium: 13-2 and FirstEnergy Stadium: 11-2).

Below is Roethlisberger's passing stats for games at Cincinnati and Cleveland:

## **ROETHLISBERGER IN GAMES PLAYED IN OHIO**

	<u>GP</u>	<u>Att.</u>	<u>Cmp.</u>	Pct.	<u>Yds.</u>	<u>TDs</u>	<u>Int</u>	Rat.
@ Cin	15	486	318	65.4	3,815	23	10	96.5
@ Cle	13	401	243	60.6	2,898	18	8	89.3
Total	28	887	561	63.2	6,713	41	18	93.3

# **HOME COOKING**

**QB Ben Roethlisberger** owns a 74-24 (.763) mark in the regular season in his career as a starter at Heinz Field, including winning his first eight starts as a rookie in 2004.

Since the start of the 2011 season, the signal caller is 36-12 at home as a starter. Over that time period, Roethlisberger is one of five active quarterbacks to have a passer rating of at least 100.0 at home during the regular season (103.9).

Below is a breakdown of Roethlisberger's statistics in his Heinz Field career:

#### **ROETHLISBERGER'S STATS AT HEINZ FIELD**

CATEGORY	<u>STATISTIC</u>
Record	74-24
Completion Pct. (CompAtt.)	64.7 (2,084-of-3,221)
Passing Yards	26,179
Passing Touchdowns	189
Interceptions	80
Passer Rating	99.1
300-plus Yard Games	31
Multi-Touchdown Performances	56 (43-12 record)*
Threw 3 touchdowns in Week 10 of 2	2015. but did not start

Roethlisberger threw at least one touchdown pass in 45 consecutive home games at Heinz Field - the third-longest streak in NFL history:

# Rk. PLAYER (YEAR) WITH AT LEAST 1 TD PASS 1. Drew Brees (10/18/09-11/27/16) 60 2. Tom Brady (9/14/09-12/14/14) 47 3. Ben Roethlisberger (12/19/10-9/17/17) 45 4. Dan Marino (10/9/83-11/14/88) 39

# **WINNING NO. 125**

Aaron Rodgers (10/5/08-12/2/12)

**QB Ben Roethlisberger** became the seventh quarterback in NFL history to record 125 regular-season game wins as a starter during the Steelers' Week Two win against Minnesota (26-9) at Heinz Field.

Roethlisberger joined Dan Marino, Peyton Manning, Brett Favre, John Elway, Drew Brees and Tom Brady as the only quarterbacks in NFL history with at least 125 regular-season wins as a starting quarterback:

#### **MOST REGULAR-SEASON WINS**

35

<u>RK.</u>	<u>PLAYER</u>	AS A STARTING QB
1.	Tom Brady	196*
T2.	Brett Favre	186
	Peyton Manning	186
4.	John Elway	148
5.	Dan Marino	147
6.	Drew Brees	142*
7.	Ben Roethlisberge	er 135*

<sup>\*</sup>Denotes Active Players

# **FIRST TO 500 TIMES THREE**

**QB Ben Roethlisberger** became the first player in NFL history to register three regular-season games with at least 500 passing yards during Week 14's 39-38 win over Baltimore in 2017:

## **ROETHLISBERGER'S 500 PASSING YARD GAMES**

<u>GAME</u>	Att.	<u>Cmp.</u>	Pct.	Yds.	<u>TDs</u>	Int Rat.
12/20/09 vs. GB	46	29	63.0	503	3	0 121.9
10/26/14 vs. IND	49	40	81.6	522	6	0 150.6
12/10/17 vs. BAI	44	66	66.7	506	2	0 99.7

# **FACING THE NFC**

In 51 career regular-season games against NFC opponents, **QB Ben Roethlisberger** has posted a 35-16 record, including winning each of his first seven starts against conference members.

Roethlisberger completed 23-of-35 passing for 243 yards with two touchdowns for a passer rating of 104.8 in Week Two's 26-9 win at Heinz Field against the Minnesota Vikings, and tallied his first 300-yard game of 2017, leading the Steelers to a 20-15 win at Detroit in Week Eight, finishing with 317 yards, including a 97-yard touchdown connection with WR JuJu Smith-Schuster. He completed 33-of-45 passes for 351 yards with four touchdowns and two interceptions for a passer rating of 106.8, leading the Steelers to a game-winning drive for the 41st time in his NFL career (regular season: 37 / postseason: 4) in a 31-28 win vs. Green Bay on Sunday Night Football in Week 12.

Below is a look at the quarterback's numbers in regular-season games against NFC opponents:

#### ROETHLISBERGER'S STATS VS. THE NFC

<u>CATEGORY</u>	<u>STATISTIC</u>
Record	35-16
Completion Pct. (CompAtt.)	64.4 (1,049-of-1,630)
Passing Yards	13,272
Passing Touchdowns	81
Interceptions	37
Passer Rating	96.7
300-plus Yard Games	18
Multi-Touchdown Performances	25 (18-7 record)

Roethlisberger's statistics against the NFC are equally impressive in games at Heinz Field.

In 25 career regular-season games against NFC opponents at home, Roethlisberger has a 20-5 mark while completing 517-of-809 passes (63.9 pct.) for 6,763 yards with 47 touchdowns and 15 interceptions for a passer rating of 101.8.

# THE 45 AND 50,000 CLUB

**QB Ben Roethlisberger** became the eighth quarterback in NFL history - first in team history - to reach 50,000 passing yards in regular-season career games - a feat he accomplished in Week 13 of 2017 at Cincinnati. He reached 50,000 passing yards in his 197th regular-season game to become the fifth quarterback in NFL history to reach the milestone in fewer than 200 games.

Roethlisberger became the first player in Steelers history to register 45,000 career passing yards in Week 10's game vs. Dallas. He was the 11th quarterback in NFL history to reach the mark, the eighth to do so with one team, and the fourth active signal caller with 45,000 passing yards.

# **BEN GOING OVER 90**

**QB Ben Roethlisberger** threw his third touchdown of 94+ yards in Week Eight's 20-15 win at Detroit in 2017, becoming the first quarterback in NFL history with three touchdown passes of 94+ yards and the fourth in NFL history with three touchdown throws of 90+ yards, joining Len Dawson, Joe Montana and Billy Wade.

His 97-yard connection with **WR JuJu Smith-Schuster** is the longest passing play in franchise history and ties as the longest offensive play in franchise record books.

# **BEN AMONG ACTIVE BESTS**

QB Ben Roethlisberger ranks in the top 10 among active NFL quarterbacks with a 7.86 yards per attempt average (2nd), 51,065 passing yards (4th), 4,164 completions (5th), 329 passing touchdowns (5th) and a 94.0 passer rating (6th):

#### **NFL ACTIVE PASSING YARDS PER ATTEMPT LEADERS**

<u>Rk.</u>	<u>PLAYER</u>	CMP-ATT	<b>YARDS</b>	YDS/ATT.
1.	Aaron Rodgers	3,188-4,895	38,502	7.87
2.	Ben Roethlisberger	4,164-6,493	51,065	7.86
3.	Russell Wilson	1,815-2,834	22,176	7.82
4.	Philip Rivers	4,171-6,492	50,348	7.76
5.	Kirk Cousins	1,372-2,096	16,206	7.73

#### NFL ACTIVE PASSING YARDAGE LEADERS

<u>Rk.</u>	<u>PLAYER</u>	<u>GP</u>	CMP-ATT	<b>YARDS</b>
1.	Drew Brees	249	6,222-9,294	70,445
2.	Tom Brady	253	5,629-8,805	66,159
3.	Eli Manning	216	4,424-7,396	51,682
4.	Ben Roethlisberger	200	4,164-6,493	51,065
5.	Philip Rivers	196	4,171-6,492	50,348

## **NFL ACTIVE PASSING TOUCHDOWN LEADERS**

<u>Rk.</u>	<u>PLAYER</u>	<u>GP</u>	<u>TDS</u>
T1.	Tom Brady	253	488
	Drew Brees	249	488
3.	Philip Rivers	196	342
4.	Eli Manning	216	339
5.	Ben Roethlisberger	200	329

# **TOP OF THE STEELERS CHARTS**

**QB Ben Roethlisberger** holds nearly all passing records in Pittsburgh Steelers franchise history.

He became the first player in Steelers history to record 40,000 passing yards, a feat he reached during Week Eight's game vs. Cincinnati in 2015 and reach 50,000 which he accomplished in Week 13 at Cincinnati in 2017.

His 51,065 passing yards, 329 passing touchdowns and 4,164 completions are tops in the team's record books:

## STEELERS ALL-TIME PASSING YARDAGE LEADERS

<u>Rk.</u>	STEELER, YEARS	CMP-ATT	YARDS
1.	Ben Roethlisberger, 2004-1	7 4,164-6,493	51,065
2.	Terry Bradshaw, 1970-83	2,025-3,901	27,989
3.	Kordell Stewart, 1995-2002	1,190-2,107	13,328
4.	Neil O'Donnell, 1991-95	1,069-1,871	12,867
5.	Bubby Brister, 1986-92	776-1,477	10,104

## STEELERS ALL-TIME PASSING TOUCHDOWN LEADERS

<u>Rk.</u>	<u>STEELER</u>	<u>GP</u>	<u>TDS</u>
1.	Ben Roethlisberger	200	329
2.	Terry Bradshaw	168	212
3.	Kordell Stewart	113	70
4.	Neil O'Donnell	66	68
5.	Bobby Layne	55	66

#### STEELERS ALL-TIME PASS COMPLETION LEADERS

<u>Rk.</u>	<u>STEELER</u>	<u>GP</u>	<u>CMP</u>
1.	Ben Roethlisberger	200	4,164
2.	Terry Bradshaw	168	2,025
3	Kordell Stewart	113	1 190

# **BEN AMONG ALL-TIME BESTS**

**QB Ben Roethlisberger** ranks in the top 10 in NFL history in pass completions (8th - 4,164), passing yards (8th - 51,065) and touchdown passes (9th - 329):

#### **MOST PASS COMPLETIONS - NFL HISTORY**

<u>Rk.</u>	<u>PLAYER</u>	<b>COMPLETIONS</b>
1.	Brett Favre	6,300
2.	Drew Brees	6,222*
3.	Peyton Manning	6,125
4.	Tom Brady	5,629*
5.	Dan Marino	4,967
6.	Eli Manning	4,424*
7.	Philip Rivers	4,171*
8.	Ben Roethlisberger	4,164*
9.	John Elway	4,123
10.	Warren Moon	3,988

#### **MOST PASSING YARDS - NFL HISTORY**

<u>Rk.</u>	<u>PLAYER</u>	<b>PASSING YARDS</b>
1.	Peyton Manning	71,940
2.	Brett Favre	71,838
3.	Drew Brees	70,445*
4.	Tom Brady	66,159*
5.	Dan Marino	61,361
6.	Eli Manning	51,682*
7.	John Elway	51,475
8.	Ben Roethlisberger	51,065*
9.	Philip Rivers	50,348*
10.	Warren Moon	49.325

## **MOST TOUCHDOWN PASSES - NFL HISTORY**

<u>Rk.</u>	<u>PLAYER</u>	<u>TDS</u>
1.	Peyton Manning	539
2.	Brett Favre	508
T3.	Tom Brady	488*
	Drew Brees	488*
5.	Dan Marino	420
T6.	Philip Rivers	342*
	Fran Tarkenton	342
8.	Eli Manning	339*
9.	Ben Roethlisberger	329*
10.	Aaron Rodgers	313*

<sup>\*</sup>Denotes Active Players

# **BEN'S CAREER GAME**

**QB Ben Roethlisberger** set single-game Steelers franchise records during Week 8's 51-34 win over Indianapolis in 2014 with 40 pass completions, 522 passing yards and six passing touchdowns.

His 522 passing yards tied as the fourth-most in an NFL game:

# MOST PASSING YARDS IN A GAME - NFL HISTORY Rk. PLAYER PASSING YARDS

1.	Norm Van Brocklin, 9/28/1951	554
T2.	Matt Schaub, 11/18/2012	527
	Warren Moon, 12/16/1990	527
T4.	Ben Roethlisberger, 10/26/201	14 522
	Boomer Esiason, 11/10/1996	522

# BEN TO A.B.

**QB Ben Roethlisberger** connected with **WR Antonio Brown** on their 50th touchdown strike on the game-winning score in Week 16's AFC North title game clincher in 2016 against Baltimore at Heinz Field (31-27) - marking the most touchdown connections by a tandem in Steelers history.

The duo has since connected on nine more scoring strikes, including three on the team's 40-17 Thursday Night Football in vs. Tennessee in Week 11, two in a 31-28 win vs. Green Bay on Sunday Night Football in Week 12 and one on Monday Night Football at the Cincinnati Bengals (W, 23-20) in 2017:

# MOST TOUCHDOWN CONNECTIONS STEELERS HISTORY

Rk.	<u>PLAYERS</u>	<u>TOUCHDOWNS</u>
1.	Ben Roethlisberger-Antonio	Brown 59
2.	Terry Bradshaw-Lynn Swann	49
3.	Terry Bradshaw-John Stallworth	ո 44

# **HITTING 3,000 IN 12 STRAIGHT**

**QB Ben Roethlisberger** extended his consecutive seasons of throwing for 3,000 yards to 12 during Week 13's game at the Cincinnati Bengals in 2017.

He joined Brett Favre (18), Peyton Manning (13), Drew Brees (13), Eli Manning (13) and Philip Rivers (12) as just the sixth signal caller in NFL history to have such a streak:

# CONSECUTIVE SEASONS WITH 3,000 PASSING YARDS - NFL HISTORY

<u>Rk.</u>	<b>QUARTERBACK</b>	CONS. YEARS (SEASONS)
1.	Brett Favre	18 (1992-2009)
2.	Drew Brees	14 (2004-17)
T3.	Eli Manning	13 (2005-17)
	Peyton Manning	13 (1998-2010)
T5.	Ben Roethlisberger	12 (2006-17)
	Philip Rivers	12 (2006-17)

# **15 IN FIRST 14**

QB Ben Roethlisberger threw three touchdowns in Week 11 vs. Tennessee to increase his 2017 season total to 16. He has now thrown at least 15 touchdown passes in each of his first 14 NFL seasons - breaking a tie with Peyton Manning to set the longest streak of 15 touchdown campaigns to start an NFL career:

## MOST CONSECUTIVE 15-TOUCHDOWN PASS

<u>Rk.</u>	<u>PLAYER</u>	<u>SEASONS TO</u>	<u>Start a cai</u>
1.	Ben Roethlisberger,	2004-17	14
2.	Peyton Manning, 1998	3-2010	13
T3.	Jim Kelly, 1986-95		10
	Dan Marino, 1983-92	<u>)</u> -	10
	Fran Tarkenton, 1961	-70	10

# **BEN'S NUMBERS**

#### 1st

Became the first quarterback in NFL history to with 500 passing yards in three career games (Week 8 2014, Week 15 2009 and Week 14 2017).

#### 6

Roethlisberger is one of six quarterbacks in NFL history to throw at least 185 touchdowns at home during the regular season.

#### 8

Became the fifth quarterback (eighth occasion) to record at least 20 regular-season wins against one opponent since the 1970 season, earning his 20th regular-season win vs. Cleveland in Week 11 of 216, joining Dan Marino (vs. Colts), Brett Favre (vs. Bears and Lions), John Elway (vs. Chargers and Seahawks) and Tom Brady (vs. Bills and Jets).

#### 9

Roethlisberger has thrown 20 touchdowns or more during his NFL career in nine seasons - a franchise record - including each of the previous seven (2011-17).

#### 15

He has thrown at least 15 touchdown passes in each of his first 14 NFL seasons, the most consecutive seasons with 15 or more scoring tosses to start a NFL career.

## **20-PLUS**

The Steelers have scored at least 20 points in 80 of the 98 games at home with Roethlisberger as the starter.

#### 45

Number of games Roethlisberger has totaled at least three touchdown passes in his career in 45 games (44 regular season, 1 postseason), including two games in 2017.

#### 53

Roethlisberger has thrown 53 300-plus yard passing games in his regular season NFL career - most in franchise history - and became the ninth QB in NFL history to reach 50 with one team (11th overall).

## 135-63

Roethlisberger's record as a starting quarterback in the regular season - the second best record in the NFL among all active quarterbacks (min. 50 starts) - and most wins in franchise history for a starting signal caller.

## 125.0

Has recorded a passer rating of 125.0 or better 18 times in his NFL career (minimum 20 attempts), most recent Week 12 on Thursday Night Football at Indianapolis Colts (146.0).

#### 150.0

Roethlisberger has posted a passer rating of 150.0 or better in eight games during his NFL career (min. 10 attempts/game) - the most all-time.

## 400

Since entering the NFL in 2004, Roethlisberger has produced 10 400-plus yard games - tied as the fourth-most in NFL history.

# **MOVING ON UP**

**QB Ben Roethlisberger** leads the Steelers in nearly all major career statistics. The following is where Roethlisberger ranks in Steelers history in several key passing categories:

# Roethlisberger's Career Rankings Among Steelers QBs

0.1	01-11-11-	B
Category	<u>Statistic</u>	Rank
Single-Season TD Passes (2007 and 2014)		
Single-Season Passing Yards (2014)	4,952	1 <sup>st</sup>
Career Passing TDs (regular season)	329	1 <sup>st</sup>
Single-Season Completions (2014)	408	1 <sup>st</sup>
Single-Season Pass Attempts (2014)	608	1 <sup>st</sup>
Single-Season Completion Pct. (2015)	68.0	1 <sup>st</sup>
Single-Season Passer Rating (2007)	104.1	1 <sup>st</sup>
3,000-Yard Passing Seasons (2006-17)	12	1st
Consecutive 3,000-Yard Passing Seasons (2006-1	7) 12	1 <sup>st</sup>
Single-Game Completion Pct. (11/26/07 vs. Miami)	85.7	1 <sup>st</sup>
Seasons w/ 250+ Completions (2006-09, '11-17)	11	1 <sup>st</sup>
Seasons w/ Completion Pct. of 60.0+ (2004, '05, '07, '09-'		
Seasons w/ Passer Rating of 90.0+ (2004, '05, '07, '09-'	16)11	1st
Completions in Single Game (12/10/17 vs. Baltimore)	44	1st
Attempts in Single Game (12/10/17 vs. Baltimore)	66	1st
Passing Yards in Single Game (10/26/14 vs. Indianapoli	is)522	1 <sup>st</sup>
Career Winning Pct	681	1st
Career Completions		
Career Attempts	6,493	1st
Career Passing Yards	51,065	1st
Career Completion Pct	64.1	1st
Career Passing Yards/Attempts	7.9	1st
Career QB Rating		
Career 300-yard Passing Games (reg and posteas	on) 56	1st
Career Games w/ 30+ Completions (reg and posts	eason). 21	1st
Career Games w/ 100.0+ Passer Rating (reg and post	eason) <sup>′</sup> . 85	1 <sup>st</sup>
Career Perfect Passer Rating Games (158.3) **	3	1st
Career QB Rating in 4th Qtr. *	92.7	1st
Career Touchdown Passes in Final 2 mins./game *	45	1st
Consecutive Reg. Gms. w/ At Least One TD Pass (2012-Week 1	of 2014) 30	1st
Games Played by Rookie QB (2004)	14	1st
Passing Attempts by Rookie QB (2004)	295	1st
Pass Completions by Rookie QB (2004)		
Passing Yards by Rookie QB (2004)		
Passing TDs by Rookie QB (2004)	17	1st
Rushing Attempts by Rookie QB (2004)	56	1st
Rushing Yards by Rookie QB (2004)	144	1st
Completion Pct. by Rookie QB (2004) **	66.4	1st
Passer Rating by Rookie QB (2004) **	08.1	1st
Comp. %./Single Game by Rookie QB (10/17/04 vs.	Dal ) **84 0	1st
Consecutive Wins to Start Career (2004) **	13	1st
Consecutive Wins to Start Career (2004) ** Total Wins by Rookie QB (2004) **	13	
Passing TDs in Single Game (10/26/14 vs. Ind. and 11/2/14	ve Bal ) 6	1st
Single-Game TD Passes at Heinz Field (10/26/14 vs. Ind. and 11/2/14		
Passing TDs in Back-to-Back Games **		
Total Wins When Throwing for 300-plus Yards		
Seasons w/ 25+ Passing TDs (2007, '09, '12-17)	30	
Career Wins (Regular Season)		
Career TD Passes (indoors)		
Career Touchdown Passes in Dec./Jan		
Single-Game TD Passes on MNF (11/5/07 vs. Bal.		T 1st
Consecutive Passes Completed (11/26/07 vs. Miar	ງວ ກi\ 15	T 1st
Career Rushing Yards (by QB)	1 252	7rd
Career Rushing Touchdowns (by QB)	1,202	Drd
Career Rushing Touchidowns (by QD)	10	ɔ <sup></sup> °

<sup>\*</sup> Since 1991

<sup>\*\*</sup> NFL Record

# NO. 84: ANTONIO BROWN

WR Antonio Brown led all NFL players with 1,533 receiving yards in 2017 and finished fifth with 101 receptions on the year, despite missing the final two games of the season due to injury.

Brown eclipsed 100 receiving yards in eight of his 14 games of 2017, and added 10 or more catches in six.

Brown opened the 2017 season setting a new team Kickoff Weekend record for receptions with 11 for 182 receiving yards - the second-most by a Steeler in a Week One matchup. His 182 receiving yards marked the 30th 100-receiving yard game of his NFL career, breaking a tie for the most such games in team history.

In Week 11 vs. Tennessee, Brown caught three touchdowns for the second time in his NFL career in a game, finishing with 10 catches for 144 receiving yards.

Below is a look at where Brown ranked in the NFL in 2017:

- Receiving Yards: 1,533 (1st)
- 100-Yard Receiving Games: 8 (1st)
- 10-Reception Games: 6 (1st)
- Receptions Per Game: 7.2 (1st)
- Receptions for First Downs: 71 (2nd)
- Receptions of 25-Plus Yards: 16 (2nd)
- Touchdown Catches: 9 (T-4th)
- **Receptions**: 101 (5th)
- Yards From Scrimmage: 1,533 (8th)

# **FIVE-YEAR SPAN**

**WR Antonio Brown** has caught 582 passes for 7,848 receiving yards in the 2013-17 seasons to mark the most receptions and the most receiving yards by any player in any five-year span in NFL history:

## MOST RECEPTIONS IN ANY FIVE-YEAR SPAN: NFL HISTORY

<u>Rk.</u>	<u>PLAYER</u>	<b>RECEPTIONS</b>
1.	Antonio Brown, 2013-17	582
2.	Marvin Harrison, 1999-2003	563
3.	Wes Welker, 2008-12	560

## MOST RECEIVING YARDS IN ANY FIVE-YEAR SPAN: NFL HISTORY

<u>Rk.</u>	<u>PLAYER</u>	<b>RECEPTIONS</b>
1.	Antonio Brown, 2013-17	7,848
2.	Marvin Harrison, 1999-2003	7,594
3.	Calvin Johnson, 2011-15	7,428

**Brown's** 481 catches and 6,315 receiving yards in the 2013-16 seasons marked the most receptions and the second-most receiving yards by any player in a four-year span in NFL history.

# **FASTEST TO 650 AND 700**

**WR Antonio Brown** reached 700 career receptions on his eighth catch in his 111th career regular-season game in Week 11 vs. Tennessee of 2017, setting an NFL record for the fewest games to the mark (Marvin Harrison: 114):

#### **FEWEST GAMES TO 650 CATCHES: NFL HISTORY**

<u>Rk.</u>	<u>PLAYER</u>	<u>GAMES</u>
1.	Antonio Brown	111
2.	Marvin Harrison	114
3.	Andre Johnson	120

Brown also set the record for the fewest games to career catch No. 650 in his 104th career regular-season game in Week Three of 2017 at Chicago (Marvin Harrison: 107).

# **BROWN SINCE 2010**

**WR Antonio Brown** has recorded six 1,000-receiving yard campaigns (2011 and '13-17) and an NFL record five consecutive 100-catch seasons, from 2013-17, since entering the NFL in 2010. His 733 receptions and 9,910 receiving yards are the most since entering the NFL in 2010:

#### **NFL RECEPTION LEADERS: 2010-CURRENT**

<u>Rk.</u>	PLAYER, TEAM	<u>GP</u>	REC.
1.	Antonio Brown, PIT	115	733
2.	Larry Fitzgerald, ARI	126	711
3.	Brandon Marshall, MIA-CHI-NYJ-NYG	111	632
T4.	Demaryius Thomas, DEN	117	629
	Jason Witten, DAL	128	629

#### **NFL RECEIVING YARDS LEADERS: 2010-CURRENT**

<u>Rk.</u>	PLAYER, TEAM	REC.	<b>YARDS</b>
1.	Antonio Brown, PIT	733	9,910
2.	Julio Jones, ATL	585	9,054
3	Demaryius Thomas, DEN	629	8,653
4.	Calvin Johnson, DET	538	8,548
5.	Larry Fitzgerald, ARI	711	8,478

Brown's 19 regular-season games with at least 10 catches are the most in the NFL since he entered the League in 2010:

# **NFL 10-CATCH GAME LEADERS: 2010-CURRENT**

<u>Rk.</u>	PLAYER, TEAM	10-CATCH GAMES
1.	Antonio Brown, PIT	19
T2.	Calvin Johnson, DET	13
	Julio Jones, ATL	13
T4.	Larry Fitzgerald, ARI	11
	Brandon Marshall, MIA-CHI-NYJ-N	NYG 11
6.	A.J. Green, CIN	10

His 16 regular-season games with at least 10 catches and 100 receiving yards are the most in the NFL since he entered the League in 2010:

# NFL 10-CATCH AND 100-YARD GAME LEADERS: 2010-CURRENT

<u>Rk.</u>	PLAYER, TEAM	D-CATCH/100-YARDGAMES
1.	Antonio Brown, PIT	16
T2.	Calvin Johnson, DET	12
	Julio Jones, ATL	12
T4.	A.J. Green, CIN	10
	Brandon Marshall, MIA-CHI-NYJ-N	YG 10

Brown has reached 100 receiving yards in 37 regular-season games since entering the NFL - tied as the second-most such games since 2010:

#### **NFL 100-YARD GAME LEADERS: 2010-CURRENT**

<u>Rk.</u>	PLAYER, TEAM 1	00-YARD GAMES
1.	Julio Jones, ATL	39
T2.	Antonio Brown, PIT	37
	Calvin Johnson, DET	37
4.	Brandon Marshall, MIA-CHI-NYJ-N	YG 36
5.	Demaryius Thomas, DEN	32

# 10+100+2

5

WR Antonio Brown leads all NFL players with five regularseason games with at least 10 catches, 100 receiving yards and two touchdown receptions since entering the NFL in 2010.

# **BROWN ON THE TEAM'S CHARTS**

WR Antonio Brown's 2015 receptions and receiving yards totals marked the most by a Steeler in a single-season in team history. His 101 receptions are the sixth-most and his 1,533 receiving yards in 2017 are the third-most by a Steeler in a single-season:

# STEELERS SINGLE-SEASON RECEPTION LEADERS

DI CTELLED VEAD DECEDIONS		
KK.	<u>STEELER, YEAR</u>	<u>RECEPTIONS</u>
1.	Antonio Brown, 2015	136
2.	Antonio Brown, 2014	129
3.	Hines Ward, 2002	112
4.	Antonio Brown, 2013	110
5.	Antonio Brown, 2016	106
6.	Antonio Brown, 2017	101

# STEELERS SINGLE-SEASON RECEIVING YARDS LEADERS

<u>Rk.</u>	STEELER, YEAR	<b>RECEIVING YARDS</b>
1.	Antonio Brown, 2015	1,834
2.	Antonio Brown, 2014	1,698
3.	Antonio Brown, 2017	1,533
4.	Antonio Brown, 2013	1,499
5.	Yancey Thigpen, 1997	1,398

# **BROWN'S FRANCHISE DAY**

**WR Antonio Brown** posted the most prolific receiving game for a player in Steelers history in Week Nine's 38-35 win vs. Oakland in 2015.

He led all players with franchise records of 17 catches for 284 receiving yards, and added 22 rushing yards for a team record 306 yards from scrimmage:

#### STEELERS SINGLE-GAME RECEPTION LEADERS

<u>Rk.</u>	STEELER	<b>RECEPTIONS</b>
1.	Antonio Brown, Nov. 8, 2015	17
2.	Antonio Brown, Dec. 20, 2015	16
T3.	Antonio Brown, Nov. 13, 2016	14
	Courtney Hawkins, Nov. 1, 1998	14
T5.	Antonio Brown, Jan. 3, 2016	13
	Hines Ward, Nov. 30, 2003	13

# STEELERS SINGLE-GAME RECEIVING YARDS LEADERS

<u>Rk.</u>	STEELER	REC. YARDS
1.	Antonio Brown, Nov. 8, 2015	284
2.	Plaxico Burress, Nov. 10, 2002	253
3.	Buddy Dial, Oct. 22, 1961	235
4.	Antonio Brown, Dec. 10, 2017	213
5.	Markus Wheaton, Nov. 29, 2015	201

## STEELERS SINGLE-GAME SCRIMMAGE YARDS LEADERS

<u>Rk.</u>	STEELER	SCRMG. YARDS
1.	Antonio Brown, Nov. 8, 2015	306
2.	Le'Veon Bell, Dec. 11, 2016	298
3.	Frenchy Fuqua, Dec. 20, 1970	256
4.	Le'Veon Bell, Nov. 30, 2014	254
5.	Plaxico Burress, Nov. 10, 2002	253

# **BROWN ON THE TEAM'S CHARTS**

**WR Antonio Brown** is the second player in Steelers history with 700 receptions, second with 9,000 with receiving yards and fourth with 10,000 yards from scrimmage:

# STEELERS ALL-TIME RECEPTION LEADERS

Rk.	STEELER, YEARS	<b>RECEPTIONS</b>
1.	Hines Ward, 1998-2011	1,000
2.	Antonio Brown, 2010-17	733
3.	Heath Miller, 2005-15	592

## STEELERS ALL-TIME RECEIVING YARDS LEADERS

<u>Rk.</u>	STEELER, YEARS	<b>REC. YARDS</b>
1.	Hines Ward, 1998-2011	12,083
2.	Antonio Brown, 2010-17	9,910
3.	John Stallworth, 1974-878,723	8,723

# STEELERS ALL-TIME SRIMMAGE YARDAGE LEADERS Rk. STEELER. YEARS RUSH YDS/REC YDS SCRMG.YARI

<u>KK.</u>	STEELER, YEARS	RUSH YDS/REC YDS	SCRING.YARD
1.	Franco Harris, 1972-83	11,950 / 2,284	14,234
2.	Hines Ward, 1998-2011	428 / 12,083	12,511
3.	Jerome Bettis, 1996-20	05 10,571 / 806	11,377
4.	Antonio Brown, 2010-17	119 / 9,910	10,029
5.	John Stallworth, 1974-87	7 111 / 8,723	8,834

Brown caught his ninth touchdown pass of the 2017 season in Week 13 of 2017 at Cincinnati, increasing his career total to 59 - the third-most touchdown receptions team history:

# STEELERS ALL-TIME RECEIVING TOUCHDOWN LEADERS

<u>Rk.</u>	STEELER, YEARS	<u>REC.</u>	<u>YARDS</u>	<u>TDs</u>
1.	Hines Ward, 1988-2011			85
2.	John Stallworth, 1974-87	537	8,723	63
3.	Antonio Brown, 2010-17	733	9,910	59
4.	Lynn Swann, 1974-82	336	5,462	51
5.	Heath Miller, 2005-15	592	6,569	45

Brown increased his overall touchdown total to 64 in Week 13 at Cincinnati - tying John Stallworth for the fourth-most total touchdowns in team history:

## STEELERS ALL-TIME TOUCHDOWN LEADERS

<u>Rk.</u>	STEELER, YEARS RU	ISH / REC / RET	<u>TDS</u>
1.	Franco Harris, 1972-83	91/9/0	100
2.	Hines Ward, 1998-2011	1 / 85 / 0	86
3.	Jerome Bettis, 1996-2005	78 / 2 / 0	80
T4.	Antonio Brown, 2010-17	0 / 59 / 5	64
	John Stallworth, 1974-87	1 / 63 / 0	64

His 37 100-receiving yard games are the most in the category in Steelers history:

# Rk. STEELER, YEARS IN STEELERS HISTORY 1. Antonio Brown, 2010-17 37 2. Hines Ward, 1998-2011 29 3. John Stallworth, 1974-87 25

# **BROWN'S STEELERS NOTES**

Through his eighth year **WR Antonio Brown** has caught 10 passes or more in 19 games of his NFL career, all with the Steelers, the most double-digit reception games in team history:

	MOST DOUBLE-DIGIT CATCH
Rk. STEELER, YEARS	<b>GAMES: STEELERS HISTORY</b>
1. Antonio Brown, 2010-17	19
2. Hines Ward, 1998-2011	7
T3. Heath Miller, 2005-15	3
Yancey Thigpen, 1992-97	3

Brown has caught at least two touchdown catches in 14 games in his NFL career, all with Pittsburgh, the second-most multi-touchdown catch games in Steelers history:

	MOST MULTI-TOUCHDOWN
Rk. STEELER, YEARS	<b>GAMES: STEELERS HISTORY</b>
1. Buddy Dial, 1959-63	15
2. Antonio Brown, 2010-17	14
3. Lynn Swann, 1974-82	10
4. John Stallworth, 1974-87	9
T5. Louis Lipps, 1984-91	7
Roy Jefferson, 1965-69	7

He ranks fourth in Steelers history for the most games with 100 scrimmage yards:

## MOST 100-SCRIMMAGE YARD GAMES: STEELERS HISTORY

<u>Rk.</u>	STEELER, YEARS	100-YARD GAMES
1.	Franco Harris, 1972-83	57
2.	Jerome Bettis, 1996-2005	53
3.	Le'Veon Bell, 2013-17	41
4.	Antonio Brown, 2010-17	39
5.	Hines Ward, 1998-2011	31

From 2014-15, Brown caught 23 touchdown passes - the most by a Steeler in back-to-back seasons - and joined Hines Ward as the only players with 10 or more touchdown receptions in consecutive years:

Rk. STEELER, YEARS	MOSTTOUCHDOWN CATCHES IN BACK-TO-BACK SEASONS
1. Antonio Brown, 2014-15	23
T2. Antonio Brown, 2015-16	22
Hines Ward, 2002-03	22

Brown's eight 100-receiving yard games in 2017 are tied for the second-most in team history in a single-season, behind his own team record set in 2015 of nine:

	MOST 100-REC. YARD GAMES
Rk. STEELER, YEARS	IN A SEASON: STEELERS HISTORY
1. Antonio Brown, 2015	9
T2. Antonio Brown, 2017	8
Antonio Brown, 2014	8
T4. Mike Wallace, 2010	7
John Stallworth, 1984	7
T6. Yancey Thigpen, 1997	6
Buddy Dial, 1963	6

# **BROWN NUMBER TO NOTE**

# 180

WR Antonio Brown became the first player in NFL history to record four 180-yard receiving games in a season in 2015 (195: Sept. 20, vs. San Francisco, 284: Nov. 8 vs. Oakland, 189: Dec. 20 vs. Denver and 187: Jan. 3 at Cleveland).

# **BROWN AMONG ACTIVE BESTS**

**WR Antonio Brown** ranks in the top 10 among active NFL players with 86.2 receiving yards per game (1st - min. 100 games), 733 receptions (5th), 483 receptions for first downs (5th), 9,910 receiving yards (5th) and 84 catches for 25-plus yards (6th):

# NFL ACTIVE RECEIVING YARDS PER GAME LEADERS (Min. 100 Games)

<u>Rk.</u>	<u>PLAYER</u>	<u>GP</u>	RECYDS	YDS/GM
1.	Antonio Brown	115	733-9,910	86.2
2.	A.J. Green	102	556-8,213	80.5
3.	Demaryius Thomas	117	629-8,653	74.0
4.	Larry Fitzgerald	218	1,234-15,545	71.3
5.	Brandon Marshall	172	959-12,215	71.0

# **NFL ACTIVE RECEPTION LEADERS**

<u>Rk.</u>	<u>PLAYER</u>	<u>GP</u>	REC.	<b>YARDS</b>
1.	Larry Fitzgerald	218	1,234	15,545
2.	Jason Witten	239	1,152	12,448
3.	Brandon Marshall	172	959	12,215
4.	Antonio Gates	220	927	11,508
5.	Antonio Brown	115	733	9,910

#### NFL ACTIVE RECEPTION FOR FIRST DOWN LEADERS

<u>Rk.</u>	<u>PLAYER</u>	<u>GP</u>	REC.	1ST DWN
1.	Larry Fitzgerald	219	1,234	801
T2.	Antonio Gates	220	927	632
	Jason Witten	239	1,152	632
4.	Brandon Marshall	172	959	631
5.	Antonio Brown	115	733	483

#### **NFL ACTIVE RECEIVING YARDS LEADERS**

<u>Rk.</u>	<u>PLAYER</u>	<u>GP</u>	REC.	<u>YARDS</u>
1.	Larry Fitzgerald	218	1,234	15,545
2.	Jason Witten	239	1,152	12,448
3.	Brandon Marshall	172	959	12,215
4.	Antonio Gates	220	927	11,508
5.	Antonio Brown	115	733	9,910

# NFL ACTIVE RECEPTIONS OF 25-PLUS YARDS LEADERS

<u>KK.</u>	PLAYER	<u>GP</u>	REC.	<u> 25+ YDS</u>
1.	DeSean Jackson	140	548	117
2.	Larry Fitzgerald	218	1,234	113
3.	Brandon Marshall	172	959	89
4.	Antonio Gates	220	927	87
5.	Julio Jones	95	585	85
6.	Antonio Brown	115	733	84

# **BROWN AMONG TOPS IN FIRST EIGHT**

**WR Antonio Brown** has caught 733 receptions for 9,910 receiving yards in the first eight years of his NFL career (2010-17) - the second-most catches and the sixth-most receiving yards by any player in their first eight seasons in NFL history:

## **NFL RECEPTION LEADERS:**

FIRST I	EIGH	IT Y	ΈΑ	RS	OF A CA	REEF	RINNFLE	HISTORY
<u>Rk.</u>	PL.	AYE	ĒR,	YEA	ARS		<b>RECEPTI</b>	ONS
_					4000		750	

1.	Marvin Harrison, 1996-2003	759
2.	Antonio Brown, 2010-17	733
T3.	Torry Holt, 1999-2006	712
	Brandon Marshall, 2006-13	712

## **NFL RECEIVING YARDS LEADERS:**

## FIRST EIGHT YEARS OF A CAREER IN NFL HISTORY

<u>Rk.</u>	<u>PLAYER, YEARS</u>	<u>RECEIVING YARDS</u>
1.	Torry Holt, 1999-2006	10,675
2.	Calvin Johnson, 2007-14	10,405
3.	Jerry Rice, 1985-1992	10,273
4.	Randy Moss, 1998-2005	10,147
5.	Marvin Harrison, 1996-200	03 10,072
6.	Antonio Brown, 2010-17	9,910

Brown has recorded 19 games with at least 10 catches, 16 with at least 10 catches and 100 receiving yards and 80 with at least five catches and 50 receiving yards - ranking first in a player's first eight years in NFL history:

#### **MOST 10-CATCH GAMES:**

#### FIRST EIGHT YEARS OF A CAREER IN NFL HISTORY

<u>Rk.</u>	PLAYER, YEARS	10-CATCH GAMES
1.	Antonio Brown, 2010-17	19
2.	Brandon Marshall, 2006-13	3 17
3.	Andre Johnson, 2003-10	15
T4.	Marvin Harrison, 1996-200	3 14
	Wes Welker, 2004-11	14
6.	Julio Jones, 2011-17	13

# **MOST 10-CATCH-100-YARD GAMES:**

#### FIRST EIGHT YEARS OF A CAREER IN NFL HISTORY

<u>Rk.</u>	PLAYER, YEARS 10-CAT	CH-100-YARD GAME
1.	Antonio Brown, 2010-17	16
2.	Brandon Marshall, 2006-13	15
3.	Andre Johnson, 2003-10	14
T4.	Wes Welker, 2004-11	13
	Marvin Harrison, 1996-2003	13
6.	Julio Jones, 2011-17	12

# **MOST FIVE CATCH-50-YARD GAMES:**

#### FIRST EIGHT YEARS OF A CAREER IN NFL HISTORY

<u>Rk.</u>	PLAYER, YEARS	5/50 GAMES
1.	Antonio Brown, 2010-17	80
2.	Torry Holt, 1999-2006	78
3.	Brandon Marshall, 2006-13	76
4.	Marvin Harrison, 1996-2003	74
5.	Demaryius Thomas, 2010-17	72

# **UNFORGETTABLE SEVEN**

**WR Antonio Brown** has registered the most receptions by a Steelers' receiver in their first four, five, six and seven regular seasons:

## **RECEPTIONS IN**

Rk.	STEELER, YEARS	FIRST SEVEN	YEARS GP/GS
1.	Antonio Brown, 2010-	16 632	101/74
2.	Hines Ward, 1998-2004	505	112/93
3.	Heath Miller, 2005-11	337	108/107
4.	Louis Lipps, 1984-90	303	79/70
5.	Lynn Swann, 1974-1980	284	93/76

Brown's 5,259 receiving yards were the most receiving yards by a Steelers' receiver in their first five regular seasons, his 7,093 were the most by a Steeler in their first six seasons and his 8,377 stand as the most in a player's first seven years with the Steelers:

		RECEIVING YARDS IN
<u>Rk.</u>	STEELER, YEARS	FIRST SEVEN YEARS
1.	Antonio Brown, 2010-16	8,377
2.	Hines Ward, 1998-2004	6,055
	Louis Lipps, 1984-90	5,347
4.	Buddy Dial, 1959-63	4,723
5.	Lynn Swann, 1974-80	4,692

Brown totaled 7,755 all-purpose yards - the most by a Steeler in their first five regular seasons (2010-13) and his 9,911 were tops by a Steeler through their first six seasons. Through 2016, he registered a team-best 11,367 for a player's first seven campaigns:

# **ALL-PURPOSE YARDS IN**

Rk.	STEELER, YEARS	FIRST SEVEN YEARS
1.	Antonio Brown, 2010-16	11,367
2.	Jerome Bettis, 1996-2002	9,087
3.	Franco Harris, 1972-78	8,630
4.	Louis Lipps, 1984-90	7,196
5.	Rod Woodson, 1987-93	7,148

# **ALL AROUND BROWN**

**WR Antonio Brown** has been a valuable asset to the team's offensive and special teams efforts. In Week 13 vs. Indianapolis in 2015, Brown returned a punt for a 71-yard touchdown, his fourth punt return for a touchdown to tie a Steelers record:

# STEELERS ALL-TIME PUNT RETURN FOR TOUCHDOWNS

<u>Rk. STEELER, YEARS</u>	PR TDs
T1. Antonio Brown, 2010-17	4
Antwaan Randle El, 2002-05, '10	4
T3. Louis Lipps, 1984-91	3
Ray Mathews, 1951-59	3

Brown also ranks second in team history with 1,759 punt return yards:

## STEELERS ALL-TIME PUNT RETURN YARDS

<u>Rk</u>	<u>. STEELER, YEARS</u>	CAREER PR YARDS	PR TDs
1.	Rod Woodson, 1987-96	2,362	2
2.	Antonio Brown, 2010-17	1,759	4
3.	Antwaan Randle El, 2002-0	05, '10 1,650	4
4.	Theo Bell, 1976, 1978-80	1,259	0
5.	Louis Lipps, 1984-91	1,212	3

Along with four punts returned for touchdowns, Brown has one kickoff returned to the end zone in his career. He is the sixth player in NFL history - the first Steeler - to have 35 career touchdown catches and five returns for touchdowns.

# **REACHING 600 IN 96**

**WR Antonio Brown** hauled in the 600th reception of his NFL career in Week 11 at Cleveland in 2016 - his 96th regular-season game - setting an NFL record for thew fewest games played to reach 600 catches in a career:

#### **FEWEST GAMES TO 600 RECEPTIONS: NFL HISTORY**

Rk.	<u>PLAYER</u>	GAMES TO 600
1.	Antonio Brown	96
2.	Anquan Boldin	98
3.	Marvin Harrison	102
4.	Andre Johnson	104
5.	Brandon Marshall	105

# 554 IN 90

**WR Antonio Brown** played in his 90th career regular-season game in Week Four of 2016, and increased his career total to 554 receptions - the second-most by any player in NFL history in their first 90 career regular-season games:

## MOST RECEPTIONS IN FIRST 90 REGULAR-SEASON GAMES

<u>Rk.</u>	<u>PLAYER</u>	RECEPTIONS
1.	Anquan Boldin	558
2.	Antonio Brown	554
3.	Larry Fitzgerald	515

# 7,500 / 8,000 / 9,000 SCRIMMAGE YARDS

**WR Antonio Brown** reached the 7,500 scrimmage yard milestone in Week Three's game at Philadelphia in 2016. He accomplished the feat in his 89th career regular-season game to tie Calvin Johnson for the fourth-fewest games to 7,500 scrimmage yards by a wide receiver in NFL history.

Brown reached the 8,000 scrimmage yard mark in Week 10's game vs. Dallas in 2016, in his 95th career regular-season game to mark the sixth-fewest games to 8,000 scrimmage yards by a wide receiver in NFL history.

In Week Five vs. Jacksonville, Brown totaled 10 catches for 157 receiving yards to eclipse the 9,000 scrimmage yard barrier. He reached 9,000 career scrimmage yards in 106 regular-season games – marking the third-fewest games to the milestone in Steelers history (Jerome Bettis: 101 and Franco Harris: 104) and tied Randy Moss for the fifth-fewest games to the milestone by a wide receiver in NFL history.

# **MAKING MOST IN 100**

**WR Antonio Brown** played in his 100th career regular-season game in Week 15 at Cincinnati in 2016, and increased his career total to 622 receptions to mark the most catches by any player in NFL history in their first 100 career games:

#### MOST RECEPTIONS IN FIRST 100 GAMES: NFL HISTORY

<u>Rk.</u> <u>PLAYER</u>		<u>CATCHES</u>	
1.	Antonio Brown	622	
2.	Anquan Boldin	614	
3.	Marvin Harrison	591	
4.	Andre Johnson	576	
5.	Larry Fitzgerald	565	

# **BROWN SINCE 2010 VS. NFC**

**WR Antonio Brown** has also seen success when facing members of the opposing conference in the NFC since entering the NFL.

Brown leads all AFC players in receptions (210) and in receiving yards (2,741) and is second in touchdown catches (19) in games vs. NFC opponents since entering the NFL in 2010:

#### AFC RECEPTION LEADERS VS. NFC: SINCE 2010

<u>Rk.</u>	PLAYER, TEAM	<u>GP</u>	REC.
1.	Antonio Brown, PIT	30	210
2.	Demaryius Thomas, DEN	29	186
3.	Antonio Gates, LAC	27	138

# AFC RECEIVING YARDS LEADERS VS. NFC: SINCE 2010

Rk.	PLAYER, TEAM	REC.	<b>YARDS</b>
1.	Antonio Brown, PIT	210	2,741
2.	Demaryius Thomas, DEN	186	2,626
3.	A.J. Green, CIN	137	2.025

# 9,000 MILESTONE

**WR Antonio Brown** hit the 9,000 receiving yard milestone in Week Six of 2017 at Kansas City in his 107th regular-season game - the fewest games to the milestone in Steelers history (Hines Ward, 159) and tying Randy Moss for the fourth-fewest games to the milestone in NFL history.

# **BRYANT'S AVERAGE ABOVE 15.0**

WR Martavis Bryant posted game-highs in receiving yards (91) and scrimmage yards (98) in the team's Week Two home opener win against the Minnesota Vikings in 2017, and caught the 15th touchdown reception of his NFL career on a 27-yard completion from QB Ben Roethlisberger in the first quarter. He added his second touchdown catch of the season in Week 12 of 2017 vs. Green Bay on Sunday Night Football, a 17-yard pass from Roethlisberger. He caught four passes for 59 yards, including his third touchdown catch of the season on a 4-yard pass from QB Ben Roethlisberger in the second quarter of Week 15's game vs. New England, increasing career touchdown total to 18 (17 receiving / 1 rushing).

Since entering the NFL in 2014, Bryant has caught 126 passes for 1,917 yards to give him a 15.2 yards per catch average.

# **JUJU ON THAT BEAT**

Rookie **WR JuJu Smith-Schuster** led the 2017 NFL rookie class in receiving yards (917), touchdown catches (7) and receptions of 40-plus yards (6) in his 14-game season with seven starts.

#### **NFL ROOKIE RECEIVING YARDS LEADERS: 2017**

<u>Rk.</u>	<u>PLAYER</u>	RECYDS	<u>TDS</u>
1.	JuJu Smith-Schuster, PIT	58-917	7
2.	Cooper Kupp, LA	62-869	5
3.	Alvin Kamara, NO	81-826	5
4.	Keelan Cole, JAC	42-748	3
5.	Evan Engram, NYG	64-722	6

Smith-Schuster ended his regular-season rookie year becoming the first rookie in Steelers history to record a kickoff return for a touchdown (96 yards) and a touchdown catch (20 yards) in the same game in Week 17 vs. Cleveland. His 265 combined yards (143 receiving + 122 kickoff return) were the second-most by a rookie in Steelers history (273, Charles Johnson, Dec. 24, 1994 at San Diego).

He totaled a single-game career highs in receiving yards (193), including a 97-yard touchdown catch-and-run from **QB Ben Roethlisberger** in the team's Week Eight 20-15 win at Detroit. The 97-yard connection is the longest pass play in team history and ties as the longest offensive play in franchise annals. His 193 receiving yards marked the second-most by a Steelers rookie in a single-game, behind Jimmy Orr's 205 on Dec. 13, 1958.

In Week 15 vs. New England, the rookie wide receiver posted the second 100-yard game of 2017, leading the team with 114 yards on a team-best six catches. His 69-yard catch-and-run is the second longest reception of his NFL career.

His five touchdown catches are the most in NFL history by a player before his 21st birthday (turned 21 on Nov. 22).

# **JUJU ON THE CHARTS**

**WR JuJu Smith-Schuster** re-wrote the Steelers' rookie receiving yards list by tallying the most in team history with 917 in 2017. He became the second rookie in team history with at least 50 receptions and tied for the third-most touchdown catches by a rookie:

#### STEELERS ROOKIE RECEIVING YARDS LEADERS

STEELER, YEAR	RECYDS			
JuJu Smith-Schuster, 2017	58-917			
Jimmy Orr, 1958	33-910			
Louis Lipps, 1984	45-860			
Santonio Holmes, 2006	49-824			
Mike Wallace, 2009	39-756			
	JuJu Smith-Schuster, 2017 Jimmy Orr, 1958 Louis Lipps, 1984 Santonio Holmes, 2006			

## STEELERS ROOKIE RECEPTION LEADERS

<u>Rk.</u>	STEELER, YEAR	REC.
1.	Troy Edwards, 1999	61
2.	JuJu Smith-Schuster, 2017	58
3.	Santonio Holmes, 2006	49
4.	Eli Rogers, 2016	48
5.	Antwaan Randle-El, 2002	47

## STEELERS ROOKIE TOUCHDOWN RECEPTION LEADERS

<u>Rk.</u>	STEELER, YEAR	TD REC.
1.	Louis Lipps, 1984	9
2.	Martavis Bryant, 2014	8
T3.	JuJu Smith-Schuster, 2017	7
	Eric Green, 1990	7
	Jimmy Orr, 1958	7

## RINGING THE BELL

**RB Le'Veon Bell** finished the 2017 regular season third among all NFL players in rushing yards (1,291) and second in yards from scrimmage (1,946). He rushed for at least 100 yards in four games, while adding at least 100 scrimmage yards in nine.

Bell led all players with a game high 186 yards from scrimmage (144 rushing yards on 35 carries / 42 receiving yards on four catches) and scored two rushing touchdowns in the team's 26-9 Week Four win at Baltimore.

The Michigan State product tallied 179 rsuhing yards - tying as the tenth-most in a regular-season game in Steelers history - and the fourth-most in his NFL career in the team's Week Six win at Kansas City.

Bell led all players in rushing yards (134 on 35 carries) and yards from scrimmage (192: 134 rushing / 58 receiving) in Week Seven's 29-14 win vs. Cincinnati at Heinz Field.

On Sunday Night Football in Week 14 against Baltimore, Bell totaled 125 yards from scrimmage (48 rushing / 77 receiving), scoring three touchdowns (two rushing / one receiving) to mark his third game with at least three touchdowns, tying Jerome Bettis and Antonio Brown for the most such games in team history. It is his eighth regular-season game of his NFL career with multiple touchdowns.

Below is a look at where Bell finished in the NFL in 2017:

- Rushes for First Downs: 74 (1st)
- Rushes per Game: 21.4 (1st)
- Receptions by a Running Back: 85 (1st)
- Total First Downs (Rushing/Receiving): 105 (1st)
- 150-Yard Scrimmage Games: 6 (1st)
- Scrimmage Yards: 1,946 (2nd)
- Rushing Yards: 1,291 (3rd)
- Rushing Touchdowns: 9 (T-3rd)
- Receiving Yards by a Running Back: 655 (4th)
- Rushes for 10-Plus Yards: 33 (T-4th)
- Touchdowns from Scrimmage: 11 (T-6th)
- 100-Yard Rushing Games: 4 (T-6th)

## 5,000 AND 2,500

**RB Le'Veon Bell** set an NFL record for the fewest regularseason games to reach 5,000 rushing and 2,500 receiving yards in his 59th career game in Week 13 of 2017 on Monday Night Football at Cincinnati.

### FEWEST GAMES TO 5,000 RUSHING/2,500 RECEIVING

<u>Rk.</u>	<u>PLAYER</u>	YARDS: NFL HISTORY
1.	Le'Veon Bell	59
2.	Marcus Allen	63
3.	Chuck Foreman	68
T4.	William Andrews	70
	Ray Rice	70

## 7,500 IN 59

**RB Le'Veon Bell** reached 7,500 yards from scrimmage in 59 regular-season games in Week 13 at Cincinnati of 2017.

Bell tied Eric Dickerson for the fewest games in NFL history to the milestone to 7,500 yards from scrimmage:

### **FEWEST GAMES TO 7,500 SCRIMMAGE**

<u>Rk.</u>	<u>PLAYER</u>	YARDS: NFL HISTORY
T1.	Le'Veon Bell	59
	Eric Dickerson	59
3.	Edgerrin James	60
T4.	LaDanian Tomlinson	61
	Terrell Davis	61

## **BELL SINCE '13**

**RB Le'Veon Bell** leads the NFL with an average of 129.0 yards from scrimmage per game since entering the NFL in 2013.

## NFL SRIMMAGE YARDS PER GAME LEADERS: 2013 - CURRENT (Min. 50 Games)

<u>Rk.</u>	<u>PLAYER</u>	GAMES-YARDS	YARDS/GM
1.	Le'Veon Bell, PIT	62-7,996	129.0
2.	LeSean McCoy, PHI-BUF	75-8,016	106.9
3.	Julio Jones, ATL	66-6,920	104.8
4.	Antonio Brown, PIT	77-7,902	102.6
5.	DeMarco Murray, DAL-PHI-	TEN 76-7,345	96.6

Since entering the NFL in 2013, Bell has 41 games with at least 100 yards from scrimmage and 18 games with at least 100 rushing yards, the second and third most in each category:

## MOST 100-YARD SCRIMMAGE GAMES: 2013-CURRENT

<u>Rk.</u>	<u>PLAYER</u>	100-YARD GAMES
1.	LeSean McCoy, PHI-BUF	46
2.	Le'Veon Bell, PIT	41
3.	Antonio Brown, PIT	35
4.	DeMarco Murray, DAL-PHI-TEN	33
5.	Matt Forte, CHI-NYJ	32

### MOST 100-YARD RUSHING GAMES: 2013-CURRENT

<u>Rk.</u>	<u>PLAYER</u>	100-YARD GAMES
1.	LeSean McCoy, PHI-BUF	25
2.	DeMarco Murray, DAL-PHI-TEN	22
3.	Le'Veon Bell, PIT	18
4.	Adrian Peterson, MIN-NO-ARI	14
5.	Mark Ingram, NO	13

## **BELL AMONG STEELERS BEST IN FIVE**

**RB** Le'Veon Bell produced 5,336 rushing yards and 7,996 yards from scrimmage since entering the NFL in 2013.

His 7,996 yards from scrimmage are most by a Steeler in their first five years with the team, while his 5,267 rushing yards are second-best:

## SCRIMMAGE YARDS IN Rk. STEELER FIRST FIVE YEARS

OILLLIN	HINOT HIVE HEARD
Le'Veon Bell, 2013-17	7,996
Jerome Bettis, 1996-2000	7,242
Franco Harris, 1972-76	5,947
Willie Parker, 2004-08	5,622
Antonio Brown, 2010-14	5,341
	Le'Veon Bell, 2013-17 Jerome Bettis, 1996-2000 Franco Harris, 1972-76 Willie Parker, 2004-08

### **RUSHING YARDS IN**

		TOOLING IMIDO III
Rk.	STEELER	<b>FIRST FIVE YEARS</b>
1.	Jerome Bettis, 1996-2000	6,713
2.	Le'Veon Bell, 2013-17	5,336
3.	Franco Harris, 1972-76	5,133
4.	Willie Parker, 2004-08	4,989
5.	John Henry Johnson, 1960-6	64 4,370

Bell's 6,050 yards from scrimmage that he racked up from 2013-16 are the most by a Steeler in their first four years with the team, while his 4,045 rushing yards were third-best.

## FIRST IN 50

**RB** Le'Veon Bell appeared in his 50th NFL regular-season game in Week Three at Chicago in 2017, and increased his career rushing yards total to 4,225 and receiving yards to 2,061.

He is the first player in NFL history to record at least 4,000 rushing and 2,000 receiving yards in their first 50 games.

## **BELL ON THE TOP 10**

**RB Le'Veon Bell** has made his mark on the Steelers' top 10 rushing yards, rushing touchdowns and yards from scrimmage lists within his first five seasons with the team:

## MOST RUSHING YARDS: STEELERS HISTORY

Rk.	STEELER	<b>RUSHING YARDS</b>
1.	Franco Harris, 1972-83	11,950
2.	Jerome Bettis, 1996-2005	10,571
3.	Willie Parker, 2004-09	5,378
4.	Le'Veon Bell, 2013-17	5,336
5.	John Henry Johnson, 1960-65	4,381

## MOST YARDS FROM SCRIMMAGE: STEELERS HISTORY RK STEELER YEARS RUSH YDS/REC YDS SCRMG YARDS

<u>KK.</u>	STEELER, YEARS RU	JSH YDS/REC YDS	SCRIVIG.YARDS
1.	Franco Harris, 1972-83	11,950 / 2,284	14,234
2.	Hines Ward, 1998-2011	428 / 12,083	12,511
3.	Jerome Bettis, 1996-2005	5 10,571 / 806	11,377
4.	Antonio Brown, 2010-17	119 / 9,910	10,029
5.	John Stallworth, 1974-87	111 / 8,723	8,834
6.	Le'Veon Bell, 2013-17	5,336 / 2,660	7,996

## MOST RUSHING TOUCHDOWNS: STEELERS HISTORY Rk. STEELER RUSHING TDs

174.	<u> </u>	INCOMINACI DE
1.	Franco Harris, 1972-83	91
2.	Jerome Bettis, 1996-2005	78
T3.	Le'Veon Bell, 2013-17	35
	Kordell Stewart, 1995-2002	35
5.	Terry Bradshaw, 1970-83	32

## MOST 100-YARD RUSHING GAMES: STEELERS HISTORY Rk. STEELER 100-YARD GAMES

ixn.	<u> </u>	IUU-IAND G
1.	Jerome Bettis, 1996-2005	50
2.	Franco Harris, 1972-83	47
3.	Willie Parker, 2004-09	25
4.	Barry Foster, 1990-94	20
5.	Le'Veon Bell, 2013-17	18

### MOST 150-SCRIMMAGE YARDS GAMES: STEELERS HISTORY

<u>Rk.</u>	<u>STEELER</u>	150-YARD GAMES
1.	Le'Veon Bell, 2013-17	17
2.	Franco Harris, 1972-83	12
3.	Antonio Brown, 2010-17	11
T4.	Hines Ward, 1998-2011	7
	Jerome Bettis, 1996-2005	7

### MOST 100-SCRIMMAGE YARD GAMES: STEELERS HISTORY

<u>Rk.</u>	STEELER, YEARS	100-YARD GAMES
1.	Franco Harris, 1972-83	57
2.	Jerome Bettis, 1996-2005	53
3.	Le'Veon Bell, 2013-17	41
4.	Antonio Brown, 2010-17	39
5.	Hines Ward, 1998-2011	31

## 3,000 AND 1,500

**RB Le'Veon Bell** became the third player in Steelers history with at least 3,000 rushing and 1,500 receiving yards in Week Six at Miami in 2016, joining Franco Harris and Merril Hoge.

Bell reached the 3,000 rushing and 1,500 receiving yard mark in his 38th career regular-season game, surpassing Edgerrin James (42 games) for the fewest games in NFL history to reach the milestone.

## **OVER 200 TIMES TWO AND FOUR**

**RB Le'Veon Bell** eclipsed 200 rushing yards for the second time in his NFL regular-season career in Week 14 at Buffalo in 2016, racking up a franchise record 236 yards. It marked his second 200-rushing yard performance (204: Nov. 17, 2014) to tie him with Willie Parker for the most 200-rushing yard games in team history.

Bell has eclipsed 200 yards from scrimmage five times in his career, most recently in Week 14 of 2016 at Buffalo.

His five 200-yard scrimmage games are the most in Steelers history, as he broke a tie with Willie Parker (three), and are the most in the NFL since he entered the League in 2013.

## **UNDER THE MONDAY NIGHT LIGHTS**

**RB Le'Veon Bell** has set an NFL record for the most yards from scrimmage in a player's first four Monday Night Football games with 676 after his first four (Week Seven of 2014 vs. Houston, Week 11 of 2014 at Tennessee, Week Five of 2015 at San Diego and Week 13 at Cincinnati of 2017):

## MOST YARDS FROM SCRIMMAGE IN A PLAYER'S FIRST FOUR MONDAY NIGHT FOOTBALL GAMES

Rk.	PLAYER	<b>SCRIMMAGE YARDS</b>
1.	Le'Veon Bell	676
2.	Eric Dickerson	674
3.	Chuck Muncie	629

## 7,000 IN 55

**RB Le'Veon Bell** reached 7,000 yards from scrimmage in Week Eight's game at Detroit in 2017, his 55th career regular-season game, tying as the fewest games in NFL history to the mark:

### FEWEST GAMES TO 7,000 SCRIMMAGE

<u>Rk.</u>	<u>PLAYER</u>	YARDS: NFL HISTORY
T1.	Le'Veon Bell	55
	Eric Dickerson	55
T3.	Terrell Davis	56
	Edgerrin James	56
	LaDanian Tomlinson	56

Bell also reached the plateau in the fewest games in Steelers franchise history (previous: Jerome Bettis, 75 games).

## 6,500 IN 52

**RB Le'Veon Bell** eclipsed 6,500 yards from scrimmage in the 52nd regular-season game of his NFL career in Week Five of 2017 vs. Jacksonville to become the fastest player in Steelers history to the mark (Jerome Bettis: 70) and tying LaDanian Tomlinson for the third-fewest games in NFL history to the milestone (Edgerrin James: 50 and Eric Dickerson: 51).

### **FEWEST GAMES TO 6,500 SCRIMMAGE**

<u>Rk.</u>	<u>PLAYER</u>	YARDS: NFL HISTORY
1.	Edgerrin James	50
2.	Eric Dickerson	51
T3.	Le'Veon Bell	52
	LaDanian Tomlinson	52
5.	Terrell Davis	53

## **BELL'S FRANCHISE DAY**

**RB Le'Veon Bell** rushed for 236 yards in Week 14 of 2016 at Buffalo to set the team's single-game record and his 298 yards from scrimmage marked the second-most:

### STEELERS SINGLE-GAME RUSHING YARDS LEADERS

<u>Rk.</u>	STEELER	REC. YARDS
1.	Le'Veon Bell, Dec. 11, 2016	236
2.	Willie Parker, Dec. 7, 2006	223
3.	Frenchy Fuqua, Dec. 20, 1970	218

## STEELERS SINGLE-GAME SCRIMMAGE YARDS LEADERS

Rk.	STEELER	SCRMG. YARDS
1.	Antonio Brown, Nov. 8, 2015	306
2.	Le'Veon Bell, Dec. 11, 2016	298
3.	Frenchy Fuqua, Dec. 20, 1970	256

## **OCTO-BELL**

Since entering the NFL in 2013, **RB Le'Veon Bell** has totaled 2,556 yards from scrimmage and 1,837 rushing yards - the most among all players in games played in October since 2013:

## MOST YARDS FROM SCRIMMAGE IN GAMES PLAYED IN OCTOBER: 2013 - CURRENT

<u>Rk.</u>	<u>PLAYER</u>	SCRIMMAGE YARDS
1.	Le'Veon Bell, PIT	2,556
2.	DeMarco Murrary, DAL-PHI-TEN	1,996
3.	Matt Forte, CHI-NYJ	1,860
4.	LeSean McCoy, PHI-BUF	1,855
5.	T.Y. Hilton, IND	1,847

## MOST RUSHING YARDS IN GAMES PLAYED IN OCTOBER: 2013 - CURRENT

Rk.	<u>PLAYER</u>	<b>RUSHINGYARDS</b>
1.	Le'Veon Bell, PIT	1,837
2.	DeMarco Murrary, DAL-PHI-TEN	1,587
3.	LeSean McCoy, PHI-BUF	1,488
4.	Lamar Miller, MIA-HOU	1,385
5.	Frank Gore, SF-IND	1,366

## **NOVEM-BELL**

Since entering the NFL in 2013, **RB Le'Veon Bell** has totaled 2,163 yards from scrimmage in the month of November - themost yards in November games over the last three seasons:

## MOST YARDS FROM SCRIMMAGE IN GAMES PLAYED IN NOVEMBER: 2013 - CURRENT

<u>Rk.</u>	<u>PLAYER</u>	SCRIMMAGE YARDS
1.	Le'Veon Bell, PIT	2,163
2.	Antonio Brown, PIT	2,162
3.	LeSean McCoy, PHI-BUF	2,018
4.	Mark Ingram, NO	1,926
5.	DeMarco Murray, DAL-PHI-TEN	1,852

His 1,296 rushing yards are the fifth most in games played in the month of November since 2013:

## MOST RUSHING YARDS IN GAMES PLAYED IN NOVEMBER: 2013 - CURRENT

<u>KK.</u>	<u>PLAYER</u>	RUSHINGYARD
1.	LeSean McCoy, PHI-BUF	1,623
2.	Mark Ingram, NO	1,575
3.	Alfred Morris, WAS-DAL	1,367
4.	Adrian Peterson, MIN-NO-ARI	1,353
5.	Le'Veon Bell, PIT	1,296

## **DECEM-BELL**

Since entering the NFL in 2013, **RB Le'Veon Bell** has totaled 2,255 yards from scrimmage in the month of December - the second most in the NFL in games played in December since 2013, and his 1,526 rushing yards in games played in the month of December since 2013 are third most:

## MOST YARDS FROM SCRIMMAGE IN GAMES PLAYED IN DECEMBER: 2013 - CURRENT

<u>Rk.</u>	<u>PLAYER</u>	<b>SCRIMMAGE YARDS</b>	
1.	LeSean McCoy, PHI-BUF	2,487	
2.	Le'Veon Bell, PIT	2,255	
3.	Antonio Brown, PIT	1,916	
4.	Frank Gore, SF-IND	1,886	
5.	Demaryius Thomas, DEN	1,711	

## MOST RUSHING YARDS IN GAMES PLAYED IN DECEMBER: 2013 - CURRENT

<u>Rk.</u>	<u>PLAYER</u>	<u>RUSHINGYARDS</u>
1.	LeSean McCoy, PHI-BUF	1,932
2.	Frank Gore, SF-IND	1,660
3.	Le'Veon Bell, PIT	1,526
4.	DeMarco Murrary, DAL-PHI-TEN	1,360
5.	Lamar Miller, MIA-HOU	1,330

## **THE OUTLAW JESSE JAMES**

**TE Jesse James'** 2017 regular season totals include single-season career highs in receptions (43) and receiving yards (372) yards with three touchdown catches to match his single-season best (2016).

James caught six passes for 41 yards with two touchdown catches in the Steelers Week One 21-18 win at Cleveland. It was the first career multi-touchdown game of his NFL career – and marked the 10th such game by a Steelers tight end since 1960 and the first since 2012 (Heath Miller, Sept. 23, 2012 at Oakland).

He hauled in two passes for 42 yards, including a career-long reception of 32 yards from **QB Ben Roethlisberger** in the second quarter of the team's Week Eight 20-15 win at Detroit.

In Week 11 vs. Tennessee, James caught five passes for 21 yards, including a one-yard touchdown pass from Roethlisberger in the fourth quarter, matching a single-season career high of three touchdown receptions (2016).

James set single-game career highs in receptions (10) and receiving yards (97) in Week 14's 39-38 win vs. Baltimore on Sunday Night Football in 2017.

## **HEYWARD ON THE END**

**DE Cameron Heyward** recorded a career and team-best 12.0 sacks in 2017 - the second-most by a Steeler defensive lineman in a single-season the statistic became official in 1982:

## STEELERS DEFENSIVE LINEMAN SINGLE-SEASON SACK LEADERS: SINCE 1982

<u>Rk.</u>	STEELER, YEAR	<b>SACKS</b>
1.	Keith Willis, 1983	14.0
T2.	Cameron Heyward, 2017	12.0
	Keith Willis, 1986	12.0
4.	Ray Seals, 1995	8.5
T5.	Aaron Smith, 2004	8.0
	Kimo von Oelhoffen, 2003	8.0
	Aaron Smith, 2001	8.0

His 12.0 sacks placed him tied for third among AFC defensive linemen in 2017 (tied for sixth among all NFL defensive linemen):

## AFC DEFENSIVE LINEMAN SACK LEADERS: 2017 Rk. PLAYER, TEAM SACKS

1.	Calais Campbell, JAC	14.5
2.	Joey Bosa, LAC	12.5
T3.	Cameron Heyward, PIT	12.0
	Yannick Ngakoue, JAC	12.0
T5.	Three AFC defensive linemen	10.5

Heyward's 37.0 career quarterback takedowns are the thirdmost by a Steelers defensive lineman since 1982, and are the eighth-most by a Steeler defender:

### STEELERS DEFENSIVE LINEMAN SACK LEADERS: SINCE 1982

<u>Rk.</u>	STEELER, YEARS	SACKS
1.	Keith Willis, 1982-91	59.0
2.	Aaron Smith, 1999-2011	44.0
3.	Cameron Heyward, 2011-17	37.0
4.	Brett Keisel, 2002-14	30.0
5.	Keith Gary, 1983-88	25.0

### STEELERS SACK LEADERS: SINCE 1982

<u>Rk.</u>	STEELER, YEARS	SACKS
6.	Greg Lloyd, 1998-97	53.5
7.	Aaron Smith, 1999-2011	44.0
8.	Cameron Heyward, 2011-17	37.0
T9.	Lawrence Timmons, 2011-16	35.5
	Kevin Greene, 1993-95	35.5

## **SEEING DOUBLE**

**DE Cameron Heyward** recorded 2.0 sacks in four separate games during the 2017 regular season.

Since entering the NFL in 2011, Heyward has recorded six multi-sack games during the regular-season in which the Steelers are 6-0.

## **WILLIAMS ON THE 'D'**

**LB Vince Williams** set a single-season career high and finished second on the team with 8.0 sacks during the 2017 regular season, surpassing his previous mark of 2.0 in 2016, and ranked third on the team's defense with a single-season career best 88 tackles (68 solo).

He posted his first career multi-sack game, finishing with 2.0 against the Chiefs in Week Six.

The Florida State product sacked Indianapolis QB Jacoby Brissett in Week 10 for a loss of four yards in the fourth quarter.

Williams brought down Tennessee QB Marcus Mariota for a nine-yard loss in Week 11, increasing his 2017 sack total to 6.0. He finished the game with 7 tackles (6 solo), three quarterback hits, 2 tackles for losses and 1.0 sack.

Williams started each of the team's 16 regular season games in 2017, and established a single-season career high 88 tackles (68 solo), along with a career-best 14 quarterback hits and adding 11 tackles for losses.

### **DAVIS IN YEAR TWO**

**S Sean Davis** started each of the Steelers' 16 regular-season games in 2017, and finished with a team-best and career high 90 tackles (69 solo), along with a career bests in interceptions (3), passes defensed (8) and tackles for losses (7), to go along with 1.0 sack, two guarterback hits and a defensive forced fumble.

Davis recorded at least 8 total tackles in four games, including the first double-digit tackle games of his NFL career with 10 vs. New England in Week 15 and a career high 12 vs. Baltimore in Week 14.

In the Week 17 regular season finale vs. Cleveland, the team's 2016 second-round Draft selection posted his sole sack of the season, and hauled in his third interception of the year.

## HILTON MAKING AN IMPACT

**CB Mike Hilton** joined the Steelers' practice squad in December of 2016, and started four-of-16 games played with Pittsburgh in 2017, recording 54 tackles (42 solo), 4.0 sacks, two interceptions, eight quarterback hits and 10 tackles for losses and six passes defensed.

Hilton set a single-game career high with 3.0 sacks and added 6 tackles (all solo) in Week 16 at Houston. He became the third Steelers defensive back with 3.0 sacks in a game since the statistic became official in 1982, joining Troy Polamalu (Sept. 18, 2005 at Houston) and Carnell Lake (Nov. 30, 1997 at Arizona). He tallied the first sack and interception of his NFL career in the Steelers' 26-9 win at Baltimore in Week Four. His sack, a six-yard takedown of Baltimore QB Joe Flacco came in the third quarter, and his interception off of Flacco in the fourth quarter.

In Week 11 vs. Tennessee, Hilton picked off QB Marcus Mariota on the Titans' first offensive possession of the game - marking the Steelers' first of four interceptions in the team's 40-17 win.

## **BIG PLAY GAY**

In Week Seven vs. Cincinnati of 2017, **CB William Gay** hauled in an interception, marking the 13th of his NFL career and 11th as a Steeler, picking off Cincinnati QB Andy Dalton.

Gay picked off Cincinnati QB AJ McCarron and returned the ball 23 yards for a touchdown in Week 14's game of 2015. It marked Gay's fifth consecutive interception return for a touchdown, setting a new NFL record, and his fifth pick six with the Steelers, tying Rod Woodson for the most in team history:

## MOST CONSECUTIVE INTERCEPTION-TOUCHDOWNS - NFL HISTORY

<u>Rk.</u>	PLAYER, YEARS	INT-TDs
1.	William Gay, 2013-17	5
T2.	Captain Munnerylyn, 2012-13	4
	Charles Tillman, 2012	4
	Tedy Bruschi, 2002-03	4

## MOST INTERCEPTION-TOUCHDOWNS - STEELERS HISTORY

<u>Rk.</u>	STEELER, YEARS	<u>INT-TDs</u>
T1.	William Gay, 2007-11, '13-17	5
	Rod Woodson, 1987-96	5
T3.	Chad Scott, 1997-2004	4
	Jack Butler, 1951-59	4
T5.	Five Steelers Tied	3

With his fifth interception returned for a touchdown, Gay became the 10th active NFL defender with five pick sixes and increased his career total to 10 interceptions, eight as a Steeler.

## **HADEN JOINS THE STEELERS**

The Steelers signed **CB Joe Haden** to a three-year contract on Aug. 30.

Haden, a two-time Pro Bowl selection, made his Steelers debut, appearing in the 91st game of his NFL regular-season career and posted six tackles and 1.0 sack, on Kickoff Weekend at the Cleveland Browns. He brought down Cleveland QB DeShone Kizer for a sack of three yards to end the first half – his first sack with the Steelers – third of his NFL career – and first since Sept. 11, 2011 (with Cleveland). In Week Seven vs. Cincinnati, Haden hauled in the 20th interception of his NFL career and his first as a Steeler, picking off Cincinnati QB Andy Dalton in the third quarter.

Since entering the NFL in 2010, Haden has recorded 108 passes defensed - the third-most among all NFL defenders:

## NFL PASSES DEFENSED LEADERS: 2010-CURRENT

<u>Rk.</u>	PLAYER, TEAM(S)	<u>PD</u>
1.	Brent Grimes, ATL-MIA-TB	115
2.	Tramon Williams, GB-CLE-ARI	109
3.	Joe Haden, CLE-PIT	108
4.	Jonathan Joseph, CIN-HOU	100
5.	Dominique Rodgers-Cromartie, ARI-PHI-DEN-NYG	100
6.	Richard Sherman, SEA	99

The University of Florida product was a first-round (seventh overall) draft selection of the Browns in 2010. He has started 92-of-101 games played in the NFL and his career numbers include 389 tackles (316 solo), 20 interceptions, 108 passes defensed, four forced fumbles, four fumble recoveries and 3.0 sacks.

## MITCHELL IN THE BACKFIELD

**S Mike Mitchell** tallied 53 tackles (35 solo) in the 2017 regular season, to go along with two passes defensed, one tackle for loss, a quarterback hit and a defensive fumble recovery in 13 games played, all starts.

Mitchell led Pittsburgh's secondary with 11 tackles, all solo, in Week Three at Chicago, along with adding one pass defensed.

### **WATT IN ROOKIE YEAR**

**LB T.J. Watt** - the Steelers' first round selection the 2017 NFL Draft - recorded 52 tackles (39 solo), 7.0 sacks, 10 tackles for losses, 12 quarterback hits, eight passes defensed, an interception, a forced fumble and blocked a field goal attempt in 15 games played, all starts, in his 2017 rookie season.

Watt's 7.0 sacks topped the 2017 NFL rookie linebacker class - tied for second among all NFL rookies - and are the second-most by a rookie in Steelers history:

### **NFL ROOKIE SACK LEADERS: 2007**

<u>Rk.</u>	<u>PLAYER, TEAM, POS</u>	9	<u>SACKS</u>
1.	Carl Lawson, CIN, DE	8	8.5
T2.	T.J. Watt, PIT, OLB	•	7.0
	Myles Garrett, CLE, DE	-	7.0
4.	Takkarist McKinley, ATL, DE	(	6.0
T5.	Derek Barnett PHI, DE	;	5.0
	Deatrich Wise, NE, DT	;	5.0

#### STEELERS ROOKIE SACK LEADERS

<u>Rk.</u>	PLAYER, YEAR	<u>SACKS</u>
1.	Kendrell Bell, 2001	9.0
2.	T.J. Watt, 2017	7.0
T3.	Bud Dupree, 2015	4.0
	LaMarr Woodley, 2007	4.0

Watt started his regular-season career in historical fashion. He became the first player to record at least 2.0 sacks and an interception in an NFL debut on Kickoff Weekend since sacks became an official statistic in 1982. He finished Week 1's 21-18 win at Cleveland with 6 tackles (5 solo), 2.0 sacks, 2 tackles for losses, one quarterback hit and one interception.

With his 2.0 sack and one interception performance, Watt became:

- Third player in NFL history to record 2.0 sacks and an interception in an NFL debut, joining Charles Glaze (Oct. 4, 1987) and Tommy Haynes (Oct. 4, 1987).
- First Steeler with at least 2.0 sacks in their NFL debut since sacks became an official statistic in 1982 (previous mark, 1.5, Kenny Davidson, Sept. 9, 1990 at Cleveland).
- First Steeler with at least 2.0 sacks and an interception in the same game since 2010 (LaMarr Woodley, Dec. 12 vs. Cincinnati).

## 50-5-5-1 - ONLY ONE

**LB T.J. Watt** was the only NFL linebacker to have finished the 2017 regular season with at least 50 tackles (52), 5.0 sacks (7.0), 5 passes defensed (8) and one interception (1).

## **BOS-DOES-WELL in 2017**

**K Chris Boswell** set Steelers single-season franchise records for field goals made (35) and total points (142) during the 2017 regular season.

## STEELERS FIELD GOALS MADE LEADERS: SINGLE-SEASON

<u>Rk.</u>	KICKER, YEAR	<u>FGM</u>
1.	Chris Boswell, 2017	35
2.	Norm Johnson, 1995	34
3.	Gary Anderson, 1985	33

### STEELERS POINTS LEADERS: SINGLE-SEASON

_		
<u>Rk.</u>	STEELER, YEAR	<u>POINTS</u>
1.	Chris Boswell, 2017	142
2.	Norm Johnson, 1995	141
3.	Gary Anderson, 1985	139

Boswell converted four game-winning field goal attempts - kicks within one minute of regualtion during the 2017 regular season - at Indianapolis and vs. Green Bay/Baltimore/New England at Heinz Field.

Below is a look at where Boswell ranked in the NFL in 2017:

- Total Points: 142 (T-4th)
  Field Goals Made: 35 (T-5th)
  Field Goal Percent: 92.1 (6th)
- Boswell converted five field goals, tying as the fourth-most in a single game in franchise history and the second-most in his NFL career in Week Seven's win vs. Cincinnati.
- In Week 10, Boswell converted a 33-yard field goal as time expired to lift the Steelers to a 20-17 win at Indianapolis.
- Boswell made each of his four field goal attempts vs.
   Tennessee in Week 11.
- Boswell converted his sole field goal attempt in Week 12 as time expired on a game-winning and career-long 53 yard try
   marking the longest field goal by a Steeler in Heinz Field history, tying as the longest kick by an NFL player at the venue and tying as the fourth-longest field goal in franchise record books.
- He made each of his three field goal attempts in Week 13 at Cincinnati, improving to 20-of-20 on field goal attempts in his regular-season career against Cincinnati and 24-of-24 including the postseason.
- Boswell made each of his four field goal attempts in the team's 39-38 Week 14 win vs. Baltimore, establishing a new single-season career high for field goals made with 32 (29 in 2015). He converted a 46-yard game-winning field goalthe fifth game-winning kick in his regular-season career and fourth of 2017 (within one minute of regulation or overtime).
- In Week 15 vs. New England, Boswell converted his sole field goal attempt of the game - a 51-yard field goal in the second quarter – the sixth successful field goal of at least 50 yards in his NFL career – all occurring at Heinz Field.

## **BOS FROM 50-PLUS**

**K Chris Boswell** converted four field goals from 50 yards or further in 2017 - the most by a Steelers kicker in a single-season. Boswell has made six-of-eight field goal attempts in his NFL career from 50 yards or further.

His six field goals made from 50-plus yards are the third-most in Steelers history (Gary Anderson and Jeff Reed: eight).

## **WIZARD OF BOZ**

Since joining the Steelers in 2015, Boswell is 85-of-95 overall on field goal attempts (89.5%), including 29-of-34 (85.3%) between 40-49 yards.

His 89.5 field goal percent ranks first in Steelers history among kickers with at least 30 field goal attempts:

## STEELERS FIELD GOAL % LEADERS (Minimum 30 Attempts)

<u>Rk.</u>	KICKER, YEARS	FGM-FGA	<u>FG%</u>
1.	Chris Boswell, 2015-17	85-95	89.5
2.	Shaun Suisham, 2010-14	124-141	87.9
3.	Norm Johnson, 1995-98	105-127	82.7
4.	Jeff Reed, 2002-10	204-249	81.9
5.	Gary Anderson, 1982-94	309-395	78.2

Boswell became the seventh player in team history with at least 80 field goals made in Week 14 of 2017, on his fifth career game-winning field goal with less than one minute remaining:

### STEELERS FIELD GOALS MADE LEADERS

<u>Rk.</u>	KICKER, YEARS	<u>FGM</u>
1.	Gary Anderson, 1982-94	309
2.	Jeff Reed, 2002-10	204
3.	Roy Gerela, 1971-78	146
4.	Shaun Suisham, 2010-14	124
5.	Norm Johnson, 1995-98	105
6.	Chris Boswell, 2015-17	85
7.	Kris Brown, 1999-2001	80

## **BOZ TIES TEAM MARK**

K Chris Boswell was successful on each of his six field goal attempts (45, 49, 49, 40, 49, 30) in Week 15's 24-20 win at Cincinnati in 2016.

Boswell tied a a franchise single-game record with six field goals made (Jeff Reed: Dec. 1, 2002 and Gary Anderson: Oct. 23, 1988):

### STEELERS SINGLE-GAME FIELD GOALS MADE LEADERS

<u>Rk.</u>	STEELER	<u>FGM</u>
T1.	Chris Boswell, Dec. 18, 2016	6
	Jeff Reed, Dec. 1, 2002	6
	Gary Anderson, Oct. 23, 1988	6

### A LAND DOWN IN THE 20

**P Jordan Berry** pinned opponents inside their 20-yard line 26 times during the 2017 regular season, punting 64 times (2,763 yards) for a 43.2 average on the season.

Through his first three NFL seasons and with the Steelers, Berry has pinned opponents inside their 20-yard line 79 times - the fifth-most such punts in team history:

### STEELERS INSIDE THE 20 PUNTING LEADERS

<u>Rk.</u>	STEELER, YEARS	<u>IN-20</u>
1.	Josh Miller, 1996-2003	194
2.	Craig Colquitt, 1978-84	112
3.	Mark Royals, 1992-94	85
4.	Daniel Sepulveda, 2007-11	81
5.	Jordan Berry, 2015-pres.	79

### PRESEASON GAME #1

**PITTSBURGH 20, NEW YORK GIANTS 12 AUG. 11, 2017** 

**METLIFE STADIUM (73,979)** 

**EAST RUTHERFORD**, N.J. – A pair of Pittsburgh's 2017 rookie draft class members highlighted the team's first preseason game of the season. Rookie QB Joshua Dobbs and OLB T.J. Watt made their NFL debuts and each helped their respective units to lead the team to a 20-12 win at the New York Giants.

The Giants opened up the scoreboard with field goals from Aldrick Rosas and Mike Nugent in the opening two guarters before Steelers' K Chris Boswell connected on a 48-yard field goal to make the score 6-3 in the second quarter.

Pittsburgh's special teams unit sparked the team prior to halftime. CB Mike Hilton recovered a muffed punt of the Giants at their 28-yard line. On the team's first play of the drive, Dobbs connected with WR Cobi Hamilton for a 28-yard touchdown to give the Steelers a 10-9 lead heading into halftime.

Nugent and Boswell traded field goals in the third stanza and Steelers **RB Terrell Watson** scampered 15 yards to the end zone in the fourth quarter to produce the game's final points.

Dobbs, earning the starting nodd at quarterback, completed 8-of-15 passes for 100 yards with a touchdown, while Watt recorded 2.0 quarterback sacks and five total tackles.

Hamilton led all receivers with a game-high 72 receiving yards on two catches as Watson finished with 44 rushing yards on 10 carries. Steelers LB Arthur Moats tallied 3.0 quarterback sacks as the defense finished with a total of seven quarterback takedowns in the contest.

### **GAME SUMMARY**

10

Giants (0-1)		)-1)	3 6	3	0	12
TEAM	Q	TIME	PLAY		DRIVE	SCORE
NYG	1	1:38	Rosas 27 yd. FG		12-30; 6:23	0-3
NYG	2	11:51	Nugent 30 yd. FG		6-5; 2:16	0-6
PIT	2	5:51	Boswell 48 yd. FG		9-58; 6:00	3-6
NYG	2	1:12	Rosas 52 yd. FG		9-47; 4:39	3-9
PIT	2	0:33	Hamilton 28 yd. pass from Dobb	s (Boswell kick)	1-28; 0:07	10-9
NYG	3	10:30	Nugent 45 yd. FG		9-52; 4:30	10-12
PIT	3	4:02	Boswell 37 yd. FG		4-5; 1:32	13-12
PIT	4	12:46	Watson 15 yd. run (Boswell kick)	)	9-53; 4:45	20-12

## TEAM STATISTICS INDIVIDUAL STATISTICS

	Steelers	Giants
1st Downs	10	19
3rd Downs	3-13 (23%)	5-17 (29%)
4th Downs	0-0 (0%)	2-4 (50%)
Total Net Ya	rds 226	242
Plays-Avg.	52-4.3	72-3.4
<b>Rushing Yar</b>	ds 124	73
Rush AttAv	<b>/g.</b> 27-4.6	23-3.2
<b>Net Passing</b>	102	169
AttCompI	nt. 22-10-2	42-23-1
Sacks By	7-43	3-22
Punts-Avg.	6-45.8	4-45.0
Penalties	6-73	4-27
Fumbles-Lo	<b>st</b> 0-0	3-1
Time of Pos	<b>s.</b> 26:17	33:43

STEELERS (1-0)

RUSHING: Pit. - Watson 10-44. TD; Davis 8-34; Toussaint 6-19; Dobbs 1-16; Smith-Schuster 1-9; Houston 1-2. NYG - Darkwa 3-18; Rudolph 1-13; Gallman 5-11; Abdullah 4-10; Johnson 2-8; Smith 2-5: Vereen 1-5: Perkins 5-3.

7

20

PASSING: Pit. - Dobbs 15-8-2, 100, TD; Houston 7-2-0, 24. NYG - Smith 16-10-1, 114, TD; Webb 16-8-0, 67; Johnson 10-5-0, 31.

RECEIVING: Pit. - Hamilton 2-72, TD: Severin 2-24: Tucker 1-10: Heyward-Bey 1-6; Davis 1-5; Smith-Schuster 1-4; Rogers 1-2; James 1-1. NYG - Adams 3-28; Ellison 3-20; Lane 2-27; Johnson 2-22; Abdullah 2-16; LaCosse 2-11; Lewis 1-15; Powe 1-15; Rudolph 1-14; Engram 1-11; Tye 1-11; Smith 1-9; Norwood 1-7; Gallman 1-4; Harris 1-2.



## PRESEASON GAME #2

PITTSBURGH 17, ATLANTA 13 **AUG. 20, 2017 HEINZ FIELD (48,809)** 

PITTSBURGH, Pa. – RB/PR Trey Williams ignited a Steelers' come-from-behind win over the Atlanta Falcons at Heinz Field, courtesy of a special teams' touchdown in the third quarter.

Trailing 13-3, Williams fielded a punt and burst through the coverage unit of the Falcons to the end zone for a 64-yard score.

Pittsburgh QB Bart Houston connected with WR Justin Hunter for the Steelers' go-ahead score from six yards out in the fourth quarter to lift the team to a 17-13 win.

Atlanta produced three consecutive scoring drives to begin the game - a touchdown and two field goals - their only points of the game as the Steelers' defense closed out their ensuring 11 possessions.

Steelers rookie RB James Conner, appearing in his first NFL game at Heinz Field, rushed for 98 yards on 20 carries (4.9 average) to lead all running backs.

Pittsburgh S Jordan Dangerfield hauled in two interceptions in the second half - one off of Matt Simms in the third quarter and his second of the game off of Alek Torgersen in the final guarter of the game. LB Anthony Chickillo was responsible for two of the defense's four sacks.

### **GAME SUMMARY**

6

7

STEELERS (2-		RS (2-	0) 0	3	7	7	17
TEAM	Q	TIME	PLAY			DRIVE	SCORE
ATL	1	8:44	Ward 5 yd. run (Bryant l	(ick)		10-91; 4:37	7-0
ATL	2	14:45	Bryant 23 yd. FG			14-76; 6:52	10-0
PIT	2	10:23	Boswell 42 yd. FG			8-54; 4:22	10-3
ATL	2	3:33	Bryant 26 yd. FG			13-77; 6:50	13-3
PIT	3	4:06	Williams 64 yd. punt retu	urn (Bosw	ell kick)	;	13-10
PIT	4	6:35	Hunter 6 yd. pass from I	Houston (	Boswell kick)	7-53; 4:18	13-17

## TEAM STATISTICS INDIVIDUAL STATISTICS

	Falcons	Steelers
1st Downs	20	11
3rd Downs	5-17 (29%)	2-13 (15%)
4th Downs	0-1 (0%)	0-1 (0%)
<b>Total Net Yar</b>	<b>'ds</b> 318	189
Plays-Avg.	71-4.5	55-3.4
<b>Rushing Yar</b>	<b>ds</b> 63	99
Rush AttAv	<b>g.</b> 23-2.7	26-3.8
<b>Net Passing</b>	255	90
AttCompI	nt. 44-22-2	28-15-2
Sacks By	1-4	4-34
Punts-Avg.	8-39.8	8-39.8
Penalties	10-85	4-30
Fumbles-Los	st 0-0	2-0
Time of Poss	<b>s.</b> 33:01	26:59

Falcons (0-2)

RUSHING: ATL - Ward 9-37, TD; Hill 7-14; Simms 2-11; Taylor 3-3; Coleman 2-(-2). Pit. - Conner 20-98; Toussaint 2-6; Bryant 1-(-1); Houston 3-(-4).

PASSING: ATL - Simms 29-15-1,

13

197; Torgersen 8-2-1, 25; Ryan 6-4-0, 57; Schaub 1-1-0, 10. Pit - Dobbs 19-10-1, 70; Houston 9-5-1, 24, TD. RECEIVING: ATL - Davis 3-74; Williams 3-38; Hall 2-34; Dable 2-26; Sanu 2-25; Hooper 2-24; Burton 2-13; Cherry 1-17; Griswold 1-15; Saubert 1-8; Davis 1-8; Perkins 1-5; Ward 1-2. Pit. - Coates 3-20; Hunter 3-16, TD; Bryant 2-20; James 2-8; Johnson 1-15; Toussaint 1-8; Conner 1-3;

Tucker 1-3; Rogers 1-1.

### **PRESEASON GAME #3**

PITTSBURGH 15, INDIANAPOLIS 19 AUG. 26, 2017 HEINZ FIELD (50,039)

**PITTSBURGH, Pa.** – The Steelers suffered their first loss of the 2017 preseason, falling to the Indianapolis Colts, 19-15, at Heinz Field.

Pittsburgh scored nine unanswered points to take a two-point advantage, 15-13, late in the third quarter. Trailing 13-6 in the third stanza, Steelers **QB Landry Jones** connected with **TE Xavier Grimble** for a 10-yard touchdown strike to put the team within one point. **K Chris Boswell** put the Steelers ahead 15-13 courtesty of a 37-yard field, but Indianaplis put together a 14-play, 86-yard drive that culminated in a RB Josh Ferguson one-yard run.

QB Ben Roethlisberger saw his first action of the preseason, starting the game for the Steelers, and completed 6-of-9 passes for 73 yards in the first quarter. Jones saw extension action at quarterback for the Steelers and tallied game highs in pass attempts (31), pass completions (21) and passing yards (163), while RB Terrell Watson led all rushers with 40 yards on eight carries.

#### **GAME SUMMARY**

STEELERS (2-1)			•	1) 3	3	9	0	15
	0.22		-, 0	.,		·	•	.0
	TEAM	Q	TIME	PLAY			DRIVE	SCORE
	IND	1	10:46	Gore 1 yd. run (Vina	atieri kick)		4-63; 2:08	7-0
	PIT	1	4:56	Boswell 36 yd. FG			11-57; 5:50	7-3
	IND	2	9:35	Vinatieri 45 yd. FG			6-60; 2:34	10-3
	IND	2	3:24	Vinatieri 31 yd. FG			9-51; 4:16	13-3
	PIT	2	0:06	Boswell 41 yd. FG			14-63; 3:18	13-6
	PIT	3	9:05	Grimble 10 yd. pass	s from Jones (ki	ick failed)	8-63; 4:22	13-12
	PIT	3	1:33	Boswell 37 yd. FG			12-52; 4:50	13-15
	IND	4	9:47	Ferguson 1 yd. run	(kick failed)		14-86; 6:46	19-15



## **PRESEASON GAME #4**

PITTSBURGH 17, CAROLINA 14 AUG. 31, 2017 BANK OF AMERICA STADIUM (72,891)

**CHARLOTTE, N.C.** – Rookie **QB Joshua Dobbs** led the Steelers to a come-from-behind victory at the Carolina Panthers in the team's 2017 preseason finale.

Trailing 14-10, with 49 seconds remaining in the game, Dobbs and the Steelers' offense drove 53 yards on five plays in 47 seconds and the rookie signal caller scampered in for a one-yard touchdown with two seconds remaining to give Pittsburgh the 17-14 win.

Carolina scored the first points of the game with RB Fozzy Whitaker finding the end zone on a four-yard run in the first quarter.

The Steelers took a 10-7 lead in the second quarter, following a **K Chris Boswell** 35-yard field goal, and a 58-yard connection from Dobbs to **WR Justin Hunter**.

The Panthers carried a 14-10 lead after a 13-yard touchdown connection from Joe Webb to WR Damiere Byrd prior to halftime through the Steelers' finale drive of the game.

Dobbs finished the game completing 16-of-23 passing for 212 yards with a touchdown pass for a 113.0 passer rating. Steelers **RB Terrell Watson** led all rushers with game highs in carries (19) and rushing yards (89).

#### **GAME SUMMARY**

10

Panthers (2-2)		7	7	0	0	14
Q	TIME	PLAY			DRIVE	SCORE
1	5:49	Whitaker 4 yd. run (Bu	utker kick)		7-30; 3:59	0-7
2	14:55	Boswell 35 yd. FG			12-58; 5:54	3-7
2	12:52	Hunter 58 yd. pass fro	om Dobbs (I	Boswell kick)	1-58; 0:08	10-7
2	1;18	Byrd 13 yd. pass from	n Webb (But	ker kick)	6-61; 2:09	10-14
4	0:02	Dobbs 1 yd. run (Bos	well kick)	,	5-53; 0:47	17-14
	<b>Q</b> 1 2 2	Q TIME 1 5:49 2 14:55 2 12:52 2 1;18	Q TIME PLAY 1 5:49 Whitaker 4 yd. run (B 2 14:55 Boswell 35 yd. FG 2 12:52 Hunter 58 yd. pass from 2 1;18 Byrd 13 yd. pass from	Q TIME PLAY 1 5:49 Whitaker 4 yd. run (Butker kick) 2 14:55 Boswell 35 yd. FG 2 12:52 Hunter 58 yd. pass from Dobbs (to byrd 13 yd. pass from Webb (But	Q         TIME         PLAY           1         5:49         Whitaker 4 yd. run (Butker kick)           2         14:55         Boswell 35 yd. FG           2         12:52         Hunter 58 yd. pass from Dobbs (Boswell kick)           2         1;18         Byrd 13 yd. pass from Webb (Butker kick)	Q         TIME         PLAY         DRIVE           1         5:49         Whitaker 4 yd. run (Butker kick)         7-30; 3:59           2         14:55         Boswell 35 yd. FG         12-58; 5:54           2         12:52         Hunter 58 yd. pass from Dobbs (Boswell kick)         1-58; 0:08           2         1;18         Byrd 13 yd. pass from Webb (Butker kick)         6-61; 2:09

## TEAM STATISTICS INDIVIDUAL STATISTICS

	Colts	Steelers
1st Downs	21	26
3rd Downs 5-	-11 (45%)	7-14 (50%)
4th Downs	0-0 (0%)	0-0 (0%)
Total Net Yards	326	347
Plays-Avg.	54-6.0	72-4.8
Rushing Yards	69	108
Rush AttAvg.	25-2.8	22-4.9
Net Passing	257	239
AttCompInt.	28-20-1	47-31-1
Sacks By	3-21	1-8
Punts-Avg.	4-47.5	3-43.0
Penalties	9-82	5-37
Fumbles-Lost	0-0	2-1
Time of Poss.	28:37	31:23

Calta (4.2)

**RUSHING:** Ind. – Ferguson 11-23, TD; Gore 5-23, TD; Mack 7-18; Tolzien 1-6; Morris 1-(-1). **Pit.** – Watson 8-40; Conner 4-26; Davis 7-21; Williams 1-10; Dobbs 1-9; Nix

**PASSING: Ind.** – Morris 16-12-0, 143; Tolzien 10-7-1, 123; Walker 2-1-0, (-1). **Pit.** – Jones 31-21-1, 163, TD; Roethlisberger 9-6-0, 73; Dobbs 7-4-0, 24.

RECEIVING: Ind. – Dorsett 3-60; Natson 3-13; Daniels 3-6; Howard 2-35; Aiken 2-24; Moncrief 1-55; Krieger Coble 1-20; Mack 1-17; Brown 1-13; Doyle 1-9; Bray 1-9; Ferguson 1-4. Pit. – Rogers 5-58; Bryant 5-23; Watson 4-42; Smith-Schuster 3-31; Grimble 3-26, TD; Brown 2-28; James 1-12; Odom 1-10; Hamilton 1-9; Davis 1-9; Heyward-Bey 1-4; Johnson 1-3; Toussaint 1-3; Coates 1-1; Tucker 1-1.

## TEAM STATISTICS INDIVIDUAL STATISTICS

	Steelers	Panthers
1st Downs	15	18
3rd Downs	4-13 (31%)	6-15 (40%)
4th Downs	0-1 (0%)	0-0 (0%)
<b>Total Net Ya</b>	r <b>ds</b> 343	302
Plays-Avg.	59-5.8	66-4.6
<b>Rushing Yar</b>	ds 111	123
Rush AttAv	<b>'g.</b> 29-3.8	31-4.0
<b>Net Passing</b>	232	179
AttCompI	<b>nt.</b> 29-20-1	33-22-3
Sacks By	2-18	1-8
Punts-Avg.	7-39.4	6-46.2
Penalties	9-77	5-40
Fumbles-Los	<b>st</b> 2-1	1-1
Time of Pos	<b>s.</b> 26:14	33:46

STEELERS (3-1)

RUSHING: Pit. – Watson 19-89; Davis 5-13; Dobbs 5-9. Car. – Artis-Payne 8-51; Simmons 15-47; Whittaker 4-13, TD; Young 3-11; Anderson 1-1.

7

17

**PASSING: Pit.** – Dobbs 23-16-0, 212, TD; Jones 6-4-1, 28, INT. **Car.** – Gilbert 17-12-1, 99; Webb 12-8-2, 88, TD; Anderson 4-2-0, 10.

RECEIVING: Pit. – Tucker 5-83; Hunter 3-75, TD; Hamilton 3-42; McGee 3-13; Watson 2-5; Johnson 1-18; Rogers 1-7; Heyward-Bey 1-2; Davis 1-(-5). Car. – Manhertz 5-42; Frazier 4-29; Simmons 4-11; Clay 3-76; Byrd 2-21, TD; Samuel 2-5; Garrett 1-7; Whittaker 1-6.

### PITTSBURGH 21, CLEVELAND 18 SEPT. 10, 2017 FIRSTENERGY STADIUM (67,431)

CLEVELAND, Ohio – The Steelers were victorious in the

2017 regular-season opener, defeating the Cleveland Browns, 21-18.

team's

Pittsburgh drew first blood when Steelers **LB Tyler Matakevich** blocked a Cleveland punt, which was recovered in the end zone by Steelers **LB Anthony Chickillo** for a touchdown early in the first quarter. Cleveland responded with a 68-yard drive that culminated in a one-yard touchdown run from QB DeShone Kizer.

Begining on their own nine yard-line, Steelers **QB Ben Roethlisberger** connected with **WR Antonio Brown** for a 50-yard gain to aide the Steelers on a 91-yard drive that resulted in a Roethlisberger touchdown pass to **TE Jesse James**, giving the Steelers an advantage of 14-7 just before halftime.

With a short field, Cleveland began driving in the third quarter, but an eight-yard sack from rookie **LB T.J. Watt** forced the Browns to settle for a field goal from K Zane Gonzalez.

The Steelers increased their lead to 21-10 following a two-yard touchdown pass from Roethlisberger to James, giving James his first career multi-touchdown performance.

Cleveland found the end zone one final time when Kizer connected with Corey Coleman on a three-yard touchdown pass and followed up with a successful two-point conversion, but wasn't able to overcome it's deficit as Pittsburgh claimed a 21-18 victory.

Brown led all receivers with 182 receiving yards, including 102 in the first half. Watt finished the game with 2.0 sacks and one interception, becoming the third player in NFL history to do so in his NFL debut, and the first on Kickoff Weekend.

#### **GAME SUMMARY**

STEELERS (1-0)			•	0) 7	7	7	7	0	21
Browns (0-1)			(0-1)	7	0	3	3	8	18
	TEAM	Q	TIME	PLAY				DRIVE	SCORE
	PIT	1	12:44	Chickillo bl. punt	recovery in end	zone (Boswe	ell kick)		7-0
	CLE	1	0:22	Kizer 1 yd. run	(Gonzalez kick	<)		12-68, 5:26	7-7
	PIT	2	0:45	James 4 yd. pas	s from Roethlisl	perger (Boswe	ell kick)	7-91, 3:08	14-7
	CLE	3	9:27	Gonzalez 24 yo	l. FG			7-53, 4:29	14-10
	PIT	3	5:37	James 2 yd. pas	s from Roethlish	perger (Boswe	ell kick)	6-75, 3:50	21-10
	CLE	4	3:36	Coleman 3 yd.	pass from Kize	er (Crowell ru	un)	8-73; 3:05	21-18

## TEAM STATISTICS INDIVIDUAL STATISTICS

	Steelers	Browns	RUSHING: Pit. – Bell 10-32;
1st Downs	16	20	Conner 4-11; Roethlisberger 3-(-8).
3rd Downs	5-13 (38%)	3-12 (25%)	Cle Crowell 17-33: Kizer 5-17. TD:
4th Downs	0-0 (0%)	2-2 (100%)	, , ,
<b>Total Net Yai</b>	rds 290	237	Dayes 3-7.
Plays-Avg.	54-5.4	62-3.8	PASSING: Pit. – Roethlisberger 36-
Rushing Yar	<b>ds</b> 35	57	24-1, 263; 2 TD. Cle Kizer 30-20-1,
Rush AttAv	<b>'g.</b> 17-2.1	25-2.3	222, TD.
<b>Net Passing</b>	255	180	RECEIVING: Pit Brown 11-182;
AttCompI	<b>nt.</b> 36-24-1	30-20-1	James 6-41, 2 TD; Bell 3-15; Bryant
Sacks By	7-42	1-8	2-14; Rogers 2-11. <b>Cle.</b> - Coleman
Punts-Avg.	6-40.2	5-35.0	. •
Penalties	13-144	4-61	5-53, TD; DeValve 4-42; Crowell
Fumbles-Los	<b>st</b> 1-0	1-0	2-33; Louis 2-32; Johnson 2-20;
Time of Pos	<b>s.</b> 28:50	31:10	Njoku 2-20; Dayes 2-9; Britt 1-13.



# GAME #2 PITTSBURGH 26, MINNESOTA 9 SEPT. 17, 2017 HEINZ FIELD (65,971)

**PITTSBURGH** – The Steelers won their fourth-straight home opener with a 26-9 victory over the Minnesota Vikings.

For the second-straight week, the Steelers were first to score with a 27-yard touchdown pass from **QB Ben Roethlisberger** to **WR Martavis Bryant.** 

On Pittsburgh's next drive, Roethlisberger took another shot down the field to Bryant, which this time resulted in a 49-yard defensive pass interference penalty. The Steelers took advantage, as Roethlisberger found rookie **WR JuJu Smith-Schuster** in the endzone for a four-yard touchdown. The touchdown reception marked the first catch of Smith-Schuster's NFL career.

Minnesota got on the board halfway through the second quarter with a 42-yard field goal from K Kai Forbath.

The Steelers extended their lead to 17-3 with a 46-yard field goal from Chris Boswell early in the third quarter. The Vikings responded with a six-play, 82-yard drive that culminated in a one-yard touchdown run by FB C.J. Ham. On the ensuing drive, Roethlisberger completed a deep pass to Bryant for 51 yards, which set up a 29-yard Boswell field goal.

The Steelers defense held the Vikings scoreless in the fourth quarter, while two more field goals from Boswell seeled the Steelers' victory.

Bryant led all receivers with 91 receiving yards and all players with 98 scrimmage yards, while **LB Ryan Shazier**, **DB Mike Hilton** and **S Sean Davis** tied for the team lead with eight tackles each.

#### **GAME SUMMARY**

Vikings (1-1)			0	3	6	0	9		
	STEE	LEI	RS (2-	0)	7	7	6	6	26
	TEAM	Q	TIME	PLAY				DRIVE	SCORE
	PIT	1	3:02	Bryant 27 yd. p	ass from Roe	ethlisbe	ger (Boswell kick)	9-78, 5:43	0-7
	PIT	2	13:31	Smith-Schuster 4	4 yd. pass from	Roethlis	berger (Boswell kick)	5-60, 3:12	0-14
	MIN	2	8:50	Forbath 42 yo	I. Field Goal			11-51, 4:41	3-14
	PIT	3	12:19	Boswell 46 yo	l. Field Goal			4-8, 2:06	3-17
	MIN	3	9:57	Ham 1 yd. rur	n (kick failed	, wl)		6-82, 2:22	9-17
	PIT	3	5:05	Boswell 29 yo	l. Field Goal			10-74, 4:52	9-20
	PIT	4	3:18	Boswell 37 yo	d. Field Goal			11-64, 4:44	9-23
	PIT	4	1:53	Boswell 43 yo	l. Field Goal			4-5, 0:20	9-26

## TEAM STATISTICS INDIVIDUAL STATISTICS

	Vikings	Steelers
1st Downs	14	22
3rd Downs	5-15 (33%)	3-13 (23%)
4th Downs	0-3 (0%)	0-0 (0%)
<b>Total Net Ya</b>	r <b>ds</b> 237	335
Plays-Avg.	60-4.0	69-4.9
<b>Rushing Yar</b>	<b>ds</b> 91	102
Rush AttAv	<b>'g.</b> 20-4.6	32-3.2
<b>Net Passing</b>	146	233
AttCompI	<b>nt.</b> 38-20-0	35-23-0
Sacks By	2-10	2-21
Punts-Avg.	6-44.0	5-38.6
Penalties	11-131	10-72
Fumbles-Los	st 1-1	0-0
Time of Pos	<b>s.</b> 25:38	34:22

RUSHING: Min. – Cook 12-64; MicKinnon 3-16; Murray 3-6; Diggs 1-4; Ham 1-1. Pit. – Bell 27-87; Conner 1-9; Bryant 1-7; Watson 1-1; Roethlisberger 2-(-2).

PASSING: Min. – Keenum 37-20-0, 167; Quigley 1-0-0, 0. Pit. – Roethlisberger 35-23-0, 243, 2 TD. RECEIVING: Min. – Thielen 5-44; Rudolph 4-45; Treadwell 3-33; McKinnon 3-9; Diggs 2-27; Cook

2-0; Wright 1-9. **Pit.** – Brown 5-62; Rogers 4-43; James 4-27; Bell 4-4; Bryant 3-91, TD; Smith-Schuster 3-16, TD.



# GAME #3 CHICAGO 23, PITTSBURGH 17 OT SEPT. 24, 2017 SOLDIER FIELD (62,172)

**CHICAGO**, III. – The Steelers suffered their first loss of the regular season, falling to the Chicago Bears in overtime, 23-17, at Soldier Field.

Trailing by seven in the second quarter, **QB Ben Roethlisberger** found **WR Antonio Brown** in the end zone for his first touchdown reception of 2017. On the ensuing drive, Bears QB Mike Glennon responded with a touchdown of his own, taking a 14-7 lead.

At the end of the first half, Bears CB Sherrick McManis blocked a Steelers field goal that was recovered by Chicago and returned 70 yards. Near the goal line the ball carrier was stripped by **TE Vance McDonald** and knocked out of bounds in the end zone. Due to a penalty, the ball was placed at the one-yard-line, and a field goal gave the Bears a 17-7 lead going into halftime.

In the third quarter, Steelers **RB Le'Veon Bell** narrowed the gap with his first touchdown run of 2017. A Pittsburgh field goal from **K Chris Boswell** tied the game at 17-17 early in the fourth. The rest of the quarter remained scoreless as time expired, forcing overtime.

Chicago won the coin toss and utilized a four-play 74-yard drive to score a touchdown and end the game, 23-17.

#### **GAME SUMMARY**

SIEE	LE	KS (2-	1) U	1	1	3	U	17
Bears	(1	-2)	7	10	0	0	6	23
TEAM	Q	TIME	PLAY				DRIVE	SCORE
CHI	1	9:09	Howard 3 yd. r	un (Barth kic	k)		6-29; 3:24	0-7
PIT	2	5:42	Brown 7 yd. pass	s from Roethli	sberger (Bosy	well kick)	13-77; 7:11	7-7
CHI	2	0:43	Shaheen 2 yd.	pass from G	Slennon (C.E	Barth kick)	9-75; 4:59	7-14
CHI	2	0:00	Barth 24 yd. Fi	eld Goal			1-4; 0:00	7-17
PIT	3	6:43	Bell 1 yd. run (l	Boswell kick	)		6-16; 2:42	14-17
PIT	4	8:03	Boswell 32 yd.	Field Goal			4-7; 0:54	17-17
CHI	5	8:27	Howard 19 yd.	run			4-74; 1:33	17-23

# GAME #4 PITTSBURGH 26, BALTIMORE 9 OCT. 1, 2017 M&T STADIUM (71,126)

**BALTIMORE**, **Md.** – Sound defense and a strong rushing attack propelled the Steelers to a 26-9 victory over the Baltimore Ravens at M&T Stadium.

Pittsburgh held Baltimore scoreless in the half for the third time in regular-season series history, while scoring 19 unanswered points, including an 11-yard touchdown pass from QB Ben Roethlisberger to rookie WR JuJu Smith-Schuster.

The Ravens got on the board in the third quarter with a 42-yard field goal followed by a 16-yard touchdown pass from QB Joe Flacco to WR Mike Wallace.

In the fourth quarter, Baltimore's momentum was put to a stop, as Steelers **LB Ryan Shazier** and Steelers **CB Mike Hilton** intercepted Flacco on back-to-back drives.

A one-yard touchdown run from **RB Le'Veon Bell**, his second of the day, seeled a 26-9 victory for Pittsburgh and moved the Steelers into first place in the AFC North.

Bell led all rushers with 144 rushing yards and all players with 186 scimmage yards. **DE Cameron Heyward** finished the game with 2.0 sacks, marking the third multi-sack game of his regular-season career.

#### **GAME SUMMARY**

LE	RS (3-'	l) 3 1	6	0	7	26
ıs (	(2-2)	0	0	9	0	9
Q	TIME	PLAY			DRIVE	SCORE
1	0:22	Boswell 30 yd. FG			16-84; 10:23	3-0
2	7:25	Boswell 49 yd. FG			9-15; 2:59	6-0
2	3:24	Bell 1 yd. run (Boswell kick	)		6-28; 2:24	13-0
2	0:38	Smith-Schuster 11 yd. pass from	Roesthlisberger	r (pass failed)	8-70; 1:35	19-0
3	12:32	Tucker 42 yd. FG			4-(-6); 0:56	19-3
3	6:02	Wallace 16 yd. pass from F	lacco (run fai	led)	3-66; 1:03	19-9
4	2:26	Bell 1 yd. run (Boswell kick	)		7-49; 3:11	26-9
	Q 1 2 2 2 3 3	Q TIME 1 0:22 2 7:25 2 3:24 2 0:38 3 12:32 3 6:02	NS (2-2)   O	O         TIME         PLAY           1         0:22         Boswell 30 yd. FG           2         7:25         Boswell 49 yd. FG           2         3:24         Bell 1 yd. run (Boswell kick)           2         0:38         Smith-Schuster 11 yd. pass from Roesthlisberger           3         12:32         Tucker 42 yd. FG           3         6:02         Wallace 16 yd. pass from Flacco (run fair	NS         (2-2)         0         0         9           Q         TIME         PLAY         1         0:22         Boswell 30 yd. FG           2         7:25         Boswell 49 yd. FG         8         8         9         1 <t< td=""><td>NS         (2-2)         0         0         9         0           Q         TIME         PLAY         DRIVE           1         0:22         Boswell 30 yd. FG         16-84; 10:23           2         7:25         Boswell 49 yd. FG         9-15; 2:59           2         3:24         Bell 1 yd. run (Boswell kick)         6-28; 2:24           2         0:38         Smith-Schuster 11 yd. pass from Roesthlisberger (pass failed)         8-70; 1:35           3         12:32         Tucker 42 yd. FG         4(-6); 0:56           3         6:02         Wallace 16 yd. pass from Flacco (run failed)         3-66; 1:03</td></t<>	NS         (2-2)         0         0         9         0           Q         TIME         PLAY         DRIVE           1         0:22         Boswell 30 yd. FG         16-84; 10:23           2         7:25         Boswell 49 yd. FG         9-15; 2:59           2         3:24         Bell 1 yd. run (Boswell kick)         6-28; 2:24           2         0:38         Smith-Schuster 11 yd. pass from Roesthlisberger (pass failed)         8-70; 1:35           3         12:32         Tucker 42 yd. FG         4(-6); 0:56           3         6:02         Wallace 16 yd. pass from Flacco (run failed)         3-66; 1:03

## TEAM STATISTICS INDIVIDUAL STATISTICS

	Steelers	Bears
1st Downs	19	18
3rd Downs	4-11 (36%)	4-12 (33%)
4th Downs	0-0 (0%)	0-0 (0%)
Total Net Ya	rds 282	304
Plays-Avg.	59-4.8	62-4.9
Rushing Yar	<b>'ds</b> 70	220
Rush AttAv	<b>/g.</b> 17-4.1	38-5.8
Net Passing	235	101
AttCompI	<b>nt.</b> 39-22-0	22-15-1
Sacks By	2-17	3-23
Punts-Avg.	5-40.6	6-44.5
Penalties	6-40	10-73
Fumbles-Lo	<b>st</b> 2-2	5-1
Time of Pos	<b>s.</b> 27:34	33:59

FELLEDO (O.A)

**RUSHING: Pit.** – Bell 15-61, TD; Roethlisberger 1-6; Watson 1-3. **Chi.** – Howard 23-138, 2 TD; Cohen 12-78; Glennon 3-4.

**PASSING: Pit.** – Roethlisberger 39-22-0, 235, TD.**Chi.** – Glennon 22-15-1, 101, TD.

RECEIVING: Pit. – Brown 10-110, TD; Bell 6-37; Smith-Schuster 2-39; Bryant 2-30; James 2-19. Chi. – Howard 5-26; Cohen 4-24; Cunningham 3-23; Miller 1-17; Thompson 1-9; Shaheen 1-2.

## TEAM STATISTICS INDIVIDUAL STATISTICS

		_
	Steelers	Ravens
1st Downs	22	18
3rd Downs	7-15 (47%)	5-13 (38%)
4th Downs	0-0 (0%)	0-2 (0%)
<b>Total Net Ya</b>	r <b>ds</b> 381	288
Plays-Avg.	73-5.2	68-4.2
<b>Rushing Yar</b>	<b>ds</b> 173	82
Rush AttAv	<b>'g.</b> 42-4.1	15-5.5
<b>Net Passing</b>	208	206
AttCompI	<b>nt.</b> 30-18-1	49-31-2
Sacks By	4-29	1-8
Punts-Avg.	4-37.5	5-44.4
Penalties	8-60	6-55
Fumbles-Los	<b>st</b> 1-0	3-1
Time of Pos	<b>s.</b> 35:24	24:31

RUSHING: Pit. – Bell 35-144, 2 TD; Conner 4-26; Heyward-Bey 1-3; Watson 1-1; Roethlisberger 1-(-1). Bal. - Collins 9-82; Allen 2-7; West 4-(-4).

**PASSING:** Pit. – Roethlisberger 30-18-1, 216; TD. **Bal.** - Flacco 49-31-2, 235. TD.

RECEIVING: Pit. – Bell 4-42; Brown 4-34; Bryant 3-48; Smith-Schuster 3-47, TD; James 3-40; Hunter 1-5. **Bal.** - Wallace 6-55, TD; Allen 6-37; Watson 5-43; Boyle 5-36; Campanaro 4-25; Maclin 3-21; Matthews 1-12; Perriman 1-6.



## JACKSONVILLE 30, PITTSBURGH 9 OCT. 8, 2017 HEINZ FIELD (66,237)

**PITTSBURGH** – The Jaguars defense utilized a pair of pick-6s to propell Jacksonville to a 30-9 victory over the Steelers at Heinz Field.

**K Chris Boswell** gave Pittsburgh an early 3-0 lead, but Jacksonville RB Leonard Fournette found the end zone on a 2-yard run in the second quarter, shifting the scoreboard to 7-3.

The Steelers recaptured the lead with two more Boswell field goals.

Trailing 9-7, Jacksonville LB Telvin Smith picked off **QB Ben Rothlisberger** and returned it 28-yards for a touchdown. The extra point failed. On the ensuing drive, Jaguars S Barry Church stepped in front of a Roethlisberger pass intended for **WR Antonio Brown** and returned it to the end zone, registering the Jaguars' second pick-6 and giving Jacksonville a 20-9 lead over Pittsburgh.

A Jacksonville field goal followed by a second touchdown from Fournette seeled the Jaguars victory.

Roethlisberger completed 33-of-55 passes for 312 yards and five interceptions, marking the 50th 300-yard passing performance of his regular-season career. Brown caught 10 passes for 157 yards, marking his third game of the season with at least 10 catches and 100 receiving yards.

### **GAME SUMMARY**

Jaguars (3-2)			0	7	13	10	30
STEELERS (3-2)			2) 3	3	3	0	9
TEAM	Q	TIME	PLAY			DRIVE	SCORE
PIT	1	10:17	Boswell 29 yd. Field (	Goal		7-61; 3:06	0-3
JAX	2	12:19	Fournette 2 yd. run (M	flyers kick)		8-47; 4:05	7-3
PIT	2	0:03	Boswell 34 yd. Field 0	Goal		6-45; 0:38	7-6
PIT	3	8:54	Boswell 20 yd. Field 0	Goal		14-73; 6:06	7-9
JAX	3	6:38	Smith 28 yd. intercep	tion return (k	ick failed, wl)		13-9
JAX	3	3:59	Church 51 yd. interce	ption return (	Myers kick)		20-9
JAX	4	6:43	Myers 47 yd. Field Go	oal		13-67; 8:07	23-9
JAX	4	1:47	Fournette 90 yd. run	(Myers kick)		3-98; 1:29	30-9

## TEAM STATISTICS INDIVIDUAL STATISTICS

•	Jaguars	Steelers	RUSHING: Jax. – Fournette 28-
1st Downs	15	21	181, 2 TD; Ivory 8-41; Bortles 1-9.
	6-12 (50%)	7-15 (47%)	Pit. – Bell 15-47; Bryant 1-13; Conner
4th Downs	0-0 (0%)	0-0 (0%)	
<b>Total Net Yard</b>	<b>is</b> 313	371	3-0; Roethlisberger 1-1.
Plays-Avg.	53-5.9	77-4.8	PASSING: Jax Bortles 14-8-1,
<b>Rushing Yard</b>	<b>s</b> 231	70	95. Pit Roethlisberger 55-33-5,
Rush AttAvg	37-6.2	20-3.5	312.
Net Passing	82	301	RECEIVING: Jax Lee 2-49;
AttCompIn	<b>t.</b> 14-8-1	55-33-5	Hurns 2-21; Lewis 1-14; McCaffrey
Sacks By	2-13	2-11	1-4; Cole 1-4; Fournette 1-3. <b>Pit.</b> –
Punts-Avg.	5-38.0	3-44.7	· · · · · · · · · · · · · · · · · · ·
Penalties	4-19	5-37	Brown 10-157; Bell 10-46; Bryant
<b>Fumbles-Lost</b>	t 0-0	0-0	5-21; Smith-Schuster 4-58; James
Time of Poss.	. 28:52	31:08	3-24; Hunter 1-6.



# GAME #6 PITTSBURGH 19, KANSAS CITY 13 OCT. 15, 2017 ARROWHEAD STADIUM (76,994)

KANSAS CITY, Mo. – RB Le'Veon Bell rushed for 179 yards and a touchdown as the Steelers secured a 19-13 victory over the previously undefeated Kansas City Chiefs at Arrowhead Stadium.

The Steelers defense only allowed six yards of total offense and one first down in the first half, as Pittsburgh jumped out to a 12-3 lead.

Kansas City narrowed the gap early in the fourth quarter when QB Alex Smith connected with WR De'Anthony Thomas for a 57-yard touchdown.

The Steelers responded on the following drive with a 51-yard touchdown pass from **QB Ben Roethlisberger** to **WR Antonio Brown**, extending their lead to 19-10.

Kansas City K Harrison Butker put three more points on the scoreboard for the Chiefs, but on Kansas City's final drive of the game, an 8-yard sack on third-down by **LB James Harrison** sealed a 19-13 victory for Pittsburgh.

**LB Vince Williams** produced the first multi-sack game of his career, bringing down Smith twice. Harrison's game-ending sack brought his career total to 80.5, the most by a Steeler and sixth-most among active players since the statistic became official in 1982.

Brown finished the game with eight receptions for 155 yards. Bell's 179 rushing yards tied as the tenth-most in a single-game in Steelers history and the fourth-most in his NFL regular-season career.

#### **GAME SUMMARY**

STEELERS (4-2)			2) 2	10	0	7	19
Chiefs (5-1)			3	0	0	10	13
TEAM	Q	TIME	PLAY			DRIVE	SCORE
PIT	1	7:49	Fulton fumble out of b	ounds in the en	d zone (safety)		2-0
KC	1	6:20	Butker 46 yd. Field 0	Goal		4-4; 1:29	2-3
PIT	2	14:55	Bell 3 yd. run (Bosw	rell kick)		12-75; 6:25	9-3
PIT	2	2:08	Boswell 24 yd. Field	d Goal		12-93, 6:43	12-3
KC	4	6:13	Thomas 57 yd. pass	s from Smith (E	Butker kick)	8-82; 2:50	12-10
PIT	4	3:24	Brown 51 yd. pass fro	m Roethlisberge	er (Boswell kick)	5-75; 2:49	19-10
KC	4	2:17	Butker 33 yd. Field 0	Goal		6-52; 1:07	19-13

## TEAM STATISTICS INDIVIDUAL STATISTICS

	Ste	elers	Chiefs
1st Downs		23	12
3rd Downs	4-1	1 (36%)	3-11 (27%)
4th Downs	0	)-0 (0%)	0-2 (0%)
Total Net Ya	rds	439	251
Plays-Avg.		63-7.0	52-4.8
Rushing Yar	ds	194	28
Rush AttAv	/g.	37-5.2	15-1.9
Net Passing		245	246
AttCompI	nt.	25-17-1	34-19-0
Sacks By		3-23	1-7
Punts-Avg.		5-41.4	4-47.5
Penalties		6-57	7-48
Fumbles-Lo	st	1-0	1-0
Time of Pos	s.	36:39	23:21

RUSHING: Pit. – Bell 32-179, TD; Conner 2-14; Watson 1-3; Roethlisberger 2-(-2). KC – K. Hunt 9-21; Smith 4-13; A. Hunt 1-3; Hill 1-(-9)

**PASSING: Pit.** – Roethlisberger 25-17-1, 252, TD. **KC** – Smith 34-19-0, 246. TD.

**RECEIVING: Pit.** – Brown 8-155, TD; Smith-Schuster 3-32; Bell 3-12; Bryant 2-27; McDonald 1-26. **KC** – K. Hunt 5-89; Hill 5-34; Kelce 4-37; Thomas 3-61, TD; Robinson 1-16; West 1-9.

## GAME #7 PITTSBURGH 29, CINCINNATI 14 OCT. 22, 2017

HEINZ FIELD (65,363)

**PITTSBURGH** – The Steelers defense allowed less than 200 yards of total offense in Pittsburgh's 29-14 victory over the Cincinnati Bengals at Heinz Field.

**RB Le'Veon Bell** amassed 55 scrimmage yards (32 rushing / 23 receiving) in the first quarter, but it was **WR Antonio Brown** who got the Steelers on the board with a 7-yard touchdown reception from **QB Ben Roethlisberger** on Pittsburgh's opening drive.

In the second quarter, Roethlisberger found WR JuJu Smith-Schuster in the end zone for a 31-yard touchdown.

With the score tied at 14-14, a pair of field goals from **K Chris Boswell** on back-to-back possessions gave Pittsburgh a 20-14 edge going into halftime.

When play resumed, Pittsburgh's defense continued to stifle the Bengal's attack. **CB Joe Haden** and **CB William Gay** picked off Cincinnati QB Andy Dalton on back-to-back Bengals drives, while Boswell knocked down two more field goals from 41- and 49-yards out.

Four sacks from Pittsburgh's defense in the fourth quarter seeled the Steelers victory, improving their record to 5-2. Bell finished with 192 scrimmage yards (134 rushing / 58 receiving), eclipsing 150 yards for the second-straight week. Boswell went 5-for-5 on field goals and added two extra points.

#### **GAME SUMMARY**

7

Deliga	113	( <del>4-4</del> )	,	,		U	U	
STEE	LEF	RS (5-2	2) 7	13	3	6	3	29
TEAM	Q	TIME	PLAY				DRIVE	SCORE
PIT	1	9:25	Brown 7 yd. pass	from Roethlis	sberger (Bosv	vell kick)	9-75; 5:35	0-7
CIN	1	0:10	LaFell 6 yd. pass	from Daltor	n (Bullock kid	k)	8-53; 3:34	7-7
PIT	2	12:52	Smith-Schuster 31 y	d. pass from F	Roethlisberger (	Boswell kick)	5-75; 2:18	7-14
CIN	2	7:12	Kroft 1 yd. pass 1	from Dalton	(Bullock kic	k)	12-75; 5:40	14-14
PIT	2	1:50	Boswell 22 yd. F	ield Goal	•	•	10-75; 5:22	14-17
PIT	2	0:00	Boswell 24 yd. F	ield Goal			7-71; 1:28	14-20
PIT	3	7:23	Boswell 41 yd. F	ield Goal			11:45; 5:57	14-23
PIT	3	5:28	Boswell 49 yd. F	ield Goal			4-9; 1:20	14-26
PIT	4	5:14	Boswell 25 yd. F	ield Goal			10-70; 4:06	14-29

## TEAM STATISTICS INDIVIDUAL STATISTICS

	Ве	ngals	Steelers
1st Downs		11	21
3rd Downs	3-1	1 (27%)	2-11 (18%)
4th Downs	1-2	2 (50%)	1-3 (33%)
Total Net Yaı	rds	179	420
Plays-Avg.		51-3.5	68-6.2
<b>Rushing Yar</b>	ds	71	152
Rush AttAv	g.	17-4.2	43-3.5
<b>Net Passing</b>		108	268
AttCompI	nt.	30-17-2	25-15-0
Sacks By		0-0	4-32
Punts-Avg.		5-50.0	3-44.7
Penalties		5-54	1-5
Fumbles-Los	st	1-0	0-0
Time of Pos	S.	24:45	35:15

Rongale (2-4)

RUSHING: Cin. – Mixon 7-48; Bernard 3-8; Dalton 3-8; Hill 4-7. Pit. – Bell 35-134; Conner 3-19; Bryant 1-2; Watson 1-0; Roethlisberger 3-(-3).

PASSING: Cin. – Dalton 30-17-3, 140, 2 TD. Pit. – Roethlisberger 24-14-0, 224, 2 TD; Golden 1-1-0, 44. RECEIVING: Cin. – LaFell 4-28,

TD; Kroft 4-23, TD; Green 3-41; Mixon 3-20; Erickson 1-22; Uzomah 1-7; Bernard 1-(-1). **Pit.** – Brown 4-65, TD; Bell 3-58; Smith-Schuster 2-39, TD; McDonald 2-37; Heyward-Bey 1-44; Grimble 1-12; Rogers 1-10; Bryant 1-3.



# GAME #8 PITTSBURGH 20, DETROIT 15 OCT. 29, 2017 HEINZ FIELD (64,983)

**DETROIT, Mich.** – Rookie **WR JuJu Smith-Schuster** hauled in a pass from **QB Ben Roethlisberger** resulting in a 97-yard touchdown - the longest pass play in Steelers history - in Pittsburgh's 20-15 victory over the Detroit Lions at Ford Field.

For the fifth week in a row, the Steelers drew first blood with a 34-yard field goal from **K Chris Boswell**. Back-to-back field goals from Detroit gave the Lions a three-point lead in the second quarter. Pittsburgh regained the advantage after a five-yard touchdown run by **RB Le'Veon Bell**, but six more points from Detroit K Matt Prater put the Lions up 12-10 going into halftime.

In the third quarter, Boswell added three more points with a 38-yard field goal, before Smith-Schuster's 97-yard touchdown gave the Steelers a 20-12 lead. Three goal-line stands by the Pittsburgh defense prevented the Lions from finding the end zone in the second half and sealed the Steelers' victory.

#### **GAME SUMMARY**

STEELERS (6-2)		₹5 (6-2	) 3 /	3 / 10			
	Lions	(3-	4)	3 9	3	0	15
	TEAM	Q	TIME	PLAY		DRIVE	SCORE
	PIT	1	12:12	Boswell 34 yd. Field Goal		7-59; 2:48	3-0
	DET	1	7:50	Prater 48 yd. Field Goal		8-45; 4:22	3-3
	DET	2	9:11	Prater 37 yd. Field Goal		8-39; 3:33	3-6
	PIT	2	4:10	Bell 5 yd. run (Boswell kick)		9-75; 5:01	10-6
	DET	2	2:14	Prater 51 yd. Field Goal		6-42; 1:56	10-9
	DET	2	0:13	Prater 34 yd. Field Goal		8-63; 0:43	10-12
	PIT	3	9:21	Boswell 38 yd. Field Goal		9-28; 4:08	13-12
	PIT	3	3:01	Smith-Schuster 97 yd. pass from Roethlisberge	er (Boswell kick)	3-98; 1:24	20-12
	DET	4	12:54	Prater 19 yd. Field Goal		10-74; 5:07	20-15

## TEAM STATISTICS INDIVIDUAL STATISTICS

Ste	elers	Lions
	17	21
7-1	4 (50%)	2-12 (17%)
0	-0 (0%)	0-2 (0%)
rds	392	482
	60-6.5	69-7.0
ds	75	71
g.	29-2.6	22-3.2
	317	411
nt.	31-17-1	45-21-0
	2-12	0-0
	4-47.0	3-39.7
	5-37	6-57
st	1-1	1-1
s.	28:23	31:37
	7-1-0 ords ds rg.	7-14 (50%) 0-0 (0%) rds 392 60-6.5 rg. 29-2.6 317 nt. 31-17-1 2-12 4-47.0 5-37 st 1-1

CTEEL EDG (C A)

11

RUSHING: Pit. – Bell 25-76, TD; Conner 1-1; Roethlisberger 3-(-2). Det. – Abdullah 11-27; Riddick 4-21; Washington 6-12; Stafford 1-11.

**PASSING: Pit.** – Roethlisberger 31-17-1, 317, TD. **Det.** – Stafford 45-27-0, 423.

**RECEIVING: Pit.** – Smith-Schuster 7-193, TD; Brown 5-70; James 2-42; Bell 2-5; Hunter 1-7. **Det.** – Tate 7-86; M. Jones 6-128; T. Jones 4-88; Abdullah 3-11; Ebron 2-58; Riddick 2-24; Fells 1-12; Agnew 1-12; Washing

### PITTSBURGH 20, INDIANAPOLIS 17 NOV. 12, 2017 LUCAS OIL STADIUM (66,146)

INDIANAPOLIS, Ind. – After a rocky start, the Pittsburgh Steelers racked up 17 straight points in the second half on their way to a 20-17 victory over the Indianapolis Colt at Lucas Oil

Stadium.

Following a scoreless first quarter, Colts QB Jacoby Brissett connected with WR Donte Moncrief for a 60-yard touchdown. On its next drive, Indianapolis K Adam Vinatieri added three more points, extending the Colts lead to 10-0.

Steelers **K Chris Boswell** responded with three points of his own on a 41-yard field goal just before the end of the first half.

After a Colts touchdown on the opening drive of the second half, Steelers **QB Ben Roethlisberger** ochestrated an eight-play 78-yard drive that culminated in a 7-yard touchdown pass to rookie **WR JuJu Smith-Schuster**. The extra point was blocked by Indianapolis and nearly returned by Colts S Matthias Farley, who was tackled within 10 yards of the Colts end zone by **TE Jesse James**.

Early in the fourth quarter, **LB Ryan Shazier** picked off Brissett, giving the Steelers a short field which allowed Roethlisberger to find **TE Vance McDonald** in the end zone for a 7-yard touchdown. Roethlisberger connected with **WR Martavis Bryant** on the 2-point conversion attempt, the game up at 17-17.

On the final play of regulation, Boswell converted a 33-yard game-winning field goal as time expired - the second game-winning field goal of his regular-season career.

### **GAME SUMMARY**

STEE	LEF	RS (7-2	2) 0		3	6	11	20
Colts	(3-7	7)	0	•	10	7	0	17
TEAM	Q	TIME	PLAY				DRIVE	SCORE
IND	2	14:52	Moncrief 60 yd.	pass from	Brissett (Vir	atieri kick	) 4-68; 1:21	0-7
IND	2	5:51	Vinatieri 48 yd.	Field Goal			13-63; 7:13	0-10
PIT	2	0:30	Boswell 41 yd.	Field Goal			8-39; 1:09	3-10
IND	3	12:46	Rogers 61 yd. p	pass from E	Brissett (Vina	itieri kick)	4-75; 2:14	3-17
PIT	3	7:47	Smith-Schuster 7 y	d. pass from	Roethlisberge	r (kick block	(ed) 8-78; 4:59	9-17
PIT	4	11:52	McDonald 7 yd. pass	from Roethlish	erger (Roethlisbe	erger-Bryant	pass) 3-10; 1:00	17-17
PIT	4	0:00	Boswell 33 yd.	Field Goal			10-70; 3:10	20-17

## TEAM STATISTICS INDIVIDUAL STATISTICS

	Steelers	Colts	RUSHING: Pit Bell 26-80;
1st Downs	18	13	Conner 1-12; Roethlisberger 2-5;
3rd Downs	5-13 (38%)	6-15 (40%)	Bryant 1-(-9). <b>Ind.</b> – Gore 17-54;
4th Downs	0-0 (0%)	0-0 (0%)	• • • • • • • • • • • • • • • • • • • •
<b>Total Net Yar</b>	<b>ds</b> 316	267	Mack 7-7; Brissett 4-7; Rogers 1-3.
Plays-Avg.	62-5.1	56-4.8	PASSING: Pit. – Roethlisberger
Rushing Yard	ds 88	71	31-19-1, 236, 2 TD. Ind Brissett
Rush AttAv	<b>g.</b> 30-2.9	29-2.4	24-14-1, 222, 2 TD.
Net Passing	228	196	RECEIVING: Pit Smith-Schuster
AttCompIr	nt. 31-19-1	24-14-1	5-97, TD; Bell 5-32; Brown 3-47;
Sacks By	3-26	1-8	Bryant 3-42; McDonald 2-16, TD;
Punts-Avg.	6-49.5	7-46.9	
Penalties	9-70	9-82	Rogers 1-2. Ind. – Rogers 6-104,
Fumbles-Los	s <b>t</b> 1-0	0-0	TD; Hilton 2-23; Mack 2-19; Doyle
Time of Poss	29:58	30:02	2-9; Moncrief 1-60, TD; Gore 1-7.



## GAME #10 PITTSBURGH 40, TENNESSEE 17 NOV. 16, 2017

HEINZ FIELD (60,703)

**PITTSBURGH** – **QB Ben Roesthlisberger** threw four touchdown passes - three to **WR Antonio Brown** - in the Steelers' 40-17 victory over the Tennessee Titans at Heinz Field.

Pittsburgh scored on it's opening drive for the fifth time this season with a 41-yard touchdown pass from Roethlisberger to Brown. The Steelers put up three more points on their following possession with a 41-yard field goal from **K Chris Boswell** after **CB Mike Hilton** intercepted Titans QB Marcus Mariota, giving Pittsburgh a short field.

Tennessee struck back with a 7-yard touchdown run from Mariota, tightening the score at 10-7. The Titans looked to tie things up with a 48-yard field goal attempt from K Ryan Succop, but the kick was blocked by Pittsburgh LB T.J. Watt. - the first blocked field goal by the Steelers since Oct. 16, 2016 at Miami.

Boswell helped the Steelers extend their lead to 16-7 before the end of the half, with two more field goals from 28 and 50 yards out. His 50-yard field goal was the third field goal of at least 50 yards in his NFL career, and first of 2017.

Mariota tightened the score to 16-14 early in the second half with a deep pass to WR Rishard Matthews that resulted in a 75-yard touchdown.

Roethisberger responded with his second touchdown pass to Brown. Another Titans field goal from Succop moved the score to 23-17 before the end of the quarter.

In the fourth quarter, the Steelers racked up 17 unanswered points, including touchdown passes from Roethlisberger to **TE Jesse James** and Brown, as well as a fourth field goal by Boswell for a 40-17 victory.

Despite two starters sitting out with injuries, the Steelers' secondary picked off Mariota four times with Hilton, CB Coty Sensabaugh, S Robert Golden and S Sean Davis all recording interceptions. The Pittsburgh defense also recorded five sacks including 2.0 from DE Cameron Heyward, marking the fourth multi-sack game of his NFL career and his second of 2017.

#### **GAME SUMMARY**

litans	s (6	-4)	1	U	10	U	17
STEE	LÈI	RS (8-	2) 10	6	7	17	40
TEAM	Q	TIME	PLAY			DRIVE	SCORE
PIT	1	12:25	Brown 41 yd. pass fi	rom Roethlisberg	er (Boswell kick)	6-75; 2:35	0-7
PIT	1	9:41	Boswell 41 yd. Fie	ld Goal		5-1; 1:46	0-10
TEN	1	3:05	Mariota 7 yd. run (	Succop kick)		11-68; 6:36	7-10
PIT	2	1:37	Boswell 28 yd. Fie	ld Goal		7-10; 1:34	7-13
PIT	2	0:18	Boswell 50 yd. Fie	ld Goal		7-35; 0:53	7-16
TEN	3	14:49	Matthews 75 yd. pas	s from Mariota (S	uccop kick)	1-75; 0:11	14-16
PIT	3	10:01	Brown 5 yd. pass fro	m Roethlisberge	r (Boswell kick)	10-75; 4:48	14-23
TEN	3	5:34	Succop 44 yd. Fiel	ld Goal		8-49; 4:27	17-23
PIT	4	14:56	James 1 yd. pass fro	om Roethlisberge	er (Boswell kick)	12-75; 5:38	17-30
PIT	4	12:12	Brown 10 yd. pass fi	rom Roethlisberg	er (Boswell kick)	3-51; 1:27	17-37
PIT	4	5:21	Boswell 26 yd. Fie	ld Goal	,	10-11; 6:18	17-40

## TEAM STATISTICS INDIVIDUAL STATISTICS

	Titans	Steelers
1st Downs	17	25
3rd Downs	5-13 (38%)	4-12 (33%)
4th Downs	1-2 (50%)	0-1 (0%)
Total Net Yar	<b>'ds</b> 316	349
Plays-Avg.	60-5.3	69-5.1
Rushing Yar	<b>ds</b> 52	65
Rush AttAv	<b>g.</b> 21-2.5	21-3.1
Net Passing	264	284
AttComplı	nt. 34-22-4	45-30-0
Sacks By	3-15	5-42
Punts-Avg.	3-47.3	3-50.7
Penalties	9-65	7-61
Fumbles-Los	st 0-0	1-0
Time of Poss	<b>s.</b> 28:20	31:40

**RUSHING: Ten.** – Henry 7-32; Murray 8-10; Mariota 5-5; Jackson 1-5. **Pit.** – Bell 12-46; Conner 5-12; Roethlisberger 1-10; Bryant 3-(-3).

**PASSING: Ten.** – Mariota 33-22-4, 306, TD; Decker 1-0-0, 0. **Pit.** – Roethlisberger 45-30-0, 299, 4 TD.

RECEIVING: Ten. – Walker 6-92; Matthews 5-113, TD; Murray 5-37; Decker 3-37; Davis 3-27. Pit. – Brown 10-144, 3 TD; Bell 9-57; James 5-21, TD; Smith-Schuster 4-47; Bryant 2-30.

### PITTSBURGH 31, GREEN BAY 28 NOV. 26, 2017 **HEINZ FIELD (62,147)**

**PITTSBURGH** – The Steelers sealed a 31-28 victory over Green Bay with a 53-yard field goal from **K Chris Boswell** - a career long and the longest field goal from a Steeler in Heinz

Pittsburgh found the end zone on its opening possession for the second week in a row when QB Ben Roethlisberger connected with **TE Xavier Grimble** on a 1-yard touchdown pass. After an unsuccessful extra point attempt, the Packers pulled ahead 14-6 with a pair of touchdown passes from Green Bay QB Brett Hundley on back-to-back Packers' drives.

Pittsburgh tied things up with a 17-yard touchdown pass from Roethlisberger to WR Martavis Bryant, followed by a successful two-point conversion on a pass from Roethlisberger to WR Antonio Brown. But the Packers pulled ahead again on the opening drive of the second half when Green Bay WR Davante Adams broke free after a pass from Hundley, resulting in a 55yard touchdown.

An interception from Roethlisberger gave Green Bay an opportunity to increase its lead, but a pair of sacks on Hundley by Steelers DEs L.T. Walton and Cameron Heyward gave Pittsburgh the ball back. The Steelers capitalized on the ensuing drive with a 1-yard touchdown pass from Roethlisberger to Brown.

A second sack from Heyward on third down forced the Packers to go three-and-out on their next drive, setting up Pittsburgh to take it's first lead since the first quarter with a touchdown pass from Roethlisberger to Brown - Roethlisberger's fourth touchdown pass and Brown's second touchdown catch of the night.

Once again, the Packers responded with a touchdown of their own, tying the game at 28 with 2:02 remaining in the fourth quarter. Pittsburgh was forced to punt on the following drive, but the Steelers defense kept the Packers at bay with the help of a 6-yard sack on Hundley by rookie **LB T.J. Watt**, which allowed the offense to get the ball back with 0:17 remaining in regulation.

A diving catch by Brown on a 23-yard pass from Roethlisberger along the Steelers' sideline set up Boswell's game-winning 53yard field goal.

Brown finished the game with 10 catches for 169 vards, while RB Le'Veon Bell amassed 183 yards from scrimmage and set a Steelers record with 12 catches - the most by a running back in a single game in franchise history.

### **GAME SUMMARY**

Packe	ers	(5-6)	14	0	7	7	28
STEE	LEI	RS (9-	2) 6	8	7	10	31
TEAM	Q	TIME	PLAY			DRIVE	SCORE
PIT	1	8:14	Grimble 1 yd. pass fr	om Roethlisbe	erger (kick fai	led) 12-59; 6:46	0-6
GB	1	4:45	Cobb 39 yd. pass fro	m Hundley (C	rosby kick)	6-60; 3:29	7-6
GB	1	1:22	Williams 54 yd. pass	from Hundley	(Crosby kick	) 3-55; 0:50	14-6
PIT	2	7:20	Bryant 17 yd. pass from Ro	ethlisberger (Roeth	lisberger-Brown	ass) 5-65; 2:51	14-14
GB	3	12:06	Adams 55 yd. pass f	rom Hundley (	Crosby kick)	6-76; 2:54	21-14
PIT	3	0:50	Brown 1 yd. pass fror	n Roethlisberg	er (Boswell ki	ck) 6-53; 3:25	21-21
PIT	4	8:42	Brown 33 yd. pass fro	m Roethlisberg	ger (Boswell k	ick) 7-68; 4:14	21-28
GB	4	2:02	Williams 4 yd. run (C	rosby kick)		12-77; 6:40	28-28
PIT	4	0:00	Boswell 53 yd. Field	Goal		4-35; 0:17	28-31

## TEAM STATISTICS INDIVIDUAL STATISTICS

	<b>Packers</b>	Steelers	RUSHING: GB - Williams 21-66;
1st Downs	15	28	Hundley 1-6; Ripkowski 1-4; Davis
3rd Downs	6-13 (46%)	8-13 (62%)	1-4. <b>Pit.</b> – Bell 20-95; Roethlisberger
4th Downs	1-1 (100%)	1-1 (100%)	3-25; Bryant 1-1.
Total Net Yar	ds 307	462	<b>PASSING: GB</b> – Hundley 26-14-0,
Plays-Avg.	54-5.7	70-6.6	•
Rushing Yard	<b>ds</b> 80	121	245, 3 TD. Pit. – Roethlisberger 45-
Rush AttAv	<b>g.</b> 24-3.3	24-5.0	33-2, 351, 4 TD.
<b>Net Passing</b>	227	341	RECEIVING: GB - Adams 5-82,
AttCompII	<b>11.</b> 26-17-0	45-33-2	TD; Williams 4-69, TD; Cobb 4-58,
Sacks By	1-10	4-18	TD; Nelson 3-11; Rodgers 1-25. Pit.
Punts-Avg.	5-48.2	3-32.3	- Bell 12-88; Brown 10-169, 2 TD;
Penalties	3-27	5-45	, , ,
Fumbles-Los	st 0-0	1-1	Bryant 4-40, TD; James 3-32; Rogers
Time of Poss	<b>2</b> 6:24	33:36	3-21; Grimble 1-1, TD.



### **GAME #12**

## **PITTSBURGH 23, CINCINNATI 20 DEC. 4, 2017** PAUL BROWN STADIUM (56,029)

CINCINNATI, Ohio - The Steelers overcame a 17-0 deficit and a devastating injury to LB Ryan Shaizer to edge out the Bengal 23-20 at Paul Brown Stadium.

On just the second drive of the game, Shazier was taken to the hospital with a back injury after attempting to tackle Bengals WR Josh Malone.

Pittsburgh struggled to gain momentum in the first half following the injury as Cincinnati pulled ahead 17-0. K Chris Boswell got the Steelers on the board with a 3-yard field goal at the end of the second quarter.

When play resumed after halftime, the Steelers defense forced Cincinnati to go three-and-out. The Steelers scored their first touchdown of the game on the following drive when QB Ben Roethlisberger connected with RB Le'Veon Bell who sped past defenders on the sideline for a 35-yard touchdown.

A Cincinnati field goal left the Steelers trailing 20-10 through three quarters. After a second field goal from Boswell, Roethlisberger found WR Antonio Brown in the end zone to tied the game at 20.

Pittsburgh sealed its victory with a 38-vard field goal from Boswell on the final play of the game - his third game-winner of the 2017 season.

The Steelers defense forced the Bengals to go three-and out three times in the fourth quarter.

Roethlisberger reached 50,000 passing yards in his regular season career, becoming just the eighth quarterback in NFL history to do so.

Bell registered 182 scrimmage yards, eclipsing the 150-yard mark for the fifth time in 2017.

#### **GAME SUMMARY**

STEELERS (10			,	13	23		
Benga	als	(5-7)	10	7	3	0	20
TEAM	Q	TIME	PLAY			DRIVE	SCORE
CIN	1	2:04	Bullock 35 yd. Field Goa	l		5-27; 2:04	0-3
CIN	1	6:34	Green 8 yd. pass from D	alton (E	Bullock kick)	12-85; 6:34	0-10
CIN	2	6:13	Green 15 yd. pass from	Dalton (	Bullock kick)	15-78; 6:13	0-17
PIT	2	0:31	Boswell 30 yd. Field Goal			3-71; 0:31	3-17
PIT	3	4:58	Bell 35 yd. pass from Ro	ethlisbe	erger (Boswell kick)	9-78; 4:58	10-17
CIN	3	5:25	Bullock 41 yd. Field Goal			10-52; 5:25	10-20
PIT	4	4:29	Boswell 37 yd. Field Goal			11-74; 4:29	13-20
PIT	4	4:10	Brown 6 yd. pass from Re	ethlisb	erger (Boswell kick)	9-80; 4:10	20-20
PIT	4	2:42	Boswell 38 yd. Field Goa	d	,	8-39; 2:42	23-20

## TEAM STATISTICS INDIVIDUAL STATISTICS

	Ste	elers	Bengals
1st Downs		24	19
3rd Downs	4-1	2 (33%)	7-14 (50%)
4th Downs	1-1	(100%)	0-0 (0%)
Total Net Ya	rds	374	353
Plays-Avg.		63-5.9	60-5.9
Rushing Yar	ds	92	130
Rush AttAv	/g.	22-4.2	22-5.9
Net Passing		282	223
AttCompI	nt.	40-24-1	36-21-0
Sacks By		1-8	2-11
Punts-Avg.		4-44.5	5.49.2
Penalties		7-66	13-173
Fumbles-Lo	st	0-0	0-0
Time of Pos	s.	29:49	30:11

RUSHING: Pit. - Bell 18-76; Conner 3-12; Roethlisberger 1-4. Cin. - Bernard 13-77; Mixon 7-34; Dalton 2-19

PASSING: Pit. - Roethlisberger 40-24-1, 290, 2 TD. Cin. - Dalton 36-21-0, 234, 2 TD.

RECEIVING: Pit. - Brown 8-101, TD; Bell 5-106, TD; Bryant 4-40; Smith-Schuster 4-17; James 1-13; Grimble 1-9; Rogers 1-4. Cin. -Green 7-77, 2 TD; LaFell 4-55; Kroft 2-30; Bernard 2-19; Boyd 2-15; Malone 2-9; Uzomah 1-21; Mixon 1-8.

### PITTSBURGH 39, BALTIMORE 38 DEC. 10, 2017 HEINZ FIELD (60,069)

PITTSBURGH – QB Ben Roethlisberger completed 44-of-66 passes for 506 yards, two touchdowns and no interceptions in the Steelers 39-38 divisional win over the Baltimore Ravens at Heinz Field, to clinch the AFC North crown.

Pittsburgh took an early 14-0 lead after back-to-back touchdowns by **RB Le'Veon Bell**. The Ravens responded with 14 points of their own, but a pair of field goals from **K Chris Boswell** allowed the Steelers to maintain a 20-14 lead going into halftime.

When play resumed, the Ravens pulled ahead with 17-straight points and held Pittsburgh to a field goal following a 15-play 80-yard drive.

The Steelers recovered in the fourth quarter when Roethlisberger found **FB Roosevelt Nix** in the end zone on a 1-yard touchdown pass - the first touchdown of Nix's career.

With the Baltimore leading by two, Ravens RB Javorius Allen extended the lead with a 9-yard touchdown run.

Late in the third quarter, the Steelers snapped back with an 11-yard touchdown run from Bell, his third scoring play of the night.

With just 0:42 left to play, a 46-yard field goal from Boswell pushed the Steelers past the Ravens and sealed a 39-38 victory. The kick was Boswell's fourth game-winner of 2017, within one minute of regulation.

### **GAME SUMMARY**

Raver STEE		(7-6) RS (11	-2) 0 7	14 13	17 6	7 19	38 39
TEAM	Q	TIME	PLAY			DRIVE	SCORE
PIT	1	6:59	Bell 20 yd. pass	from Roethlisbe	rger (Boswell k	tick) 8-59; 3:25	0-7
PIT	2	13:11	Bell 1 yd. run (B	oswell kick)		12-90; 6:10	0-14
BAL	2	9:07	Moore 30 yd. pa	ass from Flacco (	Tucker kick)	9-78; 4:04	7-14
PIT	2	4:14	Boswell 52 yd. F	ield Goal		9-54; 4:53	7-17
BAL	2	1:53	Collins 18 yd. ru	ın (Tucker kick)		5-85; 2:21	14-17
PIT	2	0:01	Boswell 43 yd. F	ield Goal		11-50; 1:52	14-20
BAL	3	10:06	Tucker 47 yd. F	ield Goal		6-46; 2:07	17-20
BAL	3	5:20	Allen 1 yd. run (	Tucker kick)		7-60; 3:06	24-20
BAL	3	2:43	Ricard 6 yd. pas	s from Flacco (T	ucker kick)	3-74; 1:13	31-20
PIT	4	12:16	Boswell 24 yd. F	ield Goal	,	15-80; 5:27	31-23
PIT	4	9:15	Nix 1 yd. pass fi	rom Roethlisberg	er (run failed)	5-67; 1:14	31-29
BAL	4	6:44	Allen 9 yd. run (	Tucker kick)	,	6-56; 2:31	38-29
PIT	4	3:29	Bell 11 yd. run (	Boswell kick)		8-68; 3:15	38-36
PIT	4	0:42	Boswell 46 yd. I	ield Goal		10-55; 1:43	38-39

## TEAM STATISTICS INDIVIDUAL STATISTICS

	Ra	avens	Steelers
1st Downs		26	31
3rd Downs	4-10	0 (40%)	12-18 (67%)
4th Downs	0	-0 (0%)	0-0 (0%)
<b>Total Net Yai</b>	rds	413	545
Plays-Avg.		62-6.7	85-6.4
<b>Rushing Yar</b>	ds	152	59
Rush AttAv	g.	26-5.8	16-3.7
<b>Net Passing</b>		261	486
AttCompI	nt.	35-30-1	66-44-0
Sacks By		3-20	1-8
Punts-Avg.		3-41.7	3-47.0
Penalties		5-35	6-101
Fumbles-Los	st	1-0	2-0
Time of Pos	s.	26:10	33:50

RUSHING: Bal. – Collins 18-120, TD; Allen 6-25, 2 TD; Woodhead 2-7. Pit. – Bell 13-48, 2 TD; Conner 2-6; Roethlisberger 1-5.

**PASSING:** Bal. – Flacco 35-20-1, 269, 2 TD. **Pit.** – Roethlisberger 66-44-0, 506, 2 TD.

**RECEIVING: Bal.** – Woodhead 4-29; Wallace 3-72; Moore 3-48, TD; Maclin 3-27; Collins 2-46; Allen 2-32; Campanaro 1-8; Ricard 1-6, TD; Boyle 1-1. **Pit.** – Brown 11-213. James 10-97; Bell 9-77, TD; Bryant 6-33; McDonald 4-52; Rogers 3-33; Nix 1-1, TD.



# GAME #14 NEW ENGLAND 27, PITTSBURGH 24 DEC. 17, 2017 HEINZ FIELD (68,574)

**PITTSBURGH** – The Steelers fell to the Patriots 27-24 at Heinz Field after a Pittsburgh touchdown was called back late in the fourth quarter.

New England scored the first points of the game on a 1-yard touchdown run by RB Rex Burkhead. In response, Pittsburgh scored 10-straight points to take the lead, but not before losing **WR Antonio Brown** to a calf injury.

The Patriots tied the game with a field goal, but the Steelers pulled ahead again with a 4-yard touchdown pass from **QB Ben Roethlisberger** to **WR Martavis Bryant**.

Trailing 10-17 to start the second half, the Patriots found the end zone on a 4-yard touchdown pass from QB Tom Brady to WR Brandin Cooks, but a missed extra point allowed Pittsburgh to maintain a one-point advantage.

**LB Vince Williams** picked off Brady on the following New England drive, giving the Steelers a short field, which allowed for a 3-yard touchdown run by **RB Le'Veon Bell**.

Pittsburgh held onto its 24-16 advantage until late in the fourth quarter when New England scored 11 points in the final four minutes, taking a 27-24 lead.

With just 0:56 left to play and one timeout remaining, Roethlisberger connected with **WR JuJu Smith-Schuster** for a 69-yard play that put Pittsburgh on the 10-yard line with 0:34 left to play.

With 0:09 remaining, Roethlisberger was picked off in the end zone by Patriots DB Duron Harmon to end the game.

#### **GAME SUMMARY**

Patrio	ts (	(11-3)		7	3	6	11	27
STEE	LEF	RS (11	-3)	7	10	7	0	24
TEAM	Q	TIME	PLAY				DRIVE	SCORE
NE	1	9:00	Burkhead 1	yd. run (	Gostkowski kie	ck)	6-77; 3;11	7-0
PIT	1	5:32	Rogers 18 yd	l. pass fro	m Roethlisberg	er (Boswell kick	8-69; 3:28	7-7
PIT	2	12:15	Boswell 51	yd. Field	Goal		9-43; 4;57	7-10
NE	2	9:04	Gostkowski	32 yd. Fi	ield Goal		9-61; 3:11	10-10
PIT	2	0:25	Bryant 4 yd.	pass from	m Roethlisberg	er (Boswell kicl	() 15-78; 8:39	10-17
NE	3	8:50	Cooks 4 yd.	pass fror	m Brady (kick f	ailed)	12-75; 8:39	16-17
PIT	3	1:33	Bell 3 yd. rur	n (Boswe	II kick)		5-22; 2:58	16-24
NE	4	3:56	Gostkowski 4	46 yd. Fie	eld Goal		9-44; 3:42	19-24
NE	4	0:56	Lewis 8 yd. r	un (Brad	y-Gronkowski	pass)	5-77; 1:10	27-24

## TEAM STATISTICS INDIVIDUAL STATISTICS

	Pa	triots	Steelers
1st Downs		21	21
3rd Downs	3-9	9 (33%)	10-16 (63%)
4th Downs	1-1	(100%)	0-0 (0%)
<b>Total Net Yar</b>	ds	360	413
Plays-Avg.		56-6.4	63-6.6
<b>Rushing Yard</b>	ds	283	270
Rush AttAv	g.	19-4.1	31-4.6
Net Passing		298	281
AttCompIr	ηt.	35-22-1	30-22-1
Sacks By		2-11	2-15
Punts-Avg.		2-48.0	4-42.8
Penalties		2-4	6-63
Fumbles-Los	st	0-0	1-0
Time of Poss	<b>3</b> .	24:53	35:07

**RUSHING:** NE – Lewis 13-67, TD; Burkhead 4-12, TD. **Pit.** – Bell 24-117, TD; Conner 3-13; Roethlisberger 3-10; Toussaint 1-3.

**PASSING: NE** – Brady 35-22-1, 298, TD. **Pit.** – Roethlisberger 30-22-1, 281, 2 TD.

RECEIVING: NE – Gronkowski 9-168; Cooks 4-60, TD; Amendola 2-23; White 2-8; Lewis 1-13; Allen 1-10; Britt 1-7; Burkhead 1-5; Dorsett 1-4. Pit. – Smith-Schuster 6-114; Bell 5-48; Bryant 4-59, TD; Brown 2-24; James 2-7; Rogers 1-18, TD; Grimble 1-8; Heyward-Bey 1-3.

# GAME #15 PITTSBURGH 34, HOUSTON 6 DEC. 25, 2017 NRG STADIUM (71,842)

**HOUSTON, Texas** – The Steelers held the Texans scoreless until the fourth quarter in their 34-6 victory over Houston at NRG Stadium.

Pittburgh scored on back-to-back drives to start the game, taking an early 10-0 lead over Houston.

At the beginning of the second quarter, the Texans utilized an eight-play, 80-yard drive to take the ball down to the Pittsburgh 1-yard line, but failed to capitalize as **CB Artie Burns** picked off Texans QB T.J. Yates in the end zone on fourth down.

The Steelers collected 10 more points off a 1-yard touchdown run by **FB Roosevelt Nix** and a field goal from **K Chris Boswell**, before going into halftime with a 20-0 lead.

In the second half, Pittsburgh continued to roll with a 10-yard touchdown run by **RB Le'Veon Bell**. The Texans finally got on the scoreboard with a three-yard touchdown pass from Yates to Houston WR DeAndre Hopkins early in the fourth quarter. The two-point conversion attempt failed

**QB Ben Roethlisberger** connected with **WR JuJu Smith-Schuster** for am 18-yard touchdown pass on the following drive, and Pittsburgh maintained a 34-6 lead as time expire.

The Steelers defense tallied seven sacks on the day, including 3.0 from **DB Mike Hilton** and 2.0 from **DE Cameron Heyward**.

### **GAME SUMMARY**

STEE	LE	RS (12	-3) 10 <sup>-</sup>	10	7	7	34
Texan	ıs (	4-11)	0	0	0	6	6
TEAM	Q	TIME	PLAY			DRIVE	SCORE
PIT	1	10:40	Boswell 34 yd. Field Goal			8-59; 4:20	3-0
PIT	1	6:59	Hunter 5 yd. pass from Ro	ethlisberg	er (Boswell kick	6-54; 2:04	10-0
PIT	2	4:14	Nix 1 yd. run (Boswell kick	:)		11-80; 6:07	17-0
PIT	2	0:53	Boswell 36 yd. Field Goal			6-10; 1:52	20-0
PIT	3	1:48	Bell 10 yd. run (Boswell ki	ck)		7-42; 3:55	27-0
HOU	4	12:30	Hopkins 3 yd pass from Ya	tes (pass	failed)	7-75; 4:18	27-6
PIT	4	9:26	Smith-Schuster 18 yd. pass from	n Roethlisb	erger (Boswell kick)	5-79; 3:04	34-6

## TEAM STATISTICS INDIVIDUAL STATISTICS

	Ste	elers	Texans
1st Downs		20	13
3rd Downs	7-1	2 (58%)	3-12 (25%)
4th Downs	0	-0 (0%)	0-1 (0%)
Total Net Ya	rds	330	227
Plays-Avg.		58-5.7	52-4.4
Rushing Yar	ds	104	176
Rush AttAv	/g.	28-3.7	28-6.3
Net Passing		226	51
AttCompI	nt.	30-20-0	17-8-1
Sacks By		7/42	0/0
Punts-Avg.		3-47.7	7-48.9
Penalties		4-24	7-80
Fumbles-Lo	st	0-0	3-1
Time of Pos	s.	30:56	29:04

**RUSHING: Pit.** – Bell 14-69, TD; Ridley 9-28; Bryant 1-8; Nix 1-1, TD; Jones 2-(-1); Roethlisberger 1-(-1). **Hou.** – Blue 16-108; Miller 10-55; Yates 1-11; Heinicke 1-2.

**PASSING: Pit.** – Roethlisberger 29-20-0, 226, 2 TD; Jones 1-0-0, 0. **Hou.** – Yates 16-7-1, 83, TD; Heinicke 1-1-0, 10

RECEIVING: Pit. – Smith-Schuster 6-75, TD; Bell 5-28; McDonald 4-52; Bryant 3-60; Rogers 1-6; Hunter 1-5, TD. Hou. – Hopkins 4-65, TD; Fuller 1-10; L. Miller 1-10; B. Miller 1-5; Malleck 1-3.



# GAME #16 PITTSBURGH 28, CLEVELAND 24 DEC. 31, 2017 HEINZ FIELD (50,704)

**PITTSBURGH** – The Steelers completed a 6-0 sweep of the AFC North and finished the season 13-3, their best regular-season record since 2004 (15-1), with a 28-24 win over the Cleveland Browns at Heinz Field.

Pittsburgh took an early lead in the game, with a 29-yard touchdown run on a reverse to **WR Darrius Heyward-Bey** on the team's opening drive.

The Steelers rolled to 14-0 when **QB Landry Jones** connected with rookie **WR JuJu Smith-Schuster** for a 20-yard touchdown reception.

Cleveland put itself on the scoreboard in the second quarter when Browns RB Duke Johnson Jr. found the end zone with a 2-yard touchdown run.

The Steelers responded with a touchdown run of their own on a 4-yard gain from **RB Stevan Ridley**.

In the second half, the Browns tied the game at 21 racking up 14-straight points.

Pittsburgh re-gained its lead on a 96-yard kickoff return by Smith-Schuster - the first by a Steeler since 2010.

Cleveland added a field goal, but wasn't able to overcome its deficit, as the Steelers seeling their 13th win of the season.

Smith-Schuster finished the game with 265 combined yards (143 receiving + 122 kickoff return) - second-most by a rookie in Steelers history.

The defense sacked Browns QB DeShone Kizer six times, bringing its total sacks on the season to 56 - the most in a single season in franchise history.

#### **GAME SUMMARY**

11

10

24

DIOWI	15 (	0-10)		U	17	10	U	44
STEE	LEF	RS (13	-3)	7	14	7	0	28
TEAM	Q	TIME	PLAY				DRIVE	SCORE
PIT	1	10:43	Heyward-Bey	/ 29yd. run (	Boswell kick)		8-72; 4:17	7-0
PIT	2	13:26	Smith-Schuster	18 yd. pass fro	m Roethlisberge	(Boswell kick)	3-28; 1:21	14-0
CLE	2	11:46	Johnson Jr. 2	yd. run (Go	onzalez kick)		5-74; 1:40	14-7
PIT	2	7:59	Ridley 4 yd. r	un (Boswell	kick)		8-75; 3:47	21-7
CLE	2	7:13	Higgins 56 ye	d. pass from	Kizer (Gonza	alez kick)	2-60; 0:46	21-14
CLE	3	10:54	Higgins 5 yd.	pass from I	Kizer (Gonzal	ez kick)	7-68; 4:06	21-21
PIT	3	10:42	Smith-Schus	ter 96 yd. ki	ck off return (	Boswell kick)	0-0; 0:12	28-21
CLE	3	2:04	Gonzalez 51	. yd field goa	al `		16-55; 8:38	28-24

## TEAM STATISTICS INDIVIDUAL STATISTICS

	Br	owns	Steelers
1st Downs		17	20
3rd Downs	7-1	5 (47%)	3-10 (30%)
4th Downs	C	)-1 (0%)	0-2 (0%)
<b>Total Net Yar</b>	ds	374	348
Plays-Avg.		63-5.9	58-6.0
Rushing Yar	ds	102	124
Rush AttAv	g.	27-3.8	28-4.4
<b>Net Passing</b>		272	224
AttComplı	nt.	30-16-1	27-23-1
Sacks By		6/42	3/15
Punts-Avg.		5-41.0	4-36.0
Penalties		9-77	3-15
Fumbles-Los	st	1-1	1-1
Time of Poss	<b>S</b> .	30:55	29:05

Browne (0-16)

**RUSHING: Pit.** – Ridley 17-80, TD; Heyward-Bey 1-29, TD; Toussaint 5-22; Nix 2-(-1); Jones 3-(-6).**Cle.** – Kizer 6-61; Crowell 15-21; Johnson Jr 6-20

**PASSING: Pit.** – Jones 27-23-1, 239, TD; **Cle.** – Kizer 30-16-1, 314, 2 TD

RECEIVING: Pit. – Smith-Schuster 9-143, TD; Bryant 6-65; Toussaint 2-9; James 2-9; McDonald 1-5; Nix 1-5; Grimble 1-2; Rogers 1-1. Cle. – Johnson Jr. 6-75; Gordon 4-115; Higgins 3-68, 2 TD; Njoku 2-38; Coleman 1-18.

## **AFC DIVISIONAL PLAYOFF**



JACKSONVILLE 45, PITTSBURGH 42
JAN. 14, 2018
HEINZ FIELD (64,524)

**PITTSBURGH** – The Steelers were unable to overcome a 21-point deficit in their 45-42 AFC Divisional Playoff loss to the Jacksonville Jaguars at Heinz Field.

Three straight rushing touchdowns gave Jacksonville a 21-0 lead early in the second quarter.

Pittsburgh rallied with a 23-yard touchdown pass from **QB Ben Roethlisberger** to **WR Antonio Brown**, but a Steelers' fumble recovered by Jacksonville and returned for a touchdown on the following Pittsburgh drive allowed the Jaguars to maintain their 21-point lead.

The Steelers responded with 14 straight points off of Roethlisberger touchdown passes, first to **WR Martavis Bryant**, then to **RB Le'Veon Bell**.

Each team added seven more points early in the fourth quarter, Jacksonville with a touchdown run from RB Leonard Fournette and Pittsburgh with a second touchdown reception from Brown.

With less than five minutes remaining, Jaguars QB Blake Bortles connected with FB Tommy Bohanon on a 14-yard touchdown pass. The Steelers cut their deficit back to seven with an 8-yard touchdown run by Bell.

With just 1:45 remaining, Jacksonville K Josh Lambo converted a 45-yard field goal that increased the score to 45-35.

Roethlisberger recorded his fifth touchdown pass of the day, finding **WR JuJu Smith-Schuster** in the end zone for a 4-yard score, but the Steelers came up short as time expired.

### **GAME SUMMARY**

Jagua	ars		14	14	0	17	45
STEE	LE	RS	0	14	7	21	42
TEAM	Q	TIME	PLAY			DRIVE	SCORE
JAX	1	10:40	Fournette 1 yd. run (Lamb	o kick)		8-66; 4:20	7-0
JAX	1	5:26	Fournette 18 yd. run (Lam	bo kick)		1-18; 0:05	14-0
JAX	2	11:31	Yeldon 4 yd. run (Lambo k	(ick)		11-75; 4:36	21-0
PIT	2	8:20	Brown 23 yd. pass from Ro	ethlisberge	er (Boswell kick	k) 6-64; 3:11	21-7
JAX	2	2:20	Smith 50 yd. fumble return	ı (Lambo k	ick)		28-7
PIT	2	0:25	Bryant 36 yd. pass from Ro	ethlisberge	er (Boswell kic	k) 7-51; 1:55	28-14
PIT	3	9:09	Bell 19 yd. pass from Roe	thlisberger	(Boswell kick	() 10-77; 5:51	28-21
JAX	4	10:34	Fournette 3 yd. run (Lamb	o kick)		5-61; 2:10	35-21
PIT	4	9:05	Brown 43 yd. pass from Ro	ethlisberge	er (Boswell kick	k) 5-75; 1:29	35-28
JAX	4	4:19	Bohanon 14 yd. pass from	n Bortles (L	ambo kick)	8-75; 4:46	42-28
PIT	4	2:18	Bell 8 yd. run (Boswell kic	k)		12-75; 2:01	42-35
JAX	4	1:45	Lambo 45 yd. Field Goal			4-9; 0:33	45-35
PIT	4	0:01	Smith-Schuster 4 yd. pass from	n Roethlisber	ger (Boswell kid	k) 10-75; 1:44	45-42

## TEAM STATISTICS INDIVIDUAL STATISTICS

	Jaguars	Steelers
1st Downs	22	28
3rd Downs	8-14 (57%)	7-16 (44%
4th Downs	1-1 (100%)	4-6 (67%
<b>Total Net Yar</b>	<b>ds</b> 378	545
Plays-Avg.	61-6.2	78-7.0
<b>Rushing Yard</b>	<b>ds</b> 164	83
Rush AttAv	<b>g.</b> 35-4.7	18-4.6
<b>Net Passing</b>	212	462
AttCompIr	nt. 26-14-0	58-37-
Sacks By	2/7	0/0
Punts-Avg.	4-32.8	2-39.5
Penalties	3-40	4-25
Fumbles-Los	st 1-0	1-1
Time of Poss	28:50	31:10

**RUSHING: Jax.** – Fournette 25-109, 3 TD; Bortles 5-35; Yeldon 5-20, TD. **Pit.** – Bell 16-67, TD; Roethlisberger 2-16.

**PASSING:** Jax. – Bortles 24-14-0, 214, TD. **Pit.** – Roethlisberger 58-37-1, 469, 5 TD.

RECEIVING: Jax. – Yeldon 3-57; Lee 3-28; Fournette 2-10; Cole 1-45; Koyack 1-21; O'Shaughnessy 1-19; Bohanon 1-14, TD; Hurns 1-12; Westbrook 1-8. Pit. – McDonald 10-112; Bell 9-88, TD; Brown 7-132, 2 TD; Smith-Schuster 3-5, TD; Bryant 2-78, TD; James 1-12.



## **Steelers 2017 Attendance**

## **Steelers Home Attendance**

The Steelers drew 499,768 fans to their eight home games during the 2017 season, averaging 62,471 per home game. Since Heinz Field opened in 2001, the Steelers have averaged at least 62,000 fans per game each season.

Pittsburgh had a season-high 68,574 fans in Week 15 versus New England.

The Steelers have sold out 358 straight regular-season games at home, dating back to Nov. 5, 1972 versus Cincinnati.

Below are the Steelers' all-time home attendance figures since 1970:

Voor	Games	Total Attendance	Δνα
1070	7	318,698	45 528
1072	7	340,549	49,259
1072		340,349 377,351	47 160
1973	0	325,457	46 404
		325,457	
1975			47 224
1970			40,465
1977		337,156	48,165
1978	8	380,258	47,532
1979	8	391,931	48,991
1980	8	424,106	53,013
1981	8	420,964	52,621
1982*	4	208,890	52,223
1983	8	462,587	57,823
1984	8	447,288	55,911
		436,069	
1986	8	414,937	51,867
		353,402	
		396,044	
		383,494	
		434,769	
1991	8	406,935	50,867
1992	8	427,782	53,410
1993	8	440,927	55,116
1994	8	461,272	57,659
		455,913	
		466,944	
		462,532	
1998	8	464,619	58.077
1999	8	416,618	52.077
2000	8	440,428	55,053
2001***	8	499,191	62 399
2002	8	490,274	61 284
2002	8	477,584	59 698
2004	8	507,385	63 423
2004	Ω	507,383	63 /20
2005	Ω	499,461	62 /33
		499,401	
		503,125	
2000		503,123	62.450
		507,662+	
		504,279	
		489,135	
		458,489	
		497,811	
		517,854	
		514,503	
2017	8	499,768	62,471

- \* Played four home games due to players' strike.
- \*\* Played seven home games due to players' strike.
- \*\*\* Inaugural season at Heinz Field.
- + Team Record

## **Breakdown Of 2017 Attendance**

The Steelers drew an average of 62,471 fans to each home game in 2017. It marked the 24<sup>th</sup> time in the last 25 seasons and the 18<sup>th</sup> consecutive season that the Steelers have averaged more than 55,000 fans at each home game.

The Steelers continued to be one of the most popular road teams in 2017. Pittsburgh drew 535,723 fans on the road, an average of 66,965 fans per game.

### Steelers 2017 Regular-Season Attendance Numbers

	<u>Home</u>	<u>Road</u>
1.	Minnesota (65,971)	Cleveland (67,431)
2.	Jacksonville (66,237)	Chicago (61,172)
3.	Cincinnati (65,363)	Baltimore (71,126)
4.	Tennessee (60,703)	Kansas City (76,994)
5.	Green Bay (62,147)	Detroit (64,983)
6.	Baltimore (60,069)	Indianapolis (66,146)
7.	New England (68,574)	Cincinnati (56,029)
8.	Cleveland (50,704)	Houston (71,842)

### Top 10 Home Crowds In Steelers History

The Steelers set the single-game home attendance record (68,574) this season against the England Patriots in Week 15.

The Steelers overall attendance record at Three Rivers Stadium was 61,545 during the 1994 AFC Championship Game (Jan. 15, 1995) versus the San Diego Chargers. Pittsburgh's top regular-season attendance figure at Three Rivers was 60,808 on Dec. 18, 1994, versus the Cleveland Browns.

<u>Date</u>	<u>Opponent</u>	<u>Attendance</u>
1. Dec. 17, 2017	New England	68,574
2. Nov. 13, 2016	Dallas	67,737
3. Dec. 20, 2015	Denver	67,234
4. Jan. 23, 2011	N.Y. Jets*	66,662
5. Sept. 20, 2015	San Francisco	66,472
6. Oct. 9, 2016	N.Y. Jets	66,385
7. Dec. 25, 2016	Baltimore	66,276
8. Oct. 8, 2017	Jacksonville	66,237
9. Oct. 23, 2016	New England	66,009
10. Sept. 17, 2017	Minnesota	64,971
* Playoff Game		

\* Division Champion # Wild Card

	AFC CENTRAL DIVISION  1980  Wk CIN CLE* HOU# PIT			ON		mes Can	•	-	•	15	7-8	4-11	3-12	8-7	
			4000				mes Can	•	•	,	16	8-8	5-11	3-13	9-7
1	۸/ <i>ا</i>	CINI		H∩I I#	DIT		mes Can mes Can						1985		
1		0-1	0-1	0-1	1-0	10	2-1	2-1	1-2	3-0	Wk	CIN	CLE*	HOU	PIT
2		0-1	0-1	1-1	2-0	11	3-1	2-2	1-3	3-1	1	0-1	0-1	1-0	1-0
3		1-2	1-2	2-1	2-1	12	4-1	2-3	1-4	4-1	2	0-2	1-1	1-1	1-1
4		1-3	2-2	3-1	3-1	13	5-1	2-4	1-5	4-2	3	0-2	1-2	1-2	2-1
5		1-4	2-3	3-2	4-1	14	5-2	3-4	1-6	4-3	4	1-3	2-2	1-3	2-2
6		2-4	3-3	3-3	4-2	15	6-2	4-4	1-7	5-3	5	1-4	3-2	1-4	2-3
7		3-4	4-3	4-3	4-3	16	7-2	4-5	1-8	6-3	6	2-4	4-2	1-5	2-4
8		3-5	5-3	5-3	4-4	10	1 2	7 0	10	0 0	7	2-5	4-3	2-5	3-4
ç		3-6	6-3	6-3	5-4			1983			8	3-5	4-4	3-5	3-5
	0	3-7	7-3	7-3	6-4	Wk	CIN	CLE	HOU	PIT*	9	4-5	4-5	4-5	4-5
	1	3-8	7-4	8-4	7-4	1	0-1	0-1	0-1	0-1	10	5-5	4-6	4-6	5-5
	2	3-9	8-4	8-4	7-5	2	0-2	1-1	0-2	1-1	11	5-6	5-6	4-7	6-5
	3	4-9	9-4	8-5	8-5	3	0-3	2-1	0-3	2-1	12	5-7	6-6	5-7	6-6
	4	5-9	10-4	9-5	8-6	4	1-3	3-1	0-4	2-2	13	6-7	7-6	5-8	6-7
	5	6-9	10-5	10-5	9-6	5	1-4	3-2	0-5	3-2	14	7-7	7-7	5-9	6-8
	6	6-10	11-5	11-5	9-7	6	1-5	4-2	0-6	4-2	15	7-8	8-7	5-10	7-8
		0 .0	0	0	•	7	1-6	4-3	0-7	5-2	16	7-9	8-8	5-11	7-9
			1981			8	2-6	4-4	0-8	6-2		. •			. •
V	٧k	CIN*	CLE	HOU	PIT	9	3-6	5-4	0-9	7-2			1986		
1		1-0	0-1	1-0	0-1	10	4-6	5-5	0-10	8-2	Wk	CIN	CLE*	HOU	PIT
2		2-0	0-2	2-0	0-2	11	4-7	6-5	1-10	9-2	1	0-1	0-1	1-0	0-1
3		2-1	1-2	2-1	1-2	12	5-7	7-5	1-11	9-3	2	1-1	1-1	1-1	0-2
4		3-1	2-2	2-2	2-2	13	5-8	8-5	1-12	9-4	3	2-1	1-2	1-2	0-3
5		3-2	2-3	3-2	3-2	14	6-8	8-6	1-13	9-5	4	2-2	2-2	1-3	1-3
6		4-2	2-4	4-2	4-2	15	7-8	8-7	2-13	10-5	5	3-2	3-2	1-4	1-4
7	7	5-2	3-4	4-3	4-3	16	7-9	9-7	2-14	10-6	6	4-2	4-2	1-5	1-5
8	}	5-3	4-4	4-4	5-3						7	5-2	4-3	1-6	1-6
ç	)	6-3	4-5	4-5	5-4			1984			8	5-3	5-3	1-7	2-6
1	0	7-3	4-6	5-5	5-5	Wk	CIN	CLE	HOU#	PIT*	9	6-3	6-3	1-8	3-6
1	1	8-3	5-6	5-6	6-5	1	0-1	0-1	0-1	0-1	10	6-4	7-3	2-4	3-7
1	2	9-3	5-7	5-7	7-5	2	0-2	0-2	0-2	1-1	11	7-4	7-4	2-9	4-7
1	3	10-3	5-8	5-8	8-5	3	0-3	0-3	0-3	2-1	12	8-4	8-4	3-9	4-8
1	4	10-4	5-6	6-8	8-6	4	0-4	1-3	0-4	2-2	13	8-5	9-4	3-10	4-9
1	5	11-4	5-10	6-9	8-7	5	0-5	1-4	0-5	3-2	14	9-5	10-4	3-11	5-9
1	6	12-4	5-11	7-9	8-8	6	1-5	1-5	0-6	3-3	15	9-5	11-4	4-11	6-9
						7	1-6	1-6	0-7	4-3	16	10-6	12-4	5-11	6-10
			1982			8	2-6	1-7	0-8	4-4					
V	٧k	CIN+	CLE+	HOU	PIT+	9	3-6	1-8	0-9	5-4			1987		
1		1-0	1-0	0-1	1-0	10	3-7	2-8	0-10	6-4	Wk	CIN	CLE*	HOU#	PIT
2		1-1	1-1	1-1	2-0	11	4-7	2-9	1-10	6-5	1	1-0	0-1	1-0	1-0
			celed (NF	-	•	12	4-8	3-9	2-10	6-6	2	1-1	1-1	1-1	1-1
			celed (NF	•	,	13	5-8	4-9	2-11	7-6		me Cano	•	•	
5	Gai	mes Can	celed (NF	L Player	Strike)	14	6-8	4-10	3-11	7-7	4	1-2	2-1	2-1	2-1

* Div	/isioi	n Chan	npion	# Wild	d Card										
	5	2-2	2-2	3-1	2-2	14	7-7	7-6-1	9-5	7-7	4	2-2	1-3	3-1	3-1
	6	2-3	3-2	3-2	3-2	15	8-7	8-6-1	9-6	8-7	5	2-3	2-3	4-1	3-2
	7	2-4	4-2	4-2	4-2	16	8-8	9-6-1	9-7	9-7	6	2-4	3-3	4-2	4-2
	8	2-5	4-3	5-2	4-3						7	2-5	4-3	5-2	5-2
	9	2-6	5-3	5-3	5-3			1990			8	3-5	4-4	5-3	6-2
	10	3-6	6-3	6-3	5-4	Wk	CIN*	CLE	HOU#	PIT	9	4-5	5-4	5-4	6-3
	11	3-7	7-3	6-4	6-4	1	1-0	1-0	0-1	0-1	10	4-6	5-5	6-4	7-3
	12	3-8	7-4	6-5	6-5	2	2-0	1-1	0-2	1-1	11	4-7	5-6	6-5	8-3
	13	4-8	7-5	7-5	7-5	3	3-0	1-2	1-2	1-2	12	4-8	6-6	7-5	9-3
	14	4-9	8-5	7-6	8-5	4	3-1	1-3	2-2	1-3	13	4-9	7-6	8-5	10-3
	15	4-10	9-5	8-6	8-6	5	4-1	2-3	2-3	2-3	14	4-10	7-7	8-6	10-4
	16	4-11	10-5	9-6	8-7	6 7	4-2 5-2	2-4	3-3	3-3	15 16	5-10 5-11	7-8	9-6	10-5
			1988			8	5-2 5-3	2-5 2-6	4-3 4-4	3-4 4-4	16	5-11	7-9	10-6	11-5
	Wk	CIN*	CLE#	HOU#	PIT	9	5-4	2-7	4-5	5-4			1993		
	1	1-0	1-0	1-0	1-0	10	6-4	2-8	5-5	5-5	Wk	CIN	CLE	HOU*	PIT#
	2	2-0	1-1	2-0	1-1	11	6-5	2-9	6-5	6-5	1	0-1	1-0	0-1	0-1
	3	3-0	2-1	2-1	1-2	12	7-5	2-10	6-6	6-6	2	0-2	2-0	1-1	0-2
	4	4-0	2-2	3-1	1-3	13	7-6	2-11	7-6	7-6	3	0-3	3-0	1-2	1-2
	5	5-0	3-2	3-2	1-4	14	7-7	3-11	8-6	8-6	4	0-4	3-1	1-3	2-2
	6	6-0	3-3	4-2	1-5	15	8-7	3-12	8-7	9-6	5	0-5	3-2	1-4	3-2
	7	6-1	4-3	5-2	1-6	16	9-7	3-13	9-7	9-7	6	0-6	4-2	2-4	4-2
	8	7-1	5-3	5-3	2-6						7	0-7	5-2	3-4	4-3
	9	7-2	6-3	6-3	2-7	147	011.1	1991		DIT	8	0-8	5-3	4-4	5-3
	10	8-2	6-4	7-3	2-8	Wk	CIN	CLE	HOU*	PIT	9	0-9	5-4	5-4	6-3
	11 12	8-3 9-3	6-5 7-5	7-4	2-9 2-10	1	0-1 0-2	0-1 1-1	1-0 2-0	1-0 1-1	10 11	0-10 1-10	5-5	6-4 7-4	6-4 6-5
	13	9-3 10-3	7-5 8-5	8-4 9-4	3-10	2 3	0-2	2-1	3-0	2-1	12	1-10	5-6 6-6	7- <del>4</del> 8-4	0-3 7-5
	14	11-3	9-5	9-5	4-10	4	0-3	2-1	3-1	2-1	13	1-12	6-7	9-4	8-5
	15	11-4	9-6	10-5	4-11	5	0-5	2-3	4-1	3-2	14	2-12	6-8	10-4	8-6
	16	12-4	10-6	10-6	5-11	6	0-6	2-4	5-1	3-3	15	3-12	7-8	11-4	8-7
						7	0-7	3-4	6-1	3-4	16	3-13	7-9	12-4	9-7
			1989			8	8-0	4-4	7-1	3-5					
	Wk	CIN	CLE*	HOU#	PIT#	9	1-8	4-5	7-2	3-6			1994		
	1	0-1	1-0	0-1	0-1	10	1-9	4-6	8-2	4-6	Wk	CIN	CLE#	HOU	PIT*
	2	1-1	2-0	1-1	0-2	11	1-10	4-7	9-2	4-7	1	0-1	1-0	0-1	0-1
	3	2-1	2-1	1-1	0-2	12	1-11	5-7	9-3	5-7	2	0-2	1-1	0-2	1-1
	4	3-1	3-1 3-2	2-2 2-3	2-2 2-3	13	2-11 2-12	6-7 6-8	9-4 10-4	5-8 5-9	3 4	0-3 0-4	2-1 3-1	0-3 1-3	2-1
	5 6	4-1 4-2	3-3	3-3	2-3 3-3	14 15	2-12	6-9	10 <del>-4</del> 11-4	5-9 6-9	5	0-4	3-1 4-1	1-3 1-4	2-2 3-2
	7	4-2 4-3	4-3	4-3	3-4	16	3-13	6-10	11-5	7-9	6	0-5	5-1	1-4	3-2 4-2
	8	5-3	5-3	4-4	4-4	10	0 10	0 10	110	7 3	7	0-7	6-1	1-6	5-2
	9	5-4	6-3	5-4	4-5			1992			8	0-8	6-2	1-7	5-3
	10	5-5	7-3	6-4	4-6	Wk	CIN	CLE	HOU#	PIT*	9	1-8	7-2	1-8	6-3
	11	6-5	7-3-1	7-4	5-6	1	1-0	0-1	0-1	1-0	10	2-8	8-2	1-9	7-3
	12	6-6	7-4-1	7-5	6-6	2	2-0	0-2	1-1	2-0	11	2-9	8-3	1-10	8-3
	13	7-6	7-5-1	8-5	6-7	3	2-1	1-2	2-1	3-0	12	2-10	9-3	1-11	9-3

* <i>C</i>	Divisi	on C	ham	pion	# Wilc	l Card														
	13	2-	11	9-4	1-12	10-3	3	1-2	2-1	3-0	1	-2	1-2	12	2-10	2-10	4-7	10-1	9-2	5-6
	14				1-13	11-3	4	1-3	3-1	3-1		-3	2-2	13		2-11	5-7	11-1	9-3	5-7
	15	2-	13	10-5	1-14	12-3	5	1-4	3-2	4-1	1	-4	3-2	14	4-10	2-12	6-7	12-1	10-3	5-8
	16	3-	13	11-5	2-14	12-4	6	1-5	3-3	5-1	2	2-4	4-2	15	Bye	2-13	7-7	13-1	11-3	5-9
							7	1-6	3-4	5-2	3	3-4	5-2	16	4-11	2-14	8-7	13-2	12-3	6-9
				1995			8	1-7	4-4	5-3	4	<b> -4</b>	6-2	17	4-12	Bye	8-8	14-2	13-3	6-10
	Wk	CIN	CLE	HOU#	JAX	PIT*	9	2-7	4-5	6-3		l-5	6-3							
	1	1-0	0-1	1-0	0-1	1-0	10	3-7	4-6	7-3		5-5	7-3				2000			
	2	2-0	1-1	1-1	0-2	2-0	11	3-8		8-3		5-6	8-3	Wk			BAL#			PIT
	3	2-1	1-2	1-2	0-3	2-1	12	4-8		8-4		6-6	8-4	1	Bye	0-1	1-0	1-0	0-1	0-1
	4	2-2	2-2	2-2	0-4	2-2	13	4-9		9-4		'-6	9-4	2	0-1	1-1	2-0	1-1	1-1	Bye
	5	2-3	2-3	2-3	1-4	3-2	14	5-9		9-5		'-7	10-4	3	0-2	2-1	2-1	2-1	Bye	0-2
	6	2-4	2-4	2-4	2-4	3-3	15	6-9		10-5		7-8	11-4	4	0-3	2-2	3-1	2-2	2-1	0-3
	7	3-4	2-5	2-5	2-5	3-4	16	7-9	6-9-1	11-5	) 6	8-8	11-5	5	0-4	2-3	4-1	2-3	3-1	1-3
	8 9	3-5 3-6	3-5 4-5	3-5 4-5	3-5 3-6	4-4 5-4				199	0			6 7	0-5 0-6	2-4 2-5	5-1 5-2	2-4 2-5	4-1 5-1	2-3 3-3
	9 10	3-0 4-6	4-5 4-6	4-5 4-6	3-0 3-7	5-4 6-4	Wk	CIN	BAL	JAX		ΈN	PIT	8	0-6 1-6	2-5 2-6	5-2 5-3	2-5 2-6	5-1 6-1	3-3 4-3
	11	4-0 4-7	4-0 4-7	4-0 4-7	3- <i>1</i>	7-4	1	0-1	0-1	1-0		LIN  -0	1-0	9	2-6	2-7	5-4	3-6	7-1	5-3
	12	<del>4</del> -7 5-7	5-7	5-7	3-9	8-4	2	1-1	1-1	2-0		-0  -1	2-0	10	2-7	2-8	6-4	Bye	8-1	5-4
	13	5-8	5-8	5-8	3-10	9-4	3	1-2	1-2	3-0		-2	2-1	11	2-8	3-8	7-4	3-7	8-2	5-5
	14	6-8	5-9	5-9	3-11	10-4	4	1-3	2-2	4-0		-3	3-1	12	2-9	3-9	8-4	4-7	9-2	5-6
	15	6-9	6-9	6-9	3-12	11-4	5	2-3	2-3	5-0		2-3	3-2	13		3-10	9-4	5-7	9-3	6-6
	16	7-9	7-9	7-9	4-12	11-5	6	2-4	2-4	5-1		3-3	4-2	14	3-10		Bye		10-3	7-6
							7	2-5	2-5	5-2		3-4	5-2	15		3-12	10-4		11-3	7-7
				1996			8	2-6	2-6	6-2		<b> -4</b>	5-3	16	4-11	3-13	11-4		12-3	8-7
	Wk	CIN	BAL	HOU	JAX#	PIT*	9	2-7	3-6	7-2	5	5-4	6-3	17	4-12	Bye	12-4	7-9	13-3	9-7
	1	0-1	1-0	0-1	1-0	0-1	10	2-8	3-7	8-2	6	6-4	6-4			-				
	2	0-2	1-1	1-1	1-1	1-1	11	2-9	4-7	8-3		5-5	7-4				2001			
	3	1-2	1-2	2-1	1-2	2-1	12	2-10		9-3		6-6	7-5			CLE			TEN	РП*
	4	1-3	2-2	2-2	1-3	3-1	13	2-11		10-3		'-6	7-6	1	1-0	0-1	1-0	1-0	0-1	0-1
	5	1-4	2-3	3-2	2-3	4-1	14	2-12		10-4		3-6	7-7	2	2-0	1-1	1-1	2-0	0-2	Bye
	6	1-5	2-4	4-2	2-4	5-1	15		5-10			3-7	7-8	3	2-1	2-1	2-1	2-1	Bye	1-1
	7	1-6	2-5	5-2	3-4	5-2	16	3-13	6-10	11-5	) 8	8-8	7-9	4	2-2	3-1	3-1	2-2	0-3	2-1
	8	2-6	3-5	5-3	3-5	6-2				400	^			5	3-2	3-2	3-2	Bye	1-3	3-1
	9	3-6 4-6	3-6	5-4 6-4	3-6	7-2	۱۸/۱۰	CINI	CI E	<b>199</b> 9		* TC	N# DIT	6	3-3	4-2 Dvo	3-3	2-3	2-3 2-4	4-1 5-1
	10 11	4-0 4-7	3-7 3-8	6-4 6-5	4-6 4-7	7-3 8-3	vvk 1	CIN 0-1	0-1	BAL 0-1	1-0	1-(	:N# PIT ) 1-0		4-3 Bye	Bye	4-3 5-3	2-4 2-5	2- <del>4</del> 3-4	5-1 5-2
	12	5-7	3-9	6-6	5-7	9-3			0-1	0-1	2-0	2-0		9	•	4-4	6-3	3-5	3-5	6-2
	13	5-8	4-9	7-6	6-7	9-4	3		0-3	1-2	2-1	3-0		10	4-5	5-4	6-4	3-6	4-5	7-2
	14	6-8	4-10	7-7	7-7	10-4	4		0-4	2-2	3-1	3-1		11	4-6	6-4	7-4	3-7	4-6	8-2
	15	7-8	4-11	7-8	8-7	10-5	5		0-5	2-3	4-1	4-1		12	4-7	6-5	8-4	3-8	5-6	9-2
	16	8-8	4-12		9-7	10-6	6		0-6	Bye	5-1	By			4-8	6-6	Bye	4-8	5-7	10-2
							7		0-7	2-4	Bye	5-1		14		6-7	-	5-8	6-7	11-2
				1997			8		1-7	2-5	6-1	6-1		15	4-10		9-5	6-8	7-7	12-2
	Wk	CIN	BAL	JAX#	TEN	PIT*	9		1-8	3-5	7-1	6-2	•	16	5-10		9-6	6-9	7-8	12-3
	1	1-0	0-1	1-0	1-0	0-1	10	1-9	2-8	3-6	8-1	7-2	2 5-4	17	6-10	7-9	10-6	6-10	7-9	13-3
	2	1-1	1-1	2-0	1-1	1-1	11	1-10	2-9	4-6	9-1	8-2	2 5-5							

n Chai	mpion	# VVII	u Caru										
AEC NO	ORTH I	DIVISIO	N	4	2-2	1-3	2-2	3-1	11	8-2	5-5	3-7	4-6
•	J. (												4-7
	2002	)				•							5-7
DAI			DIT*		•								
													6-7
							•						7-7
													7-8
									1/	13-3	8-8	4-12	8-8
													PIT*
	•	3-4											1-0
		4-4				6-8							2-0
3-5	1-7	4-5	5-3	16	8-7	7-8	3-12	14-1	3	2-1	1-2	1-2	3-0
4-5	1-8	Bye	5-3-1	17	9-7	8-8	4-12	15-1	4	2-2	1-3	2-2	3-1
4-6	1-9	5-5	5-4-1						5	3-2	Bye	2-3	4-1
5-6	1-10	6-5	6-4-1			2005	i		6	4-2	1-4	3-3	Bye
6-6	1-11	6-6	7-4-1	Wk	BAL	CIN*	CLE	PIT#	7	4-3	2-4	Bye	4-2
6-7	1-12	7-6	7-5-1	1	0-1	1-0	0-1	1-0	8	Bye	2-5	4-3	5-2
7-7	1-13		8-5-1	2	0-2	2-0	1-1	2-0	9	-	2-6	5-3	6-2
7-8		8-7			Bve	3-0			10				7-2
													7-3
							-	-					8-3
	2003	}											9-3
BAI *			PIT										9-4
													9-5
													10-5
													10-6
									.,	0 11	7 3	10 0	10 0
											2008		
									۱۸/৮	DAI#		CLE	PIT*
	,												1-0
			•										2-0
										•			2-0 2-1
		•											
				17	0-10	11-5	0-10	11-5					3-1
						2006						•	4-1
				14/1	D 4 1 *			DIT					Bye
													5-1
													5-2
													6-2
													6-3
10-6	8-8	5-11	6-10					•					7-3
						Bye							8-3
							Bye						9-3
BAL	CIN	CLE	PIT*	7	Bye	4-2	1-5	2-4	14	9-4		4-9	10-3
0-1	0-1	1-0	1-0	8	5-2	4-3	2-5	2-5	15	9-5	2-11-1	4-10	11-3
1-1	1-1	1-1	1-1	9	6-2	4-4	2-6	2-6	16	10-5	3-11-1	4-11	11-4
2-1	1-2	1-2	2-1	10	7-2	4-5	3-6	3-6	17	11-5	4-11-1	4-12	12-4
	BAL 0-2 Bye 1-2 2-3 3-4 5-5 6-6 6-7 7-8 7-9 BAL* 0-1 2-2 Bye 3-3 4-3 5-4 5-5 6-5 7-5 8-6 9-6 10-6 BAL 0-1	BAL CIN 0-1 0-1 0-2 0-2 Bye 0-3 1-2 0-4 2-2 0-5 2-3 0-6 3-3 Bye 3-4 0-7 3-5 1-7 4-5 1-8 4-6 1-9 5-6 1-10 6-6 1-11 6-7 1-12 7-7 1-13 7-8 2-13 7-9 2-14  2003  BAL* CIN 0-1 0-1 1-1 0-2 2-1 0-3 2-2 1-3 Bye 1-4 3-2 Bye 3-3 2-4 4-3 3-4 5-3 3-5 5-4 4-5 5-5 5-5 6-5 7-5 7-5 8-5 7-6 8-6 8-6 9-6 8-7 10-6 8-8  2004  BAL CIN 0-1 0-1 1-1 1-1	## AFC NORTH DIVISION   ## 2002  BAL CIN CLE# 0-1 0-1 0-1 0-1 0-2 0-2 1-1   Bye 0-3 2-1 1-2 0-4 2-2 2-2 0-5 2-3 2-3 0-6 2-4 3-3 Bye 3-4 3-4 0-7 4-4 3-5 1-7 4-5 4-5 1-8 Bye 4-6 1-9 5-5 5-6 1-10 6-5 6-6 1-11 6-6 6-7 1-12 7-6 7-7 1-13 7-7 7-8 2-13 8-7 7-9 2-14 9-7    ## 2003  BAL* CIN CLE 0-1 0-1 0-1 1-1 0-2 0-2 2-1 0-3 1-2 2-2 1-3 1-3 Bye 1-4 2-3 3-2 Bye 3-3 3-3 2-4 3-4 4-3 3-4 3-5 5-3 3-5 Bye 5-4 4-5 3-6 6-5 6-5 4-7 7-5 7-5 4-8 8-5 7-6 4-9 8-6 8-6 4-10 9-6 8-7 4-11 10-6 8-8 5-11    ## 2004  BAL CIN CLE 0-1 0-1 0-1 0-1 0-1 0-1 0-1 0-1 0-1 0-1	BAL CIN CLE# PIT* 0-1 0-1 0-1 0-1 0-2 Bye 0-3 2-1 Bye 1-2 0-4 2-2 1-2 2-2 0-5 2-3 1-3 2-3 0-6 2-4 2-3 3-3 Bye 3-4 3-3 3-4 0-7 4-4 4-3 3-5 1-7 4-5 5-3 4-5 1-8 Bye 5-3-1 4-6 1-9 5-5 5-4-1 5-6 1-10 6-5 6-4-1 6-6 1-11 6-6 7-4-1 6-7 1-12 7-6 7-5-1 7-7 1-13 7-7 8-5-1 7-8 2-13 8-7 9-5-1 7-9 2-14 9-7 10-5-1  2003  BAL* CIN CLE PIT 0-1 0-1 0-1 1-0 1-1 0-2 0-2 1-1 2-1 0-3 1-2 2-1 2-2 1-3 1-3 2-2 Bye 1-4 2-3 2-3 3-2 Bye 3-3 2-4 3-3 2-4 3-4 Bye 4-3 3-4 3-5 2-5 5-3 3-5 Bye 2-6 5-4 4-5 3-6 3-6 5-5 5-5 4-6 3-7 6-5 6-5 4-7 4-7 7-5 7-5 4-8 4-8 8-5 7-6 4-9 5-8 8-6 8-6 4-10 5-9 9-6 8-7 4-11 6-9 10-6 8-8 5-11 6-10	AFC NORTH DIVISION  2002  BAL CIN CLE# PIT* 7 0-1 0-1 0-1 0-1 0-1 8 0-2 0-2 1-1 0-2 9 Bye 0-3 2-1 Bye 10 1-2 0-4 2-2 1-2 11 2-2 0-5 2-3 1-3 12 2-3 0-6 2-4 2-3 13 3-3 Bye 3-4 3-3 14 3-4 0-7 4-4 4-3 15 3-5 1-7 4-5 5-3 16 4-5 1-8 Bye 5-3-1 17 4-6 1-9 5-5 5-4-1 5-6 1-10 6-5 6-4-1 6-6 1-11 6-6 7-4-1 Wk 6-7 1-12 7-6 7-5-1 1 7-7 1-13 7-7 8-5-1 2 7-8 2-13 8-7 9-5-1 3 7-9 2-14 9-7 10-5-1 4  2003  BAL* CIN CLE PIT 7 0-1 0-1 0-1 1-0 8 1-1 0-2 0-2 1-1 9 2-1 0-3 1-2 2-1 10 2-2 1-3 1-3 2-2 11 Bye 1-4 2-3 2-3 12 3-2 Bye 3-3 2-4 13 3-3 2-4 3-4 Bye 14 4-3 3-4 3-5 2-5 15 5-3 3-5 Bye 2-6 16 5-4 4-5 3-6 3-6 3-7 6-5 6-5 4-7 4-7 7-5 7-5 4-8 4-8 Wk 8-5 7-6 4-9 5-8 1 8-6 8-6 4-10 5-9 2 9-6 8-7 4-11 6-9 3 10-6 8-8 5-11 6-10 4  BAL CIN CLE PIT* 7 0-1 0-1 1-0 1-0 8 1-1 1-1 1-1 1-1 1-1	2002         5         3-2           BAL         CIN         CLE#         PIT*         7         4-2           0-1         0-1         0-1         0-1         8         4-3           0-2         0-2         1-1         0-2         9         5-3           Bye         0-3         2-1         Bye         10         6-3           1-2         0-4         2-2         1-2         11         7-3           2-2         0-5         2-3         1-3         12         7-4           2-3         0-6         2-4         2-3         13         7-5           3-3         Bye         3-4         3-3         14         8-5           3-4         0-7         4-4         4-3         15         8-6           3-5         1-7         4-5         5-3         16         8-7           4-5         1-8         Bye         5-3-1         17         9-7           4-6         1-9         5-5         5-4-1         5-6         6-1         16-6         1-10         6-5         6-4-1         8-7         1-1         9-7         1-1         9-7         1-1         9-7	AFC NORTH DIVISION  2002  BAL CIN CLE# PIT* 7 4-2 2-4 0-1 0-1 0-1 0-1 8 4-3 2-5 0-2 0-2 1-1 0-2 9 5-3 3-5 Bye 0-3 2-1 Bye 10 6-3 4-5 1-2 0-4 2-2 1-2 11 7-3 4-6 2-2 0-5 2-3 1-3 12 7-4 5-6 2-3 0-6 2-4 2-3 13 7-5 6-6 3-3 Bye 3-4 3-3 14 8-5 6-7 3-4 0-7 4-4 4-3 15 8-6 6-8 3-5 1-7 4-5 5-3 16 8-7 7-8 4-5 1-8 Bye 5-3-1 17 9-7 8-8 4-5 1-8 Bye 5-3-1 17 9-7 8-8 4-6 1-9 5-5 5-4-1 5-6 1-10 6-5 6-4-1 6-6 1-11 6-6 7-4-1 Wk BAL CIN* 6-7 1-12 7-6 7-5-1 1 0-1 1-0 7-7 1-13 7-7 8-5-1 2 0-2 2-0 7-8 2-13 8-7 9-5-1 3 Bye 3-0 7-9 2-14 9-7 10-5-1 4 1-2 4-0 1-1 0-1 0-1 1-0 8 2-5 6-2 1-1 0-2 0-2 1-1 9 2-6 7-2 2-1 0-3 1-2 2-1 10 2-7 Bye 2-2 1-3 1-3 2-2 11 3-7 7-3 Bye 1-4 2-3 2-3 12 3-8 8-3 3-2 Bye 3-3 2-4 13 4-8 9-3 3-3 2-4 3-4 Bye 14 4-9 10-3 4-3 3-4 3-5 2-5 15 5-9 11-3 5-5 5-5 4-6 4-9 5-8 1 1-0 1-0 8-6 8-6 4-10 5-9 2 2-0 2-0 9-6 8-7 4-11 6-9 3 3-0 3-0 10-6 8-8 5-11 6-10 4 4-0 3-1 5-4 1 Bye 2004  BAL CIN CLE PIT* 7 Bye 4-2 9-6 4-2 3-2 9-6 8-7 4-11 6-9 3 3-0 3-0 10-6 8-8 5-11 6-10 4 4-0 3-1 1-1 1-1 1-1 1-1 1-1 9 6-2 4-4	AFC NORTH DIVISION  2002  BAL CIN CLE# PIT* 7 4-2 2-4 3-4 0-1 0-1 0-1 0-1 0-1 8 4-3 2-5 Bye 0-2 0-2 1-1 0-2 9 5-3 3-5 3-5 Bye 0-3 2-1 Bye 10 6-3 4-5 3-6 1-2 0-4 2-2 1-2 11 7-3 4-6 3-7 2-2 0-5 2-3 1-3 12 7-4 5-6 3-8 2-3 0-6 2-4 2-3 13 7-5 6-6 3-9 3-3 Bye 3-4 3-3 14 8-5 6-7 3-10 3-4 0-7 4-4 4-3 15 8-6 6-8 3-11 3-5 1-7 4-5 5-3 16 8-7 7-8 3-12 4-5 1-8 Bye 5-3-1 17 9-7 8-8 4-12 4-5 1-8 Bye 5-3-1 17 9-7 8-8 4-12 4-6 1-9 5-5 5-4-1 5-6 1-10 6-5 6-4-1 5-6 1-11 6-6 7-4-1 Wk BAL CIN* CLE 6-7 1-12 7-6 7-5-1 1 0-1 1-0 0-1 7-7 1-13 7-7 8-5-1 2 0-2 2-0 1-1 7-8 2-13 8-7 9-5-1 3 Bye 3-0 1-2 7-9 2-14 9-7 10-5-1 4 1-2 4-0 Bye 2003  BAL* CIN CLE PIT 7 2-4 5-2 2-4 0-1 0-1 0-1 1-0 8 2-5 6-2 2-5 1-1 0-2 0-2 1-1 9 2-6 7-2 3-5 2-1 0-3 1-2 2-1 10 2-7 Bye 3-6 2-2 1-3 1-3 2-2 11 3-7 3-4 6 3-3 3-4 3-5 2-5 15 5-9 11-3 5-9 5-3 3-5 Bye 2-6 16 6-9 11-4 5-10 5-5 5-5 4-6 3-7 7-5 7-5 4-8 4-8 Wk BAL* CIN CLE 8-5 7-6 4-9 5-8 1 1-0 1-0 1-1 5-0 1-1 0-1 1-0 0-1 5-5 5-5 4-6 3-7 7-5 7-5 4-8 4-8 Wk BAL* CIN CLE 8-5 7-6 4-9 5-8 1 1-0 1-0 1-1 5-0 1-1 0-1 1-0 0-1 8-6 8-7 4-11 6-9 3 3-0 3-0 0-3 10-6 8-8 5-11 6-10 4 4-0 3-1 1-3 10-6 8-8 5-11 6-10 4 4-0 3-1 1-3 10-1 1-1 1-1 1-1 1-1 9 6-2 4-2 2-2 1-3 10-1 1-0 1-0 8 5-2 4-3 2-5 1-1 0-1 1-0 1-0 8 5-2 4-3 2-5 1-1 1-1 1-1 1-1 1-1 1-1 9 6-2 4-2 3-2 1-3 1-3 1-3 1-3 1-3 1-3 1-3 1-4 1-2 1-5 1-5 1-5 1-5 1-5 1-5 1-5 1-5 1-5 1-5 1-5	Section   Section   Application   Applicat	Name	Name	Note	Note   Section   Section

* L	Divisio	n Char	npion	# Wil	ld Card										
			2009			6	4-1	4-2	2-3	4-2	13	6-6	8-4	4-8	5-7
	Wk	BAL#	CIN*	CLE	PIT	7	4-2	Bye	3-3	5-2	14	4-6	9-4	4-9	5-8
	1	1-0	0-1	0-1	1-0	8	5-2	5-2	3-4	6-2	15	8-6	9-5	4-10	6-8
	2	2-0	1-1	0-2	1-1	9	6-2	6-2	3-5	6-3	16	8-7	10-5	4-11	7-8
	3	3-0	2-1	0-3	1-2	10	6-3	6-3	3-6	7-3	17	8-8	11-5	4-12	8-8
	4	3-1	3-1	0-4	2-2	11	7-3	6-4	4-6	Bye					
	5	3-2	4-1	1-4	3-2	12	8-3	7-4	4-7	8-3			2014		
	6	3-3	4-2	1-5	4-2	13	9-3	7-5	4-8	9-3	Wk	BAL#	CIN#	CLE	PIT*
	7	Bye	5-2	1-6	5-2	14	10-3	7-6	4-9	10-3	1	0-1	1-0	0-1	1-0
	8	4-3	Bye	1-7	Bye	15	10-4	8-6	4-10	10-4	2	1-1	2-0	1-1	1-1
	9	4-4	6-2	Bye	6-2	16	11-4	9-6	4-11	11-4	3	2-1	3-0	1-2	2-1
	10	5-4	7-2	1-8	6-3	17	12-4	9-7	4-12	12-4	4	3-1	Bye	Bye	2-2
	11	5-5	7-3	1-9	6-4						5	3-2	3-1	2-2	3-2
	12	6-5	8-3	1-10	6-5			2012			6	4-2	3-1-1	3-2	3-3
	13	6-6	9-3	1-11	6-6	Wk	BAL*	CIN#	CLE	PIT	7	5-2	3-2-1	3-3	4-3
	14	7-6	9-4	2-11	6-7	1	1-0	0-1	0-1	0-1	8	5-3	4-2-1	4-3	5-3
	15	8-6	9-5	3-11	7-7	2	1-1	1-1	0-2	1-1	9	5-4	5-2-1	5-3	6-3
	16	8-7	10-5	4-11	8-7	3	2-1	2-1	0-3	1-2	10	6-4	5-3-1	6-3	6-4
	17	9-7	10-6	5-11	9-7	4	3-1	3-1	0-4	Bye	11	Bye	6-3-1	6-4	7-4
						5	4-1	3-2	0-5	2-2	12	7-4	7-3-1	7-4	Bye
			2010			6	5-1	3-3	1-5	2-3	13	7-5	8-3-1	7-5	7-5
	Wk	BAL#	CIN	CLE	PIT*	7	5-2	3-4	1-6	3-3	14	8-5	8-4-1	7-6	8-5
	1	1-0	0-1	0-1	1-0	8	Bye	Bye	2-6	4-3	15	9-5	9-4-1	7-7	9-5
	2	1-1	1-1	0-2	2-0	9	6-2	3-5	2-7	5-3	16	9-6	10-4-1	7-8	10-5
	3	2-1	2-1	0-3	3-0	10	7-2	4-5	Bye	6-3	17	10-6	10-5-1	7-9	11-5
	4	3-1	2-2	1-3	3-1	11	8-2	5-5	2-8	6-4					
	5	4-1	2-3	1-4	Bye	12	9-2	6-5	3-8	6-5			2015		
	6	4-2	Bye	1-5	4-1	13	9-3	7-5	4-8	7-5	Wk	BAL	CIN*	CLE	PIT#
	7	5-2	2-4	2-5	5-1	14	9-4	7-6	5-8	7-6	1	0-1	1-0	0-1	0-1
	8	Bye	2-5	Bye	5-2	15	9-5	8-6	5-9	7-7	2	0-2	2-0	1-1	1-1
	9	6-2	2-6	3-5	6-2	16	10-5	9-6	5-10	7-8	3	0-3	3-0	1-2	2-1
	10	6-3	2-7	3-6	6-3	17	10-6	10-6	5-11	8-8	4	1-3	4-0	1-3	2-2
	11	7-3	2-8	3-7	7-3			0040			5	1-4	5-0	2-3	3-2
	12	8-3	2-9	4-7	8-3	١٨/١.	DAI	2013		DIT	6	1-5	6-0 Dece	2-4	4-2
	13	8-4	2-10	5-7	9-3	Wk	BAL	CIN*	CLE	PIT	7	1-6	Bye	2-5	4-3
	14	9-4	2-11	5-8	10-3	1	0-1	0-1	0-1	0-1	8	2-6	7-0	2-6	4-4
	15 16	10-4	3-11	5-9 5-10	10-4	2	1-1	1-1	0-2	0-2	9	Bye	8-0	2-7	5-4
	16	11-4	4-11	5-10	11-4	3	2-1	2-1	1-2	0-3	10	2-7	8-1	2-8	6-4
	17	12-4	4-12	5-11	12-4	4	2-2 3-2	2-2 3-2	2-2	0-4	11	3-7 4-7	8-2	Bye	Bye
			2011			5 6	3-2 3-3	3-2 4-2	3-2 3-3	Bye 1-4	12 13	4- <i>1</i> 4-8	9-2 10-2	2-9 2-10	6-5 7-5
	Wk	BAL*	CIN	CLE	PIT#	7	3-3	<del>4-</del> 2 5-2		2-4	14	4-0 4-9	10-2	3-10	7-5 8-5
	vvk 1	1-0	1-0	0-1	0-1	8	3-4 Bye	5-2 6-2	3-4 3-5	2 <del>-4</del> 2-5	15	4-9 4-10	11-3	3-10 3-11	o-5 9-5
	2	1-0	1-0 1-1	1-1	1-1	9	Буе 3-5	6-3	3-5 4-5	2-5 2-6	16	5-10	11-3 11-4	3-11 3-12	9-5 9-6
	3	2-1	1-1	2-1	2-1	10	3-5 4-5	6-4	4-5 Bye	2-0 3-6	17	5-10 5-11	12-4	3-12 3-13	9-0 10-6
	4	3-1	1-2 2-2	2-1	2-1	11	4-5 4-6	7-4	Бу <del>с</del> 4-6	3-0 4-6	17	0-11	1 Z - <del>- 1</del>	U-10	10-0
	5	Bye	3-2	Z-Z Bye	2-2 3-2	12	<del>4-</del> 0 5-6	Bye	4-0 4-7	5-6					
	J	Dyc	J-Z	Dyc	J-Z	14	J-U	Dyc	π-1	J-U					

\* Division Champion # Wild Card

		2016		
Wk 1 2 3 4 5 6 7 8 9 10 11 12 13 14 15 16 17	BAL 1-0 2-0 3-0 3-1 3-2 3-3 3-4 Bye 4-4 5-5 6-5 7-5 7-6 8-6 8-7 8-8	CIN 1-0 1-1 1-2 2-2 2-3 2-4 3-4 3-4-1 Bye 3-5-1 3-6-1 3-7-1 4-7-1 5-7-1 5-8-1 6-9-1	CLE 0-1 0-2 0-3 0-4 0-5 0-6 0-7 0-8 0-9 0-10 0-11 0-12 Bye 0-13 0-14 1-14 1-15	PIT* 1-0 2-0 2-1 3-1 4-1 4-2 4-3 Bye 4-4 4-5 5-5 6-5 7-5 8-5 9-5 10-5 11-5
Wk 1 2 3 4 5 6 7 8 9 10 11 12 13 14 15 16 17	BAL 1-0 2-0 2-1 2-2 3-2 3-3 3-4 4-5 Bye 5-5 6-5 7-6 8-6 9-6 9-7	2017 CIN 0-1 0-2 0-3 1-3 2-3 Bye 2-4 3-5 3-6 4-6 5-6 5-7 5-8 5-9 6-9 7-9	CLE 0-1 0-2 0-3 0-4 0-5 0-6 0-7 0-8 0-9 0-10 0-11 0-12 Bye 0-13 0-14 0-15 0-16	PIT* 1-0 2-0 2-1 3-1 3-2 4-2 5-2 6-2 Bye 7-2 8-2 9-2 10-2 11-3 12-3 13-3

## **STEELERS NFL RANKINGS (1970-2017)**

	Total	OFFENSE Rushing	Passing	Total	DEFENSE Rushing	Passing	TURNOVERS Ratio (ranking)
1970	20	12	18	14	12	17	-10
1971	17	13	14t	18	5	26	+7
1972	13	2	22	8	6	10	+22
1973	11	8	15	4	5	5	+15
1974	8	2	21	1	6	1	+7
1975	7	2	14	4	8	4	+2
1976	9	1	22	1	1	6	+15
1977	4	7	5	7	5	12	-5
1978	8t	14	12	3	2	12	+11
1979	1	2	2	2	4	10	-10
1980	6	15	6	12	7	22	-2
1981	11	5	13	22	8	26	-5
1982	8	8	17	17	1	23	0
1983	22	4	27	3	7	5	+2
1984	8	6t	15	5	4	15	+2 (11)
1985	13	13	13	6	12	2	-1
1986	20	7	24	18	15	18	-3 (16)
1987	25	5	28	13	4	23	+11 (4t)
1988	15	6	21	28	14	27	-6 (22t)
1989	28	18	28	19	19t	16	+11 (3t)
1990	22	13	25	1	11	1	+10 (5)
1991	20	17	18	22	11	26	0 (11t)
1992	9	4	21	13	17t	8	+11 (2)
1993	7	6	13	3	3	15	+11 (3t)
1994	13	1	23	2	7	3	+14 (1)
1995	6	12	8	3	2	6	0 (14t)
1996	15	2	27	2	3	5	+7 (7t)
1997	6	1	23	6	1	18	+1 (14)
1998	25	7	29	12	13	18	-3 (18)
1999	22	10	26	11	26	4	+3 (12t)
2000	18	4	29	7	12	9	+14 (6)
2001	3	1	21	1	1	4	+7 (9t)
2002	4	9	7	3	1	20	0 (15t)
2003	22	31	14	9	12	11	-3 (21)
2004	16	2	28	1	1	4	+11 (5t)
2005	15	5	24	4	3	16	+7 (9t)
2006	7	10	9	9	3	20	-8 (27t)
2007	17	3	22	1	3	3	+3 (12)
2008	22	23	17	1	2	1	+4 (11t)
2009	7	19	9	5	3	16	-3 (20)
2010	14	11	14	2	1	12	+17 (2)

## **STEELERS NFL RANKINGS (1970-2017)**

	Total	OFFENSE Rushing	Passing	Total	DEFENSE Rushing	Passing	TURNOVERS Ratio (ranking)
2011	12	14	10	1	8	1	-13 (28t)
2012	21	26	14	1	2	1	-10 (24t)
2013	20	27t	12	13	21	9	-4 (20t)
2014	2	16	2	18	6	27	0 (16t)
2015	3	16	3	21	5	30	+2 (16)
2016	7	14	5t	12	13	16	+5 (9t)
2017	3	20	3	5	10	5	+2 (14)

## Steelers In Domes Since 1970 (38-31)

Astrodome	Kingdome	Silverdome	Metrodome	Superdome	*Lucas Oil Stadium
<b>1970</b> W (7-3)	<b>1981</b> L (24-21)	<b>1983</b> L (45-3)	<b>1993</b> W (45-17)	<b>1981</b> W (20-6)	<b>1984</b> L (17-16)
<b>1971</b> L (29-3)	<b>1982</b> L (16-0)	<b>1989</b> W (22-3)	<b>2005</b> W (18-3)	<b>1984</b> L (27-24)	<b>1991</b> W (21-3)
<b>1972</b> W (9-3)	<b>1983</b> W (27-21)	<b>1998</b> L (19-16/OT)	Record: 3-2	<b>1990</b> W (9-6)	2005 L (26-7) and ^W (21-18)
<b>1973</b> W (36-7)	<b>1986</b> L (30-0)	Record:1-2		<b>2002</b> L (32-29)	<b>2011</b> W (23-20)
<b>1974</b> W (13-7)	<b>1993</b> L (16-6)			<b>2010</b> L (20-10)	<b>2016</b> W (28-7)
<b>1975</b> W (32-9)	<b>1994</b> L (30-13)			Record: 2-3	<b>2017</b> W (20-17)
<b>1976</b> W (21-0)	Record: 1-5				Record: 5-2
<b>1977</b> L (27-10)					

1978 W (13-3)

**1979** L (20-17)

1980 L (6-0)

1981 L (21-20)

1982 W (24-10)

1983 W (40-28)

1984 L (23-20/OT)

1985 W (30-7)

1986 W (22-16/OT)

**1987** L (24-16)

1988 W (37-24)

1989 L (27-0) and ^W (26-23/OT)

**1990** L (34-14)

1991 L (31-6)

1992 W (29-24)

1993 L (23-3)

1994 W (12-9/OT)

1995 W (34-17)

1996 L (23-13)

Record: 16-12

Georgia Dome	**Edward Jones Dome	Ford Field	***NRG Stadium	Univ. of Phx. Stadium	AT&T Stadium
<b>1996</b> W (20-17)	<b>2007</b> W (41-24)	<b>+2005</b> W (21-10)	<b>2005</b> W (27-7)	<b>2007</b> L (21-14)	<b>#2010</b> L (31-25)
<b>2006</b> L (41-38/OT)	<b>2015</b> W (12-6)	<b>2009</b> W (28-20)	<b>2011</b> L (17-10)	<b>2011</b> W (32-20)	<b>2012</b> L (27-24/OT)
<b>2014</b> W (27-20)	Record: 2-0	<b>2017</b> W (20-15)	<b>2017</b> W (34-6)	Record: 1-1	Record: 0-2
Record: 2-1		Record: 3-0	Record: 2-1		

<sup>\*</sup>The Colts formerly played at the RCA Dome (1984-2008), which was originally named the Hoosier Dome (switched names in 1994).

<sup>\*\*</sup>The Edward Jones Dome was formerly the TWA Dome and the Dome at America's Center (switched names in 2002).

<sup>\*\*</sup>NRG Stadium was formerly Reliant Stadium (switched names in 2014).

<sup>^</sup>Playoff Game

<sup>+</sup>Super Bowl XL vs. Seattle

<sup>#</sup>Super Bowl XLV vs. Green Bay

## **STEELERS RUSHING COMBINATIONS (1969-2017)**

Year	Player	Att.	Yds.	Avg.	TD	Long	Year 4005	Player	Att.	Yds.	Avg.	TD	Long
2017	Le'Veon Bell	321	1,291	4.0	9	27	1995	Erric Pegram	213	813	3.8	5	38
	James Conner	32	144	4.5	0	23		Bam Morris	148	559	3.8	9	30t
	Total	353	1,435	4.1	9	27		Total	361	1,372	3.8	14	38
2016	Le'Veon Bell	261	1,268	4.9	7	44	1994	Barry Foster	216	851	3.9	5	29t
	DeAngelo Williams	98	343	3.5	4	17		Bam Morris	198	836	4.2	7	20
	Total	359	1,611	4.5	11	44		Total	414	1,687	4.1	12	29t
2015	DeAngelo Williams	200	907	4.5	11	55	1993	Leroy Thompson	205	763	3.7	3	36
	Le'Veon Bell	113	556	4.9	3	42		Barry Foster	177	711	4.0	8	38
	Total	313	1,463	4.7	14	55		Total	382	1,474	3.8	11	38
2014	Le'Veon Bell	290	1,361	4.7	8	81	1992	Barry Foster	390	1,690	4.3	11	69
	LeGarrette Blount	65	266	4.1	2	50		Leroy Thompson	35	157	4.5	1	25
	Total	355	1,627	4.6	10	81		Total	425	1,847	4.3	12	69
2013	Le'Veon Bell	244	860	3.5	8	43	1991	Merril Hoge	165	610	3.7	2	24
	Jonathan Dwyer	49	197	4.0	0	30		Barry Foster	96	488	5.1	1	56t
	Total	293	1,057	3.6	8	43		Total	261	1,098	4.2	3	56t
2012	Jonathan Dwyer	156	623	4.0	2	34	1990	Merril Hoge	203	772	3.8	7	41t
	Isaac Redman	110	410	3.7	2	28		Tim Worley	109	418	3.8	0	38
	Total	266	1,033	3.9	4	34		Total	312	1,190	3.8	7	41t
2011	Rashard Mendenhall		928	4.1	9	68	1989	Tim Worley	195	770	3.9	5	38
	Isaac Redman	110	479	4.4	3	27		Merril Hoge	186	621	3.3	8	31
	Total	338	1,407	4.2	12	68		Total	381	1,391	3.7	13	38
2010	Rashard Mendenhall		1,273	3.9	13	50t	1988	Merril Hoge	170	705	4.1	3	20
2010	Isaac Redman	52	247	4.8	0	23		Warren Williams	87	409	4.7	0	33
	Total	376	1,520	4.0	13	50t		Total	257	1,114	4.3	3	33
2009	Rashard Mendenhall		1,108	4.6	7	60	1987	Earnest Jackson	180	696	3.9	1	39
2003	Willie Parker	98	389	4.0	0	34	1001	Frank Pollard	128	536	4.2	3	33
	Total	<b>340</b>	1,497	4.0 <b>4.4</b>	7	60		Total	308	1,232	4.0	4	39
2008	Willie Parker	210	791	3.8	5	34t	1986	Earnest Jackson	216	910	4.2	<b>-</b> 5	31
2000	Mewelde Moore	140	588	4.2	5	34t	1300	Walter Abercrombie		877	4.1	6	38t
					1 <b>0</b>	34t		Total	430	1,787	4.2	11	38t
2007	Total	350	1,379	3.9			1985		233	991			
2007	Willie Parker	321	1,316	4.1	2	32	1900	Frank Pollard		851	4.3	3 7	56
	Najeh Davenport	107	499	4.7	5	45		Walter Abercrombie			3.8		32t
0000	Total	428	1,815	4.2	7	45	4004	Total	460	1,842	4.0	10	<b>56</b>
2006	Willie Parker	337	1,494	4.4	13	76	1984	Frank Pollard	213	851	4.0	6	52
	Najeh Davenport	60	221	3.7	1	48		Walter Abercrombie		610	4.2	1	31
	Total	397	1,715	4.3	14	76	4000	Total	358	1,461	4.1	7	<b>52</b>
2005	Willie Parker	255	1,202	4.7	4	80t	1983	Franco Harris	279	1,007	3.6	5	19
	Jerome Bettis	110	368	3.3	9	39		Frank Pollard	135	608	4.5	4	32
	Total	365	1,570	4.3	13	80t	4000	Total	414	1,615	3.9	9	32
2004	Jerome Bettis	250	941	3.8	13	29	1982	Franco Harris	140	604	4.3	2	21
	Duce Staley	192	830	4.3	1	38		Frank Pollard	62	238	3.8	2	18
	Total	442	1,771	4.0	14	38		Total	202	842	4.2	4	21
2003	Jerome Bettis	246	811	3.3	7	21	1981	Franco Harris	242	987	4.1	8	50
	Amos Zereoue	132	433	3.3	2	22		Frank Pollard	123	570	4.6	2	29
	Total	378	1,244	3.3	9	22		Total	365	1,557	4.3	10	50
2002	Amos Zereoue	193	762	3.9	4	42	1980	Franco Harris	208	789	3.8	4	26
	Jerome Bettis	187	666	3.6	9	41t		Rocky Bleier	78	340	4.4	1	19
	Total	380	1,428	3.8	13	42		Total	286	1,129	3.9	5	26
2001	Jerome Bettis	225	1,072	4.8	4	48	1979	Franco Harris	267	1,186	4.4	11	71t
	Kordell Stewart	96	537	5.6	5	48t		Sidney Thornton	118	585	5.0	6	75
	Total	321	1,609	5.0	9	48t		Total	385	1,771	4.6	17	75
2000	Jerome Bettis	355	1,341	3.8	8	30	1978	Franco Harris	310	1,082	3.5	8	37
	Kordell Stewart	78	436	5.6	7	45t		Rocky Bleier	165	633	3.8	5	24
	Total	433	1,777	4.1	15	45t		Total	475	1,715	3.6	13	37
1999	Jerome Bettis	299	1,091	3.6	7	35	1977	Franco Harris	300	1,162	3.9	11	61t
	Richard Huntley	93	567	6.1	5	52		Rocky Bleier	135	465	3.4	4	16
	Total	392	1,658	4.2	12	52		Total	435	1,627	3.7	15	61t
1998	Jerome Bettis	316	1,185	3.8	3	42	1976	Franco Harris	289	1,128	3.9	14	30
	Kordell Stewart	81	406	5.0	2	56		Rocky Bleier	220	1,036	4.7	5	28
	Total	397	1,591	4.1	5	<b>56</b>		Total	509	2,164	4.3	19	30
1997	Jerome Bettis	375	1,665	4.4	7	34	1975	Franco Harris	262	1,006	3.8	10	36
.001	Kordell Stewart	88	476	5.4	11	74t		Rocky Bleier	140	528	3.8	2	17
	Total	463	2,141	4.6	18	74t		Total	402	1,534	3.8	12	36
1996	Jerome Bettis	320	1,431	4.5	11	50t	1974	Franco Harris	208	1,006	4.8	5	54
1990	Erric Pegram	97	509	5.2	1	27	1017	Rocky Bleier	88	373	4.2	2	18
	Total	417	1,940	4.6	12	50t		Total	296	1,379	4.6	7	<b>54</b>
	ıvlaı	41/	1,540	4.0	14	JUL		· Ottai	230	1,019	7.0	'	J <del>-1</del>

Year	Player	Att.	Yds.	Avg.	TD	Long
1973	Franco Harris	188	698	3.7	3	35
	Preston Pearson	132	554	4.2	2	47
	Total	320	1,252	3.9	5	47
1972	Franco Harris	188	1,055	5.6	10	75t
	Frenchy Fuqua	150	665	4.4	4	47
	Total	338	1,720	5.1	14	75t
1971	Frenchy Fuqua	155	625	4.0	4	30
	Preston Pearson	131	605	4.6	2	27
	Total	286	1,230	4.3	6	30
1970	Frenchy Fugua	138	691	5.0	7	85
	Preston Pearson	173	503	2.9	2	30
	Total	311	1,194	3.8	9	85
1969	Dick Hoak	151	531	3.5	2	13
	Earl Gros	116	343	3.0	4	16
	Total	267	874	3.3	6	16

## STEELERS RECEIVING COMBINATIONS (1969-2017)

Year	Player	Rec.	Yds.	Avg.	TD	Long	Year	Player	Rec.	Yds.	Avg.	TD	Long
2017	Antonio Brown	101	1,533	15.2	9	57	1996	Andre Hastings	72	739	10.3	6	38
	Le'Veon Bell	85	655	7.7	2	42		Charles Johnson	60	1,009	16.8	3	70t
	Total	186	2,188	11.8	11	57		Total	132	1,747	13.2	9	70t
2016	Antonio Brown	106	1,284	12.1	12	51	1995	Yancey Thigpen	85	1,307	15.4	5	43
	Le'Veon Bell	75	616	8.2	2	32		Andre Hastings	48	502	10.5	1	36
0045	Total	181	1,900	10.5	14	51 50	4004	Total	133	1,809	13.6	6	43
2015	Antonio Brown	136	1,834	13.5	10	59	1994	John L. Williams	51	378	7.4	2	23
	Heath Miller	60	535	8.9	2	27		Eric Green	46	618	13.4	4	46
0044	Total	196	2,369	12.1	12	59	4000	Total	97	996	10.3	6	46
2014	Antonio Brown	129	1,698	13.2	13	63t	1993	Eric Green	63	942	15.0	5	71t
	Le'Veon Bell	83 <b>212</b>	854	10.3 <b>12.0</b>	3 <b>16</b>	38 <b>63t</b>		Dwight Stone <b>Total</b>	41 <b>104</b>	587	14.3 <b>14.7</b>	2 <b>7</b>	44 <b>71t</b>
2042	<b>Total</b> Antonio Brown	110	<b>2,552</b>	13.6	8	56	1992	Jeff Graham	49	<b>1,529</b> 711	1 <b>4.</b> 7 14.5	1	51
2013	Emmanuel Sanders	67	1,499 740	11.0	6	55t	1992		49 36	344	9.6	0	42
	Total	177	<b>2,239</b>	12.6	14	55t		Barry Foster <b>Total</b>	85	1,055	12.4	1	51
2012	Heath Miller	71	<b>2,239</b> 816	11.5	8	43	1991	Louis Lipps	55	671	12.4	2	35
2012	Antonio Brown	66	787	11.9	5	60t	1991	Merril Hoge	49	379	7.7	2	25
	Total	137	1,603	11.7	13	60t		Total	104	1,050	10.1	3	35
2011	Mike Wallace	72	1,193	16.6	8	95t	1990	Louis Lipps	50	682	13.6	3	33 37
2011	Antonio Brown	69	1,108	16.1	2	79t	1330	Merril Hoge	40	342	8.6	3	27
	Total	141	<b>2,301</b>	16.3	10	95t		Total	90	1,024	11.4	6	37
2010	Mike Wallace	60	1,257	21.0	10	56t	1989	Louis Lipps	50	944	18.9	5	79t
2010	Hines Ward	59	755	12.8	5	43	1303	Rodney Carter	38	267	7.0	3	22t
	Total	119	2,012	16.9	15	56t		Total	88	1,211	13.7	8	79t
2009	Hines Ward	95	1,167	12.3	6	54	1988	Louis Lipps	50	973	19.5	5	89t
	Santonio Holmes	79	1,248	15.8	5	57	1000	Merril Hoge	50	487	9.7	3	40
	Total	174	2,415	13.9	11	57		Total	100	1,460	14.6	8	89t
2008	Hines Ward	81	1,043	12.9	7	49	1987	John Stallworth	41	521	12.7	2	45
	Santonio Holmes	55	821	14.9	5	48		Walter Abercrombie	24	209	8.7	0	24
	Total	136	1,864	13.7	12	49		Total	65	730	11.2	2	45
2007	Hines Ward	71	732	10.3	7	25	1986	Walter Abercrombie	47	395	8.4	2	27
	Santonio Holmes	52	942	18.1	8	83		Louis Lipps	38	590	15.5	2	48
	Total	123	1,674	13.6	15	83		Total	85	985	11.6	4	48
2006	Hines Ward	74	975	13.2	6	70t	1985	John Stallworth	75	937	12.5	5	41
	Santonio Holmes	49	824	16.8	2	67t		Louis Lipps	59	1,134	19.2	12	51
	Total	123	1,799	14.6	8	70t		Total	134	2,071	15.5	17	51
2005	Hines Ward	69	975	14.1	11	85t	1984	John Stallworth	80	1,395	17.4	11	51
	Antwaan Randle El	35	558	15.9	1	63t		Louis Lipps	45	860	19.1	9	80t
	Total	104	1,533	14.7	12	85t		Total	125	2,255	18.0	20	80t
2004	Hines Ward	80	1,004	12.6	4	58	1983	Calvin Sweeney	39	577	14.8	5	42
	Antwaan Randle El	43	601	14.0	3	39		Bennie Cunningham	35	442	12.6	3	25
	Total	123	1,605	13.0	7	58		Total	74	1,019	13.8	8	42
2003	Hines Ward	95	1,163	12.2	10	50	1982	Franco Harris	31	249	8.0	0	20
	Plaxico Burress	60	860	14.3	4	47		John Stallworth	27	441	16.3	7	74t
	Total	155	2,023	13.1	14	50	4004	Total	58	690	11.9	7	74t
2002	Hines Ward	112	1,329	11.9	12	72t	1981	John Stallworth	63	1,098	17.4	5	55
	Plaxico Burress	78	1,325	17.0	7	62t		Bennie Cunningham	41	574	14.0	3	30
2004	Total	190	2,654	13.9	19	72t	4000	Total	104	1,672	16.1	8	55
2001	Hines Ward	94	1,003	10.7	4	34	1980	Lynn Swann	44	710	16.1	7	68t
	Plaxico Burress	66	1,008	15.3	6	43		Jim Smith	37	711	19.2	9	45t
2000	Total	160	2,011	15.3	10	43	4070	Total	<b>81</b>	1,421	17.5	16	68t
2000	Hines Ward Bobby Shaw	48 40	672 672	14.0 16.8	4 4	77t 45t	1979	John Stallworth Lynn Swann	70 41	1,183 808	16.9 19.7	8 5	65t 65
	Total	88	1,344	15.3	8	77t		Total	111	1,991	17.9	13	65t
1000		61	714	11.7	5	41	1978	Lynn Swann	61		14.4	11	62
1999	Troy Edwards Hines Ward	61	638	10.5	5 7	41	13/0	John Stallworth	41	880 798	19.5	9	70
	Total	122	1, <b>352</b>	10.5 11.1	12	42 <b>42</b>		Total	102	1,678	16.5	<b>20</b>	70 <b>70</b>
1998	Courtney Hawkins	66	751	11.1	1	53	1977	Lynn Swann	50	789	15.8	<b>20</b> 7	70 47
1990	Charles Johnson	65	815	12.5	7	55t	1911	John Stallworth	44	784	17.8	7	49t
	Total	131	1,566	11.9	8	55t		Total	94	1,573	16.7	14	49t
1997	Yancey Thigpen	79	1,300	17.7	7	69t	1976	Lynn Swann	28	516	18.4	3	43t 47
1001	Charles Johnson	46	568	12.3	2	49	.010	Rocky Bleier	24	294	12.3	0	32
	Total	125	1,966	15.7	9	69t		Total	52	810	15.6	3	47
			-,500		•				V-	3.0		·	

Year	Player	Rec.	Yds.	Avg.	TD	Long
1975	Lynn Swann	49	781	15.9	11	43t
	Franco Harris	28	214	7.6	1	44t
	Total	77	995	12.9	12	44t
1974	Frank Lewis	30	365	12.2	4	31t
	Franco Harris	23	200	8.7	1	31t
	Total	53	565	10.7	5	31t
1973	Ron Shanklin	30	711	23.7	10	67
	Frank Lewis	23	409	17.8	3	53t
	Total	53	1,120	21.1	13	67
1972	Ron Shanklin	38	669	17.6	3	57t
	Frank Lewis	27	391	14.5	5	52
	Total	65	1,060	16.3	8	57t
1971	Ron Shanklin	49	652	13.3	6	42
	Frenchy Fugua	49	427	8.7	1	40
	Total	98	1.079	11.0	7	42
1970	Ron Shanklin	30	691	23.0	4	81
	Dave Smith	30	458	15.3	2	87
	Total	60	1.149	19.2	6	87
1969	Roy Jefferson	67	1,079	16.1	9	63
	J.R. Wilson	20	373	18.7	0	52
	Total	87	1,452	16.7	9	63
		•	.,	. •		•

## **QBs STARTING RECORDS REGULAR SEASON (1969-2017)**

Year	Player	Record
	Terry Hanratty	
	Terry Hanratty	
	Terry Bradshaw	3-5
1971	Terry Hanratty	1-0
	Terry Bradshaw	5-8
1972	Terry Bradshaw	11-3
1973	Terry Hanratty	2-2
	Terry Bradshaw	
	Joe Gilliam	0-1
1974	Terry Hanratty	1-0
	Terry Bradshaw	5-2
	Joe Gilliam	4-1-1
1975	Terry Bradshaw	12-2
1976	Terry Bradshaw	4-4
	Mike Kruczek	6-0
1977	Terry Bradshaw	9-5
	Terry Bradshaw	
	Terry Bradshaw	
1980	Terry Bradshaw	9-6
	Cliff Stoudt	0-1
1981	Terry Bradshaw	8-6
	Mark Malone	
1982	Terry Bradshaw	6-3
	Terry Bradshaw	
	Cliff Stoudt	9-6
1984	David Woodley	
	Mark Malone	
1985	David Woodley	
	Mark Malone	
4000	Scott Campbell	0-2
1986	Mark Malone	
4007	Bubby Brister	0-2
	Mark Malone	• •
1000	Steve Bono	Z-I
1900	Todd Blackledge	4-9
1000	Bubby Brister	۷-۱
1909	Todd Blackledge	1 1
1000	Bubby Brister	1-1 0 <sub>-</sub> 7
1991	Bubby Brister	5-7 5-3
1001	Neil O'Donnell	2-6
1992	Neil O'Donnell	
1002	Bubby Brister	
1993	Neil O'Donnell	9-6
	Miles Tamazale	0.4
1994	Neil O'Donnell	10-4
	Mike Tomczak	2-0
1995	Neil O'Donnell	9-3
	Mike Tomczak	
1996	Mike Tomczak	
	Jim Miller	0-1
1997	Kordell Stewart	11-5
	Kordell Stewart	
	Kordell Stewart	
	Mike Tomczak	1-4
2000	Kordell Stewart	
	Kent Graham	2-3
2001	Kordell Stewart	13-3
2002	Tommy Maddox	8-3-1
	Kordell Stewart	

Year	Player	Record
	.Tommy Maddox	
2004	.Ben Roethlisberger	13-0
	Tommy Maddox	2-1
2005	.Ben Roethlisberger	
	Charlie Batch	
	Tommy Maddox	
2006	.Ben Roethlisberger	7-8
	Charlie Batch	
2007	.Ben Roethlisberger	
	Charlie Batch	
	.Ben Roethlisberger	
2009	.Ben Roethlisberger	
	Dennis Dixon	
2010	.Ben Roethlisberger	
	Dennis Dixon	
	Charlie Batch	
2011	.Ben Roethlisberger	
	Charlie Batch	
2012	Ben Roethlisberger	
	Charlie Batch	
	Byron Leftwich	
	Ben Roethlisberger	
	Ben Roethlisberger	
2015	.Ben Roethlisberger	
	Mike Vick	
	Landry Jones	
2016	Ben Roethlisberger	
00.47	Landry Jones	
2017	Ben Roethlisberger	
	Landry Jones	1-0
Ren Roethlish	perger (2004-17)	135-63
	aw (1970-83)	
	ort (1995-02)	
	II (1990-95)	
	(1986-92)	
	(1981-87)	
	lox (2002-05)	
	k (1993-99)	
	977-83)	
David Woodle	ey (1984-85)	7-6
Mike Kruczek	(1976-79)	6-0
	(2002-12)	
	y (1969-75)	
	972-75)	
	15)	
Dennis Diven	(2008-11)	2 1
	1987-88)	
	(2013-17)	
Kent Graham	(2000)	2-3
	dge (1988-89)	
	h (2008, 2010-12)	
Jim Miller (19	95-96)	0-1
Scott Campbe	ell (1984-86)	0-2

### STEELERS CAREER TOTAL YARDS FROM SCRIMMAGE LEADERS

Rank	Player	Tot. Yds.	Rush.	Rec.
1.	Franco Harris (1972-83)	14,234	11,950	2,284
2.	Hines Ward (1998-11)	12,511	428	12,083
3.	Jerome Bettis (1996-05)	11,377	10,571	806
4.	Antonio Brown (2010-17)			
5.	John Stallworth (1974-87)	8,834	111	8,723
6.	Le'Veon Bell (2013-17)	7,996	5,336	2,660
7.	Heath Miller (2005-15)	6,577	8	6,569
8.	Louis Lipps (1984-91)	6,406	388	6,018
9.	Willie Parker (2004-09)			
10.	Lynn Swann (1974-82)	5,534	72	5,462
11.	Dick Hoak (1961-70)	5,417	3,965	1,452
12.	John Henry Johnson (1960-65)	5,195	4,381	814
13.	Merril Hoge (1987-93)	5,169	3,115	2,054
14.	Rocky Bleier (1968, 1971-80)	5,159	3,865	1,294
15.	Elbie Nickel (1947-57)	5,131	0	5,131
16.	Ray Mathews (1951-59)	4,976	1,057	3,919
17.	Frank Pollard (1980-88)	4,861	3,989	872
18.	Barry Foster (1990-94)	4,747	3,943	804
19.	Buddy Dial (1959-63)	4,737	14	4,723
20.	Walter Abercrombie (1982-87)	4,696	3,343	1,353

## ACTIVE CAREER YARDS FROM SCRIMMAGE LEADERS

Rank	Player	Tot. Yds.	Rush.	Rec.
1.	Antonio Brown (2010-17)	10,029	119	9,910
	Le'Veon Bell (2013-17)			
	Martavis Bryant (2014-15, '17)			

### STEELERS ALL-TIME PASSING LEADERS

Rank	Player	Att.		Yards			Int.	Rtg.
1.	Ben Roethlisberger (2004-17)	6,493	4,164	51,065	64.1	329	174	94.0
2.	Terry Bradshaw (1970-83)							
3.	Kordell Stewart (1995-02)	2,107	1,190	13,328	56.5	70	72	72.3
4.	Neil O'Donnell (1990-95)	1,871	1,069	12,867	57.1	68	39	81.8
5.	Bubby Brister (1986-92)	1,477	776	10,104	52.5	51	57	69.8
6.	Bobby Layne (1958-62)	1,156	569	9,030	49.2	66	81	65.5
7.	Jim Finks (1949-55)	1,382	661	8,622	47.8	55	88	54.7
8.	Mark Malone (1980-87)	1,374	690	8,582	50.2	54	68	62.4
9.	Tommy Maddox (2001-05)	1,036	603	7,139	58.2	42	40	76.7
10.	Mike Tomczak (1993-99)	973	546	6,649	56.1	37	43	71.6
11.	Ed Brown (1962-65)	736	339	5,821	46.1	38	50	62.3
12.	Bill Nelsen (1963-67)	591	274	4,440	46.4	27	30	66.1
13.	Dick Shiner (1968-69)	513	245	3,278	47.8	25	27	62.8
14.	Cliff Stoudt (1977-83)	479	244	3,217	50.9	14	28	57.9
15.	David Woodley (1984-85)	339	179	2,630	52.8	14	21	66.4
16.	Kent Nix (1967-69)	451	217	2,597	48.1	14	33	46.0
17.	Terry Hanratty (1969-75)	417	159	2,478	38.1	24	34	43.8
18.	Earl Morrall (1957-58)	335	155	2,175	46.3	12	19	56.0
19.	Joe Gilliam (1972-75)	331	147	2,103	44.4	9	17	53.2
20.	Charlie Batch (2002-12)	278	165	2,069	59.4	12	12	79.0

## **ACTIVE PASSING LEADERS**

Rank	Player	Att.	Comp.	Yards	Pct.	TDs	Int.	Rtg.
1.	Ben Roethlisberger (2004-17)	6,493	4,164	51,065	64.1	329	174	94.0
2.	Landry Jones (2013-17)	169	108	1.310	63.9	8	7	86.2

## STEELERS ALL-TIME RUSHING LEADERS

Book	Dlavor	۸44	Vdo	Ava	TDe
Rank	Player (4070.00)	Att.		Avg.	
1.	Franco Harris (1972-83)				
2.	Jerome Bettis (1996-05)				
3.	Willie Parker (2004-09)	1,253	5,378	4.3	24
4.	Le'Veon Bell (2013-17)				
5.	John Henry Johnson (1960-65)				
6.	Frank Pollard (1980-88)	953	3,989	4.2	20
7.	Dick Hoak (1961-70)	1,132	3,965	3.5	25
8.	Barry Foster (1990-94)	915	3,943	4.3	26
9.	Rocky Bleier (1968, 1971-80)				
10.	Rashard Mendenhall (2008-12)	864	3,549	4.1	29
11.	Walter Abercrombie (1982-87)				
12.	Fran Rogel (1950-57)	900	3,271	3.6	17
13.	Merril Hoge (1987-93)	819	3,115	3.8	21
14.	John Fuqua (1970-76)	699	2,942	4.2	21
15.	Tom Tracy (1958-63)	737	2,717	3.7	15
16.	Kordell Stewart (1995-02)				
17.	Terry Bradshaw (1970-83)	444	2,257	5.1	32
18.	Preston Pearson (1970-74)				
19.	Lynn Chandnois (1950-56)	593	1,934	3.3	16
20.	Earnest Jackson (1986-88)				

## **ACTIVE RUSHING LEADERS**

Rank	Player	Att.	Yds.	Avg.	<u>TDs</u>
1.	Le'Veon Bell (2013-17)	1,229	5,336	4.3	35
	Ben Roethlisberger (2004-17)				
3.	James Conner (2017)	32	144	4.5	0

## STEELERS ALL-TIME RECEIVING LEADERS

Rank	Player	No.	Yds.	Avg.	TDs
1.	Hines Ward (1998-11)				
2.	Antonio Brown (2010-17)	733	9,910	13.5	59
3.	Heath Miller (2005-15)				
4.	John Stallworth (1974-87)	537	8,723	16.2	63
5.	Louis Lipps (1984-91)	358	6,018	16.8	39
6.	Lynn Swann (1974-82)	336	5,462	16.3	51
7.	Elbie Nickel (1947-57)				
8.	Le'Veon Bell (2013-17)				
9.	Franco Harris (1972-83)				
10.	Plaxico Burress (2000-04, 2012-13)				
11.	Charles Johnson (1994-98)				
12.	Merril Hoge (1987-93)	241	2,054	8.5	13
T13.	Mike Wallace (2009-12)				
	Santonio Holmes (2006-09)				
15.	Ray Mathews (1951-59)	230	3,919	17.0	34
16.	Yancey Thigpen (1992-97)				
17.	Buddy Dial (1959-63)				
18.	Bennie Cunningham (1976-85)				
19.	Roy Jefferson (1965-69)				
20.	Eric Green (1990-94)				
	,		•		

## **ACTIVE RECEIVING LEADERS**

Rank	Player	No.	Yds.	Avg.	TDs
1.	Antonio Brown (2010-17)	733	9,910	13.5	59
	Le'Veon Bell (2013-17)				
	Martavis Bryant (2014-15, '17)		,		

#### STEELERS ALL-TIME SCORING LEADERS

Rank	Player	TDs	PATs	FGs	Pts
1.	Gary Anderson (1982-94)	0	416	309	1,343
2.	Jeff Reed (2002-10)	0	307	204	919
3.	Roy Gerela (1971-78)				
4.	Franco Harris (1972-83)				
5.	Shaun Suisham (2010-15)				
6.	Hines Ward (1998-11)				
7.	Jerome Bettis (1996-05)	80	**1	0	482
8.	Norm Johnson (1995-98)	0	137	105	452
9.	Antonio Brown (2010-17)	64	**4	0	392
10.	John Stallworth (1974-87)	64	0	0	384
11.	Chris Boswell (2015-17)				
12.	Kris Brown (1999-01)				
13.	Lynn Swann (1974-82)				
14.	Mike Clark (1964-67)	0	116	57	287
15.	Lou Michaels (1961-63)				
T16.	Heath Miller (2005-15)				
	Louis Lipps (1984-91)	46	0	0	276
18.	Ray Mathews (1951-59)	43	1	0	@261
19.	Le'Veon Bell (2013-17)	42	**1	0	254
20.	Buddy Dial (1959-63)	42	0	0	252

<sup>\*\*2-</sup>pt. Conversion

#### **ACTIVE SCORING LEADERS**

Rank	Player	TDs	PATs	FGs	Pts
1.	Antonio Brown (2010-17)	64	**4	0	392
2.	Chris Boswell (2015-17)	0	99	85	354
	Le'Veon Bell (2013-17)				

<sup>\*\*2-</sup>pt. Conversion

<sup>@</sup> Includes one safety

#### STEELERS ALL-TIME INTERCEPTION LEADERS

Rank	Player	Int.	Yds.	Avg.	TDs
1.	Mel Blount (1970-83)	57	736	12.9	2
2.	Jack Butler (1951-59)	52	827	15.9	4
3.	Donnie Shell (1974-87)				
4.	Rod Woodson (1987-96)				
5.	Dwayne Woodruff (1979-90)				
6.	Mike Wagner (1971-80)				
T7.	Troy Polamalu (2003-14)				
	Darren Perry (1992-98)				
	Jack Ham (1971-82)				
10.	Jack Lambert (1974-84)				

#### **ACTIVE INTERCEPTION LEADERS**

Rank	Player	Int.	Yds.	Avg.	TDs
1.	William Gay (2007-2011, 2013-17)	11	187	17.0	5
2.	Ryan Shazier (2014-17)	7	2	0.3	0
T3.	Artie Burns (2016-17)	4	13	3.3	0
	Sean Davis (2016-17)				
	Mike Mitchell (2014-17)	4	42	10.5	0

### STEELERS ALL-TIME SACK LEADERS (Since 1982)

Player	QB Sacks
James Harrison (2002, 2004-12, 2014-17)	80.5
Jason Gildon (1994-03)	77.0
Joey Porter (1999-06)	60.0
Keith Willis (1982-91)	59.0
LaMarr Woodley (2007-13)	57.0
Greg Lloyd (1988-97)	
Aaron Smith (1999-11)	44.0
Lawrence Timmons (2007-16)	
Kevin Greene (1993-95)	35.5
Clark Haggans (2000-07)	32.5
Chad Brown (1993-96, 2006)	31.0
Mike Merriweather (1982-87)	31.0
Brett Keisel (2002-14)	
James Farrior (2002-11)	
Jason Worilds (2010-14)	25.5
	James Harrison (2002, 2004-12, 2014-17)  Jason Gildon (1994-03)  Joey Porter (1999-06)  Keith Willis (1982-91)  LaMarr Woodley (2007-13)  Greg Lloyd (1988-97)  Aaron Smith (1999-11)  Cameron Heyward (2011-17)  Lawrence Timmons (2007-16)  Kevin Greene (1993-95)  Clark Haggans (2000-07)  Chad Brown (1993-96, 2006)  Mike Merriweather (1982-87)  Brett Keisel (2002-14)  James Farrior (2002-11)

### **ACTIVE SACK LEADERS**

Rank	Player	QB Sacks
1.	Cameron Heyward (2011-17)	
T2.	Bud Dupree (2015-17)	
	Stephon Tuitt (2014-17)	_

#### STEELERS ALL-TIME FUMBLE RECOVERY LEADERS

Rank	Player	Fum. Rec.	TDs
1.	Ernie Stautner (1950-63)	23	0
2.	Jack Ham (1971-82)		
3.	Donnie Shell (1974-87)		
4.	John Reger (1955-63)		
5.	Jack Lambert (1974-84)		
T6.	Carnell Lake (1989-98)		
	Greg Lloyd (1988-97)		
	Joe Greene (1969-81)		
T9.	Robin Cole (1977-87)		
	L.C. Greenwood (1969-81)		

#### **ACTIVE FUMBLE RECOVERY LEADERS**

Rank	Player	Fum. Rec.	TDs
1.	Mike Mitchell (2014-17)	4	0
T2.	Cameron Heyward (2011-17)		
	Arthur Moats (2014-17)		
	Rvan Shazier (2014-17)		
	Vince Williams (2013-17)	3	0



# 2017 Final Rosters

- → Depth Chart/Final Rosters
- **♦** Roster Moves
- → How the 2017 Steelers Were Built



### 2017 PITTSBURGH STEELERS DEPTH CHART

### OFFENSE

WR	84	ANTONIO BROWN (5-10, 181, 8)	<u>19</u>	JuJu Smith-Schuster (6-1, 215, R)	17	Eli Rogers (5-10, 187, 3)
LT	78	ALEJANDRO VILLANUEVA (6-9, 320, 3)	65	Jerald Hawkins (6-6, 305, 2)		
LG	73	RAMON FOSTER (6-5, 328, 9)	67	B.J. Finney (6-4, 318, 2)		
С	53	MAURKICE POUNCEY (6-4, 304, 8)	67	B.J. Finney (6-4, 318, 2)		
RG	66	DAVID DECASTRO (6-5, 316, 6)	71	Matt Feiler (6-6, 330, 1)		
RT	77	MARCUS GILBERT (6-6, 330, 7)	74	Chris Hubbard (6-4, 295, 4)		
TE	81	JESSE JAMES (6-7, 261, 3)	89	Vance McDonald (6-4, 267, 5)	85	Xavier Grimble (6-4, 261, 2)
RB	26	LE'VEON BELL (6-1, 225, 5)	33	Fitzgerald Toussaint (5-9, 204, 4)	38	Stevan Ridley (5-11, 220, 6)
FB	45	ROOSEVELT NIX (5-11, 248, 3)				
QB	7	BEN ROETHLISBERGER (6-5, 240, 14)	3	Landry Jones (6-4, 225, 5)	5	<u>Joshua Dobbs (6-3, 216, R)</u>
WR	10	MARTAVIS BRYANT (6-4, 211, 3)	88	Darrius Heyward Bey (6-2, 210, 9)	11	Justin Hunter (6-4, 203, 5)

### **DEFENSE**

LDE	97	CAMERON HEYWARD (6-5, 295, 7)	96	L.T. Walton (6-5, 305, 3)		
NT	79	JAVON HARGRAVE (6-2, 305, 2)	93	Daniel McCullers (6-7, 352, 4)		
RDE	91	STEPHON TUITT (6-6, 303, 4)	94	Tyson Alualu (6-3, 304, 8)		
LOLB	48	BUD DUPREE (6-4, 269, 3)	56	Anthony Chickillo (6-3, 255, 3)	55	Arthur Moats (6-0, 246, 8)
LILB	51	SEAN SPENCE (5-11, 231, 5)	54	L.J. Fort (6-0, 232,3)		
RILB	98	VINCE WILLIAMS (6-1, 233, 5)	44	Tyler Matakevich (6-1, 235, 2)		
ROLB	<u>90</u>	T.J. WATT (6-4, 252, R)				
LCB	21	JOE HADEN (5-11, 195, 8)	24	Coty Sensabaugh (5-11, 187, 6)	31	Mike Hilton (5-9, 184, 1)
FS	23	MIKE MITCHELL (6-1, 221, 9)	27	J.J Wilcox (6-0, 212, 5)		
SS	28	SEAN DAVIS (6-1, 202, 2)	20	Robert Golden (5-11, 202, 6)		
RCB	25	ARTIE BURNS (6-0, 197, 2)	22	William Gay (5-10, 187, 11)	<u>29</u>	Brian Allen (6-3, 215, R)
					<u>34</u>	Cameron Sutton (5-11, 188, R)

### **SPECIAL TEAMS**

Р	4	JORDAN BERRY (6-5, 195, 3)				
K	9	CHRIS BOSWELL (6-2, 185, 3)				
LS	57	KAMERON CANADAY (6-4, 245, 1)				
Н	4	JORDAN BERRY (6-5, 195, 3)				
KR	<u>19</u>	JUJU SMITH-SCHUSTER (6-1, 215, R)	25	Artie Burns (6-0, 197, 2)	33	Fitzgerald Toussaint (5-9, 204, 4)
PR	84	ANTONIO BROWN (5-10, 181, 8) - OR -	17	Eli Rogers (5-10, 187, 3)		

### • Rookie

Tyson Alualu	(AH-loo AH-loo)
Le'Veon Bell	.(Lay-vee-on)
Anthony Chickillo	.(Chick-ill-oh)
Matt Feiler	.(Fy-ler)
Ramon Foster	.(Ruh-moan)
Javon Hargrave	.(Jay-von)
Tyler Matakevich	.(Matt-uh-kev-ich)
Ben Roethlisberger	.(Roth-lis-ber-ger)
Stephon Tuitt	(Steff-on Too-it)
Stevan Ridely	.(Stephen)

#### PITTSBURGH STEELERS 2017 ALPHABETICAL ROSTER

		FIII	JOD	UK	<u> </u>			CO ZUIT ALPHA	ABETICAL RUSTER		
NO	NAME	POS	HT	WT	DOB	AGE	EXP	COLLEGE	BIRTHPLACE	HOW ACQ	2017 GP/GS
29	Allen, Brian	CB	6-3	215	10/21/93	24	R	Utah	La Marque, TX	D5 '17	10/0
94	Alualu, Tyson	DE	6-3	304	05/12/87	30	8	California	Honolulu, HI	UFA '17 (JAX)	16/5
26	Bell, Le'Veon	RB	6-1		02/18/92	25	5	Michigan State	Reynoldsburg, OH	D2 '13 ` ´	15/15
4	Berry, Jordan	Р	6-5		03/18/91	26	3	Eastern Kentucky	Melbourne, Victoria, Australia	FA '15	16/0
9	Boswell, Chris	K	6-2		03/16/91	26	3	Rice	Fort Worth, TX	FA '15	16/0
84	Brown, Antonio	WR	5-10		07/10/88	29	8	Central Michigan	Miami, FL	D6b '10	14/14
10	Bryant, Martavis	WR	6-4		12/20/91	26	3	Clemson	Calhoun Falls, SC	D4 '14	15/8
25	Burns, Artie	CB	6-0	197	05/01/95	22	2	Miami (FL)	Miami, FL	D1 '16	16/16
57	Canaday, Kameron	LS	6-4	245	08/20/92	25	1	Portland State	Eugene, OR	FA '17	16/0
56	Chickillo, Anthony	LB	6-3	255	12/10/92	25	3	Miami (FL)	Tampa, FL	D6b '15	16/2
28	Davis, Sean	S	6-1		10/23/93	24	2	Maryland	Washington, DC	D2 '16	16/16
66	DeCastro, David	G	6-5		01/11/90	28	6	Stanford	Bellevue, WA	D1 '12	15/15
5	Dobbs, Joshua	QB	6-3		01/26/95	22	R	Tennessee	Alpharetta, GA	D4 '17	0/0
									•		
48	Dupree, Bud	LB	6-4		02/12/93	24	3	Kentucky	Macon, GA	D1 '15	15/15
71	Feiler, Matt	OT	6-6			25	1	Bloomsburg (PA)	Strasburg, PA	FA '16	4/1
67	Finney, B.J.	C/G	6-4	318	10/26/91	26	2	Kansas State	Wichita, KS	UDFA '15	14/4
54	Fort, L.J.	LB	6-0	232	01/03/90	28	3	Northern Iowa	Granite City, IL	FA '17	15/0
73	Foster, Ramon	G	6-5	328	01/07/86	32	9	Tennessee	Henning, TN	UDFA '09	14/14
22	Gay, William	СВ	5-10		01/01/85	33	11	Louisville	Tallahassee, FL	FA '13	16/1
77	Gilbert, Marcus	OT	6-6		02/15/88	29	7	Florida	Fort Lauderdale, FL	D2 '11	7/7
		S				27	6				16/2
20	Golden, Robert		5-11		09/13/90			Arizona	Fresno, CA	UDFA '12	
85	Grimble, Xavier	TE	6-4	261	09/22/92	25	2	USC	Las Vegas, NV	FA '15	15/2
21	Haden, Joe	CB	5-11		04/14/89	28	8	Florida	Fort Washington, MD	FA'17	11/11
79	Hargrave, Javon	DT	6-2	305	02/07/93	24	2	South Carolina State	Salisbury, NC	D3 '16	16/12
65	Hawkins, Jerald	OT	6-6	305	10/16/93	24	2	LSU	Baldwin, LA	D4 '16	5/1
97	Heyward, Cameron	DE	6-5	295	05/06/89	28	7	Ohio State	Pittsburgh, PA	D1 '11	15/15
88	Heyward-Bey, Darrius	WR	6-2		02/26/87	30	9	Maryland	Silver Spring, MD	UFA '14 (IND)	16/0
		CB	5-9			23	1	•		FA '16	
31	Hilton, Mike				03/09/94			Mississippi	Fayetteville, GA		16/4
74	Hubbard, Chris	C/G	6-4		04/23/91	26	4	UAB	Columbus, GA	UDFA '13	15/9
11	Hunter, Justin	WR	6-4	203	05/20/91	26	5	Tennessee	Virginia Beach, VA	UFA '17 (BUF)	7/1
81	James, Jesse	TE	6-7	261	06/04/94	23	3	Penn State	Glassport, PA	D5 '15	16/14
3	Jones, Landry	QB	6-4	225	04/04/89	28	5	Oklahoma	Artesia, NM	D4b '13	2/1
44	Matakevich, Tyler	LB	6-1	235	12/22/92	25	2	Temple	Stratford, CT	D7b '16	15/0
93	McCullers, Daniel	DT	6-7		08/11/92	25	4	Tennessee	Raleigh, NC	D6b '14	4/0
89	McDonald, Vance	TE	6-4		06/13/90	27	5	Rice	Winnie, TX	TR'17 (SF)	10/7
										, ,	
23	Mitchell, Mike	S	6-1	221	06/10/87	30	9	Ohio	Fort Thomas, KY	UFA '14 (CAR)	13/12
55	Moats, Arthur	LB	6-0			29	8	James Madison	Portsmouth, VA	UFA '14 (BUF)	14/0
45	Nix, Roosevelt	FB	5-11	248	03/30/92	25	3	Kent State	Reynoldsburg, OH	FA '15	16/4
53	Pouncey, Maurkice	С	6-4	304	07/24/89	28	8	Florida	Lakeland, FL	D1 '10	15/15
38	Ridley, Stevan	RB	5-11	220	01/27/89	28	6	LSU	Natchez, MS	FA '17	2/1
7	Roethlisberger, Ben	QB	6-5	240	03/02/82	35	14	Miami (OH)	Findlay, OH	D1 '04	15/15
17	Rogers, Eli	WR	5-10		12/23/92	25	3	Louisville	Miami, FL	UDFA '15	14/4
	-	CB									14/4
24	Sensabaugh, Coty		5-11		11/15/88	29	6	Clemson	Kingsport, TN	UFA '17 (NYG)	
19	Smith-Schuster, JuJu	WR	6-1		11/22/96	21	R	USC	Long Beach, CA	D2 '17	14/7
51	Spence, Sean	LB	5-11		07/07/90	27	5	Miami	Miami, FL	FA'17	4/4
34	Sutton, Cameron	CB	5-11	188	02/27/95	22	R	Tennessee	Jonesboro, GA	D3a '17	5/1
33	Toussaint, Fitzgerald	RB	5-9	204	05/04/90	27	4	Michigan	Youngstown, OH	FA '17	6/0
91	Tuitt, Stephon	DE	6-6	303	05/23/93	24	4	Notre Dame	Miami, FL	D2 '14	12/12
78	Villanueva, Alejandro	OT	6-9		09/22/88	29	3	Army	Meridian, MS	FA '14	16/16
96	Walton, L.T.	DE	6-5		03/31/92	25	3	Central Michigan	Clinton Township, MI	D6a '15	10/0
	•	LB						•	• •		
90	Watt, T.J.		6-4		10/11/94	23	R	Wisconsin	Pewaukee, WI	D1 '17	15/15
27	Wilcox, J.J.	S	6-0		02/14/91	26	5	Georgia Southern	Cairo, GA	TR'17 (TB)	11/1
98	Williams, Vince	LB	6-1	233	12/27/89	28	5	Florida State	Davenport, FL	D6b '13	16/16
PRAC	TICE SQUAD										
37	Dangerfield, Jordan	S	5-11	199	12/25/90	27	2	Towson	Elmont, NY	FA '15	0/0
61	Friend, Kyle	C			04/03/94	23	1	Temple	Harrisburg, PA	FA '17	0/0
95	Hooks, Lavon	DE			01/23/92	26	1	Mississippi	Atlanta, GA	FA '17	0/0
41	Huguenin, Farrington	LB	6-4		05/08/92	25	1	Kentucky	Columbia, SC	FA '17	0/0
57	Kelsey, Keith	LB	6-0		03/17/95	22	R	Louisville	Gainesville, FL	UDFA '17	0/0
80	McGee, Jake	TE	6-5			26	1	Flordia	Richmond, VA	FA '17	0/0
35	Phillips, Dashaun	CB	5-11	186	01/03/91	27	3	Tarleton State	Duncanville, TX	TR'17 (WAS)	0/0
13	Thomas, Justin	WR	5-11	185	03/15/94	23	R	Georgia Tech	Pratville, AL	UDFA '17	0/0
16	Tucker, Marcus	WR	5-10	190	05/24/92	25	1	Northern Michigan	Flint, MI	UDFA '16	0/0
39	Watson, Terrell	RB	6-1		08/22/93	24	1	Azusa Pacific	Los Angeles, CA	FA '17	9/0
00	Traiseri, Terreii		٠.		00/22/00			/ Lada / domo	200 / mgo.oo, o/ t		0,0
DE6-	RVE/DID NOT REPORT										
		•		040	00/40/04	00	-		Name OA	LIEA 147 (TEN)	0/0
30-D	Stafford, Daimion	S	6-1	∠18	02/18/91	26	5	Nebraska	Norco, CA	UFA '17 (TEN)	0/0
	RED RESERVE										
99	Adams, Keion	LB	6-2	245	06/08/95	22	R	Western Michigan	Salisbury, NC	D7 '17	0/0
30	Conner, James	RB	6-1	233	05/05/95	22	R	Pittsburgh	Erie, PA	D3b '17	14/0
34	Crawford, Antonio	СВ	5-10		02/02/94	23	R	West Virginia	Tampa, FL	UFDA'17	0/0
38	Ducre, Greg	СВ			01/22/92	25	2	Washington	Los Angeles, CA	FA'17	0/0
46-D	Galambos, Matt	LB	6-1		03/21/95	22	R	Pittsburgh	Collingdale, PA	UDFA '17	0/0
62	Matthews, Mike	C	6-2		03/21/93	23	1	Texas A&M	Sugar Land, TX	FA '17	0/0
									•		
50	Shazier, Ryan	LB	6-1	230	09/06/92	25	4	Ohio State	Fort Lauderdale, FL	D1 '14	12/12
								nce Includes 2017 Season Players on Active Roster			

Number of Players on Active Roster: 53

Head Coach: Assistant Coaches:

Mike Tomlin

John Mitchell (Asst. Head Coach/Defensive Line); Todd Haley (Offensive Coordinator); Keith Butler (Defensive Coordinator); Danny Smith (Special Teams Coordinator); James Daniel (Tight Ends); Randy Fichtner (Quarterbacks); Carnell Lake (Defensive Backs); Richard Mann (Wide Receivers); Mike Munchak (Offensive Line); Jerry Olsavsky (Inside Linebackers); Joey Porter (Outside Linebackers); James Saxon (Running Backs); Shaun Sarrett (Offensive Asst.); Steve Meyer (Coaching Asst.); Daniel Martin Rooney (Coaching Asst.); Garrett Giemont (Conditioning Coordinator); Marcel Pastoor (Conditioning Asst.)

### PITTSBURGH STEELERS 2017 NUMERICAL ROSTER

No			F							RICAL ROSTER		
Berny, Journal	NO	NAME	POS	HT	WT	DOB				BIRTHPLACE	HOW ACQ	2017 GP/GS
50	3	Jones, Landry	QB	6-4	225	04/04/89	28	5	Oklahoma	Artesia, NM	D4b '13	2/1
7	4	Berry, Jordan	Р	6-5	195	03/18/91	26	3	Eastern Kentucky	Melbourne, Victoria, Australia	FA '15	16/0
98 Brosell, Chiral 99 Broyant, Mariane 99 Broy	5	Dobbs, Joshua	QB	6-3	216	01/26/95	22	R	Tennessee	Alpharetta, GA	D4 '17	0/0
10   System, Materiane  WR   64   11   12009   20   30   Cemmon   Carbourn Fale, S.C.   D4   14   158   158   158   158   158   20   20   20   20   20   20   20   2	7	Roethlisberger, Ben	QB	6-5	240	03/02/82	35	14	Miami (OH)	Findlay, OH	D1 '04	15/15
10   System, Materiane  WR   64   11   12009   20   30   Cemmon   Carbourn Fale, S.C.   D4   14   158   158   158   158   158   20   20   20   20   20   20   20   2	9	Boswell, Chris	K	6-2	185	03/16/91	26	3	Rice	Fort Worth, TX	FA '15	16/0
1	10		WR	6-4	211	12/20/91	26	3	Clemson		D4 '14	15/8
1.   Rogers, E.F.   WR   6-10 187 1275-287   27   41-44												
10   Smith-Schuster, July		,									, ,	
20		•										
21   Holon, Mailer   College   Col												
22   Say, William   CB   5-11   187 010/185   20   11   Lauisville   Tathuisseer, FL   FA-13   167   13/12   24   Santabaugh, Coty   CB   5-11   187 111/1698   20   0   Chemstorn   CRUPAT												
23										9 .		
24 Semanbaugh, Copy CB Sp.11 187 11/15/88 29 6 Clemson Knapsont, TN UPA 17 (NYO) 14/4 62 Belt, Le'veon RB 6-1 225 (021692 28 5 Melmight), Masuri, FL D1-16 (1616) 1616 1616 1616 1616 1616 1616		* 1								,		
25   Bull, Le Yeon   R5   6-1   27   50   17   50   10   17   50   10   15   15   15   15   15   15		Mitchell, Mike		6-1	221	06/10/87			Ohio	Fort Thomas, KY	UFA '14 (CAR)	
25	24	Sensabaugh, Coty	CB	5-11	187	11/15/88	29	6	Clemson	Kingsport, TN	UFA '17 (NYG)	14/4
27   Wirkox, J.J.   S	25	Burns, Artie	CB	6-0	197	05/01/95	22	2	Miami (FL)	Miami, FL	D1 '16	16/16
27   Wirkox, J.J.   S	26	Bell, Le'Veon	RB	6-1	225	02/18/92	25	5	Michigan State	Reynoldsburg, OH	D2 '13	15/15
28   Davis, Samı   S	27	Wilcox, J.J.	S	6-0	212	02/14/91	26	5	Georgia Southern	Cairo, GA	TR'17 (TB)	11/1
29   Alen, Bafen   Cell   6.3   215   102/180   24   R   Unif   Land Manque, TX   D 5 '17   100									•		, ,	
15		,							•			
33   Suusani, Fitzgerald   RB   5-9   204   65,0496   27   4   Michigan   Youngstown, OH   FA 177   6.07     34   Sutino, Cameron   CB   5-11   120   01,27789   28   6   LSU   Natichez, MS   FA 177   2.01     35   Richiey, Shevan   RB   5-11   220   01,27789   28   6   LSU   Natichez, MS   FA 177   2.01     36   Richiey, Shevan   RB   5-11   220   01,27789   28   6   LSU   Natichez, MS   FA 177   2.01     35   Richiey, Shevan   FB   5-11   230   01,27789   27   5   Temphe   Starford, CT   D7h 16   15/0     36   Natichez, MS   FB   5-11   230   01,27789   27   5   Temphe   Starford, CT   D7h 16   15/0     37   Spenns, Sean   LB   5-11   230   01,7789   27   5   Milani   Maint   L   F1 17   44     35   Pouncey, Mourkice   C   6-4   304   07,7499   27   5   Milani   Maint   L   F1 17   44     36   Pouncey, Mourkice   C   6-4   304   07,7499   27   5   Milani   Maint   L   F1 17   44     37   Founcey, Mourkice   C   6-4   304   07,7499   27   5   Milani   Maint   L   F1 17   Temphe   Temph										• •		
Sutton, Camerion									• • • • • • • • • • • • • • • • • • • •	· ·		
Section   Sect		. •							•	•		
44 Manksevich, Tyler LB 6-1 235 12/22/82 25 2 Temple Stratford, CT D7b 16 15/0 15/4 5 Nix, Rosewelt FB 5-11 246 03/03/92 25 3 Kent State Reynotisburg, OH FA 115 16/4 48 Dupree, Bud LB 6-4 269 02/12/93 24 3 Kent Nix Manure, CR 15/15 15												
48   Nik. Roosevelt		• •										
Buyree, Buy   LB		Matakevich, Tyler		6-1						Stratford, CT		
Sepance, Sean	45	Nix, Roosevelt	FB	5-11	248	03/30/92	25	3	Kent State	Reynoldsburg, OH	FA '15	16/4
53   Pouncey, Maurikor   C	48	Dupree, Bud	LB	6-4	269	02/12/93	24	3	Kentucky	Macon, GA	D1 '15	15/15
Fort.L.   LB   6-0   232   01/03/80   28   3   Northern lowa   Granite City, IL   FA '17   15/0   55   Moats, Arthur   LB   6-0   6-0   6-0   7-14	51	Spence, Sean	LB	5-11	231	07/07/90	27	5	Miami	Miami, FL	FA'17	4/4
Fort.L.   LB   6-0   232   01/03/80   28   3   Northern lowa   Granite City, IL   FA '17   15/0   55   Moats, Arthur   LB   6-0   6-0   6-0   7-14		Pouncey, Maurkice	С	6-4	304	07/24/89	28				D1 '10	15/15
Both   Mosts Arthur   LB   6-0   246   G3/14/88   29   8   James Madison   Portsmouth, VA   UFA 14 (BUF)   14/0   14/0   14/0   16/0		* *		6-0								
56   Chckillo, Anthony   LB   6-3   255   121/092   25   3   Mami (FL)   Tampa, FL   D6b 15   16/2     57   Canaday, Kameroon   LS   6-4   245   69/2092   25   1   Portinal State   Eugene, OR   FA 17   16/0     68   Hawkins, Jeratid   OT   6-6   305   10/16/30   24   2   LSU   Batwin, LA   D4 1/6   5/1     67   Finney, B.J.   C/G   6-4   318   10/26/91   26   2   Kansas State   Wichia, KS   UDFA 1/5   14/4     73   Foster, Ramon   G   6-5   320   07/07/92   25   1   Bloomsburg (PA)   Strasburg, PA   FA 1/6   4/1     74   Hubbard, Chris   C/G   6-4   255   07/23/91   25   1   Bloomsburg (PA)   Strasburg, PA   FA 1/6   4/1     74   Hubbard, Chris   C/G   6-4   255   07/23/91   25   1   Bloomsburg (PA)   Strasburg, PA   FA 1/6   4/1     75   Foster, Ramon   G   6-5   320   07/27/98   25   1   Bloomsburg (PA)   Strasburg, PA   FA 1/6   4/1     76   Hubbard, Chris   C/G   6-4   300   07/17/98   25   1   Bloomsburg (PA)   Strasburg, PA   FA 1/6   4/1     77   Gibbert, Marcus   OT   6-6   330   07/15/98   29   7   Foinda   Fort Lauderdale, FL   D2 1/1   7/7     78   Villanueva, Jalajandro   OT   6-6   330   07/25/88   29   3   Army   Meridian, MS   FA 1/4   16/16     79   Hargrava, Javon   DT   6-2   305   02/07/83   24   2   South Carolina State   Salabury, NC   D3 1/6   16/14     81   James, Jesses   TE   6-7   60   60/40/44   23   3   Penn State   Glassport, PA   D5 1/5   16/14     83   Grimble, Xaire   TE   6-4   60   09/22/82   25   2   USC   Las Vegas, NY   FA 1/5   15/2     83   Heyward-Bay, Darrius   WR   6-2   270   02/26/87   30   9   Manyland   Silver Spring, MD   UFA 1/4 (IND)   16/0     94   Malott, Jivson   DE   6-3   305   03/13/22   25   2   USC   Las Vegas, NY   FA 1/5 (IND)   16/0     95   McCullers, Daniel   DT   6-7   325   08/11/32   25   2   USC   Las Vegas, NY   FA 1/5 (IND)   16/0     96   McCullers, Daniel   DT   6-7   325   08/11/32   25   2   USC   Las Vegas, NY   FA 1/5 (IND)   16/0     97   Malott, Jivson   DE   6-3   305   03/13/22   25   2   USC   Las Vegas, NY   FA 1/5 (IND)   16/0										**		
FA 10		,										
Beal New Name									. ,	• •		
Be DeCastro, David   G		• '								9 .		
Finney, B.J.   C/G   6-4 318   10/26/91   26   2   Kansas State   Wichita, KS   UDFA 15   14/4   14/14   14/14   17   Foster, Ramon   G   6-5 328   01/07/86 32   9   Tennessee   Henning, TN   UDFA 09   14/14   14												
Feller, Matt		DeCastro, David		6-5								
Foster, Ramon   G   6-5 328   01/07/86 32   9   Tennessee   Henring, TN   UDFA 19   14/14	67	Finney, B.J.	C/G	6-4	318	10/26/91	26		Kansas State	Wichita, KS	UDFA '15	
Hubbard, Chris	71	Feiler, Matt	OT	6-6	330	07/07/92	25	1	Bloomsburg (PA)	Strasburg, PA	FA '16	4/1
77   78   Villanues   Alejandro   OT   6-6   30   02/15/88   29   7   Florida   Fort Lauderdale, FL   D2   11   77   78   Villanues Alejandro   OT   6-2   30.6   32/16/88   29   3   Ammy   Meridan, MS   FA   14   16/16   16/14   16/14	73	Foster, Ramon	G	6-5	328	01/07/86	32	9	Tennessee	Henning, TN	UDFA '09	14/14
77   78   Villanueza, Alejandro   77   6-6   320   02/15/88   29   7   Florida   Fort Lauderdale, FL   D2   11   77   78   Villanueza, Alejandro   07   6-9   320   02/25/88   29   3   Army   Merdian, MS   FA   14   16/16   16/16   16/12   14   14/14   16/16   16/14   16/14	74	Hubbard, Chris	C/G	6-4	295	04/23/91	26	4	UAB	Columbus, GA	UDFA '13	15/9
78	77		OT	6-6	330	02/15/88	29	7	Florida		D2 '11	7/7
Hargrave, Javon												
B1									,			
Brown, Antonio		•								•		
85         Grimble, Xavier         TE         6-4         261         09/22/92         25         2         USC         Las Vegas, NV         FA '15         15/2           88         Heyward-Bey, Darrius         WR         6-2         210         02/26/87         30         9         Maryland         Silver Spring, MD         UFA '14 (IND)         16/0           99         McDonald, Vance         TE         6-4         267         06/13/90         27         5         Rice         Winnle, TX         TR'17 (SF)         10/7           90         Watt, T.J.         LB         6-4         252         10/11/94         23         R         Visconsin         Pewaukee, WI         D1 '17         15/15           91         Tuit, Stephon         DE         6-6         303         05/12/87         30         81/16/16         16/16         16/16         16/16         18/16/16         16/16/16 <td></td> <td></td> <td></td> <td></td> <td></td> <td></td> <td></td> <td></td> <td></td> <td>• •</td> <td></td> <td></td>										• •		
88         Heyward-Bey, Darrius         WR         6-2         210         02/26/87         30         9         Manyland         Silver Spring, MD         UFA 14 (IND)         16/0           89         McDonald, Vance         TE         6-4         267 (6/13/90)         27         5         Rice         Winnie, TX         TR'17 (SF)         10/7           90         Watt, T.J.         LB         6-4         252 10/11/94         23         R         Wisconsin         Pewaukee, WI         D1 '17         15/15           91         Tuitt, Stephon         DE         6-3         303         08/21/98         24         4         Notre Dame         Milami, FL         D2 '14         12/12           93         McCullers, Daniel         DT         6-7         352 (8/11/92)         25         4         Tennessee         Raleigh, NC         D6b '14         4/0           94         Walton, L.T.         DE         6-5         305 (3/31/92)         25         3         Central Michigan         Honoulul, HI         UFA '17 (JAX)         16/6           96         Walton, L.T.         DE         6-5         295 (5/06/89)         28         7         Ohio State         Prittsburgh, PA         D1 '11         15/15		,							9			
88   McDonald, Vance   TE   6-4   267   06/13/90   27   5   8   Rice   Winnie, TX   TR-17 (SF)   10/7   10/7   15/15   10/7   10/7   15/15   10/7   10/7   15/15   10/7   10/7   15/15   10/7   10/7   15/15   10/7   10/7   15/15   10/7   10/7   15/15   10/7   10/7   15/15   10/7										•		
Watt, T.J.									•	1 0,	` '	
Tuit, Stephon   DE   6-6, 303   05/23/93   24   4   Notre Dame   Miami, FL   D2 '14   12/12   12/12   13/14   McCullers, Daniel   DT   6-7   352   08/11/92   25   4   Tennessee   Raleigh, NC   D6b '14   4/05		,										
33   McCullers, Daniel   DT   6-7   352   08/11/92   25   4   Tennessee   Raleigh, NC   D6b '14   4/0     40   Alualu, Tyson   DE   6-3   304   05/12/87   30   8   California   Honolulu, HI   UFA '17 (JAX)   16/5     59   Walton, L.T.   DE   6-5   305   03/31/92   25   3   Central Michigan   Clinton Township, MI   D6a '15   10/0     97   Heyward, Cameron   DE   6-5   295   05/06/99   28   7   Ohio State   Pittsburgh, PA   D1 '11   15/15     98   Williams, Vince   LB   6-1   233   12/27/89   28   5   Florida State   Davenport, FL   D6b '13   16/16     PRACTICE SQUAD	90	Watt, T.J.	LB	6-4	252	10/11/94	23	R	Wisconsin	Pewaukee, WI	D1 '17	15/15
94         Alualu, Tyson         DE         6-3         304         05/12/87         30         8         California         Honolulu, HI         UFA '17 (JAX)         16/5           96         Walton, L.T.         DE         6-5         305         03/31/92         25         3         Central Michigan         Clinton Township, MI         D6a '15         10/0           97         Heyward, Cameron         DE         6-5         295         05/06/89         28         7         Ohio State         Pittsburgh, PA         D1 '11         15/15         15/15         98         Williams, Vince         LB         6-1         233         12/27/89         28         5         Florida State         Davenport, FL         D6b '13         16/16           PRACTICE SQUAD           13         Thomas, Justin         WR         5-11         185         03/15/94         23         R         Georgia Tech         Pratville, AL         UDFA '17         0/0           16         Tucker, Marcus         WR         5-11         180         01/26/92         25         1         Northern Michigan         Flint, MI         UDFA '17         0/0         0/0         0/0         0.0         0.0         0.0         0.0	91	Tuitt, Stephon	DE	6-6	303	05/23/93	24	4	Notre Dame	Miami, FL	D2 '14	12/12
96 Walton, Ĺ.T. DE 6-5 305 03/31/92 25 3 Central Michigan Clinton Township, MI D6a '15 10/0 97 Heyward, Cameron DE 6-5 295 05/06/89 28 7 Ohio State Pittsburgh, PA D1 '11 15/15 15/15 98 Williams, Vince LB 6-1 233 12/27/89 28 5 Florida State Davenport, FL D6b '13 16/16 PRACTICE SQUAD  13 Thomas, Justin WR 5-11 185 03/15/94 23 R Georgia Tech Pratville, AL UDFA '17 0/0 16 Tucker, Marcus WR 5-10 190 05/24/92 25 1 Northern Michigan Flint, MI UDFA '16 0/0 35 Phillips, Dashaun CB 5-11 186 01/03/91 27 2 Towson Elmont, NY FA '15 0/0 39 Watson, Terrell RB 6-1 240 08/22/93 24 1 Azusa Pacific Los Angeles, CA FA '17 9/0 41 Huguenin, Farrington LB 6-4 268 05/08/92 25 1 Kentucky Columbia, SC FA '17 0/0 61 Friend, Kyle C 6-2 305 04/03/94 23 1 Temple Harrisburg, PA FA '17 0/0 61 Friend, Kyle C 6-2 305 04/03/94 23 1 Temple Harrisburg, PA FA '17 0/0 80 McGee, Jake TE 6-5 250 09/19/91 26 1 Flordia Richmond, VA FA '17 0/0 80 McGee, Jake TE 6-5 250 09/19/91 26 1 Flordia Richmond, VA FA '17 0/0 80 McGee, Jake TE 6-5 250 09/19/91 26 1 Flordia Richmond, VA FA '17 0/0 34 Crawford, Antonio CB 5-10 184 02/02/94 23 R West Virginia Tampa, FL UDFA '17 0/0 46-D Galambos, Matt LB 6-1 230 03/02/92 25 R Pittsburgh Collingdale, PA UDFA '17 0/0 50 Shazier, Ryan LB 6-1 230 03/06/92 25 V Washington Los Angeles, CA FA '17 0/0 60 Shazier, Ryan LB 6-2 245 06/06/95 22 R Western Michigan Fire, PA D3b '17 14/0 10/0 10/0 10/0 10/0 10/0 10/0 10/0	93	McCullers, Daniel	DT	6-7	352	08/11/92	25	4	Tennessee	Raleigh, NC	D6b '14	4/0
96 Walton, Ĺ.T. DE 6-5 305 03/31/92 25 3 Central Michigan Clinton Township, MI D6a 15 10/0 97 Heyward, Cameron DE 6-5 295 05/06/89 28 7 Ohio State Pittsburgh, PA D1 '11 15/15 15/15 98 Williams, Vince LB 6-1 233 12/27/89 28 5 Florida State Davenport, FL D6b '13 16/16 PRACTICE SQUAD  PRACTICE SQUAD  13 Thomas, Justin WR 5-11 185 03/15/94 23 R Georgia Tech Pratville, AL UDFA '17 0/0 16 Tucker, Marcus WR 5-10 190 05/24/92 25 1 Northern Michigan Flint, MI UDFA '16 0/0 35 Phillips, Dashaun CB 5-11 186 01/03/91 27 3 Tarleton State Duncanville, TX TR'17 (WAS) 0/0 37 Dangerfield, Jordan S 5-11 199 12/25/90 27 2 Townson Elmont, NY FA '15 0/0 39 Watson, Terrell RB 6-1 240 08/22/93 24 1 Azusa Pacific Los Angeles, CA FA '17 9/0 41 Huguenin, Farrington LB 6-4 268 05/08/92 25 1 Kentucky Columbia, SC FA '17 0/0 61 Friend, Kyle C 6-2 305 04/03/94 23 1 Temple Harrisburg, PA FA '17 0/0 80 McGee, Jake TE 6-5 250 09/19/91 26 1 Flordia Richmond, VA FA '17 0/0 80 McGee, Jake TE 6-5 250 09/19/91 26 1 Flordia Richmond, VA FA '17 0/0 85 Hooks, Lavon DE 6-3 312 01/23/92 26 1 Mississippi Atlanta, GA FA '17 0/0 34 Crawford, Antonio CB 5-10 184 02/02/94 23 R West Virginia Tampa, FL UDFA '17 0/0 36 Ducre, Greg CB 5-10 183 01/27/92 25 2 Washington Los Angeles, CA FA '17 0/0 36 Ducre, Greg CB 5-10 183 01/27/92 25 2 Washington Los Angeles, CA FA '17 0/0 38 Ducre, Greg CB 5-10 183 01/27/92 25 2 Washington Los Angeles, CA FA '17 0/0 36 Ducre, Greg CB 5-10 183 01/27/92 25 2 Washington Los Angeles, CA FA '17 0/0 50 Shazier, Ryan LB 6-1 230 09/06/92 25 4 Ohio State Fort Lauderdale, FL DUFA '17 0/0 50 Shazier, Ryan LB 6-2 245 06/08/95 22 R Western Michigan Sugar Land, TX FA '17 0/0 59 Adams, Keiton LB 6-2 245 06/08/95 22 R Western Michigan Salisbury, NC D7 '17 0/0	94	Alualu, Tyson	DE	6-3	304	05/12/87	30	8	California	Honolulu, HI	UFA '17 (JAX)	16/5
PRACTICE SQUAD	96	Walton, L.T.	DE	6-5	305	03/31/92	25	3	Central Michigan	Clinton Township, MI	D6a '15 `	10/0
PRACTICE SQUAD   13   Thomas, Justin   WR   5-11   185   03/15/94   23   R   Georgia Tech   Pratville, AL   UDFA '17   0/0   16   Tucker, Marcus   WR   5-10   190   05/24/92   25   1   Northern Michigan   Flint, MI   UDFA '16   0/0   37   Dangerfield, Jordan   S   5-11   186   01/03/91   27   3   Tarleton State   Duncanville, TX   TR'17 (WAS)   0/0												
PRACTICE SQUAD           13         Thomas, Justin         WR         5-11         185         03/15/94         23         R         Georgia Tech         Pratville, AL         UDFA '17         0/0           16         Tucker, Marcus         WR         5-10         190         05/24/92         25         1         Northern Michigan         Flint, MI         UDFA '16         0/0           35         Phillips, Dashaun         CB         5-11         199         12/25/90         27         2         Towson         Elmont, NY         FA '15         0/0           37         Dangerfield, Jordan         S         5-11         199         12/25/90         27         2         Towson         Elmont, NY         FA '15         0/0           39         Watson, Terrell         RB         6-1         240         08/22/93         24         1         Azusa Pacific         Los Angeles, CA         FA '17         0/0           41         Huguenin, Farrington         LB         6-4         268         05/08/92         25         1         Kentucky         Columbia, SC         FA '17         0/0           61         Friend, Kyle         C         6-2         305         04/03/94		•								•		
13   Thomas, Justin   WR   5-11   185   03/15/94   23   R   Georgia Tech   Pratville, AL   UDFA '17   0/0     16   Tucker, Marcus   WR   5-10   190   05/24/92   25   1   Northern Michigan   Flint, MI   UDFA '16   0/0     35   Phillips, Dashaun   CB   5-11   186   01/03/91   27   3   Tarleton State   Duncanville, TX   TR'17 (WAS)   0/0     37   Dangerfield, Jordan   S   5-11   199   12/25/90   27   2   Towson   Elmont, NY   FA '15   0/0     39   Watson, Terrell   RB   6-1   240   08/22/93   24   1   Azusa Pacific   Los Angeles, CA   FA '17   9/0     41   Huguenin, Farrington   LB   6-4   268   05/08/92   25   1   Kentucky   Columbia, SC   FA '17   0/0     57   Kelsey, Keith   LB   6-0   233   03/17/95   22   R   Louisville   Gainesville, FL   UDFA '17   0/0     61   Friend, Kyle   C   6-2   305   04/03/94   23   1   Temple   Harrisburg, PA   FA '17   0/0     80   McGee, Jake   TE   6-5   250   09/19/91   26   1   Flordia   Richmond, VA   FA '17   0/0     70   RESERVE/DID NOT REPORT   30-D   Daimion Stafford   S   6-1   218   02/18/91   26   5   Nebraska   Norco, CA   UFA '17 (TEN)   0/0     80   Conner, James   RB   6-1   233   05/05/95   22   R   Pittsburgh   Erie, PA   D3b '17   14/0     46-D   Galambos, Matt   LB   6-1   239   03/21/95   22   R   Pittsburgh   Collingdale, PA   UDFA '17   0/0     30   Congreg   CB   5-10   183   01/22/92   25   2   Washington   Los Angeles, CA   FA '17   0/0     50   Shazier, Ryan   LB   6-1   230   09/06/95   22   R   Pittsburgh   Sugar Land, TX   FA '17   0/0     61   Mathews, Mike   C   6-2   300   01/27/94   23   1   Texas A&M   Sugar Land, TX   FA '17   0/0     90   Adams, Keion   LB   6-2   245   06/08/95   22   R   West Virgina   Salisbury, NC   D7 '17   0/0	00	vimarrio, virio		٠.	200	12/21/00	20	·	Tionaa otato	Davonport, 1 L	D05 10	10/10
13   Thomas, Justin   WR   5-11   185   03/15/94   23   R   Georgia Tech   Pratville, AL   UDFA '17   0/0     16   Tucker, Marcus   WR   5-10   190   05/24/92   25   1   Northern Michigan   Flint, MI   UDFA '16   0/0     35   Phillips, Dashaun   CB   5-11   186   01/03/91   27   3   Tarleton State   Duncanville, TX   TR'17 (WAS)   0/0     37   Dangerfield, Jordan   S   5-11   199   12/25/90   27   2   Towson   Elmont, NY   FA '15   0/0     39   Watson, Terrell   RB   6-1   240   08/22/93   24   1   Azusa Pacific   Los Angeles, CA   FA '17   9/0     41   Huguenin, Farrington   LB   6-4   268   05/08/92   25   1   Kentucky   Columbia, SC   FA '17   0/0     57   Kelsey, Keith   LB   6-0   233   03/17/95   22   R   Louisville   Gainesville, FL   UDFA '17   0/0     61   Friend, Kyle   C   6-2   305   04/03/94   23   1   Temple   Harrisburg, PA   FA '17   0/0     80   McGee, Jake   TE   6-5   250   09/19/91   26   1   Flordia   Richmond, VA   FA '17   0/0     70   RESERVE/DID NOT REPORT   30-D   Daimion Stafford   S   6-1   218   02/18/91   26   5   Nebraska   Norco, CA   UFA '17 (TEN)   0/0     80   Conner, James   RB   6-1   233   05/05/95   22   R   Pittsburgh   Erie, PA   D3b '17   14/0     46-D   Galambos, Matt   LB   6-1   239   03/21/95   22   R   Pittsburgh   Collingdale, PA   UDFA '17   0/0     30   Congreg   CB   5-10   183   01/22/92   25   2   Washington   Los Angeles, CA   FA '17   0/0     50   Shazier, Ryan   LB   6-1   230   09/06/95   22   R   Pittsburgh   Sugar Land, TX   FA '17   0/0     61   Mathews, Mike   C   6-2   300   01/27/94   23   1   Texas A&M   Sugar Land, TX   FA '17   0/0     90   Adams, Keion   LB   6-2   245   06/08/95   22   R   West Virgina   Salisbury, NC   D7 '17   0/0	DD AC	TICE SOLIAD										
Tucker, Marcus			V4/D		405	00/45/04		_		D	11054145	0.10
Section									•			
37 Dangerfield, Jordan S 5-11 199 12/25/90 27 2 Towson Elmont, NY FA '15 0/0 39 Watson, Terrell RB 6-1 240 08/22/93 24 1 Azusa Pacific Los Angeles, CA FA '17 9/0 41 Huguenin, Farrington LB 6-4 268 05/08/92 25 1 Kentucky Columbia, SC FA '17 0/0 57 Kelsey, Keith LB 6-0 233 03/17/95 22 R Louisville Gainesville, FL UDFA '17 0/0 61 Friend, Kyle C 6-2 305 04/03/94 23 1 Temple Harrisburg, PA FA '17 0/0 80 McGee, Jake TE 6-5 250 09/19/91 26 1 Flordia Richmond, VA FA '17 0/0 95 Hooks, Lavon DE 6-3 312 01/23/92 26 1 Mississippi Atlanta, GA FA '17 0/0  RESERVE/DID NOT REPORT 30-D Daimion Stafford S 6-1 218 02/18/91 26 5 Nebraska Norco, CA UFA '17 (TEN) 0/0  INJURED RESERVE 30 Conner, James RB 6-1 233 05/05/95 22 R Pittsburgh Erie, PA D3b '17 14/0 46-D Galambos, Matt LB 6-1 239 03/21/95 22 R Pittsburgh Collingdale, PA UDFA '17 0/0 46-D Galambos, Matt LB 6-1 239 03/21/95 22 R Pittsburgh Collingdale, PA UDFA '17 0/0 38 Ducre, Greg CB 5-10 183 01/22/92 25 2 Washington Los Angeles, CA FA '17 0/0 50 Shazier, Ryan LB 6-1 230 09/06/92 25 4 Ohio State Fort Lauderdale, FL D1 '14 12/12 62 Matthews, Mike C 6-2 300 01/12/194 23 1 Texas A&M Sugar Land, TX FA '17 0/0 99 Adams, Keion LB 6-2 245 06/08/95 22 R Western Michigan Salisbury, NC D7 '17 0/0		,										
39         Watson, Terrell         RB         6-1         240         08/22/93         24         1         Azusa Pacific         Los Angeles, CA         FA '17         9/0           41         Huguenin, Farrington         LB         6-4         268         05/08/92         25         1         Kentucky         Columbia, SC         FA '17         0/0           57         Kelsey, Keith         LB         6-0         233         03/17/95         22         R         Louisville         Gainesville, FL         UDFA '17         0/0           61         Friend, Kyle         C         6-6-2         305         04/03/94         23         1         Temple         Harrisburg, PA         FA '17         0/0           80         McGee, Jake         TE         6-5         250         09/19/91         26         1         Flordia         Richmond, VA         FA '17         0/0           RESERVE/DID NOT REPORT         30-D         Daimion Stafford         S         6-1         218         02/18/91         26         5         Nebraska         Norco, CA         UFA '17 (TEN)         0/0           INJURED RESERVE         30         Conner, James         RB         6-1											, ,	
41         Huguenin, Farrington         LB         6-4         268         05/08/92         25         1         Kentucky         Columbia, SC         FA '17         0/0           57         Kelsey, Keith         LB         6-0         233         03/17/95         22         R         Louisville         Gainesville, FL         UDFA '17         0/0           61         Friend, Kyle         C         6-2         305         04/03/94         23         1         Temple         Harrisburg, PA         FA '17         0/0           80         McGee, Jake         TE         6-5         250         09/19/91         26         1         Flordia         Richmond, VA         FA '17         0/0           95         Hooks, Lavon         DE         6-3         312         01/23/92         26         1         Mississippi         Atlanta, GA         FA '17         0/0           RESERVE/DID NOT REPORT           30-D         Daimion Stafford         S         6-1         218         02/18/91         26         5         Nebraska         Norco, CA         UFA '17 (TEN)         0/0           INJURED RESERVE           30         Conner, James         RB         6-1	37	Dangerfield, Jordan	S	5-11	199	12/25/90	27	2	Towson	Elmont, NY	FA '15	0/0
57         Kelsey, Keith         LB         6-0         233         03/17/95         22         R         Louisville         Gainesville, FL         UDFA '17         0/0           61         Friend, Kyle         C         6-2         305         04/03/94         23         1         Temple         Harrisburg, PA         FA '17         0/0           80         McGee, Jake         TE         6-5         250         09/19/91         26         1         Flordia         Richmond, VA         FA '17         0/0           RESERVE/DID NOT REPORT           30-D         Daimion Stafford         S         6-1         218         02/18/91         26         5         Nebraska         Norco, CA         UFA '17 (TEN)         0/0           INJURED RESERVE           30         Conner, James         RB         6-1         233         05/05/95         22         R         Pittsburgh         Erie, PA         D3b '17         14/0           34- Crawford, Antonio         CB         5-10         184         02/02/94         23         R         West Virginia         Tampa, FL         UFDA'17         0/0           46-D Galambos, Matt         LB         6-1         239 <td< td=""><td>39</td><td>Watson, Terrell</td><td>RB</td><td>6-1</td><td>240</td><td>08/22/93</td><td>24</td><td>1</td><td>Azusa Pacific</td><td>Los Angeles, CA</td><td>FA '17</td><td>9/0</td></td<>	39	Watson, Terrell	RB	6-1	240	08/22/93	24	1	Azusa Pacific	Los Angeles, CA	FA '17	9/0
61 Friend, Kyle C 6-2 305 04/03/94 23 1 Temple Harrisburg, PA FA '17 0/0 80 McGee, Jake TE 6-5 250 09/19/91 26 1 Flordia Richmond, VA FA '17 0/0 95 Hooks, Lavon DE 6-3 312 01/23/92 26 1 Mississippi Atlanta, GA FA '17 0/0 Mississippi Atlanta, GA Ta '17 0/0 Mississippi Atlanta, GA Ta '17 0/0 Mississippi Atlanta, GA Ta '17 0/0 Missi	41	Huguenin, Farrington	LB	6-4	268	05/08/92	25	1	Kentucky	Columbia, SC	FA '17	0/0
80         McGee, Jake         TE         6-5         250         09/19/91         26         1         Flordia         Richmond, VA         FA '17         0/0           95         Hooks, Lavon         DE         6-3         312         01/23/92         26         1         Mississippi         Atlanta, GA         FA '17         0/0           RESERVE/DID NOT REPORT           30-D Daimion Stafford         S         6-1         218         02/18/91         26         5         Nebraska         Norco, CA         UFA '17 (TEN)         0/0           INJURED RESERVE           30         Conner, James         RB         6-1         233         05/05/95         22         R         Pittsburgh         Erie, PA         D3b '17         14/0           34         Crawford, Antonio         CB         5-10         184         02/02/94         23         R         West Virginia         Tampa, FL         UFDA'17         0/0           46-D Galambos, Matt         LB         6-1         239         03/21/95         22         R         Pittsburgh         Collingdale, PA         UDFA '17         0/0           38         Ducre, Greg         CB         5-10         183 <t< td=""><td>57</td><td>Kelsey, Keith</td><td>LB</td><td>6-0</td><td>233</td><td>03/17/95</td><td>22</td><td>R</td><td>Louisville</td><td>Gainesville, FL</td><td>UDFA '17</td><td>0/0</td></t<>	57	Kelsey, Keith	LB	6-0	233	03/17/95	22	R	Louisville	Gainesville, FL	UDFA '17	0/0
80         McGee, Jake         TE         6-5         250         09/19/91         26         1         Flordia         Richmond, VA         FA '17         0/0           95         Hooks, Lavon         DE         6-3         312         01/23/92         26         1         Mississippi         Atlanta, GA         FA '17         0/0           RESERVE/DID NOT REPORT           30-D Daimion Stafford         S         6-1         218         02/18/91         26         5         Nebraska         Norco, CA         UFA '17 (TEN)         0/0           INJURED RESERVE           30         Conner, James         RB         6-1         233         05/05/95         22         R         Pittsburgh         Erie, PA         D3b '17         14/0           34         Crawford, Antonio         CB         5-10         184         02/02/94         23         R         West Virginia         Tampa, FL         UFDA'17         0/0           46-D Galambos, Matt         LB         6-1         239         03/21/95         22         R         Pittsburgh         Collingdale, PA         UDFA '17         0/0           38         Ducre, Greg         CB         5-10         183 <t< td=""><td>61</td><td>Friend, Kyle</td><td>С</td><td>6-2</td><td>305</td><td>04/03/94</td><td>23</td><td>1</td><td>Temple</td><td>Harrisburg, PA</td><td>FA '17</td><td>0/0</td></t<>	61	Friend, Kyle	С	6-2	305	04/03/94	23	1	Temple	Harrisburg, PA	FA '17	0/0
95         Hooks, Lavon         DE         6-3         312         01/23/92         26         1         Mississippi         Atlanta, GA         FA '17         0/0           RESERVE/DID NOT REPORT           30-D         Daimion Stafford         S         6-1         218         02/18/91         26         5         Nebraska         Norco, CA         UFA '17 (TEN)         0/0           INJURED RESERVE           30         Conner, James         RB         6-1         233         05/05/95         22         R         Pittsburgh         Erie, PA         D3b '17         14/0           34         Crawford, Antonio         CB         5-10         184         02/02/94         23         R         West Virginia         Tampa, FL         UFDA'17         0/0           46-D         Galambos, Matt         LB         6-1         239         03/21/95         22         R         Pittsburgh         Collingdale, PA         UDFA '17         0/0           38         Ducre, Greg         CB         5-10         183         01/22/92         25         2         Washington         Los Angeles, CA         FA'17         0/0           50         Shazier, Ryan         LB         <									•	•		
RESERVE/DID NOT REPORT 30-D Daimion Stafford S 6-1 218 02/18/91 26 5 Nebraska Norco, CA UFA '17 (TEN) 0/0  INJURED RESERVE 30 Conner, James RB 6-1 233 05/05/95 22 R Pittsburgh Erie, PA D3b '17 14/0 34 Crawford, Antonio CB 5-10 184 02/02/94 23 R West Virginia Tampa, FL UFDA'17 0/0 46-D Galambos, Matt LB 6-1 239 03/21/95 22 R Pittsburgh Collingdale, PA UDFA '17 0/0 38 Ducre, Greg CB 5-10 183 01/22/92 25 2 Washington Los Angeles, CA FA'17 0/0 50 Shazier, Ryan LB 6-1 230 09/06/92 25 4 Ohio State Fort Lauderdale, FL D1 '14 12/12 62 Matthews, Mike C 6-2 300 01/27/94 23 1 Texas A&M Sugar Land, TX FA '17 0/0 99 Adams, Keion LB 6-2 245 06/08/95 22 R Western Michigan Salisbury, NC D7 '17 0/0		,										
30-D         Daimion Stafford         S         6-1         218         02/18/91         26         5         Nebraska         Norco, CA         UFA '17 (TEN)         0/0           INJURED RESERVE           30         Conner, James         RB         6-1         233         05/05/95         22         R         Pittsburgh         Erie, PA         D3b '17         14/0           34         Crawford, Antonio         CB         5-10         184         02/02/94         23         R         West Virginia         Tampa, FL         UFDA'17         0/0           46-D         Galambos, Matt         LB         6-1         239         03/21/95         22         R         Pittsburgh         Collingdale, PA         UDFA '17         0/0           38         Ducre, Greg         CB         5-10         183         01/22/92         25         2         Washington         Los Angeles, CA         FA'17         0/0           50         Shazier, Ryan         LB         6-1         230         09/06/92         25         4         Ohio State         Fort Lauderdale, FL         D1 '14         12/12           62         Matthews, Mike         C         6-2         300         01/27/94	55	riooks, Lavoii	DL	0.5	012	01/20/32	20		ινιιοσιοσιρρι	Adama, GA	173 17	0/0
30-D         Daimion Stafford         S         6-1         218         02/18/91         26         5         Nebraska         Norco, CA         UFA '17 (TEN)         0/0           INJURED RESERVE           30         Conner, James         RB         6-1         233         05/05/95         22         R         Pittsburgh         Erie, PA         D3b '17         14/0           34         Crawford, Antonio         CB         5-10         184         02/02/94         23         R         West Virginia         Tampa, FL         UFDA'17         0/0           46-D         Galambos, Matt         LB         6-1         239         03/21/95         22         R         Pittsburgh         Collingdale, PA         UDFA '17         0/0           38         Ducre, Greg         CB         5-10         183         01/22/92         25         2         Washington         Los Angeles, CA         FA'17         0/0           50         Shazier, Ryan         LB         6-1         230         09/06/92         25         4         Ohio State         Fort Lauderdale, FL         D1 '14         12/12           62         Matthews, Mike         C         6-2         300         01/27/94	DESE	DVE/DID NOT DEBORT										
INJURED RESERVE   30   Conner, James   RB   6-1   233   05/05/95   22   R   Pittsburgh   Erie, PA   D3b '17   14/0   34   Crawford, Antonio   CB   5-10   184   02/02/94   23   R   West Virginia   Tampa, FL   UFDA'17   0/0   46-D   Galambos, Matt   LB   6-1   239   03/21/95   22   R   Pittsburgh   Collingdale, PA   UDFA '17   0/0   38   Ducre, Greg   CB   5-10   183   01/22/92   25   2   Washington   Los Angeles, CA   FA'17   0/0   50   Shazier, Ryan   LB   6-1   230   09/06/92   25   4   Ohio State   Fort Lauderdale, FL   D1 '14   12/12   62   Matthews, Mike   C   6-2   300   01/27/94   23   1   Texas A&M   Sugar Land, TX   FA '17   0/0   99   Adams, Keion   LB   6-2   245   06/08/95   22   R   Western Michigan   Salisbury, NC   D7 '17   0/0			c	6.4	240	02/40/04	20	_	Nahraaka	Norse CA	LIEA MZ /TENN	0/0
30         Conner, James         RB         6-1         233         05/05/95         22         R         Pittsburgh         Erie, PA         D3b '17         14/0           34         Crawford, Antonio         CB         5-10         184         02/02/94         23         R         West Virginia         Tampa, FL         UFDA'17         0/0           46-D         Galambos, Matt         LB         6-1         239         03/21/95         22         R         Pittsburgh         Collingdale, PA         UDFA '17         0/0           38         Ducre, Greg         CB         5-10         183         01/22/92         25         2         Washington         Los Angeles, CA         FA'17         0/0           50         Shazier, Ryan         LB         6-1         230         09/06/92         25         4         Ohio State         Fort Lauderdale, FL         D1 '14         12/12           62         Matthews, Mike         C         6-2         300         01/27/94         23         1         Texas A&M         Sugar Land, TX         FA '17         0/0           99         Adams, Keion         LB         6-2         245         06/08/95         22         R         Western Michigan	3U-D	Daimion Staiford	5	p-1	۷۱۵	02/18/91	20	Э	inedraska	NOICO, CA	UFA I/ (IEN)	0/0
30         Conner, James         RB         6-1         233         05/05/95         22         R         Pittsburgh         Erie, PA         D3b '17         14/0           34         Crawford, Antonio         CB         5-10         184         02/02/94         23         R         West Virginia         Tampa, FL         UFDA'17         0/0           46-D         Galambos, Matt         LB         6-1         239         03/21/95         22         R         Pittsburgh         Collingdale, PA         UDFA '17         0/0           38         Ducre, Greg         CB         5-10         183         01/22/92         25         2         Washington         Los Angeles, CA         FA'17         0/0           50         Shazier, Ryan         LB         6-1         230         09/06/92         25         4         Ohio State         Fort Lauderdale, FL         D1 '14         12/12           62         Matthews, Mike         C         6-2         300         01/27/94         23         1         Texas A&M         Sugar Land, TX         FA '17         0/0           99         Adams, Keion         LB         6-2         245         06/08/95         22         R         Western Michigan	JA 1 1 1 -	IED DECERVE										
34         Crawford, Antonio         CB         5-10         184         02/02/94         23         R         West Virginia         Tampa, FL         UFDA'17         0/0           46-D         Galambos, Matt         LB         6-1         239         03/21/95         22         R         Pittsburgh         Collingdale, PA         UDFA '17         0/0           38         Ducre, Greg         CB         5-10         183         01/22/92         25         2         Washington         Los Angeles, CA         FA'17         0/0           50         Shazier, Ryan         LB         6-1         230         09/06/92         25         4         Ohio State         Fort Lauderdale, FL         D1 '14         12/12           62         Matthews, Mike         C         6-2         300         01/27/94         23         1         Texas A&M         Sugar Land, TX         FA '17         0/0           99         Adams, Keion         LB         6-2         245         06/08/95         22         R         Western Michigan         Salisbury, NC         D7 '17         0/0				_				_				
46-D         Galambos, Matt         LB         6-1         239         03/21/95         22         R         Pittsburgh         Collingdale, PA         UDFA '17         0/0           38         Ducre, Greg         CB         5-10         183         01/22/92         25         2         Washington         Los Angeles, CA         FA'17         0/0           50         Shazier, Ryan         LB         6-1         230         09/06/92         25         4         Ohio State         Fort Lauderdale, FL         D1 '14         12/12           62         Matthews, Mike         C         6-2         300         01/27/94         23         1         Texas A&M         Sugar Land, TX         FA '17         0/0           99         Adams, Keion         LB         6-2         245         06/08/95         22         R         Western Michigan         Salisbury, NC         D7 '17         0/0									9	*		
38         Ducre, Greg         CB         5-10         183         01/22/92         25         2         Washington         Los Angeles, CA         FA'17         0/0           50         Shazier, Ryan         LB         6-1         230         09/06/92         25         4         Ohio State         Fort Lauderdale, FL         D1 '14         12/12           62         Matthews, Mike         C         6-2         300         01/27/94         23         1         Texas A&M         Sugar Land, TX         FA '17         0/0           99         Adams, Keion         LB         6-2         245         06/08/95         22         R         Western Michigan         Salisbury, NC         D7 '17         0/0									•	• •		
50         Shazier, Ryan         LB         6-1         230         09/06/92         25         4         Ohio State         Fort Lauderdale, FL         D1 '14         12/12           62         Matthews, Mike         C         6-2         300         01/27/94         23         1         Texas A&M         Sugar Land, TX         FA '17         0/0           99         Adams, Keion         LB         6-2         245         06/08/95         22         R         Western Michigan         Salisbury, NC         D7 '17         0/0	46-D							R	o .	Collingdale, PA		
62 Matthews, Mike C 6-2 300 01/27/94 23 1 Texas A&M Sugar Land, TX FA '17 0/0 99 Adams, Keion LB 6-2 245 06/08/95 22 R Western Michigan Salisbury, NC D7 '17 0/0	38	Ducre, Greg	CB	5-10	183	01/22/92	25	2	Washington	Los Angeles, CA	FA'17	0/0
62 Matthews, Mike C 6-2 300 01/27/94 23 1 Texas A&M Sugar Land, TX FA '17 0/0 99 Adams, Keion LB 6-2 245 06/08/95 22 R Western Michigan Salisbury, NC D7 '17 0/0	50	Shazier, Ryan	LB	6-1	230	09/06/92	25	4	Ohio State	Fort Lauderdale, FL	D1 '14	12/12
99 Adams, Keion LB 6-2 245 06/08/95 22 R Western Michigan Salisbury, NC D7 '17 0/0			С	6-2	300	01/27/94	23	1	Texas A&M			0/0
, , , , , , , , , , , , , , , , , , ,		,										
		•								**		

Experience Includes 2017 Season Number of Players on Active Roster: 53

#### PITTSBURGH STEELERS 2017 POSITIONAL ROSTER

OFFENSE (25)

						•	(_0)		
: ACKS (3)	POS	нт	WT	DOB	AGE	EXP	COLLEGE	BIRTHPLACE	HOW ACQ
/ Jones	QB	6-4		04/04/89	28	5	Oklahoma	Artesia, NM	D4b '13
a Dobbs	QB	6-3		01/26/95	22	R	Tennessee	Alpharetta, GA	D4 '17
oethlisberger ACKS (4)	QB	6-5	240	03/02/82	35	14	Miami (OH)	Findlay, OH	D1 '04
on Bell	RB	6-1	225	02/18/92	25	5	Michigan State	Reynoldsburg, OH	D2 '13
rald Toussaint	RB	5-9	204	05/04/90	27	4	Michigan	Youngstown, OH	FA '17
n Ridley	RB	5-11		01/27/89	28	6	LSU	Natchez, MS	FA '17
velt Nix VERS (6)	FB	5-11	248	03/30/92	25	3	Kent State	Reynoldsburg, OH	FA '15
is Bryant	WR	6-4	211	12/20/91	26	3	Clemson	Calhoun Falls, SC	D4 '14
Hunter	WR	6-4		05/20/91	26	5	Tennessee	Virginia Beach, VA	UFA '17 (BUF)
gers	WR			12/23/92	25	3	Louisville	Miami, FL	UDFA '15
Smith-Schuster o Brown	WR WR	6-1		11/22/96 07/10/88	21 29	R 8	USC Control Michigan	Long Beach, CA Miami, FL	D2 '17 D6b '10
о Бюмп s Heyward-Bey				02/26/87	30	9	Central Michigan Maryland	Silver Spring, MD	UFA '14 (IND)
(3)	••••	0.2		02/20/07	00	·	maryiana	Girtor Opining, mis	0.7()
James	TE	6-7		06/04/94	23	3	Penn State	Glassport, PA	D5 '15
Grimble	TE	6-4		09/22/92	25	2	USC	Las Vegas, NV	FA '15
McDonald LINEMEN (9)	TE	6-4	267	06/13/90	27	5	Rice	Winnie, TX	TR'17 (SF)
ice Pouncey	С	6-4	304	07/24/89	28	8	Florida	Lakeland, FL	D1 '10
Hawkins	ОТ	6-6		10/16/93	24	2	LSU	Baldwin, LA	D4 '16
DeCastro	G	6-5		01/11/90	28	6	Stanford	Bellevue, WA	D1 '12
nney	C/G	6-4		10/26/91	26	2	Kansas State	Wichita, KS	UDFA '15
eiler n Foster	OT G	6-6 6-5		07/07/92 01/07/86	25 32	1 9	Bloomsburg (PA) Tennessee	Strasburg, PA Henning, TN	FA '16 UDFA '09
Hubbard	C/G	6-4		04/23/91	26	4	UAB	Columbus, GA	UDFA '13
s Gilbert	OT	6-6	330	02/15/88	29	7	Florida	Fort Lauderdale, FL	D2 '11
dro Villanueva	OT	6-9	320	09/22/88	29	3	Army	Meridian, MS	FA '14
						DEF	ENSE (25)		
LINEMEN (6)									
Hargrave	DT	6-2		02/07/93	24	2	South Carolina State	Salisbury, NC	D3 '16
on Tuitt	DE	6-6		05/23/93	24	4	Notre Dame	Miami, FL	D2 '14
McCullers	DT DE	6-7		08/11/92	25 30	4	Tennessee	Raleigh, NC	D6b '14
Alualu alton	DE	6-3 6-5		05/12/87 03/31/92	25	8	California Central Michigan	Honolulu, HI Clinton Township, MI	UFA '17 (JAX) D6a '15
ron Heyward	DE	6-5			28	7	Ohio State	Pittsburgh, PA	D1 '11
RS (8)									
Matakevich	LB	6-1		12/22/92	25	2	Temple	Stratford, CT	D7b '16
upree	LB LB	6-4		02/12/93 07/07/90	24 27	3 5	Kentucky Miami	Macon, GA	D1 '15 FA'17
Spence ort	LB	6-0		01/07/90	28	3	Northern Iowa	Miami, FL Granite City, IL	FA 17
Moats	LB	6-0		03/14/88	29	8	James Madison	Portsmouth, VA	UFA '14 (BUF)
ny Chickillo	LB	6-3	255	12/10/92	25	3	Miami (FL)	Tampa, FL	D6b '15
att	LB	6-4			23	R	Wisconsin	Pewaukee, WI	D1 '17
Williams BACKS (11)	LB	6-1	233	12/27/89	28	5	Florida State	Davenport, FL	D6b '13
t Golden	S	5-11	202	09/13/90	27	6	Arizona	Fresno, CA	UDFA '12
aden	СВ			04/14/89	28	8	Florida	Fort Washington, MD	FA'17
n Gay	CB			01/01/85	33	11	Louisville	Tallahassee, FL	FA '13
/litchell	S	6-1		06/10/87	30	9	Ohio	Fort Thomas, KY	UFA '14 (CAR)
Sensabaugh Burns	CB CB	6-0		11/15/88 05/01/95	29 22	6 2	Clemson Miami (FL)	Kingsport, TN Miami, FL	UFA '17 (NYG) D1 '16
ilcox	S	6-0		02/14/91	26	5	Georgia Southern	Cairo, GA	TR'17 (TB)
Davis	S	6-1	202	10/23/93	24	2	Maryland	Washington, DC	D2 '16
Allen	CB	6-3		10/21/93	24	R	Utah	La Marque, TX	D5 '17
Hilton	CB	5-9		03/09/94 02/27/95	23	1	Mississippi	Fayetteville, GA	FA '16
ron Sutton	СВ	5-11	188	02/27/95	22	R	Tennessee	Jonesboro, GA	D3a '17
S (3) n Berry	Р	6-5	195	03/18/91	26	3	Eastern Kentucky	Melbourne, Victoria, Australia	FA '15
Boswell	K			03/16/91	26	3	Rice	Fort Worth, TX	FA '15
ron Canaday	LS	6-4	245	08/20/92	25	1	Portland State	Eugene, OR	FA '17
QUAD	WD	- 44	405	00/45/04	00		Occasio Took	Destrille Al	LIDEA 147
Thomas s Tucker	WR WR			03/15/94 05/24/92	23 25	R 1	Georgia Tech Northern Michigan	Pratville, AL Flint, MI	UDFA '17 UDFA '16
un Phillips	CB			01/03/91	27	3	Tarleton State	Duncanville, TX	TR'17 (WAS)
Dangerfield	S			12/25/90	27	2	Towson	Elmont, NY	FA '15
Watson	RB	6-1		08/22/93	24	1	Azusa Pacific	Los Angeles, CA	FA '17
gton Huguenin	LB	6-4		05/08/92	25	1	Kentucky	Columbia, SC	FA '17
Kelsey riend	LB C	6-0 6-2		03/17/95 04/03/94	22 23	R 1	Louisville Temple	Gainesville, FL Harrisburg, PA	UDFA '17 FA '17
riena AcGee	TE	6-2 6-5		04/03/94	26	1	Flordia	Richmond, VA	FA '17 FA '17
Hooks	DE	6-3		01/23/92	26	1	Mississippi	Atlanta, GA	FA '17
D NOT REPOR	T S	6-1	218	02/18/91	26	5	Nebraska	Norco, CA	UFA '17 (TEN)
SERVE									
Conner	RB	6-1	233	05/05/95	22	R	Pittsburgh	Erie, PA	D3b '17
o Crawford	CB	5-10	184	02/02/94	23	R	West Virginia	Tampa, FL	UFDA'17
Ducre	CB			01/22/92	25	2	Washington	Los Angeles, CA	FA'17
Salambos Shazier	LB LB	6-1 6-1		03/21/95 09/06/92	22 25	R 4	Pittsburgh Ohio State	Collingdale, PA Fort Lauderdale, FL	UDFA '17 D1 '14
Snazier Matthews	C	6-2		09/06/92	23	1	Texas A&M	Sugar Land, TX	FA '17
Adams	LB				22	R	Western Michigan	Salisbury, NC	D7 '17
				Number of	Play	ers on	Active Roster: 53		
		LB		LB 6-2 245	LB 6-2 245 06/08/95 Number of	LB 6-2 245 06/08/95 22 Number of Play	LB 6-2 245 06/08/95 22 R Number of Players on	LB 6-2 245 06/08/95 22 R Western Michigan Number of Players on Active Roster: 53	LB 6-2 245 06/08/95 22 R Western Michigan Salisbury, NC Number of Players on Active Roster: 53

Head Coach: Mike Tomlin

Assistant Coaches:

Mike Tornin
John Mitchell (Asst. Head Coach/Defensive Line); Todd Haley (Offensive Coordinator); Keith Butler (Defensive
Coordinator); Danny Smith (Special Teams Coordinator); James Daniel (Tight Ends); Randy Fichtner (Quarterbacks);
Carnell Lake (Defensive Backs); Richard Mann (Wide Receivers); Mike Munchak (Offensive Line); Jerry Olsavsky (Inside
Linebackers); Joey Porter (Outside Linebackers); James Saxon (Running Backs); Shaun Sarrett (Offensive Asst.); Steve
Meyer (Coaching Asst.); Daniel Martin Rooney (Coaching Asst.); Garrett Giemont (Conditioning Coordinator); Marcel
Pastoor (Conditioning Asst.)

#### PITTSBURGH STEELERS 2017 ROSTER BY EXPERIENCE

PITTSBURGH STEELERS 2017 ROSTER BY EXPERIENCE											
NO 14th	NAME YEAR (1)	POS	HT	WT	DOB	AGE	EXP	COLLEGE	BIRTHPLACE	HOW ACQ	
7	Ben Roethlisberger	QB	6-5	240	03/02/82	35	14	Miami (OH)	Findlay, OH	D1 '04	
22	YEAR (1) William Gay	СВ	5-10	187	01/01/85	33	11	Louisville	Tallahassee, FL	FA '13	
9th Y 23	EAR (3) Mike Mitchell	S	6-1	221	06/10/87	30	9	Ohio	Fort Thomas, KY	UFA '14 (CAR)	
73	Ramon Foster	Ğ	6-5	328	01/07/86	32	9	Tennessee	Henning, TN	UDFA '09	
88 84- V	Darrius Heyward-Bey	WR	6-2	210	02/26/87	30	9	Maryland	Silver Spring, MD	UFA '14 (IND)	
8tn Y	EAR (5) Joe Haden	СВ	5-11	195	04/14/89	28	8	Florida	Fort Washington, MD	FA'17	
53	Maurkice Pouncey	C	6-4	304	07/24/89	28	8	Florida	Lakeland, FL	D1 '10	
55	Arthur Moats	LB	6-0		03/14/88	29	8	James Madison	Portsmouth, VA	UFA '14 (BUF)	
84 94	Antonio Brown Tyson Alualu	WR DE	6-3		07/10/88 05/12/87	29 30	8	Central Michigan California	Miami, FL Honolulu, HI	D6b '10 UFA '17 (JAX)	
	EAR (2)									,	
77 97	Marcus Gilbert	OT	6-6		02/15/88	29	7 7	Florida Ohio State	Fort Lauderdale, FL	D2 '11 D1 '11	
	Cameron Heyward EAR (4)	DE	6-5	295	05/06/89	28	,	Ohio State	Pittsburgh, PA	וו וו	
20	Robert Golden	S	5-11		09/13/90	27	6	Arizona	Fresno, CA	UDFA '12	
24 38	Coty Sensabaugh Stevan Ridley	CB RB	5-11 5-11		11/15/88 01/27/89	29 28	6 6	Clemson LSU	Kingsport, TN Natchez, MS	UFA '17 (NYG) FA '17	
66	David DeCastro	G	6-5		01/21/09	28	6	Stanford	Bellevue, WA	D1 '12	
	EAR (6)						_				
3 11	Landry Jones Justin Hunter	QB WR	6-4 6-4		04/04/89 05/20/91	28 26	5 5	Oklahoma Tennessee	Artesia, NM Virginia Beach, VA	D4b '13 UFA '17 (BUF)	
26	Le'Veon Bell	RB	6-1		02/18/92	25	5	Michigan State	Reynoldsburg, OH	D2 '13	
27	J.J. Wilcox	S	6-0		02/14/91	26	5	Georgia Southern	Cairo, GA	TR'17 (TB)	
51 89	Sean Spence Vance McDonald	LB TE	5-11 6-4		07/07/90 06/13/90	27 27	5 5	Miami Rice	Miami, FL Winnie, TX	FA'17 TR'17 (SF)	
98	Vince Williams	LB	6-1		12/27/89	28	5	Florida State	Davenport, FL	D6b '13	
	EAR (4)	DD	- 0	004	05/04/00	07		NP 12	V	EA 147	
33 74	Fitzgerald Toussaint Chris Hubbard	RB C/G	5-9 6-4		05/04/90 04/23/91	27 26	4 4	Michigan UAB	Youngstown, OH Columbus, GA	FA '17 UDFA '13	
91	Stephon Tuitt	DE	6-6	303	05/23/93	24	4	Notre Dame	Miami, FL	D2 '14	
93	Daniel McCullers	DT	6-7	352	08/11/92	25	4	Tennessee	Raleigh, NC	D6b '14	
3ra Y	'EAR (11) Jordan Berry	Р	6-5	195	03/18/91	26	3	Eastern Kentucky	Melbourne, Victoria, Australia	FA '15	
9	Chris Boswell	K	6-2	185	03/16/91	26	3	Rice	Fort Worth, TX	FA '15	
10	Martavis Bryant	WR WR	6-4		12/20/91	26 25	3	Clemson Louisville	Calhoun Falls, SC	D4 '14	
17 45	Eli Rogers Roosevelt Nix	FB			12/23/92 03/30/92	25 25	3	Kent State	Miami, FL Reynoldsburg, OH	UDFA '15 FA '15	
48	Bud Dupree	LB	6-4	269	02/12/93	24	3	Kentucky	Macon, GA	D1 '15	
54 56	L.J. Fort	LB LB	6-0		01/03/90 12/10/92	28 25	3	Northern Iowa	Granite City, IL	FA '17	
78	Anthony Chickillo Alejandro Villanueva	OT	6-3 6-9		09/22/88	29	3	Miami (FL) Army	Tampa, FL Meridian, MS	D6b '15 FA '14	
81	Jesse James	TE	6-7	261	06/04/94	23	3	Penn State	Glassport, PA	D5 '15	
96	L.T. Walton YEAR (7)	DE	6-5	305	03/31/92	25	3	Central Michigan	Clinton Township, MI	D6a '15	
25	Artie Burns	СВ	6-0	197	05/01/95	22	2	Miami (FL)	Miami, FL	D1 '16	
28	Sean Davis	S	6-1		10/23/93	24	2	Maryland	Washington, DC	D2 '16	
44 65	Tyler Matakevich Jerald Hawkins	LB OT	6-1 6-6		12/22/92 10/16/93	25 24	2	Temple LSU	Stratford, CT Baldwin, LA	D7b '16 D4 '16	
67	B.J. Finney	C/G	6-4		10/26/91	26	2	Kansas State	Wichita, KS	UDFA '15	
79	Javon Hargrave	DT	6-2		02/07/93	24	2	South Carolina State	Salisbury, NC	D3 '16	
85 1st V	Xavier Grimble EAR (4)	TE	6-4	261	09/22/92	25	2	USC	Las Vegas, NV	FA '15	
39	Terrell Watson	RB	6-1	240	08/22/93	24	1	Azusa Pacific	Los Angeles, CA	FA '17	
31	Mike Hilton	CB	5-9		03/09/94	23	1	Mississippi	Fayetteville, GA	FA '16	
57 71	Kameron Canaday Matt Feiler	LS OT	6-4 6-6		08/20/92 07/07/92	25 25	1 1	Portland State Bloomsburg (PA)	Eugene, OR Strasburg, PA	FA '17 FA '16	
ROO	KIES (5)								•		
5	Joshua Dobbs	QB	6-3		01/26/95	22	R	Tennessee	Alpharetta, GA	D4 '17	
19 29	JuJu Smith-Schuster Brian Allen	WR CB	6-1 6-3		11/22/96 10/21/93	21 24	R R	USC Utah	Long Beach, CA La Marque, TX	D2 '17 D5 '17	
34	Cameron Sutton	CB		188	02/27/95	22	R	Tennessee	Jonesboro, GA	D3a '17	
90	T.J. Watt	LB	6-4	252	10/11/94	23	R	Wisconsin	Pewaukee, WI	D1 '17	
PRAG	CTICE SQUAD										
13	Justin Thomas	WR			03/15/94	23	R	Georgia Tech	Pratville, AL	UDFA '17	
16 35	Marcus Tucker Dashaun Phillips	WR CB	5-10 5-11		05/24/92 01/03/91	25 27	1 3	Northern Michigan Tarleton State	Flint, MI Duncanville, TX	UDFA '16 TR'17 (WAS)	
37	Jordan Dangerfield	S			12/25/90	27	2	Towson	Elmont, NY	FA '15	
39	Terrell Watson	RB	6-1		08/22/93	24	1	Azusa Pacific	Los Angeles, CA	FA '17	
41 57	Farrington Huguenin Keith Kelsey	LB LB	6-4 6-0		05/08/92 03/17/95	25 22	1 R	Kentucky Louisville	Columbia, SC Gainesville, FL	FA '17 UDFA '17	
61	Kyle Friend	C	6-2	305	04/03/94	23	1	Temple	Harrisburg, PA	FA '17	
80	Jake McGee	TE	6-5		09/19/91	26	1	Flordia	Richmond, VA	FA '17	
95	Lavon Hooks	DE	6-3	312	01/23/92	26	1	Mississippi	Atlanta, GA	FA '17	
RESE 30-D	ERVE/DID NOT REPORT Daimion Stafford	s S	6-1	218	02/18/91	26	5	Nebraska	Norco, CA	UFA '17 (TEN)	
	RED RESERVE										
30	James Conner	RB CB	6-1		05/05/95	22	R	Pittsburgh	Erie, PA	D3b '17	
34 46-D	Antonio Crawford Matt Galambos	CB LB	5-10 6-1		02/02/94 03/21/95	23 22	R R	West Virginia Pittsburgh	Tampa, FL Collingdale, PA	UFDA'17 UDFA '17	
38	Greg Ducre	СВ	5-10	183	01/22/92	25	2	Washington	Los Angeles, CA	FA'17	
50 62	Ryan Shazier Mike Matthews	LB	6-1 6-2		09/06/92 01/27/94	25 23	4 1	Ohio State Texas A&M	Fort Lauderdale, FL	D1 '14	
62 99	Keion Adams	C LB			06/08/95	22	1 R	Western Michigan	Sugar Land, TX Salisbury, NC	FA '17 D7 '17	
					Ex	periend		ludes 2017 Season	-		
					Numb	er or F	rayers	s on Active Roster: 53			

Head Coach: Assistant Coaches:

Mike Tomlin
John Mitchell (Asst. Head Coach/Defensive Line); Todd Haley (Offensive Coordinator); Keith Butler (Defensive Coordinator);
Danny Smith (Special Teams Coordinator); James Daniel (Tight Ends); Randy Fichtner (Quarterbacks); Carnell Lake
(Defensive Backs); Richard Mann (Wide Receivers); Mike Munchak (Offensive Line); Jerry Olsavsky (Inside Linebackers);
Joey Porter (Outside Linebackers); James Saxon (Running Backs); Shaun Sarrett (Offensive Asst.); Steve Meyer (Coaching
Asst.); Daniel Martin Rooney (Coaching Asst.); Garrett Giemont (Conditioning Coordinator); Marcel Pastoor (Conditioning
Asst.)

# **2017 ROSTER MOVES**

			2017 11001		101	LO	
Date	Pos.	Name	Transaction	Date	Pos.	Name	Transaction
1/24/17	RB	Gus Johnson	Reserve/Future Contract	5/16/17	TE	Ryan Malleck	Released
1/24/17	RB	Brandon Brown-Dukes	Reserve/Future Contract	5/16/17	CB	Devonte Johnson	Released
1/24/17	RB	Karlos Williams	Reserve/Future Contract	5/17/17	LB	Akil Blount	Released
1/24/17	RB	Dreamius Smith	Reserve/Future Contract	5/17/17	QB	Nick Schuessler	Released
1/24/17	CB	Brandon Dixon	Reserve/Future Contract	5/17/17	WR	Canaan Severin	Signed Contract
1/24/17 1/24/17	CB OL	Mike Hilton Keavon Milton	Reserve/Future Contract Reserve/Future Contract	5/17/17 5/17/17	QB WR	Bart Houston JuJu Smith-Schuster	Signed Contract Signed Rookie Contract (Four-Years)
1/24/17	OL OL	Matt Feiler	Reserve/Future Contract	5/17/17	LS	Greg Warren	Released (Failed Physical)
1/24/17	S	Jacob Hagen	Reserve/Future Contract	5/18/17	TE	Ladarius Green	Released (Failed Physical)
1/24/17	WR	Marcus Tucker	Reserve/Future Contract	5/18/17	RB	Terrell Watson	Signed Contract
1/24/17	WR	Dez Stewart	Reserve/Future Contract	5/22/17	QB	Joshua Dobbs	Signed Rookie Contract (Four-Years)
1/27/17	LB	Farrington Huguenin	Reserve/Future Contract	5/30/17	Р	A.J. Hughes	Released
1/30/17	CB	Greg Ducre	Reserve/Future Contract	5/30/17	S	Daimion Stafford	Signed One-Year Contract (UFA, TEN)
2/2/17	LS	Greg Warren	Re-Signed (One-Year Contract)	5/30/17	LS	Kameron Canaday	Signed Contract
2/6/17	CB	Justin Gilbert	Released	6/13/17	CB	Cameron Sutton	Signed Rookie Contract (Four-Years)
2/13/17 2/13/17	DT DT	Lavon Hooks Roy Philon	Signed Contract Signed Contract	6/14/17 6/14/17	RB RB	Rushel Shell Brandon Brown-Dukes	Released Signed Contract
2/13/17	CB	Devonte Johnson	Signed Contract	6/14/17	LB	T.J. Watt	Signed Contract (Four-Years)
2/14/17	LB	Akil Blount	Signed Contract	7/27/17	OT	Alejandro Villanueva	Signed New Contract (Four Years)
2/14/17	LB	Jason Fanaika	Signed Contract	7/2717	WR	Sammie Coates	Placed on PUP List
2/14/17	OL	Kyle Friend	Signed Contract	7/27/17	WR	Canaan Severin	Placed on PUP List
2/14/17	OL	Mike Matthews	Signed Contract	7/27/17	S	Daimion Stafford	Placed on Did Not Report List
2/14/17	RB	Trey Williams	Signed Contract	7/28/17	S	Malik Golden	Signed Contract
2/15/17	LB	Steven Johnson	Re-Signed (One-Year Contract)	7/29/17	WR	Canaan Severin	Activated from PUP List
2/21/17	LS	Kameron Canady	Signed Contract	8/2/17	TE	Scott Orndoff	Waived/Injured
2/21/17 2/22/17	P TE	A.J. Hughes	Signed Contract Signed Contract	8/2/17 8/3/17	TE TE	Jake McGee Scott Orndoff	Signed Reserve/Injured List
2/22/17	RB	Ryan Malleck Le'Veon Bell	Exclusive Franchise Tag	8/5/17	DE	Nelson Adams	Reserve/injured List Released
2/27/17	WR	Antonio Brown	Signed New Contract (Five Years)	8/5/17	CB	JaCorey Shepherd	Signed
3/1/17	LB	James Harrison	Re-Signed (Two-Year Contract)	8/8/17	C	Mike Matthews	Waived/Injured
3/6/17	OT	Ryan Harris	Reserve/Retired List	8/817	С	Lucas Crowley	Signed
3/9/17	TE	David Johnson	Re-Signed (Two-Year Contract)	8/14/17	WR	Canaan Severin	Released
3/9/17	QB	Landry Jones	Re-Signed (Two-Year Contract)	8/14/17	LB	Austin Gearing	Signed
3/9/17	RB	Karlos Williams	Released	8/16/17	WR	Sammie Coates	Activated from PUP List
3/15/17 3/20/17	WR	Justin Hunter	Signed One-Year Contract (UFA, BUF)	8/23/17 8/23/17	RB CB	Brandon Brown-Dukes	Released Waiyed/injured
3/20/17	RB CB	Knile Davis Coty Sensabaugh	Signed One-Year Contract (UFA, KC) Signed Two-Year Contract (UFA, NYG)	8/23/17	CB C	Greg Ducre Lucas Crowley	Waived/injured Traded (WAS)
3/20/17	DE	Tyson Alualu	Signed Two-Year Contract (UFA, NTG)	8/23/17	СВ	DaShaun Phillips	Acquired via trade (WAS)
4/6/17	G	Chris Hubbard	Signed Restricted Free Agent Tender	8/24/17	CB	Antonio Crawford	Waived/Injured
4/17/17	СВ	Ross Cockrell	Signed Restricted Free Agent Tender	8/25/17	C	Ruben Carter	Signed
4/19/17	LB	Jason Fanaika	Released	8/29/17	TE	Vance McDonald	Acquired via trade (SF)
4/25/17	WR	Martavis Bryant	Reinstated (Conditional Basis)	8/29/17	DE	Christian Brown	Released
4/27/17	LB	T.J. Watt	Drafted	8/29/17	TE	Phazahn Odom	Released
4/28/17	WR	JuJu Smith-Schuster	Drafted	8/31/17	CB	Joe Haden	Signed
4/28/17 4/28/17	CB RB	Cameron Sutton James Conner	Drafted Drafted	9/2/17 9/2/17	WR CB	Sammie Coates Ross Cockrell	Traded (CLE) Traded (NYG)
4/29/17	QB	Joshua Dobbs	Drafted	9/2/17	WR	Demarcus Ayers	Released
4/29/17	CB	Brian Allen	Drafted	9/2/17	C	Ruben Carter	Released
4/29/17	LS	Colin Holba	Drafted	9/2/17	OL	Ethan Cooper	Released
4/29/17	LB	Keion Adams	Drafted	9/2/17	RB	Knile Davis	Released
4/29/17	DT	Nelson Adams	Agreed To Terms (UDFA)	9/2/17	CB	Brandon Dixon	Released
4/29/17	DT	Christian Brown	Agreed To Terms (UDFA)	9/2/17	С	Kyle Friend	Released
4/29/17	G DE	Ethan Cooper Francis Kallon	Agreed To Terms (UDFA)	9/2/17	LB LB	Matt Galambos	Released
4/29/17 4/29/17	LB	Keith Kelsey	Agreed To Terms (UDFA) Agreed To Terms (UDFA)	9/2/17 9/2/17	S	Austin Gearing Malik Golden	Released Waived/Injured
4/29/17	TE	Scott Orndoff	Agreed To Terms (UDFA)	9/2/17	CB	Senguez Golson	Released
4/29/17	QB	Nick Schuessler	Agreed To Terms (UDFA)	9/2/17	S	Jacob Hagen	Released
4/29/17	RB	Rushel Shell	Agreed To Terms (UDFA)	9/2/17	WR	Cobi Hamilton	Released
4/29/17	CB	Terrish Webb	Agreed To Terms (UDFA)	9/2/17	LS	Colin Holba	Released
5/1/17	QB	Zach Mettenberger	Released	9/2/17	DE	Lavon Hooks	Released
5/2/17	RB	Brandon Brown-Dukes	Released	9/2/17	QB	Bart Houston	Released
5/2/17 5/2/17	RB WR	Gus Johnson Canaan Severin	Released Released	9/2/17 9/2/17	LB	Farrington Huguenin David Johnson	Released Released
5/2/17	CB	Al-Hajj Shabazz	Released	9/2/17	TE LB	Steven Johnson	Released
5/5/17	LS	Kameron Canady	Released	9/2/17	DE	Francis Kallon	Released
5/5/17	WR	Dez Stewart	Waived/Injured	9/2/17	LB	Keith Kelsey	Released
5/5/17	OT	Jake Rodgers	Signed Contract	9/2/17	DE	Johnny Maxey	Released
5/8/17	CB	Brian Allen	Signed Rookie Contract (Four-Years)	9/2/17	TE	Jake McGee	Released
5/10/17	LB	Keion Adams	Signed Rookie Contract (Four-Years)	9/2/17	OT	Brian Mihalik	Released
5/11/17	LS	Colin Holba	Signed Rookie Contract (Four-Years)	9/2/17	OL.	Keavon Milton	Released
5/11/17	RB	James Conner	Signed Rookie Contract (Four-Years)	9/2/17	CB	Dashaun Phillips	Released
5/12/17 5/16/17	RB LB	Dreamius Smith Matt Galambos	Released Signed Contract (UDFA)	9/2/17 9/2/17	DT OT	Roy Philon Jake Rodgers	Released Released
5/16/17	TE	Phazahn Odom	Signed Contract (UDFA)	9/2/17	CB	JaCorey Shepherd	Released
	-		3			J	

## **2017 ROSTER MOVES**

Date	Pos.	Name	Transaction
9/2/17	WR	Justin Thomas	Released
9/2/17	RB	Fitzgerald Toussaint	Released
9/2/17	WR	Marcus Tucker	Released
9/2/17	S	Terrish Webb	Released
9/2/17	RB	Trey Williams	Released
9/3/17	С	Kyle Friend	Signed to Practice Squad
9/3/17	LB	Matt Galambos	Signed to Practice Squad
9/3/17	S	Jacob Hagen	Signed to Practice Squad
9/3/17	DE	Lavon Hooks	Signed to Practice Squad
9/3/17	LB	Farrington Huguenin	Signed to Practice Squad
9/3/17	TE	Jake McGee	Signed to Practice Squad
9/3/17	CB	Dashaun Phillips	Signed to Practice Squad
9/3/17	RB	Fitzgerald Toussaint	Signed to Practice Squad
9/3/17	WR	Marcus Tucker	Signed to Practice Squad
9/3/17	S	J.J. Wilcox	Acquired via trade (TB)
9/4/17	WR	Justin Thomas	Signed to Practice Squad
9/4/17	LB	Steven Johnson	Signed
9/4/17	S	Jordan Dangerfield	Waived/Injured
9/4/17	CB	Cameron Sutton	Reserve/Injured List
9/9/17	DE	Stephon Tuitt	Signed New Contract (Six Years)
9/9/17	RB	Le'Veon Bell	Activated
9/9/17	LB	Steven Johnson	Released
9/12/17	LB	L.J. Fort	Terminated
9/12/17	LB	Steven Johnson	Signed
9/13/17	LB	Matt Galambos	Released from Practice Squad
9/13/17	LB	L.J. Fort	Signed to Practice Squad
9/20/17	WR	Justin Thomas	Released from Practice Squad
9/20/17	OL	Jake Rodgers	Signed to Practice Squad
9/23/17	LB	Steven Johnson	Released
9/23/17	LB	L.J. Fort	Signed
10/16/17	S	Jacob Hagen	Released from Practice Squad
10/16/17	S	Jordan Dangerfield	Signed to Practice Squad
11/20/17	OT	Marcus Gilbert	Reserve/Suspended List
11/20/17	WR	Justin Thomas	Released from Practice Squad
11/20/17	OT	Jake Rodgers	Signed to Practice Squad
11/21/17	CB	Cameron Sutton	Activated
11/25/17	RB	Terrell Watson	Released
11/25/17	RB	Fitzgerald Toussaint	Signed
12/6/17	WR	JuJu Smith-Schuster	Reserve/Suspended List
12/6/17	LB	Sean Spence	Signed
12/12/17	LB	Ryan Shazier	Reserve/Injured List
12/19/17	RB	James Conner	Reserve/Injured List
12/19/17	RB	Stevan Ridley	Signed
12/21/17	WR	Justin Thomas	Signed to Practice Squad
12/21/17	OT	Jake Rodgers	Released from Practice Squad
12/23/17	OT	Marcus Gilbert	Activated
12/23/17	LB	James Harrison	Released

HOW THE	2017	CTEEL	EDG	WEDE	DIIIIT
	<b>ZUI</b> /	SIEEL	.ヒスる	WERE	DUILI

Year-Record (Finish)		Draft Choices (26) Trades (2)		Free Agents (14) Undrafted Free Agents (5) Unrestricted Free Agents (6)		
2004: 15-1 (1st AFC North) 2009: 9-7 (3rd AFC North)	QB	Ben Roethlisberger	(#1)	G	Ramon Foster	UDFA
2010: 12-4 (T-1st AFC North)	C WR	Maurkice Pouncey Antonio Brown	(#1) (#6b)		Kamon r oster	<u> </u>
2011: 12-4 (T-1 <sup>st</sup> AFC North)	DE OT	Cameron Heyward Marcus Gilbert	(#1) (#3)			
2012: 8-8 (3rd AFC North)	G	David DeCastro	(#1)	S	Robert Golden	UDFA
2013: 8-8 (2 <sup>nd</sup> AFC North)	RB QB LB	Le'Veon Bell Landry Jones Vince Williams	(#2) (#4b) (#6b)	CB C/G	William Gay Chris Hubbard	FA UDFA
2014: 11-5 (1 <sup>st</sup> AFC North)	DE WR DT	Stephon Tuitt Martavis Bryant Daniel McCullers	(#1) (#2) (#4)	OT S WR LB	Alejandro Villanueva Mike Mitchell Darrius Heyward-Bey Arthur Moats	FA UFA (CAR) UFA (IND) UFA (BUF
2015: 10-6 (2 <sup>nd</sup> AFC North)	LB TE DE LB	Bud Dupree Jesse James L.T. Walton Anthony Chickillo	(#1) (#5) (#6a) (#6b)	TE C/G WR P K FB	Xavier Grimble B.J. Finney Eli Rogers Jordan Berry Chris Boswell Roosevelt Nix	FA UDFA UDFA FA FA FA
2016: 11-5 (1 <sup>st</sup> AFC North)	CB S DT OT LB	Artie Burns Sean Davis Javon Hargrave Jerald Hawkins Tyler Matakevich	(#1) (#2) (#3) (#4) (#7b)	CB OT	Mike Hilton Matt Feiler	FA FA
2017: 13-3 (1 <sup>st</sup> AFC North)	LB WR CB QB CB	T.J. Watt JuJu Smith-Schuster Cameron Sutton Joshua Dobbs Brian Allen	(#1) (#2) (#3a) (#4) (#5)	DE CB WR LS TE CB S LB RB	Tyson Alualu Coty Sensabaugh Justin Hunter Kameron Canaday Vance McDonald Joe Haden J.J. Wilcox L.J. Fort Fitzgerald Toussaint Sean Spence Stevan Ridley	UFA (JAX) UFA (NYG) UFA (BUF) FA TR (SF) UFA (CLE) TR (TB) FA FA FA FA



# 2017 Steelers

# → Updated Bios / Supplemental Bios



#### 29 BRIAN ALLEN

9/17 vs. Minnesota: Made his NFL debut.

		ALLEN'S GAME-BY-GAME STATISTICS										
Date	Opponent	GP	GS	T	ΑT	TOT	Sacks	Yds	Int/Yds	PD	FF	FR
9/10	at Cleveland						IN	ACTIVE				
9/17	MINNESOTA	1	0	0	0	0	0.0	0.0	0/0	0	0	0
9/24	at Chicago						IN	ACTIVE				
10/1	at Baltimore	1	0	0	0	0	0.0	0.0	0/0	0	0	0
10/8	JACKSONVILLE						IN	ACTIVE				
10/15	at Kansas City	1	0	0	0	0	0.0	0.0	0/0	0	0	0
10/22	CINCINNATI						IN	ACTIVE				
10/29	at Detroit						IN	ACTIVE				
11/12	at Indianapolis						IN	ACTIVE				
11/16	TENNESSEE	1	0	0	0	0	0.0	0.0	0/0	0	0	0
11/26	GREEN BAY	1	0	0	0	0	0.0	0.0	0/0	0	0	0
12/4	at Cincinnati	1	0	0	0	0	0.0	0.0	0/0	0	0	0
12/10	BALTIMORE	1	0	0	0	0	0.0	0.0	0/0	0	0	0
12/17	NEW ENGLAND	1	0	0	0	0	0.0	0.0	0/0	0	0	0
12/25	at Houston	1	0	0	0	0	0.0	0.0	0/0	0	0	0
12/31	CLEVELAND	1	0	0	0	0	0.0	0.0	0/0	0	0	0
SEASON 1	TOTALS	10	0	0	0	0	0.0	0.0	0/0	0	0	0
POSTSEA												
1/14	JACKSONVILLE	1	0	0	0	0	0.0	0.0	0/0	0	0	0
POSTSEA	SON TOTALS	1	0	0	0	0	0.0	0.0	0/0	0	0	0

Career Regular-Season Special Teams Tackles (2): 2 in '17.

#### 94 TYSON ALUALU

Set a single-season career high of 4.0 sacks in 2017, increasing his career quarterback takedown total to 20.5.

- 9/10 at Cleveland: Made his Steelers debut with 1 special teams tackle.
- 9/17 vs. Minnesota: Made his first start as a Steeler in place of Stephon Tuitt who was inactive due to injury.
- 10/22 vs. Cincinnati: Recorded his first sack a Steeler, bringing down Cincinnati QB Andy Dalton for an 11-yard loss in the fourth quarter.
- 10/29 at Detroit: Sacked Detroit QB Matthew Stafford on a Lions' 4th-and-1 from Pittsburgh's 1-yard line in the third quarter.
- 12/31 vs. Cleveland: Tallied single-game career highs in tackles (8, 6 solo) and sacks (2.0) the first multi-sack game of his NFL regular-season career...tied with LB T.J. Watt for the team high in tackles.

		ALUALU'S GAME-BY-GAME STATISTICS										
Date	Opponent	GP	GS	Т	ΑT	TOT	Sacks	Yds	Int/Yds	PD	FF	FR
9/10	at Cleveland	1	0	2	3	5	0.0	0.0	0/0	0	0	0
9/17	MINNESOTA	1	1	1	2	3	0.0	0.0	0/0	0	0	0
9/24	at Chicago	1	1	2	1	3	0.0	0.0	0/0	0	0	0
10/1	at Baltimore	1	0	1	0	1	0.0	0.0	0/0	0	0	0
10/8	<b>JACKSONVILLE</b>	1	0	2	2	4	0.0	0.0	0/0	0	0	0
1015	at Kansas City	1	0	0	0	0	0.0	0.0	0/0	0	0	0
10/22	CINCINNATI	1	1	4	0	4	1.0	11.0	0/0	0	0	0
10/29	at Detroit	1	1	2	1	3	1.0	1.0	0/0	1	0	0
11/12	at Indianapolis	1	0	0	1	1	0.0	0.0	0/0	0	0	0
11/16	TENNESSEE	1	0	0	0	0	0.0	0.0	0/0	0	0	0
11/26	GREEN BAY	1	0	0	1	1	0.0	0.0	0/0	0	0	0
12/4	at Cincinnati	1	0	0	0	0	0.0	0.0	0/0	0	0	0
12/10	BALTIMORE	1	0	2	0	2	0.0	0.0	0/0	0	0	0
12/17	NEW ENGLAND	1	0	2	0	2	0.0	0.0	0/0	0	0	0
12/25	at Houston	1	0	1	1	2	0.0	0.0	0/0	0	0	0
12/31	CLEVELAND	1	1	6	2	8	2.0	15.0	0/0	0	0	0
SEASON T	OTALS	16	5	25	14	39	4.0	27.0	0/0	1	0	0
STEELERS	TOTALS	16	5	25	14	39	4.0	27.0	0/0	1	0	0
NFL TOTAL	_S	126	93	201	95	296	21.5	128.0	0/0	7	2	3
POSTSEAS	SON											
1/14	JACKSONVILLE	1	0	1	0	1	0.0	0.0	0/0	0	0	0
	SON TOTALS	1	Ö	1	Ŏ	1	0.0	0.0	0/0	Ŏ	Ö	Ö

#### 26 LE'VEON BELL

Earned his second-straight and third overall Pro Bowl selection in 2017...named AFC Offensive Player of the Month for the month of December/January for the second consecutive season...finished the 2017 regular season second in the league in scrimmage yards (1,946) and third in rushing yards (1,291)...his 1,291 rushing yards in 2017 were the eighth-most rushing yards by a Steeler in a single-season...led the league in catches (85) by a running back (10th overall) and had the third-most receiving yards (655) by a running back in 2017...his 85 receptions in 2017 surpassed his own Steelers single-season record for receptions by a running back (2014: 83)...led the NFL in combined first downs with 105 (74 rushing / 31 receiving)...recorded nine games with at least 100 yards from scrimmage in 2017 - third-most in the league...his six games with at leads 150 scrimmage yards were the most in the league in 2017...scored a single-season high nine rushing touchdowns in 2017 - tied for third most in the league - and matched a career best with 11 total touchdowns (2014)...reached 1,900 yards from scrimmage in 2017 to mark the second such season in his NFL career...is the first player in team history to record multiple 1,900-scrimmage yard seasons...reached 1,800 yards from scrimmage in 2017 to mark the third season of his NFL career with at least 1,800 scrimmage yards and second in a row...is the first player in team history to record consecutive seasons with at least 1,800 yards from scrimmage...reached the 1,200-rushing yard barrier in 2017 - the third 1,200-yard season of his NFL career - and his second consecutive...is the third Steeler to record at least 1,200-rushing yards in consecutive seasons (Willie Parker, 2005-07: three and Jerome Bettis. 1996-97: two)...has the fourth-most rushing yards in team history and second-most by a Steeler in their first five years with the team (5,336)...has the second-most receiving yards in team history among running backs (2,660)...has the most receptions (312) in Steelers history among running backs and eighth-most among all players...his 7,996 scrimmage yards are the sixth-most in team history and the most in a player's first five years with the Steelers...has the fifth-most 100-yard rushing games in team history (18)...has posted at least 100 yards from scrimmage in 41 career regular-season games, the third most such games in team history...owns the most 150 scrimmage-yard games in Steelers history (17)...is tied for the most 200-yard rushing games in team history (2, Willie Parker)...has the most games with at least 200 scrimmage yards in team history (5)...tied with Kordell Stewart for the third-most rushing touchdowns in team history (35)...tied with Buddy Dial for the ninth-most touchdowns from scrimmage in team history (42)...tied with Kordell Stewart (6) for the third-most multiple rushing touchdown games in team history...tied with Jerome Bettis and Antonio Brown (3) for the most games with at least three touchdowns...tied with Sidney Thornton (4) for the most games by a Steeler with at least one touchdown catch and touchdown run since 1950...since entering the league in 2013, he is one of two active players to total at least 100 scrimmage yards in 40-plus games during the regular season...became the fourth player in team history to reach 5,000 rushing yards...reached 5,000 career rushing yards in his 58th regular-season game - the second-fewest games to the milestone in Steelers history (Jerome Bettis: 57)...reached 5,000 rushing yards and 2,500 receiving yards in his 59th regular-season game, setting an NFL record for fewest games to reach the mark...his 7,734 scrimmage yards in his first 60 games set an NFL record for the most yards from scrimmage in a player's first 60 games...is the first Steeler to record 1,100-rushing yards in consecutive seasons since 2009-10 (Rashard Mendenhall)...became the first running back in team history to have three seasons with at least 70 receptions (2014, 2016 and 2017)...is one of only three players in team history (Franco Harris and Merril Hoge) to record at least 3,000 rushing yards and 1,500 receiving yards...became the first player in NFL history with at least 4,000 rushing and 2,000 receiving yards in his first 50 games...his 240 receptions in his first 50 career games rank as the third-most in NFL history by a running back games (Reggie Bush: 254, LaDanian Tomlinson: 244, Le'Veon Bell: 240)...reached 6,500 scrimmage yards in his NFL career in his 52nd regular-season game - tying LaDanian Tomlinson for the third-fewest games in NFL history to the milestone (Edgerrin James: 50 and Eric Dickerson: 51) and marking the fewest in team history...reached 35 regular-season games with 100 scrimmage yards or more in his 54th game - tying Adrian Peterson for the fifth-fewest games to record 35 games with at least 100 scrimmage yards in NFL history...reached 7,500 yards from scrimmage in 59 games, setting a Steelers record and tying Eric Dickerson for the fewest games to reach 7,500 scrimmage yards in NFL history...set a Steelers record for the fewest games (55) to reach 7,000 scrimmage yards (previous: 75, Jerome Bettis)...totals 424 rushing yards in the postseason to mark the fifth-most in Steelers postseason history...joined Franco Harris, Jerome Bettis, Rocky Bleier and Willie Parker as the fifth player in team playoff history with at least 400 rushing yards...eclipsed 100 yards from scrimmage in three of his four career postseason games...has reached at least 500 yards from scrimmage (515) in his postseason career - becoming the 11th Steeler in playoff history with at least 500 scrimmage yards...has scored three rushing touchdown in his postseason career, tied with Terry Bradshaw, Reggie Harrison, Willie Parker and Ben Roethlisberger for the eight-most rushing touchdowns in Steelers playoff history.

- 9/10 at Cleveland: Surpassed Willie Parker (6,075) for the eighth most scrimmage yards in Steelers history.
- 9/17 vs. Minnesota: Led all rushers with 87 yards on 27 carries and caught four passes for four yards...broke a tie with Ray Mathews (230) for sole possession of the third-most receptions by a Steelers running back in team history.
- 9/24 at Chicago: Rushed for 61 yards on 15 carries with a touchdown and added six receptions for 37 yards...scored his first touchdown of 2017 on a one-yard run, breaking a tie with Barry Foster and John Henry Johnson for sole possession of the sixth-most rushing touchdowns in Steelers history...surpassed teammate Antonio Brown (236) for the most catches by a Steeler in their first 50 games with the franchise.
- 10/1 at Baltimore: Led all players with a game-high 186 yards from scrimmage (144 rushing yards / 42 receiving yards) and scored two rushing touchdowns...his two rushing touchdowns marked the fifth multi-rushing touchdown game of his NFL career...his 186 yards from scrimmage are the seventh-highest output in his NFL regular-season career and his 144 rushing yards tie as the sixth-most in his NFL regular-season career...posted the 15th 100-yard rushing game of his NFL career, his third in his career against...recorded 95 yards from scrimmage in the first half (57 rushing / 38 receiving) the sixth-most scrimmage yards in the opening half of a game in his NFL career...totaled 56 yards from scrimmage in the first quarter (36 rushing / 20 receiving) the 13th time in his NFL career with 50 or more yards in the opening stanza of a game.
- 10/8 vs. Jacksonville: Tallied 93 yards from scrimmage (47 rushing / 46 receiving) and tied for the game high in receptions with 10 (Antonio Brown)...surpassed John Henry Johnson (4,381) for the fourth-most rushing yards by a Steeler in team history...matched a personal regular-season single-game high of 10 receptions, (10, Oct. 23, 2016 vs. New England)...totaled 52 scrimmage yards (25 rushing / 27 receiving) in the first quarter to mark the 14th time in his NFL regular-season career with at least 50 scrimmage yards in the opening stanza.
- 10/22 at Kansas City: Named AFC Offensive Player of the Week...totaled game highs in rushing attempts (32), rushing yards (179) and yards from scrimmage (191), and added a rushing touchdown...his 179 rushing yards tie as the tenth-most in a single-game in Steelers history and the fourth-most in his NFL regular-season career...posted the 16<sup>th</sup> 100-yard rushing performance of his career and his third-straight against Kansas City...set single-game career highs for rushing attempts (17) and rushing yards (99) in the first half of game...eclipsed 100 yards from scrimmage (99 rushing / 3 receiving) in the first half for the sixth time in the regular season of his NFL career...rushed for 71 yards in the first quarter, matching a career-high for the most rushing yards in the opening quarter of a game (Nov. 13, 2014 vs. New Orleans)...broke a tie with Franco Harris for most 150-yard rushing games.

- 10/22 vs. Cincinnati: Led all players in rushing yards (134 on 35 carries) and yards from scrimmage (192: 134 rushing / 58 receiving)...rushed for at least 125 yards in consecutive games for the first time in his NFL career and is the first Steeler since 2007 (Willie Parker: Sept. 16-23) to do so...eclipsed 100 yards from scrimmage (51 rushing / 58 receiving) in the first half for the seventh time in the regular season of his NFL career and in back-to-back weeks...totaled 55 scrimmage yards (32 rushing / 23 receiving) in the first quarter to mark the 16th time in his NFL career eclipsing 50 total yards in the opening quarter of a game and for the fourth time in 2017...gained 42 yards on a reception in the second quarter the fifth 40-yard reception of his NFL career and first since Dec. 14, 2014 at Atlanta.
- 10/29 at Detroit: Amassed 81 yards from scrimmage (76 rushing and 5 receiving), and scored a rushing touchdown...scored his fifth rushing touchdown of the season on a 5-yard run in the second quarter, marking his fourth season with at least five rushing scores...reached 7,000 yards from scrimmage in his 55th game, tying Eric Dickerson for the fewest games to reach 7,000 scrimmage yards in NFL history...set a Steelers record for the fewest games (55) to reach 7,000 scrimmage yards (previous: 75, Jerome Bettis).
- 11/12 at Indianapolis: Led all players in rushing yards (80 yards on 26 carries) and yards from scrimmage with 112 (80 rushing and 32 receiving on five catches)...reached 1,000 yards from scrimmage in 2017 to mark the fourth season of his NFL career with at least 1,000 scrimmage yards and second in a row...surpassed Plaxico Burress (264) for the ninth-most catches in Steelers history.
- 11/16 vs. Tennessee: Amassed 103 yards from scrimmage (46 rushing on 12 carries / 57 receiving on nine catches)...surpassed Jerome
  Bettis (7,292) for the most scrimmage yards by a Steeler in the first five years with the team...surpassed Franco Harris (2,284) for the thirdmost receiving yards by a running back in Steelers history.
- 11/26 vs. Green Bay: Led all players with game highs in rushing yards (95 on 20 carries), yards from scrimmage 183 (95 rushing / 88 receiving) and receptions (12)...his 12 receptions established a personal single-game high (previous: 10, twice) and are the most by a Steelers running back in team history...became the fourth player in team history to reach 5,000 rushing yards and reached the mark in the second-fewest games (Jerome Bettis: 57).
- 12/4 at Cincinnati: Led all players with a game-highs in yards from scrimmage (182) and receiving yards (106)...his 106 receiving yards marked the second 100-receiving yard game of his regular-season career (159: Nov. 30, 2014 vs. New Orleans)...registered at least 150 yards from scrimmage for the 16th time in his NFL career during the regular season...reached 7,500 yards from scrimmage in 59 games, setting a Steelers record and tying Eric Dickerson for the fewest games to reach 7,500 scrimmage yards in NFL history.
- 12/10 vs. Baltimore: Totaled 125 yards from scrimmage (48 rushing / 77 receiving), scoring three touchdowns (two rushing / one receiving) to mark his third game with at least three touchdowns, tying Jerome Bettis and Antonio Brown for the most such games in team history...marked his eighth regular-season game of his NFL career with multiple touchdowns...surpassed Franco Harris (5,133) for the second-most rushing yards by a Steeler in their first five years with the team...surpassed Terry Bradshaw (32) for the fourth-most rushing touchdowns in Steelers history... scored his sixth and seventh rushing touchdown of the season, marking his fourth season with at least six rushing touchdowns...extended his consecutive games streak with at least 100 yards from scrimmage to five, dating back to Nov. 12, 2017, at Indianapolis.
- 12/17 vs. New England: Led all rushers with 117 rushing yards (24 carries) and added 48 receiving yards (five catches) for a team-high 165 yards from scrimmage...scored his eighth rushing touchdown of the season on a 3-yard run in the third quarter to match a single-season career high (2013 and 2014: eight)...broke a tie with Kordell Stewart for sole possession of the 11th-most touchdowns from scrimmage in team history, with 41...reached 1,800 yards from scrimmage in 2017 (1,849) to mark the third such season of his NFL career and the second consecutive...recorded his ninth game in 2017 with 100 yards from scrimmage...extended his consecutive games streak with at least 100 yards from scrimmage to six, dating back to Nov. 12, 2017, at Indianapolis...has reached at least 125 yards from scrimmage in four straight games tying as the third-longest such streak in team...set a team record for the most receptions by a running back in Steelers history with 307, surpassing Franco Harris (306).
- 12/25 at Houston: Led the team in yards from scrimmage (97) and rushing yards (69), and added 28 receiving yards...scored his ninth rushing touchdown of the season on a 10-yard run in the third quarter to set a new single-season career high (2013 and 2014: eight)...tied Kordell Stewart (35) for the third-most rushing touchdown in team history...matched Buddy Dial (42) for the 10th-most combined (rushing/receiving/returning) touchdowns in team history...surpassed his own Steelers single-season record for receptions by a running back in 2017 with 85 (2014: 83).
- AFC Divisional Playoff 1/14 vs. Jacksonville: Totaled a game-high 155 yards from scrimmage (67 rushing / 88 receiving) and scored a rushing and receiving touchdown...scored the first receiving touchdown of his postseason career on a 19-yard pass from QB Ben Roethlisberger in the third quarter...became the first player in Steelers playoff history to score a rushing and receiving touchdown in the same game...his 88 receiving yards marked the second-most by a running back in Pittsburgh playoff history (96: Franco Harris, Dec. 23, 1972 vs. Oakland), and his nine catches trailed only Harris' 11 (Jan. 9, 1983 vs. San Diego).

DECEIVING

#### **BELL'S GAME-BY-GAME STATISTICS**

			K	OSHING	j		RECEIVING						
Date	Opponent	GP	GS	Att	Yds	Avg	Lg	TD	No	Yds	Avg	Lg	TD
9/10	at Cleveland	1	1	10	32	3.2	15	0	3	15	5.0	10	0
9/17	MINNESOTA	1	1	27	87	3.2	11	0	4	4	1.0	4	0
9/24	at Chicago	1	1	15	61	4.1	13	1	6	37	11.0	23	0
10/1	at Baltimore	1	1	35	144	4.1	21	2	4	42	10.5	18	0
10/8	JACKSONVILLE	1	1	15	47	3.1	15	0	10	46	4.6	9	0
10/15	at Kansas City	1	1	32	179	5.6	27	1	3	12	4.0	9	0
10/22	CINCINNATI	1	1	35	134	3.8	15	0	3	58	19.3	42	0
10/29	at Detroit	1	1	25	76	3.0	8	1	2	5	2.5	3	0
11/12	at Indianapolis	1	1	26	80	3.1	15	0	5	32	6.4	13	0
11/16	TENNESSEE	1	1	12	46	3.8	7	0	9	57	6.3	14	0
11/26	GREEN BAY	1	1	20	95	4.8	14	0	12	88	7.3	15	0
12/4	at Cincinnati	1	1	18	76	4.2	16	0	5	106	21.2	35t	1
12/10	BALTIMORE	1	1	13	48	3.7	11t	2	9	77	8.6	20t	1
12/17	NEW ENGLAND	1	1	24	117	4.9	18	1	5	48	9.6	17	0
12/25	at Houston	1	1	14	69	4.9	22	1	5	28	5.6	10	0
12/31	CLEVELAND						INA	ACTIVE					
SEASON T		15	15	321	1,291	4.0	27	9	85	655	7.7	42	2
NFL TOTAL	_S	62	62	1,229	5,336	4.3	81	35	312	2,660	8.5	48	7

DITCHING

#### POSTSEASON TOTALS

			Rl		RECEIVING								
Date	Opponent	GP	GS	Att	Yds	Avg	Lg	TD	No	Yds	Avg	Lg	TD
1/14	JACKSONVILLE	1	1	16	67	4.2	21	1	9	88	9.8	22	1
POSTSE	ASON TOTALS	1	1	16	67	4.2	21	1	9	88	9.8	22	1
CAREER	TOTALS	4	4	81	424	5.2	38	3	13	91	7.0	22	1

#### **4 JORDAN BERRY**

Saw action in all 16 regular season games and landed 26 punts inside the opponents' 20-yard line – his third consecutive season handling the team's punting duties and landing at least 25 punts inside the 20-yard line...handled punting responsibilities in the AFC Divisional Playoff game.

						Opp						
Date	Opponent	GP	No	Yds	Avg	Ret	Yds	Net	TB	In 20	Lg	Blk
9/10	at Cleveland	1	6	275	45.8	3	34	40.2	0	0	59	0
9/17	MINNESOTA	1	5	193	38.6	1	12	36.2	0	2	46	0
9/24	at Chicago	1	5	203	40.6	1	0	36.6	2	3	46	0
10/1	at Baltimore	1	4	150	37.5	1	0	37.5	0	1	48	0
10/8	<b>JACKSONVILLE</b>	1	3	134	44.7	0	0	44.7	0	2	54	0
10/15	at Kansas City	1	5	207	41.4	3	39	29.6	1	2	62	0
10/22	CINCINNATI	1	2	90	45.0	1	19	35.5	0	0	51	0
10/29	at Detroit	1	4	188	47.0	2	21	41.8	0	2	53	0
11/12	at Indianapolis	1	6	297	49.5	4	17	46.7	0	3	58	0
11/16	TENNESSEE	1	3	152	50.7	1	10	47.3	0	1	59	0
11/26	GREEN BAY	1	3	97	32.3	0	0	32.3	0	3	36	0
12/4	at Cincinnati	1	4	178	44.5	2	9	42.3	0	3	58	0
12/10	BALTIMORE	1	3	141	47.0	1	0	47.0	0	0	48	0
12/17	NEW ENGLAND	1	4	171	42.8	1	11	40.0	0	1	60	0
12/25	at Houston	1	3	143	47.4	1	7	45.3	0	1	57	0
12/31	CLEVELAND	1	4	144	36.0	1	-2	36.5	0	2	46	0
SEASON	TOTALS	16	64	2,763	43.2	23	177	39.8	3	26	62	0
NFL TOTA	ALS	48	191	8,374	43.8	70	611	39.7	7	79	79	1

Career Regular-Season Special Teams Tackles (1): 1 in '15.

POSTSE	ASON											
1/14	JACKSONVILLE	1	2	79	39.5	1	0	29.5	1	0	40	0
POSTSE	ASON TOTALS	1	2	79	39.5	0	0	29.5	1	0	40	0
NFL TO	TALS	6	22	878	39.9	4	85	33.3	3	6	52	0

#### 9 CHRIS BOSWELL

Earned his first Pro Bowl selection in 2017...made 35 field goals in 2017 – setting a Steelers single-season record and marking the first time a Steelers kicker has made at least 30 field goals in a season since 2013 (Shaun Suisham: 30)...set a Steelers single-season record for the most points with 142 points in 2017...finished tied for fourth in points and tied for fifth in field goals made in 2017...is one of four players to convert all field goal attempts of 50+ yards in 2017...is the seventh player in team history with at least 80 field goals made...has made at least 20 field goals in each of his first three seasons in the NFL and with the Steelers...has the sixth-most field goals in team history with 85...has recorded six field goals of 50-yards or more in his NFL career...has recorded five game-winning field goals in his regular-season career and four in 2017 (field goals within one minute of regulation or overtime)...has kicked three field goals to win games in 2017, with the clock reading 0:00 at the end of the play, tying the most in single season history since the merger in 1970...is the first player to kick three field goals to win three consecutive games, with the clock reading 0:00 at the end of the play since 2004 (Ryan Longwell).

- 9/17 vs. Minnesota: Converted each of his first four field goal attempts of the 2017 season, from 46-, 29-, 37- and 43-yards out...marked his
  fourth career regular-season game with four field goals made or more.
- 9/24 at Chicago: Converted a 32-yard field goal in the fourth quarter to tie the game up at 17.
- **10/1 at Baltimore:** Converted two-of-three field goals attempts (31- and 49-yards)...tied Mike Clark (1964-67: 57) for the eighth-most field goals made in Steelers history.
- 10/8 vs. Jacksonville: Converted each of his three field goal attempts (29-, 34- and 20-yards)...broke a tie with Mike Clark (1964-67: 57) for the sole possession of the eighth-most field goals made in Steelers history on his 29-yard field goal in the first quarter...converted at least three field goals in a regular-season game for the 11th time in his career.
- 10/15 at Kansas City: Converted a 24-yard field goal in the second quarter.
- 10/22 vs. Cincinnati: Converted five field goal attempts, (22-, 24-, 41-, 49- and 25-yards), tying as the fourth-most in a single-game in franchise history and the second-most in his NFL career (six, Dec. 18, 2016 at Cincinnati)...surpassed Lou Michaels (62) for the seventh-most field goals made in Steelers history.
- 10/29 at Detroit: Converted two field goal attempts (34- and 38-yards).
- 11/12 at Indianapolis: Converted two-of-three field goal attempts, a 41-yard field goal in the second quarter and a game-winning 33-yarder as
  time expired...his game-winning 33-yard field goal was the second game-winning field goal of his regular-season career...increased his career
  field goal total with the Steelers to 70 the seventh-most in team history.
- 11/16 vs. Tennessee: Converted each of his four field goal attempts 41-, 28-, 50- and 26-yards...his 50-yard field goal is the third field goal of at least 50 yards in his NFL career, all occurring at Heinz Field.

- 11/26 vs. Green Bay: Converted his lone field goal attempt of the game a career-long 53 yards as time expired...it was the third regular-season game-winning field goal and the fourth field goal of at least 50 yards or more in his NFL career...his 53-yard kick is the longest by a Steeler in Heinz Field history, ties as the longest field goal conversion at the stadium since it opened in 2001 (Dan Bailey, Nov. 13, 2016 vs. Dallas), and ties as the fourth-longest in team history.
- 12/4 at Cincinnati: Named AFC Special Teams Player of the Week...converted each of his three field goal attempts, 30-, 37- and 38-yards...his 38-yard game-winning field goal is the fourth game-winning kick in his regular-season career (within one minute of regulation or overtime).
- 12/10 vs. Baltimore: Converted each of his four field goal attempts (52-, 43-, 24- and 46-yards), establishing a new single-season career high for field goals made with 32 (29 in 2015)...his 46-yard game-winning field goal is the fifth game-winning kick in his regular-season career and fourth of 2017 (within one minute of regulation or overtime)...his 52-yard field goal in the second quarter is the fifth field goal of at least 50 yards in his NFL regular-season career, all occurring at Heinz Field (53 yards: Nov. 26, 2017 vs. Green Bay, 51 yards twice: Oct. 18, 2015 vs. Arizona and Dec. 16, 2015 vs. Indianapolis, 50: Nov. 16, 2017 vs. Tennessee)...surpassed Kris Brown (80) for the sixth-most field goals made in team history.
- 12/17 vs. New England: Converted his sole field goal attempt of the game a 51-yard field goal in the second quarter the sixth successful field goal of at least 50 yards in his NFL career all occurring at Heinz Field.
- 12/25 at Houston: Converted field goals from 34 and 36 yards...set a Steelers single-season record for the most field goals made with 35.
- 12/31 vs. Cleveland: Made 4-of-4 extra points, surpassing Norm Johnson (1995, 141) for most points by a Steeler in a single season.
- AFC Divisional Playoff 1/14 vs. Jacksonville: Converted each of his five extra point attempts to move into a tie with Jerome Bettis and Lynn Swann (54) for the seventh-most points in Steelers playoff history.

#### **BOSWELL'S GAME-BY-GAME STATISTICS**

SCORING												
Date	Opponent	G	FG	FGA	Pct.	Lg	Blk	ΧP	XPA	Pct.	Blk	Pts
9/10	at Cleveland	1	0	0	0.0	Ŏ	0	3	3	100.0	0	3
9/17	MINNESOTA	1	4	4	100.0	46	0	2	2	100.0	0	14
9/24	at Chicago	1	1	2	50.0	32	1	2	2	100.0	0	5
10/1	at Baltimore	1	2	3	66.7	49	0	2	2	100.0	0	8
10/8	<b>JACKSONVILLE</b>	1	3	3	100.0	34	0	0	0	0.0	0	9
10/15	at Kansas City	1	1	1	100.0	24	0	2	2	100.0	0	5
10/22	CINCINNATI	1	5	5	100.0	49	0	2	2	100.0	0	17
10/29	at Detroit	1	2	2	100.0	38	0	2	2	100.0	0	8
11/12	at Indianapolis	1	2	3	66.7	41	0	0	1	0.0	1	6
11/16	TENNESSEE	1	4	4	100.0	50	0	4	4	100.0	0	16
11/26	GREEN BAY	1	1	1	100.0	53	0	2	3	66.7	0	5
12/4	at Cincinnati	1	3	3	100.0	38	0	2	2	100.0	0	11
12/10	BALTIMORE	1	4	4	100.0	52	0	4	4	100.0	0	16
12/17	NEW ENGLAND	1	1	1	100.0	51	0	3	3	100.0	0	6
12/25	at Houston	1	2	2	100.0	36	0	4	4	100.0	0	10
12/31	CLEVELAND	1	0	0	0.0	0	0	4	4	100.0	0	4
SEASON TO		16	35	38	92.1	53	1	37	39	94.9	1	142
NFL TOTAL	.S	43	85	95	89.5	53	2	99	102	97.1	1	354
Date	Opponent	1-19	Pct.	20-29	Pct.	30-39	Pct.	40-49	Pct	. 50+	Pct.	
9/10	at Cleveland	0-0	0.0	0-0	0.0	0-0	0.0	0-0	0.0	0-0	0.0	
9/17	MINNESOTA	0-0	0.0	1-1	100.0	1-1	100.0	2-2	100.0	0-0	0.0	
9/24	at Chicago	0-0	0.0	0-0	0.0	1-2	50.0	0-0	0.0	0-0	0.0	
10/1	at Baltimore	0-0	0.0	0-0	0.0	1-1	100.0	1-2	50.0	0-0	0.0	
10/8	JACKSONVILLE	0-0	0.0	2-2	100.0	1-1	100.0	0-0	0.0	0-0	0.0	
10/15	at Kansas City	0-0	0.0	1-1	100.0	0-0	0.0	0-0	0.0	0-0	0.0	
10/22	CINCINNATI	0-0	0.0	3-3		0-0	0.0	2-2	100.0		0.0	
10/29	at Detroit	0-0	0.0	0-0		2-2	100.0	0-0	0.0		0.0	
11/12	at Indianapolis	0-0	0.0	0-0		1-2	50.0	1-1	100.0		0.0	
11/16	TENNESSEE	0-0	0.0	2-2		0-0	0.0	1-1	100.0		100.0	
11/26	GREEN BAY	0-0	0.0	0-0		0-0	0.0	0-0	0.0		100.0	
12/4	at Cincinnati	0-0	0.0	0-0		3-3	100.0	0-0	0.0		0.0	
12/10	BALTIMORE	0-0	0.0	1-1		0-0	0.0	2-2	100.0		100.0	
12/17	NEW ENGLAND	0-0	0.0	0-0		0-0	0.0	0-0	0.0		100.0	
12/25	at Houston	0-0	0.0	0-0		2-2	100.0	0-0	0.0		0.0	
12/31	CLEVELAND	0-0	0.0	0-0		0-0	0.0	0-0	0.0		0.0	
SEASON TO		0-0	0.0	10-10		12-14	85.7	9-10	90.0		100.0	
NFL TOTAL	S	1-1	100.0	21-21	100.0	28-31	90.3	29-34	85.3	3 6-8	75.0	

Career Regular-Season Special Teams Tackles (4): 2 in '15, 1 in '16 and 1 in '17.

Additional Statistics: Has five career game-winning field goals in the regular season (18 yards, 11/8/15 vs. Oakland, 33 yards, 11/12/17 at Indianapolis, 53 yards, 11/26/17 vs. Green Bay, 38 yards, 12/4/17 at Cincinnati, 46 yards, 12/10/17 vs. Baltimore).

#### SCORING POSTSEASON

Date	Opponent	G	FG	FGA	Pct.	Lg	Blk	XΡ	XP	A Pct.	Blk	Pts
1/14	JACKSONVILLE	1	0	0	0.0	0	0	5	5	100.0	0	5
POSTS	EASON TOTALS	1	0	0	0.0	0	0	5	5	100.0	0	5
CAREE	R TOTALS	6	15	15	100.0	47	0	9	11	81.8	0	54

### FIELD GOALS POSTSEASON

Date	Opponent	1-19	Pct.	20-29	Pct.	30-39	Pct.	40-49	Pct.	50+	Pct.
1/14	JACKSONVILLE	0-0	0-0	0-0	0.0	0-0	0.0	0-0	0.0	0-0	0.0
POSTS	EASON TOTALS	0-0	0-0	0-0	0.0	0-0	0.0	0-0	0.0	0-0	0.0
CAREE	R TOTALS	0-0	0.0	3-3	100.0	7-7	100.0	5-5	100.0	0-0	0.0

Additional Statistics: Has one career game-winning field goal in the postseason (35 yards, AFC Wild Card Game 1/9/16 at Cincinnati).

#### **84 ANTONIO BROWN**

Named team MVP in 2017...is the first Steeler to be named team MVP four times (2011, 2013, 2015 and 2017)...earned his fifth consecutive and sixth overall Pro Bowl selection in 2017...led the league in receiving yards (1,533), fifth in receptions (101), tied for fourth in touchdown receptions (9) and finished eighth in scrimmage yards (1,533) in 2017...is second all-time in team history with 733 receptions...recorded eight games in 2017 with at least 100 receiving yards - most in the league...posted six games with 10 or more catches in 2017 - most in the league...had six games with at least 10 receptions and 100 yards in 2017, tied for the second-most such games in a single season in NFL history...has the second-most receiving yards in franchise history and fifth most among active NFL players (9,910)...has the fourth-most scrimmage yards in franchise history (10,029)...has the most 100yard receiving games in franchise history (37)...has the most double-digit reception games in team history (19)...has the most games with at least 10 catches and 100 receiving yards in franchise history (16)...has third-most receiving touchdowns in team history (59)...is tied for the fourth-most combined touchdowns in team history (64)...has the second-most multi-receiving touchdown games in team history (15)...has the most games with at least 10 receptions in a player's first eight years in NFL history with 19...has the most 10-catch/100-yard games in a player's first eight years in NFL history (16)...has the second-most punt return yards in team history (1,759)...became the first Steeler in history to reach 200 receiving yards in two games with the franchise...has recorded at least one reception in 113 consecutive regular-season games played...has registered at least one reception in 122 consecutive games in which he has played, including the postseason - dating back to October 3, 2010...six 1,000-yard receiving seasons in his NFL career (5 consecutive) and is tied with Hines Ward for the most 1,000-yard receiving seasons in team history...recorded his fourth 1,300-receiving yard season and his fourth such campaign in the last five seasons...is the fourth player in NFL history to record five consecutive 90-catch seasons, joining Torry Holt (2002-07: six), Marvin Harrison (1999-2003: five) and Demaryius Thomas (2012-16: five)...his eight games with 100 receiving yards in 2017 are tied as the second-most 100-yard games in a single-season in team history (Antonio Brown, 2015: nine and Antonio Brown: 2014: eight)...recorded his fifth consecutive 1,200-receiving yard season in 2017 - tying Marvin Harrison, Michael Irvin and Chad Johnson for the fourth-longest streak in NFL history...is the first player in NFL history to record multiple seasons with at least five games with 10 receptions and 100 yards...became the first player in NFL history with at least 100 catches in five consecutive seasons...became the first player in Steelers history to record 1,000 receiving yards in fivestraight seasons...set an NFL record for the most receptions and receiving yards by a player in any five-year span in League history, now with 582 receptions (Marvin Harrison, 1999-2003: 563) and 7,848 receiving yards (Marvin Harrison, 1999-2003: 7,594)...set an NFL record for the most games with at least five catches and 50 receiving yards in the first eight years of a career with 80 (Torry Holt: 78)...set NFL records for most receptions and receiving yards by a player in their first career 100 regular-season games (672)...is just the second player in team history (Hines Ward) to record at least 700 receptions...set an NFL record for fewest games to reach 700 career receptions (111)...is just the second player in team history to record at least 9,000 receiving yards (Ward)...became the fifth player in team history with at least 60 total touchdowns, joining Franco Harris, Hines Ward, Jerome Bettis and John Stallworth....since entering the NFL in 2010, is one of four active players with at least 30 100-yard receiving games...is just one of five players in NFL history to record at least 40 touchdown receptions and to have at least five return touchdowns...became the third player in team history and 10th active NFL player to reach 7,500 receiving yards...set the NFL record for fewest games to reach 650 career receptions (104)...reached 9,000 career scrimmage yards in 106 regular-season games - marking the third-fewest games to the milestone in Steelers history (Jerome Bettis: 101 and Franco Harris: 104) and tying Randy Moss for the fifth-fewest games to the milestone by a wide receiver in NFL history...reached 9,000 career receiving yards in 107 regular-season games - marking the fewest games to the milestone in Steelers history (Ward: 159) and tying Randy Moss for the fourth-fewest games to the milestone in NFL history...has the fourth-most postseason receiving yards total in team playoff history with 837...has reached at least 100 receiving yards five times in his NFL postseason career - tying John Stallworth and Hines Ward for the most 100-receiving yard games in franchise playoff history...is tied with Franco Harris (51) for the third-most postseason receptions in team history...is the fourth player in Steelers playoff history with at least 50 receptions, joining Hines Ward, John Stallworth and Franco Harris...his streak of at least five catches and 50 receiving yards in seven consecutive postseason games is the fourth longest in NFL playoff history...has caught at least five passes in seven consecutive playoff games, extending his record for the longest such streak in Steelers postseason history...is the fourth player in team playoff record books to reach at least 800 receiving yards, joining Hines Ward, John Stallworth and Lynn Swann...tied with Heath Miller (4) for the fourth most touchdown catches in Steelers postseason history...tied John Stallworth for the most multi-touchdown catch games in team postseason history with two...has the fifth-most scrimmage yards in team postseason history with 855.

- 9/10 at Cleveland: Made his 75th career start in NFL regular-season games and set Steelers Kickoff Weekend game records for receptions (11)...ended the first half with six catches for 102 yards to mark the seventh time in his NFL career eclipsing 100 receiving yards in the opening half of a game...his 182 receiving yards are the second-most receiving yards by a Steeler in a Week One game...recorded his 30th career 100-yard receiving game breaking a tie with Hines Ward for the most such games in Steelers history...increased his Steelers record to 14 games with 10 or more catches.
- 9/17 vs. Minnesota: Led the Steelers and tied for the game high in receptions (five) for 62 yards with a long of 26.
- 9/24 at Chicago: Totaled game highs in receptions (10) and receiving yards (110) to go along with his first touchdown catch of the season...reached 650 career receptions on his second catch in his 104th career regular-season game, setting an NFL record for the fewest games to the milestone (Marvin Harrison: 107)...surpassed John Stallworth (8,723) for the second-most receiving yards in franchise history.
- 10/1 at Baltimore: Tied for the team lead in receptions (Le'Veon Bell) with four grabs for 34 yards...increased his career reception total to 78 in games against Baltimore the most among active NFL players in games vs. the Ravens.
- 10/8 vs. Jacksonville: Posted his third game of the season with at least 10 catches and 100 receiving yards, finishing with a game-high 157 receiving yards and tying for the game high with 10 receptions (Le'Veon Bell)...became the fourth player in Steelers history with at least 9,000 scrimmage yards, increasing his total to 9,041 the fourth-most in team history...caught a 49-yard pass in the first quarter the 27th 40-plus yard reception of his regular-season NFL career and the 13th longest.

- 10/15 at Kansas City: Recorded game highs in receptions (8) and receiving yards (155), and added a 51-yard touchdown catch from QB Ben Roethlisberger...broke a tie with Lynn Swann (51) for sole possession of the third-most touchdown receptions in Steelers history...Reached 9,000 career receiving yards in 107 regular-season games marking the fewest games to the milestone in Steelers history (Ward: 159) and tying Randy Moss for the fourth-fewest games to the milestone in NFL history.
- 10/22 vs. Cincinnati: Led all receivers with a game-high 65 receiving yards on a team-best four receptions, including a seven-yard touchdown from QB Ben Roethlisberger in the first quarter.
- 10/29 at Detroit: Caught five passes for 70 yards, including a 40-yard grab.
- 11/12 at Indianapolis: Caught three passes for 47 yards, including a 32-yard reception on the team's game-winning drive.
- 11/16 vs. Tennessee: Named AFC Offensive Player of the Week...tallied game highs in receptions (10), receiving yards (144) and touchdown catches (3)...caught three touchdown passes for the second time in his NFL career (Nov. 29, 2016 at Indianapolis), joining John Stallworth (two) for the most games with three touchdown catches in Steelers history...reached 1,000 receiving yards in 2017 to mark the sixth 1,000-yard season of his NFL career and fifth consecutive...surpassed Larry Fitzgerald (693) for the fourth-most receptions by a player in their first eight seasons in NFL history, with 702...posted his fourth game of 2017 with at least 10 catches and 100 receiving yards...tied Brandon Marshall for the most games with at least 10 receptions in a player's first eight years in NFL history with 17...tied Andre Johnson (14) for the second-most 10-catch-100-yard games in a player's first eight years in NFL history...set an NFL record for the fewest games to reach 700 receptions in 111 (previous: Marvin Harrison, 114).
- 11/26 vs. Green Bay: Led all players with 169 receiving yards and two touchdown catches, finishing second in receptions (10)...caught two passes for 23 and 14 yards on the final drive of the game to set up the game-winning field goal...set an NFL record for the most games with at least 10 receptions in a player's first eight years in NFL history with 18...tied Brandon Marshall (15) for the most 10-catch/100-yard games in a player's first eight years in NFL history.
- 12/4 at Cincinnati: Totaled 101 receiving yards on a game-high eight catches with one touchdown...broke a tie with Torry Holt and Brandon Marshall (712) for sole possession of the second-most receptions by a player in their first eight seasons in NFL history, with 717 (Marvin Harrison, 1996-2003: 759)...broke a tie with Torry Holt and Brandon Marshall (712) for sole possession of the second-most receptions by a player in their first eight seasons in NFL history, with 720 (Marvin Harrison, 1996-2003: 759)...surpassed Larry Fitzgerald (9,615) for the sixth-most receiving yards by an NFL player in the first eight years of a career...set NFL records for the most receptions (569) and receiving yards (7,611) by a player in any five-year span in League history.
- 12/10 vs. Baltimore: Led all players in receptions (11) and receiving yards (213)...his 213 receiving yards are the fourth-most in a single game in Steelers history...reached 90 receptions in 2017 on his second catch, extending his Steelers record for consecutive seasons with at least 90 catches to five...set an NFL record for the most games with at least 10 catches and 100 receiving yards in the first eight years of a career, now with 16 (Brandon Marshall: 15)...tied an NFL record for the most career games with at least eight receptions and 180 receiving yards with seven (Isaac Bruce and Charley Hennigan)...posted his sixth game of 2017 with at least 10 catches and 100 receiving yards tied for the second-most such games by a player in a single-season in NFL history with Calvin Johnson (2012) and Wes Welker (2009), trailing only Andre Johnson (2008: seven games)...became the first Steeler in team history to reach 200 receiving yards in two games with the franchise.
- 12/17 vs. New England: Finished the game with two catches for 24 yards before leaving the game in the second quarter with a calf injury... became the first player in NFL history with at least 100 catches in five consecutive seasons on his first reception.
- 12/25 at Houston: Inactive due to a calf injury.
- 12/31 vs. Cleveland: Inactive due to a calf injury.
- AFC Divisional Playoff 1/14 vs. Jacksonville: Led all players with game-bests in receiving yards (132) and touchdown catches (2), hauling in seven catches...his 132 receiving yards are a new personal-best in the postseason and are the fifth-most in team postseason history...surpassed Jerome Bettis (731) for the fifth-most scrimmage yards in team postseason history...tied Franco Harris (51) for the third-most postseason receptions in team history...tied Heath Miller (four) for the fourth most touchdown catches in Steelers postseason history...tied John Stallworth for the most multi-touchdown catch games in team postseason history with two.

					BRC	Wn's G	AME-BY	'-GAME ST	TATISTICS				
			REC	<b>EIVING</b>						RUS	HING		
Date	Opponent	GP	GS	Rec	Yds	Avg	Lg	TD	No	Yds	Avg	Lg	TD
9/10	at Cleveland	1	1	11	182	16.5	50	0	0	0	0.0	Ō	0
9/17	MINNESOTA	1	1	5	62	12.4	26	0	0	0	0.0	0	0
9/24	at Chicago	1	1	10	110	11.0	12	1	0	0	0.0	0	0
10/1	at Baltimore	1	1	4	34	8.5	14	0	0	0	0.0	0	0
10/8	JACKSONVILLE	1	1	10	157	15.7	49	0	0	0	0.0	0	0
10/15	at Kansas City	1	1	8	155	19.4	51t	1	0	0	0.0	0	0
10/22	CINCINNATI	1	1	4	65	16.3	23	1	0	0	0.0	0	0
10/29	at Detroit	1	1	5	70	14.0	40	0	0	0	0.0	0	0
11/12	at Indianapolis	1	1	3	47	15.7	32	0	0	0	0.0	0	0
11/16	TENNESSEE	1	1	10	144	14.4	41t	3	0	0	0.0	0	0
11/26	GREEN BAY	1	1	10	169	16.9	39	2	0	0	0.0	0	0
12/4	at Cincinnati	1	1	8	101	12.6	24	1	0	0	0.0	0	0
12/10	BALTIMORE	1	1	11	213	19.4	57	0	0	0	0.0	0	0
12/17	NEW ENGLAND	1	1	2	24	12.0	19	0	0	0	0.0	0	0
12/25	at Houston						INA	ACTIVE					
12/31	CLEVELAND						INA	ACTIVE					
SEASON TO	DTALS	14	14	101	1,533	15.2	57	9	0	0	0.0	0	0
NFL TOTAL	.S	115	88	733	9,910	13.5	79t	59	31	119	3.8	16	0

		PUNT RETURNS								
Date	Opponent	No	FC	Yds	Avg	Lg	TD			
10/1	at Baltimore	2	1	15	7.5	9	0			
10/8	JACKSONVILLE	1	1	0	0.0	0	0			
10/15	at Kansas City	1	1	0	0.0	0	0			
10/22	CINCINNATI	1	2	7	7.0	7	0			
10/29	at Detroit	0	1	0	0.0	0	0			
11/12	at Indianapolis	1	2	7	7.0	7	0			
11/16	TENNESSEE	2	0	23	11.5	16	0			
11/26	GREEN BAY	3	2	9	3.0	7	0			
SEASON	TOTALS	11	10	61	5.5	16	0			
NFL TOTA	ALS	186	112	1,759	9.5	71t	4			

Career Regular-Season Special Teams Tackles (4): 2 in '10, 1 in '14 and 1 in '15.

Additional Statistics: Completed a three-yard touchdown pass to WR Lance Moore on 10/20/14 vs. Houston.

#### **POSTSEASON**

12/10

12/17

12/25

12/31

BALTIMORE

at Houston

**CLEVELAND** 

SEASON TOTALS

**NFL TOTALS** 

NEW ENGLAND

15

8

					R	ECFINING	j			R	JSHING		
Date	Opponent	GP	GS	Rec	Yds	Avg	Lg	TD	No	Yds	Avg	Lg	TD
1/14	JACKSONVILLE	1	1	7	132	18.9	43t	2	0	0	0.0	Ō	0
POSTS	EASON TOTALS	1	1	7	132	18.9	43t	2	0	0	0.0	0	0
CAREE	R TOTALS	10	6	51	837	16.4	62t	4	1	18	18.0	18	0

DEACHUMA

#### **10 MARTAVIS BRYANT**

Reached at least 500 receiving yards in each of his first three seasons in the NFL, including back-to-back seasons of 600 receiving yards (2014: 549, 2015: 765 and 2017: 603)...caught 50 passes in 2017, marking his second consecutive season with at least 50 catches...became the 12th player in Steelers playoff history with at least 20 receptions...tied with Plaxico Burress and Santonio Holmes (3) for the sixth-most touchdown catches in team playoff history.

9/17 vs. Minnesota: Posted game highs in receiving yards (91) and scrimmage yards (98)...caught the 15th touchdown reception of his NFL
career on a 27-yard completion from QB Ben Roethlisberger in the first quarter...hauled in a 51-yard catch in the third quarter, the seventh
reception of 50 or more yards in his NFL career.

DUGUNO

**RUSHING** 

0.0

0.0

8.0

0.0

3.7

13

8

22

6

0

0

0

0

- 10/1 at Baltimore: Caught three passes for 48 yards (16.0 avg.).
- 11/12 at Indianapolis: Caught a pass from QB Ben Roethlisberger, converting a two-point conversion to tie the game in the fourth quarter...had a 19-yard reception on the game-winning drive to convert on third down.
- 11/26 vs. Green Bay: Tallied four receptions for 40 receiving yards, including one touchdown catch...caught a 17-yard touchdown pass from QB Ben Roethlisberger in the second quarter, his second touchdown catch of 2017, and the 17th touchdown of his NFL career (16 receiving / 1 rushing)...hauled in the 100th reception of his NFL on his first reception a gain of 10 yards on a throw from QB Ben Roethlisberger...returned the opening kickoff 38 yards, the first kickoff return of his NFL career, and the longest kickoff return by a Steeler in 2017.
- 12/4 at Cincinnati: Caught four passes for 40 yards.
- 12/10 vs. Baltimore: Caught six passes for 33 yards.
- 12/17 vs. New England: Caught four passes for 59 yards, including his third touchdown catch of the season on a 4-yard pass from QB Ben Roethlisberger in the second quarter, increasing career touchdown total to 18 (17 receiving / 1 rushing).
- 12/25 at Houston: Caught three passes for 60 yards.

**RECEIVING** 

- 12/31 vs. Cleveland: Caught six passes for 65 yards, reaching 600 receiving yards for back-to-back seasons of his NFL career.
- AFC Divisional Playoff 1/14 vs. Jacksonville: Caught two passes for 78 yards, including a 36-yard touchdown pass from QB Ben Roethlisberger on a 4th-and-11 play with 32 seconds remaining in the first half...tied Plaxico Burress and Santonio Holmes (3) for the sixth-most touchdown catches in team playoff history.

**BRYANT'S GAME-BY-GAME STATISTICS** 

Date	Opponent	GP	GS	Rec	Yds	Avg	Lg	TD	No	Yds	Avg	Lg	TD
9/10	at Cleveland	1	0	2	14	7.0	14	0	0	0	0.0	Ö	0
9/17	MINNESOTA	1	0	3	91	30.3	51	1	1	7	7.0	7	0
9/24	at Chicago	1	1	2	30	15.0	17	0	0	0	0.0	0	0
10/1	at Baltimore	1	0	3	48	16.0	24	0	0	0	0.0	0	0
10/8	<b>JACKSONVILLE</b>	1	1	5	21	4.2	9	0	1	13	13.0	13	0
10/15	at Kansas City	1	1	2	27	13.5	20	0	0	0	0.0	0	0
10/22	CINCINNATI	1	1	1	3	3.0	3	0	1	3	3.0	3	0
10/29	at Detroit						INA	ACTIVE					
11/12	at Indianapolis	1	0	3	42	14.0	19	0	1	-9	-9.0	-9	0
11/16	TENNESSEE	1	0	2	30	15.0	20	0	0	0	0.0	0	0
11/26	GREEN BAY	1	1	4	40	10.0	17t	1	1	1	1.0	1	0
12/4	at Cincinnati	1	0	4	40	10.0	15	0	0	0	0.0	0	0

5.5

14.8

20.0

10.8

12.1

15.2

36

17

51

0

33

60

65

603

3

50

		KICK RETURNS									
Date	Opponent	No	FC	Yds	Avg	Lg	TD				
11/26	GREEN BAY	2	0	58	29.0	38	0				
12/4	at Cincinnati	2	0	38	19.0	22	0				
12/10	BALTIMORE	5	0	55	11.0	21	0				
SEASON	TOTALS	9	0	151	16.8	38	0				

#### **POSTSEASON**

					R	ECEIVING	i			R	JOHING		
Date	Opponent	GP	GS	Rec	Yds	Avg	Lg	TD	No	Yds	Avg	Lg	TD
1/14	JACKSONVILLE	1	0	2	78	39.0	42	1	0	0	0.0	Ō	0
POSTSI	EASON TOTALS	1	0	2	78	39.0	42	1	0	0	0.0	0	0
CAREE	R TOTALS	4	2	21	322	15.3	52	3	4	90	22.5	44	0

#### **25 ARTIE BURNS**

Reached 13 passes defensed in 2017 to mark his second consecutive season with at least 10 passes defensed and tie a single-season career high (2016: 13).

- 9/17 vs. Minnesota: Recovered a fumble forced by William Gay in the final two minutes of the fourth quarter to end the game and solidify a Steelers win.
- 10/29 at Detroit: Led the Steelers with 9 tackles (8 solo), including a defensive fumble recovery on a Detroit WR Golden Tate fumble in the fourth quarter, the second defensive fumble recovery of his NFL career and of the season.
- 12/17 vs. New England: Finished second on the defense with 7 total tackles (5 solo), along with one pass defensed.
- 12/25 at Houston: Picked off Houston QB T.J. Yates in the end zone for the first interception of his 2017 season, and the fourth interception of his NFL career.
- 12/31 vs. Cleveland: Had one pass defensed, tying his single-season career high for passes defensed of 13.

		BURNS' GAME-BY-GAME STATISTICS										
Date	Opponent	GP	GS	T	ΑT	TOT	Sacks	Yds	Int/Yds	PD	FF	FR
9/10	at Cleveland	1	1	2	1	3	0.0	0.0	0/0	0	0	0
9/17	MINNESOTA	1	1	2	1	3	0.0	0.0	0/0	1	0	1
9/24	at Chicago	1	1	3	0	3	0.0	0.0	0/0	1	0	0
10/1	at Baltimore	1	1	4	0	4	0.0	0.0	0/0	1	0	0
10/8	JACKSONVILLE	1	1	2	0	2	0.0	0.0	0.0	0	0	0
10/15	at Kansas City	1	1	0	0	0	0.0	0.0	0/0	2	0	0
10/22	CINCINNATI	1	1	0	0	0	0.0	0.0	0/0	0	0	0
10/29	at Detroit	1	1	8	1	9	0.0	0.0	0/0	1	0	1
11/12	at Indianapolis	1	1	2	0	2	0.0	0.0	0/0	0	0	0
11/16	TENNESSEE	1	1	8	0	8	0.0	0.0	0/0	1	0	0
11/26	GREEN BAY	1	1	4	0	4	0.0	0.0	0.0	0	0	0
12/4	at Cincinnati	1	1	1	1	2	0.0	0.0	0/0	2	0	0
12/10	BALTIMORE	1	1	2	0	2	0.0	0.0	0/0	1	0	0
12/17	NEW ENGLAND	1	1	5	2	7	0.0	0.0	0/0	1	0	0
12/25	at Houston	1	1	1	1	2	0.0	0.0	1/0	1	0	0
12/31	CLEVELAND	1	1	2	0	2	0.0	0.0	0/0	1	0	0
SEASON TO	16	16	47	7	54	0.0	0.0	1/0	13	0	2	
NFL TOTAL	.S	32	25	98	20	118	0.0	0.0	4/13	26	0	2

Career Regular-Season Special Teams Tackles (1): 1 in '16.

Additional Statistics: Recovered his first career fumble on special teams 9/17/17 vs. Minnesota.

POSTSEASON												
1/14	JACKSONVILLE	1	1	2	1	3	0.0	0.0	0/0	2	0	0
POSTSE	ASON TOTALS	1	1	2	1	3	0.0	0.0	0/0	2	0	0
CAREER	TOTALS	4	4	11	4	15	0.0	0.0	0/0	2	0	1

#### **57 KAMERON CANADAY**

Handed all of the team's long-snapping duties, including for K Chris Boswell's franchise record-setting season with 35 field goals and 142 points.

• 9/10 vs. Cleveland: Made his Steelers debut...recorded one special teams tackle.

#### **56 ANTHONY CHICKILLO**

Finished with a career-high 3.0 sacks in 2017.

- 9/10 vs. Cleveland: Recovered a punt blocked by Tyler Matakevich in the end zone for the team's first touchdown of 2017 and to mark the Steelers first blocked punt for a touchdown since 1998 (Lance Brown block/Fred McAfee recovery, at Kansas City, Oct. 26)...sacked Cleveland QB DeShone Kizer twice, marking the first multi-sack game of his career and increasing his career total to 4.5...tied a single game career high with 6 tackles.
- 9/24 at Chicago: Brought down Chicago QB Mike Glennon for a sack of 10-yards in the second quarter, increasing his 2017 total to 3.0 to mark a new single-season high (2016: 2.5).

		CHICKILLO'S GAME-BY-GAME STATISTICS										
Date	Opponent	GP	GS	T	ΑT	TOT	Sacks	Yds	Int/Yds	PD	FF	FR
9/10	at Cleveland	1	1	4	2	6	2.0	15.0	0/0	0	0	0
9/17	MINNESOTA	1	0	1	3	4	0.0	0.0	0/0	0	0	0
9/24	at Chicago	1	1	1	0	1	1.0	10.0	0/0	0	0	0
10/1	at Baltimore	1	0	0	0	0	0.0	0.0	0/0	0	0	0
10/8	<b>JACKSONVILLE</b>	1	0	0	0	0	0.0	0.0	0/0	0	0	0
10/15	at Kansas City	1	0	0	0	0	0.0	0.0	0/0	0	0	0
10/22	CINCINNATI	1	0	0	0	0	0.0	0.0	0/0	1	0	0
10/29	at Detroit	1	0	0	0	0	0.0	0.0	0/0	0	0	0
11/12	at Indianapolis	1	0	0	0	0	0.0	0.0	0/0	0	0	0
11/16	TENNESSEE	1	0	1	0	1	0.0	0.0	0/0	0	0	0
11/26	GREEN BAY	1	0	0	0	0	0.0	0.0	0/0	0	0	0
12/4	at Cincinnati	1	0	1	0	1	0.0	0.0	0/0	0	0	0
12/10	BALTIMORE	1	0	0	0	0	0.0	0.0	0/0	0	0	0
12/17	NEW ENGLAND	1	0	0	0	0	0.0	0.0	0/0	0	0	0
12/25	at Houston	1	0	0	0	0	0.0	0.0	0/0	0	0	0
12/31	CLEVELAND	1	0	1	0	1	0.0	0.0	0/0	0	0	0
SEASON 7	TOTALS	16	2	9	5	14	3.0	25.0	0/0	1	0	0
NFL TOTA	LS	38	9	28	10	38	5.5	47.0	0/0	1	3	1

Career Regular-Season Special Teams Tackles (16): 6 in '15, 5 in '16 and 5 in '17.

Additional Statistics: Recovered his first career fumble on special teams 11/8/15 vs. Oakland...forced his first career fumble on special teams 1/3/16 at Cleveland... recovered a punt blocked by Tyler Matakevich in the end zone for the team's first touchdown of the season 9/10/17 at Cleveland.

POSTSE	POSTSEASON											
1/14	JACKSONVILLE	1	0	0	0	0	0.0	0.0	0/0	0	0	0
POSTSE	ASON TOTALS	1	0	0	0	0	0.0	0.0	0/0	0	0	0
CAREER	TOTALS	4	0	0	0	0	0.0	0.0	0/0	0	0	0

Career Postseason Special Teams Tackles (1): 1 in '17.

#### 28 SEAN DAVIS

Led the team with a career-high 90 tackles in 2017...his 90 tackles ranked eighth in the league among defensive backs...became the first defensive back to lead the team in tackles since 2011 (Ryan Clark).

- 9/17 vs. Minnesota: Tied for the team lead in tackles with 8 (7 solo).
- 9/24 at Chicago: Left the game with an ankle injury and did not return.
- 10/1 at Baltimore: Led the secondary with 5 tackles, all solo, and posted one pass defensed.
- 10/15 at Kansas City: Led the Steelers and tied for the game high with 8 tackles (6 solo).
- 10/22 vs. Cincinnati: Credited with a forced fumble in the third quarter the first forced fumble of his NFL career.
- 10/29 at Detroit: Recorded 6 tackles (5 solo) and matched a single-season career high of 5 passes defensed (2016) with two pass breakups.
- 11/12 at Indianapolis: Led the Steelers in tackles with 7 (6 solo), including a tackle for loss.
- 11/16 vs. Tennessee: Posted the fourth interception of the game for the Steelers' defense his first of 2017 and second of his NFL career.
- 12/4 at Cincinnati: Tied with LB Tyler Matakevich for the second-most tackles on the defense (7, 4 solo).
- 12/10 vs. Baltimore: Recorded a team-high and career-best 12 tackles (8 solo), en route to setting a new single-season career high for tackles with 73 (2016: 69)...picked off Baltimore QB Joe Flacco at Pittsburgh's 6-yard line on the Ravens' first offensive possession...the interception was the third of his NFL career, and second of 2017, setting a new single-season career high.
- 12/17 vs. New England: Led all defenders with 10 total tackles (7 solo) the second game of his NFL career with at least 10 tackles and his second consecutive.
- 12/31 vs. Cleveland: Posted his first sack of 2017, his third interception of 2017 and finished the game with 3 tackles (2 solo)...posted a sack of Cleveland QB Deshone Kizer on the team's first drive, a loss of 12 yards, increasing his career total to 2.5...intercepted Kizer in the fourth quarter, his third interception of 2017 and the fourth of his NFL career.
- AFC Divisional Playoff 1/14 vs. Jacksonville: Led Pittsburgh's defense with 12 total tackles (9 solo).

					DA	VIS' G	AME-BY-	GAMES	STATISTIC	CS		
Date	Opponent	GP	GS	Т	ΑT	TOT	Sacks	Yds	Int/Yds	PD	FF	FR
9/10	at Cleveland	1	1	3	0	3	0.0	0.0	0/0	0	0	0
9/14	MINNESOTA	1	1	7	1	8	0.0	0.0	0/0	0	0	0
9/24	at Chicago	1	1	0	1	1	0.0	0.0	0/0	0	0	0
10/1	at Baltimore	1	1	5	0	5	0.0	0.0	0/0	1	0	0
10/8	JACKSONVILLE	1	1	3	2	5	0.0	0.0	0/0	0	0	0
10/15	at Kansas City	1	1	6	2	8	0.0	0.0	0/0	1	0	0
10/22	CINCINNATI	1	1	3	1	4	0.0	0.0	0/0	1	1	0
10/29	at Detroit	1	1	4	1	5	0.0	0.0	0/0	2	0	0
11/12	at Indianapolis	1	1	6	1	7	0.0	0.0	0/0	0	0	0
11/16	TENNESSEE	1	1	2	1	3	0.0	0.0	1/41	1	0	0
11/26	GREEN BAY	1	1	5	0	5	0.0	0.0	0/0	0	0	0
12/4	at Cincinnati	1	1	4	3	7	0.0	0.0	0/0	0	0	0
12/10	BALTIMORE	1	1	8	4	12	0.0	0.0	1/35	1	0	0
12/17	NEW ENGLAND	1	1	7	3	10	0.0	0.0	0/0	0	0	0
12/25	at Houston	1	1	3	1	4	0.0	0.0	0/0	0	0	0
12/31	CLEVELAND	1	1	2	1	3	1.0	12.0	1/0	1	0	0
SEASON 1	OTALS	16	16	69	21	90	1.0	12.0	3/76	8	1	0
NFL TOTA	LS	32	25	123	36	159	2.5	22.0	4/76	13	1	1
D0070F4	2011											
POSTSEA						10			0.10			
1/14	JACKSONVILLE	1	1	9	3	12	0.0	0.0	0/0	0	0	0
	SON TOTALS	1	1	9	3	12	0.0	0.0	0/0	0	0	0
CAREER 1	OTALS	4	4	18	10	28	1.0	0.0	0/0	0	0	0

Career Regular-Season Special Teams Tackles (3): 1 in '16 and 2 in '17.

#### **66 DAVID DECASTRO**

Earned his third-straight Pro Bowl selection in 2017...recipient of "The Chief Award" by the Pittsburgh Chapter of Pro Football Writers of America...part of an offensive line that yielded just 24 sacks – tied as third-fewest in the NFL.

- 10/1 at Baltimore: Part of an offensive line that helped block for RB Le'Veon Bell to rush for 144 yards and two touchdowns.
- 10/15 at Kansas City: Part of an offensive line that helped block for RB Le'Veon Bell to rush for 179 yards and one touchdown, which ties for the tenth-most rushing yards in a single-game in Steelers history.
- 10/22 vs. Cincinnati: Part of an offensive line that gave up zero sacks and helped block for RB Le'Veon Bell to rush for 134 yards.
- 10/29 at Detroit: Part of an offensive line that gave up zero sacks for the second week in a row.
- 12/25 at Houston: Part of an offensive line that gave up zero sacks.

#### **DECASTRO'S NFL TOTALS**

Year	Team	GP	GS
2017	Pittsburgh	15	15
NFL TOT	ALS	82	81

#### **DECASTRO'S CAREER POSTSEASON TOTALS**

Year	i eam	GP	GS
2017	Pittsburgh	1	1
CAREER	RTOTALS	7	7

#### **5 JOSHUA DOBBS**

Dressed but did not see action 12/31 vs. Cleveland.

#### **DOBB'S GAME-BY-GAME STATISTICS**

								·							
								Yds/					Yds		
Date	Opponent	GP	GS	Att	Cmp	Pct.	Yds	Att	TD	Int	Lg	Sk	Lst	Rtg	
9/10	at Cleveland						IN	ACTIVE							
9/17	MINNESOTA						IN	ACTIVE							
9/24	at Chicago						IN	ACTIVE							
10/1	at Baltimore						IN	ACTIVE							
10/8	JACKSONVILLE						IN	ACTIVE							
10/15	at Kansas City						IN	ACTIVE							
10/22	CINCINNATI						IN	ACTIVE							
10/29	at Detroit						IN	ACTIVE							
11/12	at Indianapolis						IN	ACTIVE							
11/16	TENNESSEE						IN	ACTIVE							
11/26	GREEN BAY						IN	ACTIVE							
12/4	at Cincinnati						IN	ACTIVE							
12/10	BALTIMORE							ACTIVE							
12/17	NEW ENGLAND							ACTIVE							
12/25	at Houston							ACTIVE							
12/31	CLEVELAND					DI	D NOT PA	ARTICIPA	TE						
SEASON TO	OTALS	0	0	0	0	0.0	0	0.0	0	0	0	0	0	0.0	

POSTSEASON

1/14 JACKSONVILLE
POSTSEASON TOTALS

INACTIVE
INACTIVE

#### **48 BUD DUPREE**

Recorded career-highs in tackles (40) and sacks (6.0) in 2017...has recorded at least 4.0 sacks in each of his first three seasons in the NFL (2015: 4.0, 2016: 4.5 and 2017: 5.0).

- 9/17 vs. Minnesota: Made his 2017 debut and recorded a sack of Minnesota QB Case Keenum for a loss of 11 yards, increasing his career sack total to 9.5.
- 10/1 at Baltimore: Credited with a half-sack of Baltimore QB Joe Flacco (nine yards) in the fourth quarter, increasing his season total to 2.0 and his career total to 10.5.
- 10/22 vs. Cincinnati: Posted his third sack of the season, bringing down Cincinnati QB Andy Dalton in the fourth quarter for a loss of 13 yards.
- 11/12 at Indianapolis: Totaled 4 tackles (all solo), a sack and 3 tackles for loss...credited with a sack of Indianapolis QB Jacoby Brissett, for a loss of 13 yards.
- 12/4 at Cincinnati: Established a single-season career high with 5.0 sacks in 2017, bringing down Cincinnati QB Andy Dalton in the fourth quarter (4.5 in 2016).
- 12/17 vs. New England: Recorded a sack of New England QB Tom Brady for a loss of seven yards in the fourth quarter.
- 12/25 at Houston: Made 6 tackles (5 solo)...recovered a fumble forced by DE Cameron Heyward in the second quarter, the first defensive fumble recovery of his NFL career.

					DUPI	REE'S (	GAME-B	Y-GAME	STATIST	TICS		
Date	Opponent	GP	GS	T	ΑT	TOT	Sacks	Yds	Int/Yds	PD	FF	FR
9/10	at Cleveland				IN	ACTIVE						
9/17	MINNESOTA	1	1	1	1	2	1.0	11.0	0/0	1	0	0
9/24	at Chicago	1	1	4	0	4	0.0	0.0	0/0	0	0	0
10/1	at Baltimore	1	1	3	1	4	1.0	9.0	0/0	0	0	0
10/8	JACKSONVILLE	1	1	0	1	1	0.0	0.0	0/0	0	0	0
10/15	at Kansas City	1	1	1	0	1	0.0	0.0	0/0	0	0	0
10/22	CINCINNATI	1	1	1	2	3	1.0	13.0	0/0	0	0	0
10/29	at Detroit	1	1	2	1	3	0.0	0.0	0/0	0	0	0
11/12	at Indianapolis	1	1	4	0	4	1.0	13.0	0/0	0	0	0
11/16	TENNESSEE	1	1	1	1	2	0.0	0.0	0/0	0	0	0
11/26	GREEN BAY	1	1	3	1	4	0.0	0.0	0/0	0	0	0
12/4	at Cincinnati	1	1	1	1	2	1.0	3.0	0/0	0	0	0
12/10	BALTIMORE	1	1	1	0	1	0.0	0.0	0/0	0	0	0
12/17	NEW ENGLAND	1	1	2	0	2	1.0	7.0	0/0	0	0	0
12/25	at Houston	1	1	5	1	6	0.0	0.0	0/0	0	0	1
12/31	CLEVELAND	1	1	0	0	0	0.0	0.0	0/0	0	0	0
SEASON	TOTALS	15	15	31	9	40	6.0	56.0	0/0	1	0	1
NFL TOTA	ALS	38	24	67	23	90	14.5	87.5	0/0	3	1	1
POSTSEA	ASON											
1/14	JACKSONVILLE	1	1	3	1	4	0.0	0.0	0/0	0	0	0
POSTSE#	ASON TOTALS	1	1	3	1	4	0.0	0.0	0/0	0	0	0
CAREER	TOTALS	6	6	17	8	25	0.5	3.0	0/0	1	0	0

#### 71 MATT FEILER

Dressed and saw action at Chicago (9/24), at Baltimore (10/1), vs. Jacksonville (10/8), at Kansas City (10/15) and vs. Cincinnati (10/22).

- 10/29 at Detroit: Part of an offensive line that gave up zero sacks.
- 12/25 at Houston: Part of an offensive line that gave up zero sacks.
- 12/31 vs. Cleveland: Made the first start of his NFL career at right guard.

#### **FEILER'S NFL TOTALS**

Year	Team	GP	GS
2017	Pittsburgh	4	1
NFL TOT	ALS	5	1

#### 67 B.J. FINNEY

Dressed but did not see action 9/10 at Cleveland and 11/12 at Indianapolis.

- 10/1 at Baltimore: Made first start of 2017 at tight end.
- **10/15 at Kansas City:** Started at left guard in place of injured Ramon Foster...part of an offensive line that helped block for RB Le'Veon Bell to rush for 179 yards and one touchdown, which ties for the tenth-most rushing yards in a single game in Steelers history.
- 10/22 vs. Cincinnati: Part of an offensive line that gave up zero sacks and helped block for RB Le'Veon Bell to rush for 134 yards.
- 10/29 at Detroit: Part of an offensive line that gave up zero sacks for the second week in a row.
- 12/25 at Houston: Started at left guard in place of Ramon Foster, who was inactive with a concussion...part of an offensive line that gave up zero sacks.
- 12/31 vs. Cleveland: Started at center...left the game with a thigh injury in the second quarter and did not return.

#### **FINNEY'S NFL TOTALS**

Year	Team	GP	GS
2017	Pittsburgh	14	4
NFL TOT	ALS	27	7

#### FINNEY'S CAREER POSTSEASON TOTALS

Year	Team	GP	GS
2017	Pittsburgh	1	0
NFL TOT	ALS	1	0

#### 54 L.J. FORT

- 9/10 at Cleveland: Recorded 2 special teams tackles.
- 11/26 vs. Green Bay: Recorded 1 special teams tackle.
- 12/31 vs. Cleveland: Recorded a sack of Cleveland QB Deshone Kizer in the third quarter, a loss of seven yards, his second
- career sack and first of 2017 (Sept. 9, 2012 vs. Philadelphia while with Cleveland).

		FORT'S GAME-BY-GAME STATISTICS										
Date	Opponent	GP	GS	T	ΑT	TOT	Sacks	Yds	Int/Yds	PD	FF	FR
9/10	at Cleveland	1	0	0	0	0	0.0	0.0	0/0	0	0	0
9/17	MINNESOTA					P	RACTICE	SQUAD				
9/24	at Chicago	1	0	0	0	0	0.0	0.0	0/0	0	0	0
10/1	at Baltimore	1	0	0	0	0	0.0	0.0	0/0	0	0	0
10/8	JACKSONVILLE	1	0	0	0	0	0.0	0.0	0/0	0	0	0
10/15	at Kansas City	1	0	0	0	0	0.0	0.0	0/0	0	0	0
10/22	CINCINNATI	1	0	0	0	0	0.0	0.0	0/0	0	0	0
10/29	at Detroit	1	0	0	0	0	0.0	0.0	0/0	0	0	0
11/12	at Indianapolis	1	0	0	0	0	0.0	0.0	0/0	0	0	0
11/16	TENNESSEE	1	0	0	0	0	0.0	0.0	0/0	0	0	0
11/26	GREEN BAY	1	0	0	0	0	0.0	0.0	0/0	0	0	0
12/4	at Cincinnati	1	0	1	0	1	0.0	0.0	0/0	1	0	0
12/10	BALTIMORE	1	0	0	0	0	0.0	0.0	0/0	1	0	0
12/17	NEW ENGLAND	1	0	0	0	0	0.0	0.0	0/0	0	0	0
12/25	at Houston	1	0	0	0	0	0.0	0.0	0/0	1	0	0
12/31	CLEVELAND	1	0	1	0	1	1.0	7.0	0/0	1	0	0
SEASON TO	OTALS	15	0	2	0	2	1.0	7.0	0/0	4	0	0
NFL TOTAL	46	1	12	5	17	2.0	8.0	1/10	7	0	0	

Career Regular-Season Special Teams Tackles (15): 5 in '12, 1 in '16 and 9 in '17.

POSTSE	ASON											
1/14	JACKSONVILLE	1	0	0	0	0	0.0	0.0	0/0	0	0	0
POSTSE	ASON TOTALS	1	0	0	0	0	0.0	0.0	0/0	0	0	0+
CAREER	TOTALS	4	0	0	0	0	0.0	0.0	0/0	0	0	0

#### **73 RAMON FOSTER**

Part of an offensive line that yielded just 24 sacks – tied as third-fewest in the NFL...inactive due to a back injury on 10/15 at Kansas City...inactive with a concussion on 12/25 at Houston.

- 9/24 at Chicago: Left the game with a wrist injury and did not return.
- 10/1 at Baltimore: Part of an offensive line that helped block for RB Le'Veon Bell to rush for 144 yards and two touchdowns.
- 10/22 vs. Cincinnati: Part of an offensive line that gave up zero sacks and helped block for RB Le'Veon Bell to rush for 134 yards.
- 10/29 at Detroit: Part of an offensive line that gave up zero sacks for the second week in a row.

#### **FOSTER'S NFL TOTALS**

Year	Team	GP	GS
2017	Pittsburgh	14	14
NFL TOT	ALS	130	115

#### FOSTER'S CAREER POSTSEASON TOTALS

Year	Team	GP	GS
2017	Pittsburgh	1	1
NFL TO	OTALS	11	11

#### 22 WILLIAM GAY

Has played in 176 consecutive games during the regular season, which is the longest active games played streak in the NFL among defensive players.

- 9/17 vs. Minnesota: Forced a fumble recovered by Artie Burns in the final two minutes of the fourth quarter to end the game and solidify a Steelers win.
- 10/22 vs. Cincinnati: Hauled in an interception, marking the 13th of his NFL career and 11th as a Steeler, picking off Cincinnati QB Andy Dalton in the third guarter.
- 12/31 vs. Cleveland: Forced a Cleveland fumble in the fourth quarter, recovered by S Mike Mitchell, the 10th defensive forced fumble of his NFL career.

		GAY'S GAME-BY-GAME STATISTICS										
Date	Opponent	GP	GS	T	ΑT	TOT	Sacks	Yds	Int/Yds	PD	FF	FR
9/10	at Cleveland	1	0	4	1	5	0.0	0.0	0/0	1	0	0
9/17	MINNESOTA	1	1	2	1	3	0.0	0.0	0/0	0	1	0
9/24	at Chicago	1	0	1	0	1	0.0	0.0	0/0	1	0	0
10/1	at Baltimore	1	0	1	0	1	0.0	0.0	0/0	0	0	0
10/8	JACKSONVILLE	1	0	1	0	1	0.0	0.0	0/0	0	0	0
10/15	at Kansas City	1	0	0	0	0	0.0	0.0	0/0	0	0	0
10/22	CINCINNATI	1	0	0	0	0	0.0	0.0	1/-1	1	0	0
10/29	at Detroit	1	0	0	0	0	0.0	0.0	0/0	0	0	0
11/12	at Indianapolis	1	0	1	0	1	0.0	0.0	0/0	0	0	0
11/16	TENNESSEE	1	0	0	0	0	0.0	0.0	0/0	0	0	0
11/26	GREEN BAY	1	0	2	0	2	0.0	0.0	0/0	0	0	0
12/4	at Cincinnati	1	0	1	0	1	0.0	0.0	0/0	0	0	0
12/10	BALTIMORE	1	0	0	0	0	0.0	0.0	0/0	0	0	0
12/17	NEW ENGLAND	1	0	1	0	1	0.0	0.0	0/0	0	0	0
12/25	at Houston	1	0	0	0	0	0.0	0.0	0/0	0	0	0
12/31	CLEVELAND	1	0	2	1	3	0.0	0.0	0/0	0	1	0
SEASON TOTALS 16 0 16 3 17 0.0 0.0 1/-1				1/-1	3	2	0					
STEELER	S TOTALS	160	86	395	85	487	6.0	39.0	11/187	81	7	2
NFL TOTA	ALS	176	101	439	95	544	7.0	48.0	13/194	87	10	3

Career Regular-Season Special Teams Tackles (46): 11 in '07, 9 in '08, 5 in '09, 13 in '10, 1 in '11, 2 in '13 and 5 in '14.

Additional Statistics: Has five career pick-sixes, a 21-yarder 11/24/13 at Cleveland, a 33-yarder 10/26/14 vs. Indianapolis, a 28-yarder 11/17/14 at Tennessee, a 52-yarder 12/14/14 at Atlanta and a 23-yarder 12/13/15 at Cincinnati.

POSTSE	ASON											
1/14	JACKSONVILLE	1	0	0	0	0	0.0	0.0	0/0	0	0	0
POSTSE	ASON TOTALS	1	0	0	0	0	0.0	0.0	0/0	0	0	0
CAREER	TOTALS	15	7	28	7	35	0.0	0.0	0/0	6	0	1

Career Postseason Special Teams Tackles (1): 1 in '08.

Additional Statistics: Recovered a fumble and returned it for a touchdown in the AFC Championship Game 1/23/11 vs. the N.Y. Jets...recovered a fumble on special teams in the AFC Divisional Playoff 1/11/09 vs. San Diego.

#### 77 MARCUS GILBERT

Part of an offensive line that yielded just 24 sacks – tied as third-fewest in the NFL ...reserve/suspended for four games from 11/26 vs. Green Bay to 12/17 vs. New England...inactive due to a hamstring injury from 9/24-10/8 and 10/22-10/29.

- 9/17 vs. Minnesota: Left the game with cramps in the fourth guarter and did not return.
- 10/15 vs. Kansas City: Part of an offensive line that helped Le'Veon Bell rush for 71 yards in the first quarter, matching a career high...left the game in the second quarter with a hamstring injury.
- 12/25 at Houston: Returned to active after serving a four-game suspension...part of an offensive line that gave up zero sacks.
- AFC Divisional Playoff 1/14 vs. Jacksonville: Left the game with a head injury and did not return.

#### **GILBERT'S NFL TOTALS**

Year	Team	GP	GS
2017	Pittsburgh	8	8
NFL TOT	ALS	84	83

#### **GILBERT'S CAREER POSTSEASON TOTALS**

Year	Team	GP	GS	
2017	Pittsburgh	1	1	
NFL TO	DTALS	8	8	

#### **20 ROBERT GOLDEN**

- 10/22 vs. Cincinnati: Completed a pass to WR Darrius Heyward-Bey for a 44-yard gain on a fake punt conversion in the fourth quarter.
- 11/16 vs. Tennessee: Made his first start of the 2017 season...hauled in the second interception of his NFL career in the fourth quarter, picking off Tennessee QB Marcus Mariota.
- AFC Divisional Playoff 1/14 vs. Jacksonville: Deflected a Jacksonville punt in the fourth quarter.

		GOLDEN'S GAME-BY-GAME STATISTICS										
Date	Opponent	GP	GS	T	ΑT	TOT	Sacks	Yds	Int/Yds	PD	FF	FR
9/10	at Cleveland	1	0	0	0	0	0.0	0.0	0/0	0	0	0
9/17	MINNESOTA	1	0	0	0	0	0.0	0.0	0/0	0	0	0
9/24	at Chicago	1	0	0	0	0	0.0	0.0	0/0	0	0	0
10/1	at Baltimore	1	0	0	0	0	0.0	0.0	0/0	0	0	0
10/8	JACKSONVILLE	1	0	1	0	1	0.0	0.0	0/0	0	0	0
10/15	at Kansas City	1	0	0	0	0	0.0	0.0	0/0	0	0	0
10/22	CINCINNATI	1	0	1	0	1	0.0	0.0	0/0	0	0	0
10/29	at Detroit	1	0	2	0	2	0.0	0.0	0/0	1	0	0
11/12	at Indianapolis	1	0	0	0	0	0.0	0.0	0/0	0	0	0
11/16	TENNESSEE	1	1	4	1	5	0.0	0.0	1/-1	1	0	0
11/26	GREEN BAY	1	0	0	0	0	0.0	0.0	0/0	0	0	0
12/4	at Cincinnati	1	1	2	2	4	0.0	0.0	0/0	0	0	0
12/10	BALTIMORE	1	0	0	0	0	0.0	0.0	0/0	0	0	0
12/17	NEW ENGLAND	1	0	0	0	0	0.0	0.0	0/0	0	0	0
12/25	at Houston	1	0	0	1	1	0.0	0.0	0/0	0	0	0
12/31	CLEVELAND	1	0	1	0	1	0.0	0.0	0/0	0	0	0
SEASON T	OTALS	16	2	11	4	15	0.0	0.0	1/-1	2	0	0
NFL TOTAL	_S	92	12	64	25	89	0.0	0.0	2/26	7	1	2

		KICK RETURNS									
Date	Opponent	No	FC	Yds	Avg	Lg	TD				
10/8	JACKSONVILLE	1	0	5	5.0	5	0				
<b>SEASON</b>	TOTALS	1	0	5	5.0	5	0				

Career Regular-Season Special Teams Tackles (35): 3 in '12, 14 in '13, 10 in '14, 4 in '15, 2 in '16 and 4 in '17.

Additional Statistics: Recorded his first career forced fumble on special teams on 10/27/13 at Oakland...attempted and completed his first career pass, a 25-yarder to CB Antwon Blake on a fake punt 9/7/14 vs. Cleveland...recovered a fumble in the end zone for a touchdown on special teams on 9/21/14 at Carolina...completed a pass to WR Darrius Heyward-Bey for a 44-yard gain on a fake punt conversion in the fourth quarter (10/22/17 vs. Cincinnati).

POSTSE	POSTSEASON											
1/14	JACKSONVILLE	1	0	0	2	2	0.0	0.0	0/0	0	0	0
POSTSE	ASON TOTALS	1	0	0	2	2	0.0	0.0	0/0	0	0	0
CARFEE	TOTALS	6	0	1	2	3	0.0	0.0	0/0	1	0	0

Additional Statistics: Deflected a Jacksonville punt in the fourth quarter of the AFC Divisional Playoff game 1/14/18 vs. the Jacksonville Jaguars.

#### **85 XAVIER GRIMBLE**

11/26 vs. Green Bay: Caught a touchdown pass of on a one-yard throw from QB Ben Roethlisberger on the team's first offensive possession –
the third touchdown catch of his NFL career.

	G	GRIMBLE'S GAME-BY-GAME STATISTICS										
Date	Opponent	GP	GS	Rec	Yds	Avg	Lg	TD				
9/10	at Cleveland	1	0	0	0	0.0	0	0				
9/17	MINNESOTA	1	0	0	0	0.0	0	0				
9/24	at Chicago	1	1	0	0	0.0	0	0				
10/1	at Baltimore	1	0	0	0	0.0	0	0				
10/8	JACKSONVILLE	1	0	0	0	0.0	0	0				
10/15	at Kansas City			IN	ACTIVE							
10/22	CINCINNATI	1	0	1	12	12.0	12	0				
10/29	at Detroit	1	0	0	0	0.0	0	0				
11/12	at Indianapolis	1	1	0	0	0.0	0	0				
11/16	TENNESSEE	1	0	0	0	0.0	0	0				
11/26	GREEN BAY	1	0	1	1	1.0	1	1				
12/4	at Cincinnati	1	0	1	9	9.0	9	0				
12/10	BALTIMORE	1	0	0	0	0.0	0	0				
12/17	NEW ENGLAND	1	0	1	8	8.0	8	0				
12/25	at Houston	1	0	0	0	0.0	0	0				
12/31	CLEVELAND	1	0	1	2	2.0	2	0				
SEASON TO	OTALS	15	2	5	32	6.4	12	1				
NFL TOTAL	.S	28	4	16	150	9.4	20t	3				

KICK RETURNS
--------------

Date	Opponent	No	FC	Yds	Avg	Lg	TD
12/25	at Houston	1	0	0	0.0	Ō	0
SEASON	I TOTAL S	1	Λ	Λ	0.0	Λ	Λ

Career Regular-Season Special Teams Tackles (1): 1 in '17.

POSTSI	EASON							
1/14	JACKSONVILLE	1	1	0	0	0.0	0	0
POSTSEASON TOTALS		1	1	0	0	0.0	0	0
CAREE	D TOTAL S	1	1	Λ	Λ	0.0	Λ	٨

#### 21 JOE HADEN

Signed with the Steelers on August 31, 2017...his 106 passes defensed since entering the NFL in 2010 are the second-most among all NFL defenders...he is the ninth active NFL player with at least 100 passes defensed and 20 interceptions...inactive due to a fibula injury from 11/16-12/17.

- 9/10 at Cleveland: Made his Steelers debut, appearing in the 91st game of his NFL regular-season career and posted six tackles and 1.0 sack...brought down Cleveland QB DeShone Kizer for a sack of three yards to end the first half his first sack with the Steelers third of his NFL career and first since Sept. 11, 2011 (with Cleveland).
- 10/22 vs. Cincinnati: Hauled in the 20th interception of his NFL career and first as a Steeler, picking off Cincinnati QB Andy Dalton in the third quarter.
- 11/12 at Indianapolis: Left the game with a lower leg injury and did not return.
- 12/25 at Houston: Returned to action after missing five games with a fibula injury...appeared in the 100th regular-season game of his NFL career, and made 2 solo tackles.
- AFC Divisional Playoff 1/14 vs. Jacksonville: Made his postseason debut and finished with four tackles.

		HADEN'S GAME-BY-GAME STATISTICS										
Date	Opponent	GP	GS	T	ΑT	TOT	Sacks	Yds	Int/Yds	PD	FF	FR
9/10	at Cleveland	1	1	4	2	6	1.0	3.0	0/0	1	0	0
9/17	MINNESOTA	1	1	1	0	1	0.0	0.0	0/0	0	0	0
9/24	at Chicago	1	1	0	0	0	0.0	0.0	0/0	1	0	0
10/1	at Baltimore	1	1	3	0	3	0.0	0.0	0/0	0	0	0
10/8	JACKSONVILLE	1	1	0	0	0	0.0	0.0	0/0	0	0	0
10/15	at Kansas City	1	1	3	0	3	0.0	0.0	0/0	1	0	0
10/22	CINCINNATI	1	1	1	0	1	0.0	0.0	1/1	1	0	0
10/29	at Detroit	1	1	2	0	2	0.0	0.0	0/0	1	0	0
11/12	at Indianapolis	1	1	0	0	0	0.0	0.0	0/0	0	0	0
11/16	TENNESSEE						IN	ACTIVE				
11/26	GREEN BAY						IN	ACTIVE				
12/4	at Cincinnati						IN	ACTIVE				
12/10	BALTIMORE						IN	ACTIVE				
12/17	NEW ENGLAND						IN	ACTIVE				
12/25	at Houston	1	1	2	0	2	0.0	0.0	0/0	1	0	0
12/31	CLEVELAND	1	1	2	0	2	0.0	0.0	0/0	1	0	0
SEASON TO	TALS	11	11	18	2	20	1.0	3.0	1/1	7	0	0
STEELERS	TOTALS	11	11	18	2	20	1.0	3.0	1/1	7	0	0
NFL TOTAL	S	101	92	316	73	389	3.0	8.0	20/232	108	4	4

Career Regular Season Special Teams Tackles (8): 8 in 2010.

Additional Statistics: Returned four kicks for 96 yards (24.0 average) in 2010; returned two punts for 18 yards (9.0 average) in 2016; blocked FG at Buffalo, 11/30/14.

POS	TSEA	SON

1/14	JACKSONVILLE	1	1	4	0	4	0.0	0.0	0/0	1	0	0
POSTSE	ASON TOTALS	1	1	4	0	4	0.0	0.0	0/0	1	0	0

#### **79 JAVON HARGRAVE**

Finished with a career-high 32 tackles and tied a career high with 2.0 sacks in 2017.

- 9/24 at Chicago: Sacked Chicago QB Mike Glennon for a loss of seven yards in the third quarter, his second of the season, matching his 2016
  rookie season total.
- 10/8 vs. Jacksonville: Set a single-game career high with 10 tackles (4 solo).
- 12/10 vs. Baltimore: Recorded the first defensive forced fumble of his NFL career on the Ravens' first offensive possession.

		HARGRAVE'S GAME-BY-GAME STATISTICS										
Date	Opponent	GP	GS	Т	ΑT	TOT	Sacks	Yds	Int/Yds	PD	FF	FR
9/10	at Cleveland	1	1	3	0	3	1.0	9.0	0/0	0	0	0
9/17	MINNESOTA	1	0	0	0	0	0.0	0.0	0/0	0	0	0
9/24	at Chicago	1	1	2	0	2	1.0	7.0	0/0	0	0	0
10/1	at Baltimore	1	1	0	1	1	0.0	0.0	0/0	0	0	0
10/8	JACKSONVILLE	1	1	4	6	10	0.0	0.0	0/0	0	0	0
10/15	at Kansas City	1	1	0	0	0	0.0	0.0	0/0	0	0	0
10/22	CINCINNATI	1	1	1	2	3	0.0	0.0	0/0	0	0	0
10/29	at Detroit	1	1	2	0	2	0.0	0.0	0/0	0	0	0
11/12	at Indianapolis	1	1	0	0	0	0.0	0.0	0/0	1	0	0
11/16	TENNESSEE	1	0	2	1	3	0.0	0.0	0/0	0	0	0
11/26	GREEN BAY	1	0	1	0	1	0.0	0.0	0/0	0	0	0
12/4	at Cincinnati	1	0	0	0	0	0.0	0.0	0/0	0	0	0
12/10	BALTIMORE	1	1	4	0	4	0.0	0.0	0/0	0	1	0
12/17	NEW ENGLAND	1	1	1	0	1	0.0	0.0	0/0	0	0	0
12/25	at Houston	1	1	0	1	1	0.0	0.0	0/0	0	0	0
12/31	CLEVELAND	1	1	1	0	1	0.0	0.0	0/0	0	0	0
SEASON		16	12	21	11	32	2.0	16.0	0/0	1	1	0
NFL TOTA	LS	30	24	38	20	57	4.0	33.0	0/0	1	1	1
DOCTOEA	CON											
POSTSEA		- 4	- 4	- 1		- 1	0.0	0.0	0/0			
1/14	JACKSONVILLE	4	4	4	0	1	0.0	0.0	0/0	0	0	0
	SON TOTALS	1	1	1	0	1	0.0	0.0	0/0	0	U	U
CAREER	IUIALS	4	4	5	4	9	1.0	10.0	0/0	0	U	U

#### **65 JERALD HAWKINS**

• 12/31 vs. Cleveland: Saw action at center after an injury to B.J. Finney.

#### HAWKIN'S NFL TOTALS

Year	Team	GP	GS
2017	Pittsburgh	5	1
NEL TOT	AI C	5	1

#### 97 CAMERON HEYWARD

Has six multi-sack games in his NFL regular-season career and four in 2017...his four multi-sack performances tie for most in the league in 2017...finished with a career-high 12.0 sacks in 2017 – the first 10+ sack season by a Steeler since 2010 (James Harrison and LaMarr Woodley) and the third such season by a Pittsburgh defensive lineman (Keith Willis: 1983 – 14.0 and 1986 12.0) since sacks became an official statistic in 1982...his 12.0 quarterback takedowns tied for third-most among AFC defensive linemen and tied for 6th among all NFL defensive linemen in sacks in 2017...owns 37.0 career sacks – third-most in team history among defensive linemen and eighth-most among all Steelers (since sacks became an official statistic in 1982).

- 9/10 at Cleveland: Sacked Cleveland QB DeShone Kizer for a loss of four yards in the first quarter.
- 9/17 vs. Minnesota: Totaled 6 tackles.
- **10/1 at Baltimore:** Named AFC Defensive Player of the Week...registered the third multi-sack game in his regular-season career, bringing down Baltimore QB Joe Flacco twice...credited with a forced fumble and fumble recovery in the second quarter giving Pittsburgh the ball at the Baltimore 28-yard line the third forced fumble and third fumble recovery of his NFL career.
- 10/22 vs. Cincinnati: Posted a sack, his fourth of the season.
- **10/29 at Detroit:** Recorded the 30th sack of his NFL career bringing down Detroit QB Matthew Stafford for an 11-yard loss in the first quarter tying Brett Keisel for the third-most by a Steelers defensive lineman since sacks became an official statistic in 1982.
- 11/16 vs. Tennessee: Sacked Tennessee QB Marcus Mariota twice...broke a tie with Brett Keisel (30.0) for sole possession of the third-most sacks by a Steelers defensive lineman since sacks became official in 1982.
- 11/26 vs. Green Bay: Named AFC Defensive Player of the Week...registered the fifth game of his regular-season career with multiple sacks, sacking Green Bay QB Brett Hundley twice... added 6 tackles (3 solo), two tackles for losses and three quarterback hits...increased his 2017 sack total to 9.0 to establish a new single-season career high (7.5 in 2014)...surpassed Clark Haggans (32.0) for the 10th-most sacks by a Steeler since sacks became an official statistic in 1982.
- 12/10 vs. Baltimore: Played in the 100th regular-season game of his NFL career all with the Steelers.
- 12/17 vs. New England: Brought down New England QB Tom Brady for a sack of eight yards in the first quarter.
- 12/25 at Houston: Was one of two Steelers with multiple sacks, bringing down Houston QB T.J. Yates for a 1-yard sack in the first quarter and recording a strip-sack of Yates in the second quarter...established a single-game high for sacks in the first half of a game with 2.0 (1.5 Dec. 21, 2014)...is the first Steelers defensive lineman to record at least 2.0 sacks in the first half of a game since Nov. 9, 2009 (Brett Keisel at Denver)...surpassed Lawrence Timmons and Kevin Greene (35.5) for the eighth-most sacks by a Steeler since sacks became an official statistic in 1982...forced a fumble on his second sack that was recovered by linebacker Bud Dupree in the second quarter.

		HEYWARD'S GAME-BY-GAME STATISTICS										
Date	Opponent	GP	GS	T	ΑT	TOT	Sacks	Yds	Int/Yds	PD	FF	FR
9/10	at Cleveland	1	1	1	2	3	1.0	4.0	0/0	0	0	0
9/17	MINNESOTA	1	1	2	4	6	0.0	0.0	0/0	0	0	0
9/24	at Chicago	1	1	3	0	3	0.0	0.0	0/0	0	0	0
10/1	at Baltimore	1	1	3	1	4	2.0	14.0	0/0	0	1	1
10/8	<b>JACKSONVILLE</b>	1	1	1	1	2	0.0	0.0	0/0	0	0	0
101/5	at Kansas City	1	1	2	0	2	0.0	0.0	0/0	0	0	0
10/22	CINCINNATI	1	1	4	0	4	1.0	1.0	0/0	0	0	0
10/29	at Detroit	1	1	3	0	3	1.0	11.0	0/0	0	0	0
11/12	at Indianapolis	1	1	1	1	2	0.0	0.0	0/0	0	0	0
11/16	TENNESSEE	1	1	2	1	3	2.0	23.0	0/0	0	0	0
11/26	GREEN BAY	1	1	3	3	6	2.0	7.0	0/0	0	0	0
12/4	at Cincinnati	1	1	1	0	1	0.0	0.0	0/0	1	0	0
12/10	BALTIMORE	1	1	0	1	1	0.0	0.0	0/0	1	0	0
12/17	NEW ENGLAND	1	1	1	0	1	1.0	8.0	0/0	1	0	0
12/25	at Houston	1	1	3	1	4	2.0	3.0	0/0	0	1	0
12/31	CLEVELAND					II	NACTIVE					
SEASON T	OTALS	15	15	30	15	45	12.0	71.0	0/0	3	2	1
NFL TOTA	102	67	177	86	263	37.0	223.0	0/0	21	4	3	

Additional Statistics: Has two blocked field goals, one 12/4/11 vs. Cincinnati and 11/1/15 vs. Cincinnati...blocked an extra point 11/29/15 at Seattle.

POSTSE	ASON											
1/14	JACKSONVILLE	1	1	1	0	1	0.0	0.0	0/0	0	0	0
POSTSE	ASON TOTALS	1	1	1	0	1	0.0	0.0	0/0	0	0	0
CARFFE	TOTALS	5	4	7	0	7	1.0	11 0	0/0	0	1	0

#### 88 DARRIUS HEYWARD-BEY

- 9/10 at Cleveland: Recorded one special teams tackle.
- 10/22 vs. Cincinnati: Caught a pass from S Robert Golden for a 44-yard gain on a fake punt conversion in the fourth quarter.
- 12/31 at Cleveland: Scored the second rushing touchdown of his NFL career, 18th overall, on a 29-yard reverse...now has a rushing touchdown in back-to-back seasons (Oct. 16, 2016 at Miami: 60 yards).

#### **HEYWARD-BEY'S GAME-BY-GAME STATISTICS**

			RUSHING										
Date	Opponent	GP	GS	Rec	Yds	Avg	Lg	TD	No	Yds	Avg	Lg	TD
9/10	at Cleveland	1	0	0	0	0.0	Ō	0	0	0	0.0	Ō	0
9/17	MINNESOTA	1	0	0	0	0.0	0	0	0	0	0.0	0	0
9/24	at Chicago	1	0	0	0	0.0	0	0	0	0	0.0	0	0
10/1	at Baltimore	1	0	0	0	0.0	0	0	1	3	3.0	3	0
10/8	JACKSONVILLE	1	0	0	0	0.0	0	0	0	0	0.0	0	0
10/15	at Kansas City	1	0	0	0	0.0	0	0	0	0	0.0	0	0
10/22	CINCINNATI	1	0	1	44	44.0	44	0	0	0	0.0	0	0
10/29	at Detroit	1	0	0	0	0.0	0	0	0	0	0.0	0	0
11/12	at Indianapolis	1	0	0	0	0.0	0	0	0	0	0.0	0	0
11/16	TENNESSEE	1	0	0	0	0.0	0	0	0	0	0.0	0	0
11/26	GREEN BAY	1	0	0	0	0.0	0	0	0	0	0.0	0	0
12/4	at Cincinnati	1	0	0	0	0.0	0	0	0	0	0.0	0	0
12/10	BALTIMORE	1	0	0	0	0.0	0	0	0	0	0.0	0	0
12/17	NEW ENGLAND	1	0	1	3	3.0	3	0	0	0	0.0	0	0
12/25	at Houston	1	0	0	0	0.0	0	0	0	0	0.0	0	0
12/31	CLEVELAND	1	0	0	0	0.0	0	0	1	29	29.0	29	1
SEASON T	OTALS	16	0	2	47	23.5	44	0	2	32	16.0	29	1
STEELERS	TOTALS	58	5	32	508	15.8	66	4	3	92	30.7	60t	2
NFL TOTA	LS	130	69	201	2,888	14.4	69t	16	14	201	14.4	60t	2

Career Regular-Season Special Teams Tackles (16): 2 in '13, 5 in '14, 4 in '15, 1 in '16 and 6 in '17.

POSTSEASON												
1/14 JACKSONVILLE	1	0	0	0	0.0	0.0	0	0	0	0.0	0	0
POSTSEASON TOTALS	1	0	0	0	0.0	0.0	0	0	0	0.0	0	0
STEELERS TOTALS	7	2	4	80	20.0	58	0	0	0	0.0	0	0
CAREER TOTALS	8	2	4	80	20.0	58	0	0	0	0.0	0	0

Career Postseason Special Teams Tackles (3): 1 in '13, 1 in '14 and 1 in '16.

#### 31 MIKE HILTON

Was the only defensive back to produce 3.0 sacks in a single game in 2017 – only one other defensive back produced a multi-sack game this season (Eddie Pleasant, 11/5/17 vs. Indianapolis).

- 9/10 at Cleveland: Made his NFL debut.
- 9/17 vs. Minnesota: Made the first start of his NFL career and tied for the team lead in tackles with 8 (5 solo) and a quarterback hit.
- 10/1 at Baltimore: Tallied the first sack and interception of his NFL career, a six-yard takedown of Baltimore QB Joe Flacco, in the third
  quarter, and picked off Flacco in the fourth quarter.
- 11/16 vs. Tennessee: Picked off Tennessee QB Marcus Mariota on the Titans' first offensive possession of the game the second interception of his NFL career and of the season.
- 12/25 at Houston: Named AFC Defensive Player of the Week...set a single-game career high with 3.0 sacks and added 6 tackles (all solo)...his first sack of Houston QB T.J. Yates, a 6-yard loss, forced a three-and-out on the Texans' first possession of the game...is the third Steelers defensive back with 3.0 sacks in a game since the statistic became official in 1982, joining Troy Polamalu (Sept. 18, 2005 at Houston) and Carnell Lake (Nov. 30, 1997 at Arizona).

		HILTON'S GAME-BY-GAME STATISTICS												
Date	Opponent	GP	GS	Т	ΑT	TOT	Sacks	Yds	Int/Yds	PD	FF	FR		
9/10	at Cleveland	1	0	2	0	2	0.0	0.0	0/0	0	0	0		
9/17	MINNESOTA	1	1	5	3	8	0.0	0.0	0/0	0	0	0		
9/24	at Chicago	1	0	1	0	1	0.0	0.0	0/0	0	0	0		
10/1	at Baltimore	1	0	3	0	3	1.0	6.0	1/19	1	0	0		
10/8	<b>JACKSONVILLE</b>	1	0	1	0	1	0.0	0.0	0/0	0	0	0		
10/15	at Kansas City	1	0	2	2	4	0.0	0.0	0/0	0	0	0		
10/22	CINCINNATI	1	0	2	2	4	0.0	0.0	0/0	0	0	0		
10/29	at Detroit	1	0	2	1	3	0.0	0.0	0/0	0	0	0		
11/12	at Indianapolis	1	0	3	0	3	0.0	0.0	0/0	0	0	0		
11/16	TENNESSEE	1	1	3	2	5	0.0	0.0	1/26	1	0	0		
11/26	<b>GREEN BAY</b>	1	1	3	1	4	0.0	0.0	0/0	0	0	0		
12/4	at Cincinnati	1	1	2	0	2	0.0	0.0	0/0	1	0	0		
12/10	BALTIMORE	1	1	0	0	0	0.0	0.0	0/0	0	0	0		
12/17	NEW ENGLAND	1	0	4	0	4	0.0	0.0	0/0	2	0	0		
12/25	at Houston	1	0	6	0	6	3.0	28.0	0/0	0	1	0		
12/31	CLEVELAND	1	0	3	1	4	0.0	0.0	0/0	1	0	0		
SEASON '	TOTALS	16	4	42	12	54	4.0	34.0	2/45	6	1	0		

Career Regular-Season Special Teams Tackles (10): 10 in '17.

POSTSEASON												
1/14	JACKSONVILLE	1	0	0	0	0	0.0	0.0	0/0	0	0	0
POSTSE	ASON TOTALS	1	0	0	0	0	0.0	0.0	0/0	0	0	0

Career Postseason Special Teams Tackles (2): 2 in '17.

#### 74 CHRIS HUBBARD

Part of an offensive line that yielded just 24 sacks – tied as third-fewest in the NFL...started a career-high 10 games and played 16 games for the first time in his career.

- 10/1 at Baltimore: Part of an offensive line that helped block for RB Le'Veon Bell to rush for 144 yards and two touchdowns.
- 10/15 at Kansas City: Part of an offensive line that helped block for RB Le'Veon Bell to rush for 179 yards and one touchdown, which ties for the tenth-most in a single game in Steelers history.
- 10/22 vs. Cincinnati: Part of an offensive line that gave up zero sacks and helped block for RB Le'Veon Bell to rush for 134 yards.
- 10/29 at Detroit: Part of an offensive line that gave up zero sacks for the second week in a row...left the game with a head injury in the fourth quarter and did not return.
- 12/25 at Houston: Part of an offensive line that gave up zero sacks.

#### HUBBARD'S NFL TOTALS

Year	l eam	GP	GS
2017	Pittsburgh	16	10
NFL TOT	ALS	39	14

### **HUBBARD'S CAREER POSTSEASON TOTALS**

Year	l eam	GP	GS
2017	Pittsburgh	1	0
NFL TOT	ALS	6	0

### 11 JUSTIN HUNTER

- 10/1 at Baltimore: Made his Steelers debut.
- 10/29 at Detroit: Made his first start as a Steeler.
- 12/25 at Houston: Scored his first touchdown as a Steeler on a 5-yard pass from QB Ben Roethlisberger in the first quarter, increasing his career touchdown catch total to 13.

		HUNTER'S GAME-BY-GAME STATISTICS									
Date	Opponent	GP	GS	Rec	Yds	Avg	Lg	TD			
9/10	at Cleveland			IN	IACTIVE						
9/17	MINNESOTA			IN	IACTIVE						
9/24	at Chicago			IN	IACTIVE						
10/1	at Baltimore	1	0	1	5	5.0	5	0			
10/8	JACKSONVILLE	1	0	1	6	6.0	6	0			
10/15	at Kansas City			IN	IACTIVE						
10/22	CINCINNATI			IN	IACTIVE						
10/29	at Detroit	1	1	1	7	7.0	7	0			
11/12	at Indianapolis				IACTIVE						
11/16	TENNESSEE			D	ID NOT PI	_AY					
11/26	GREEN BAY	1	0	0	0	0.0	0	0			
12/4	at Cincinnati			D	id not pi	_AY					
12/10	BALTIMORE	1	0	0	0	0.0	0	0			
12/17	NEW ENGLAND			IN	IACTIVE						
12/25	at Houston	1	0	1	5	5.0	5t	1			
12/31	CLEVELAND	1	0	0	0	0.0	0	0			
SEASON TO	TALS	7	1	4	23	5.8	7	1			
NFL TOTAL	S	55	19	82	1,328	16.2	75t	13			

JACKSONVILLE INACTIVE POSTSEASON TOTALS **INACTIVE** 

#### **81 JESSE JAMES**

Set career highs in receptions (43) and receiving yards (372) in 2017 (2016: 39 catches, 338 yards)...tied a career-high with three touchdown receptions in 2017.

- 9/10 at Cleveland: Caught six passes for 41 yards with two touchdown catches...posted the first career multi-touchdown game of his NFL career - catching a four-yard scoring pass from QB Ben Roethlisberger in the second quarter to give the Steelers a 14-7 lead and a two-yard strike from Roethlisberger in the third quarter...his multi-touchdown game marked the 10th such game by a Steelers tight end since 1960 and the first since 2012 (Heath Miller, Sept. 23, 2012 at Oakland).
- 10/29 at Detroit: Caught two passes for 42 yards, including a career-long reception of 32 yards from QB Ben Roethlisberger in the second quarter.
- 11/16 vs. Tennessee: Caught five passes for 21 yards, including a one-yard touchdown pass from QB Ben Roethlisberger in the fourth quarter, matching a single-season career high of three touchdown receptions (2016).
- 11/26 vs. Green Bay: Caught three passes for 32 yards.
- 12/10 vs. Baltimore: Set single-game career highs in receptions (10) and receiving yards (97) the first 10-catch game by a Steelers tight end since Dec. 13, 2015 (Heath Miller).

			JAMES'	GAME-E	BY-GAM	E STATI	STICS	
Date	Opponent	GP	GS	Rec	Yds	Avg	Lg	TD
9/10	at Cleveland	1	1	6	41	6.8	19	2
9/17	MINNESOTA	1	1	4	27	6.8	12	0
9/24	at Chicago	1	1	2	19	9.5	14	0
10/1	at Baltimore	1	0	3	40	13.3	18	0
10/8	<b>JACKSONVILLE</b>	1	1	3	24	8.0	15	0
10/15	at Kansas City	1	1	0	0	0.0	0	0
10/22	CINCINNATI	1	1	0	0	0.0	0	0
10/29	at Detroit	1	1	2	42	21.0	32	0
11/12	at Indianapolis	1	0	0	0	0.0	0	0
11/16	TENNESSEE	1	1	5	21	4.2	11	1
11/26	GREEN BAY	1	1	3	32	10.7	17	0
12/4	at Cincinnati	1	1	1	13	13.0	13	0
12/10	BALTIMORE	1	1	10	97	9.7	18	0
12/17	NEW ENGLAND	1	1	2	7	3.5	6	0
12/25	at Houston	1	1	0	0	0.0	0	0
12/31	CLEVELAND	1	1	2	9	4.5	7	0
SEASON	TOTALS	16	14	43	372	8.7	32	3
NFL TOT	ALS	40	29	90	766	8.5	32	7
POSTSE	ASON							
1/14	JACKSONVILLE	1	0	1	12	12.0	12	0
POSTSE	1	0	1	12	12.0	12	0	
CADEED	TOTALS	6	2	12	171	122	26	Λ

POSTSEASON												
1/14	JACKSONVILLE	1	0	1	12	12.0	12	0				
POSTSEASON TOTALS		1	0	1	12	12.0	12	0				
CAREER	RTOTALS	6	3	13	171	13.2	26	0				

#### **3 LANDRY JONES**

• 12/31 vs. Cleveland: Made the fifth start of his NFL career, appearing in his 18th game...completed 23-of-27 passes for 239 yards with one touchdown and an interception for a 100.5 passer rating.

			JONES' GAME-BY-GAME STATISTICS											
								Yds/					Yds	
Date	Opponent	GP	GS	Att	Cmp	Pct.	Yds	Att	TD	Int	Lg	Sk	Lst	Rtg
9/10	at Cleveland						DII	D NOT PLAY	,					
9/17	MINNESOTA						DII	D NOT PLAY	,					
9/24	at Chicago						DII	D NOT PLAY	,					
10/1	at Baltimore						DII	D NOT PLAY	•					
10/8	JACKSONVILLE						DII	D NOT PLAY	,					
10/15	at Kansas City						DII	D NOT PLAY	,					
10/22	CINCINNATI						DII	D NOT PLAY	•					
10/29	at Detroit						DII	D NOT PLAY	,					
11/12	at Indianapolis						DII	D NOT PLAY	•					
11/16	TENNESSEE	1	0	0	0	0.0	0	0.0	0	0	0	0	0	0.0
11/26	GREEN BAY						DII	D NOT PLAY	,					
12/4	at Cincinnati						DII	D NOT PLAY	•					
12/10	BALTIMORE						DII	D NOT PLAY	,					
12/17	NEW ENGLAND						DII	D NOT PLAY	•					
12/25	at Houston	1	0	1	0	0.0	0	0.0	0	0	0	0	0	0.0
12/31	CLEVELAND	1	1	27	23	85.2	239	8.9	1	1	46	3	15	100.5
SEASON TO		3	1	28	23	82.1	239	8.5	1	1	46	3	15	99.3
NFL TOTAL	.S	18	5	169	108	63.9	1,310	7.8	8	7	88t	9	66	86.2
	JONES' CAREE	R RUS	SHING T	OTALS										
Year	Team	Att	Yds	Avg	Lg	TD								
2017	Pittsburgh	8	-10	-1.3	Ö	0								
NFL TOTAL		19	-19	-1.0	0	<u>0</u>								
POSTSEAS	ON													
1/14	JACKSONVILLE						DII	D NOT PLAY	,					

### POSTSEASON TOTALS

**44 TYLER MATAKEVICH** 

- 9/10 at Cleveland: Blocked a punt that was recovered by Anthony Chickillo in the end zone for a touchdown in the opening quarter.
- 9/17 vs. Minnesota: Broke up a pass from P Ryan Quigley on a fake punt in the third quarter.
- 12/4 at Cincinnati: Tied with S Sean Davis for the second-most tackles on the defense (7 tackles, 4 solo)...left the game with a shoulder injury and did not return.

DID NOT PLAY

- 12/10 vs. Baltimore: Inactive due to a shoulder injury.
- 12/31 vs. Cleveland: Deflected a Cleveland punt in the second quarter, his second altered punt of 2017 (blocked punt Sept. 10 at Cleveland).

		MATAKEVICH'S GAME-BY-GAME STATISTICS										
Date	Opponent	GP	GS	T	ΑT	TOT	Sacks	Yds	Int/Yds	PD	FF	FR
9/10	at Cleveland	1	0	0	0	0	0.0	0.0	0/0	0	0	0
9/17	MINNESOTA	1	0	0	0	0	0.0	0.0	0/0	1	0	0
9/24	at Chicago	1	0	0	0	0	0.0	0.0	0/0	0	0	0
10/1	at Baltimore	1	0	1	0	0	0.0	0.0	0/0	0	0	0
10/8	JACKSONVILLE	1	0	0	0	0	0.0	0.0	0/0	0	0	0
10/15	at Kansas City	1	0	2	0	2	0.0	0.0	0/0	0	0	0
10/22	CINCINNATI	1	0	0	0	0	0.0	0.0	0/0	0	0	0
10/29	at Detroit	1	0	0	0	0	0.0	0.0	0/0	0	0	0
11/12	at Indianapolis	1	0	0	0	0	0.0	0.0	0/0	0	0	0
11/16	TENNESSEE	1	0	0	0	0	0.0	0.0	0/0	0	0	0
11/26	GREEN BAY	1	0	0	0	0	0.0	0.0	0/0	0	0	0
12/4	at Cincinnati	1	0	4	2	6	0.0	0.0	0/0	0	0	0
12/10	BALTIMORE					II	IACTIVE					
12/17	NEW ENGLAND	1	0	0	0	0	0.0	0.0	0/0	0	0	0
12/25	at Houston	1	0	0	0	0	0.0	0.0	0/0	0	0	0
12/31	CLEVELAND	1	0	0	0	0	0.0	0.0	0/0	0	0	0
SEASON TOTALS 15			0	7	2	9	0.0	0.0	0/0	1	0	0
NFL TOTAL	31	0	13	4	17	0.0	0.0	0/0	1	0	0	

Career Regular-Season Special Teams Tackles (26): 12 in '16 and 14 in '17.

Additional Statistics: Blocked punt that was recovered by the Steelers in the end zone for a touchdown at Cleveland, 9/10/17...blocked a punt vs. Cleveland, 12/31/17.

POSTSEASON
------------

Date	Opponent	GP	GS	Т	ΑT	TOT	Sacks	Yds	Int/Yds	PD	FF	FR
1/14	JACKSONVILLE	1	0	0	0	0	0.0	0.0	0/0	0	0	0
POSTSE	ASON TOTALS	1	0	0	0	0	0.0	0.0	0/0	0	0	0
CAREER	2 IATALS	1	Λ	Λ	Λ	Λ	0.0	0.0	0/0	Λ	Λ	Λ

Career Postseason Special Teams Tackles (1): 1 in '16.

#### 93 DANIEL McCULLERS

		McCullers Game-By-Game Statistics												
Date	Opponent	GP	GS	T	ΑT	TOT	Sacks	Yds	Int/Yds	PD	FF	FR		
9/10	at Cleveland					INA	ACTIVE							
9/17	MINNESOTA					DII	NOT P	LAY						
9/24	at Chicago	1	0	1	0	1	0.0	0.0	0/0	0	0	0		
10/1	at Baltimore					INA	ACTIVE							
10/8	JACKSONVILLE					INA	ACTIVE							
10/15	at Kansas City					INA	ACTIVE							
10/22	CINCINNATI	1	0	0	0	0	0.0	0.0	0/0	0	0	0		
10/29	at Detroit	1	0	0	0	0	0.0	0.0	0/0	0	0	0		
11/12	at Indianapolis					INACTIVE								
11/16	TENNESSEE	1	0	0	0	0	0.0	0.0	0/0	0	0	0		
11/26	GREEN BAY					INA	ACTIVE							
12/4	at Cincinnati					INA	ACTIVE							
12/10	BALTIMORE					INA	ACTIVE							
12/17	NEW ENGLAND					INA	ACTIVE							
12/25	at Houston					INA	ACTIVE							
12/31	CLEVELAND	1	0	0	0	0	0.0	0.0	0/0	0	0	0		
SEASON TOTALS 5 0 1 0				1	0.0	0.0	0/0	0	0	0				
NFL TOTAL	.S	40	1	16	12	28	1.5	11.0	0/0	1	0	0		

Additional Statistics: Has one blocked field goal (10/16/16 at Miami).

200	TO E		N.
POST	シE/	100	N

I OUTOLAGON												
1/14	JACKSONVILLE					INA	ACTIVE					
POSTSEASON TOTALS INACTIVE												
CAREEI	R TOTALS	6	0	0	1	1	0.0	0.0	0/0	0	0	0

#### 89 VANCE McDONALD

Acquired by the Steelers via trade with the 49ers on August 29. 2017...is the fifth Steeler in team history to post 10 catches or more in a postseason game (seventh occasion) and first since the 2007 AFC Wild Card (Hines Ward, Jan. 5 vs. Jacksonville).

- 9/24 at Chicago: Forced a fumble, the first of his NFL career, at the Pittsburgh one-yard line, after a Chicago return of 73 yards on a blocked field goal by the Bears.
- 10/22 vs. Cincinnati: Caught two passes for 37 yards, including a 28-yard reception...left with a knee injury and did not return.
- 10/29 at Detroit: Inactive due to an ankle injury.
- 11/12 at Indianapolis: Caught two passes for 16 yards, including a seven-yard touchdown reception in the fourth quarter...scored his first touchdown as a Steeler, increasing his career total to eight touchdown receptions.
- 11/16 vs. Tennessee: Inactive with an ankle injury.
- 11/26 vs. Green Bay: Inactive with an ankle injury.
- 12/4 at Cincinnati: Inactive with an ankle injury.
- 12/10 vs. Baltimore: Tallied single-game career highs as a Steeler in receptions (4) and yards (52).
- 12/17 vs. New England: Inactive with a shoulder injury.
- 12/25 at Houston: Caught four passes for 52 yards...eclipsed 50 receiving yards for the ninth time in his NFL career in a regular-season game.
- AFC Divisional Playoff 1/14 vs. Jacksonville: Caught a game-high 10 receptions for 112 yards...his 10 catches and 112 receiving yards are playoff single-game highs for a tight end in franchise history.

McDONALD'S GAME-BY-GAME STATISTICS										
Date	Opponent	GP	GS	Rec	Yds	Avg	Lg	TD		
9/10	at Cleveland	1	0	0	0	0.0	0	0		
9/17	MINNESOTA			IN	ACTIVE					
9/24	at Chicago	1	0	0	0	0.0	0	0		
10/1	at Baltimore	1	1	0	0	0.0	0	0		
10/8	<b>JACKSONVILLE</b>	1	1	0	0	0.0	0	0		
10/15	at Kansas City	1	1	1	26	26.0	0	0		
10/22	CINCINNATI	1	1	2	37	18.5	28	0		
10/29	at Detroit			IN	ACTIVE					
11/12	at Indianapolis	1	1	2	16	8.0	9	1		
11/16	TENNESSEE			IN	ACTIVE					
11/26	GREEN BAY			IN	ACTIVE					
12/4	at Cincinnati			IN	ACTIVE					
12/10	BALTIMORE	1	1	4	52	13.0	19	0		
12/17	NEW ENGLAND			IN	ACTIVE					
12/25	at Houston	1	1	4	52	13.0	20	0		
12/31	CLEVELAND	1	0	1	5	5.0	5	0		
SEASON TO	OTALS	10	7	14	188	13.4	28	1		
STEELERS	TOTALS	10	7	14	188	13.4	28	1		
NFL TOTAL	.S	58	37	78	1,054	13.5	75t	8		

Career Regular-Season Special Teams Tackles (5): 4 in '15, 1 in '16 and 1 in '17.

Additional Statistics: Has one special teams forced fumble on a blocked field goal return (9/24/17 at Chicago).

POSTSEASON											
1/14	JACKSONVILLE	1	0	10	112	11.2	22	0			
POSTS	EASON TOTALS	1	0	10	112	11.2	22	0			
CAREE	R TOTALS	4	2	11	125	11.4	22	0			

#### 23 MIKE MITCHELL

- 9/10 at Cleveland: Appeared in the 125<sup>th</sup> regular-season game of his NFL career.
- 9/24 at Chicago: Led the secondary with 9 tackles (8 solo) and one pass defensed.
- 10/1 at Baltimore: Inactive due to a hamstring injury.
- 10/8 vs. Jacksonville: Led the secondary with 9 tackles (4 solo).
- 10/29 at Detroit: Tallied 6 tackles (5 solo), including a tackle for a loss...left the game in the third quarter with an ankle injury.
- 11/12 at Indianapolis: Left the game with an ankle injury and did not return.
- 11/16 vs. Tennessee: Inactive due to an ankle injury.
- 12/4 at Cincinnati: Inactive due to an ankle injury.
- 12/10 vs. Baltimore: Tallied 5 tackles, all solo.
- 12/25 at Houston: Totaled 4 tackles (2 solo).
- 12/31 vs. Cleveland: Recovered a Cleveland fumble in the fourth quarter, forced by CB William Gay, the seventh defensive fumble recovery of his NFL career.

		MITCHELL'S GAME-BY-GAME STATISTICS										
Date	Opponent	GP	GS	T	ΑT	TOT	Sacks	Yds	Int/Yds	PD	FF	FR
9/10	at Cleveland	1	1	1	1	2	0.0	0.0	0/0	0	0	0
9/17	MINNESOTA	1	1	0	2	2	0.0	0.0	0/0	1	0	0
9/24	at Chicago	1	1	8	1	9	0.0	0.0	0/0	1	0	0
10/1	at Baltimore					II.	NACTIVE					
10/8	JACKSONVILLE	1	1	4	5	9	0.0	0.0	0/0	0	0	0
10/15	at Kansas City	1	1	1	2	3	0.0	0.0	0/0	0	0	0
10/22	CINCINNATI	1	1	1	0	1	0.0	0.0	0/0	0	0	0
10/29	at Detroit	1	1	5	1	6	0.0	0.0	0/0	0	0	0
11/12	at Indianapolis	1	1	2	2	4	0.0	0.0	0/0	0	0	0
11/16	TENNESSEE					II.	NACTIVE					
11/26	GREEN BAY	1	1	2	0	2	0.0	0.0	0/0	0	0	0
12/4	at Cincinnati					II.	NACTIVE					
12/10	BALTIMORE	1	1	5	0	5	0.0	0.0	0/0	0	0	0
12/17	NEW ENGLAND	1	1	3	2	5	0.0	0.0	0/0	0	0	0
12/25	at Houston	1	1	2	2	4	0.0	0.0	0/0	0	0	0
12/31	CLEVELAND	1	1	1	0	1	0.0	0.0	0/0	0	0	1
SEASON TO	OTALS	13	13	35	18	53	0.0	0.0	0/0	2	0	1
STEELERS	TOTALS	60	60	201	80	281	0.0	0.0	4/42	23	4	4
NFL TOTAL	.S	137	84	337	127	464	7.0	51.5	10/105	41	7	8

Career Regular-Season Special Teams Tackles (19): 3 in '09, 5 in '10, 3 in '11 and 8 in '12.

Additional Statistics: Recovered a fumble on special teams 9/20/09 at Kansas City.

POSTSE	ASON											
Date	Opponent	GP	GS	Т	ΑT	TOT	Sacks	Yds	Int/Yds	PD	FF	FR
1/14	JACKSONVILLE	1	1	4	1	5	0.0	0.0	0/0	0	0	0
POSTSE	ASON TOTALS	1	1	4	1	5	0.0	0.0	0/0	0	0	0
STEELEI	RS TOTALS	7	7	17	17	34	1.0	4.0	0/0	1	1	0
NEL TOT	TALS	8	8	195	20	30	1.0	40	0/0	2	1	0

#### **55 ARTHUR MOATS**

		MOATS' GAME-BY-GAME STATISTICS										
Date	Opponent	GP	GS	T	ΑT	TOT	Sacks	Yds	Int/Yds	PD	FF	FR
9/10	at Cleveland	1	0	0	0	0	0.0	0.0	0/0	0	0	0
9/17	MINNESOTA	1	0	0	0	0	0.0	0.0	0/0	0	0	0
9/24	at Chicago	1	0	0	0	0	0.0	0.0	0/0	0	0	0
10/1	at Baltimore	1	0	0	0	0	0.0	0.0	0/0	0	0	0
10/8	JACKSONVILLE	1	0	0	0	0	0.0	0.0	0/0	0	0	0
10/15	at Kansas City						IN	ACTIVE				
10/22	CINCINNATI						IN	IACTIVE				
10/29	at Detroit	1	0	0	0	0	0.0	0.0	0/0	0	0	0
11/12	at Indianapolis	1	0	0	0	0	0.0	0.0	0/0	0	0	0
11/16	TENNESSEE	1	0	0	0	0	0.0	0.0	0/0	0	0	0
11/26	GREEN BAY	1	0	0	0	0	0.0	0.0	0/0	0	0	0
12/4	at Cincinnati	1	0	1	0	1	0.0	0.0	0/0	0	0	0
12/10	BALTIMORE	1	0	2	1	3	0.0	0.0	0/0	0	0	0
12/17	NEW ENGLAND	1	0	0	0	0	0.0	0.0	0/0	0	0	0
12/25	at Houston	1	0	0	0	0	0.0	0.0	0/0	0	0	0
12/31	CLEVELAND	1	0	1	0	1	0.0	0.0	0/0	0	0	0
SEASON TO	DTALS	14	0	4	1	5	0.0	0.0	0/0	0	0	0
STEELERS		62	25	54	28	82	11.5	68.5	0/0	5	2	3
NFL TOTAL	.S	121	45	112	79	191	16.5	101.0	0/0	6	4	4

Career Regular-Season Special Teams Tackles (37): 10 in '10, 9 in '11, 7 in '12, 6 in '13, 2 in '16 and 3 in '17.

POSTSEASON												
1/14	JACKSONVILLE	1	0	0	0	0	0.0	0.0	0/0	0	0	0
POSTSE	ASON TOTALS	1	0	0	0	0	0.0	0.0	0/0	0	0	0
CAREER	TOTALS	7	0	2	4	6	0.0	0.0	0/0	0	0	0

Career Postseason Special Teams Tackles (1): 1 in '15.

#### **45 ROOSEVELT NIX**

- 12/10 vs. Baltimore: Scored the first touchdown of his NFL career on a one-yard touchdown pass from QB Ben Roethlisberger in the fourth quarter.
- 12/25 at Houston: Scored the first rushing touchdown of his NFL career on a 1-yard run in the second quarter.

#### **NIX'S GAME-BY-GAME STATISTICS RUSHING RECEIVING** Avg Date Opponent GP GS Att Yds TD No Yds Avg TD Lg Lg 9/10 at Cleveland 0 0 0.0 0 0 0 0 0.0 0 9/17 0 0 0 0 **MINNESOTA** 0 0.0 0 0 0.0 0 9/24 at Chicago 0 0 0 0.0 0 0 0 0.0 0 10/1 at Baltimore 0 0.0 0 0 0.0 0 **JACKSONVILLE** 0 0 0 0 0 10/8 0 0.0 0 0 0.0 10/15 0 0 0 0 at Kansas City 0.0 0 0 0.0 CINCINNATI 10/22 0 0 0 0.0 0.0 0 0 10/29 at Detroit 0.0 0.0 11/12 at Indianapolis 0 0 0.0 0 0 0 0.0 0 0 0 11/16 **TENNESSEE** 0.0 0.0 11/26 **GREEN BAY** 0 0.0 0 0 0.0 0 0 12/4 at Cincinnati 0.0 0.0 0 12/10 **BALTIMORE** 0 0 0 1.0 0.0 0 1 1t 1 12/17 **NEW ENGLAND** 0 0.0 0 0 0.0 12/25 at Houston n 1.0 1t 0 0.0 0 0 12/31 **CLEVELAND** -1.0 0 5.0 **SEASON TOTALS** 16 4 3 0.0 0.0 1t 2 6 3.0 5 1 **NFL TOTALS** 41 4.5 10

Career Regular-Season Special Teams Tackles (23): 8 in '15, 5 in '16 and 10 in '17.

Additional Statistics: Forced his first career fumble on special teams 11/8/15 vs. Oakland.

#### **POSTSEASON**

		RECEIVING											
Date	Opponent	GP	GS	Att	Yds	Avg	Lg	TD	No	Yds	Avg	Lg	TD
1/14	JACKSONVILLE	1	0	0	0	0.0	Ō	0	0	0	0.0	Ō	0
POSTSE	ASON TOTALS	1	0	0	0	0.0	0	0	0	0	0.0	0	0
CAREER	RTOTALS	4	0	0	0	0.0	0	0	0	0	0.0	0	0

Career Postseason Special Teams Tackles (1): 1 in '16.

#### **53 MAURKICE POUNCEY**

Part of an offensive line that yielded just 24 sacks – tied as third-fewest in the NFL.

- 10/1 at Baltimore: Part of an offensive line that helped block for RB Le'Veon Bell to rush for 144 yards and two touchdowns.
- 10/15 at Kansas City: Part of an offensive line that helped block for RB Le'Veon Bell to rush for 179 yards and one touchdown, which ties for the tenth-most rushing yards in a single game in Steelers history.
- 10/22 vs. Cincinnati: Part of an offensive line that gave up zero sacks and helped block for RB Le'Veon Bell to rush for 134 yards.
- 10/29 at Detroit: Part of an offensive line that gave up zero sacks for the second week in a row.
- 12/25 at Houston: Part of an offensive line that gave up zero sacks.
- 12/31 vs. Cleveland: Inactive due to a hip injury.

#### **POUNCEY'S NFL TOTALS**

Year	Team	GP	GS
2017	Pittsburgh	15	15
NFL TOT	ALS	92	92

#### POUNCEY'S POSTSEASON CAREER TOTALS

Year	Team	GP	GS
2017	Pittsburgh	1	1
NEL TOT	ALS	7	7

#### **45 STEVAN RIDLEY**

Reached 3,000 rushing yards in his NFL career, now with 3,022.

- 12/25 at Houston: Made his Steelers debut, rushing for 28 yards on nine attempts.
- 12/31 vs. Cleveland: Led all running backs with 80 rushing yards on 17 carries with a four-yard touchdown...scored the first touchdown of his NFL career since Oct. 5, 2014 while with New England (vs. Cincinnati) on a four-yard run in the second quarter.

#### **NIX'S GAME-BY-GAME STATISTICS**

		RECEIVING											
Date	Opponent	GP	GS	Att	Yds	Avg	Lg	TD	No	Yds	Avg	Lg	TD
12/25	at Houston	1	0	9	28	3.1	7	0	0	0	0.0	Ō	0
12/31	CLEVELAND	1	1	17	80	4.7	21	1	0	0	0.0	0	0
SEASON	TOTALS	2	1	26	108	4.2	21	1	0	0	0.0	0	0
NFL TOTA	ALS	63	27	714	3,022	4.2	42	23	27	144	5.3	24	0
POSTSEA	SON TOTALS												
1/14	JACKSONVILLE	1	0	0	0	0.0	0	0	0	0	0.0	0	0
POSTSEA	SON TOTALS	1	0	0	0	0.0	0	0	0	0	0.0	0	0
CAREER	TOTALS	6	1	56	242	4.3	23	3	2	17	8.5	13	0

#### **7 BEN ROETHLISBERGER**

Earned his fourth-straight and sixth overall Pro Bowl selection...finished the 2017 season ranked fifth in passing yards (4,251), tied for fourth in completions (360) and tied for fifth in passing touchdowns (28)...his 360 pass completions in 2017 are the third-most by a Steeler in a single season...his 4,251 passing yards in 2017 were the fourth-most by a Steeler in a single season...became the eighth quarterback in NFL history to reach 50,000 passing yards in regular-season career games in 2017...became the first player in NFL history to throw at least 500 completions to three teammates (Heath Miller, Hines Ward and Antonio Brown)...became the seventh player in NFL history to record 125 wins as a starter in the regular-season, joining Tom Brady, Drew Brees, John Elway, Brett Favre, Peyton Manning and Dan Marino...has appeared in the 200 regular-season games in his NFL career and with the Steelers - tied for the fourth-most games played in franchise history...earned his 130th win as a starting quarterback in his 192nd start to mark the thirdfewest starts in NFL history to win 130 games (Tom Brady: 168 and Peyton Manning: 189)...his 135 wins as a starting quarterback in regular-season games are the seventh-most in NFL history...became the third active NFL quarterback to reach 50 road wins (Tom Brady - 75 and Drew Brees -57)...has the fifth-most 400-yard passing games in NFL history (10)...is the first player in NFL history to record at least 500 passing yards three times...recorded a franchise-record 53 300-yard passing performances...is the 11th quarterback in NFL history to throw for at least 300 yards in 50 regular-season games and the ninth to do so with one team...has the ninth-most passing touchdowns (329) in NFL history...has the eighth-most passing yards in NFL history (51,065) and the eighth-most completions in NFL history (4,164)...has registered 81 regular season games as a starter with a passer rating over 100.0 (72-9 record in those games)...has thrown for at least 3,500 passing yards in five consecutive seasons, dating back to 2013, the longest streak in team history... has thrown for at least 4,000 passing yards in five seasons...became the ninth player in NFL history to reach 4,000 pass completions...became the 10th quarterback in NFL history to throw at least 275 touchdown passes with one team...became the 11th quarterback in league history to reach 45,000 passing yards, and the eighth quarterback to do so with one team...reached 45,000 passing yards in his 179th career game, the fifth-fewest games in NFL history to hit that milestone...is the only quarterback in NFL history to throw three touchdown passes of 94 yards or more...is the fourth quarterback in NFL history to throw three touchdown passes of 90 yards or more...threw at least one touchdown pass in 45 consecutive home games, the third-longest streak in NFL history...became the sixth quarterback in NFL history to register at least five touchdown passes in five games...has

thrown at least three touchdown passes in 44 games during the regular season...registered at least four touchdown passes 15 times in his career...has registered at least 20 touchdown passes in seven consecutive seasons...appeared in his 21st career playoff game – all with the Steelers – extending his record for the most playoff game appearances in Steelers history...set franchise single-game playoff records for passing attempts (58), pass completions (37), passing yards (469) and touchdown passes (5)...holds Steelers postseason records for completions (422) and passing yards (5,256)...his 422 completions rank as the fifth-most in NFL playoff history...joined Tom Brady, Peyton Manning, Brett Favre and Joe Montana as the only players with at least 400 pass completions in NFL postseason history...reached 5,000 career passing yards in the postseason – joining Tom Brady, Peyton Manning, Brett Favre and Joe Montana as the only NFL quarterbacks to reach the milestone in playoff history...has thrown a touchdown pass in 17 of his 21 career postseason games...is the second player in Steelers playoff history to total at least 30 passing touchdowns with 30, joining Terry Bradshaw (30)...tied with Terry Bradshaw for the eighth-most touchdown passes in NFL playoff history, with 30...has recorded nine multi-touchdown passing game in his postseason career, the second-most multi-touchdown pass games in Steelers playoff history (Terry Bradshaw: 10)...owns Steelers postseason franchise records for most 300-yard passing games (5) and games with at least 30 pass completions (3).

- 9/10 at Cleveland: Completed 24-of-36 passes for 263 yards with two touchdowns and an interception for a 95.0 passer rating...increased his
  record among NFL quarterbacks in career totals against Cleveland to 436 completions, 5,753 passing yards and 37 touchdown
  passes...surpassed Philip Rivers (3,811) for the 10th-most pass completions in NFL history, now with 3,828 in his NFL career...surpassed Fran
  Tarkenton (47,003) for the ninth-most passing yards in NFL history, now with 47,077 in his NFL career.
- 9/17 vs. Minnesota: Completed 23-of-35 passing for 243 yards with two touchdowns for a passer rating of 104.8...became the seventh player in NFL history to record 125 wins as a starter in the regular-season, joining Tom Brady, Drew Brees, John Elway, Brett Favre, Peyton Manning and Dan Marino...surpassed Drew Bledsoe (3,839) for the ninth-most pass completions in NFL history, now with 3,851 in his NFL career...for the 76th time in his career during the regular season, he registered a passer rating over 100.0 as a starter.
- 9/24 at Chicago: Completed 22-of-39 passes for 235 yards with one touchdown...his 22 completions and 235 yards were game highs.
- **10/1 at Baltimore:** Completed 18-of-30 passes for 216 yards with one touchdown and an interception...increased his NFL records in completions (391), passing yards (4,665), touchdown passes (36) and passing plays of 25-plus yards (35) in games against Baltimore.
- 10/8 vs. Jacksonville: Completed 33-of-55 passes for 312 yards with five interceptions...his streak of 45 consecutive home games in which he has played with at least one touchdown pass was snapped which stands as the third-longest streak in NFL history (Tom Brady: 47 and Drew Brees: 60)...recorded his 50th 300-yard passing performance, making him the 11th quarterback in NFL history to throw for at least 300 yards in 50 regular-season games and the ninth to do so with one team.
- **10/15 at Kansas City:** Completed 17-of-25 passes for game-high 252 yards, including a 51-yard touchdown throw to WR Antonio Brown...finished with a passer rating of 97.4.
- 10/22 vs. Cincinnati: Completed 14-of-24 passing for 224 yards with two touchdowns for a 117.4 passer rating.
- **10/29 at Detroit:** Completed 17-of-31 passes for 317 yards with one touchdown and one interception for a passer rating of 87.7...threw a pass to WR JuJu Smith-Schuster resulting in a 97-yard touchdown the longest pass play in Steelers history and tying as the longest offensive play in team history (97-yard TD run: Bobby Gage, Dec. 4, 1949 at Chicago)...the 97-yard touchdown pass to WR JuJu Smith-Schuster was his 16th touchdown pass of at least 60 yards, extending his franchise record.
- 11/12 at Indianapolis: Completed 19-of-31 passes for 236 yards with two touchdowns and one interception for a passer rating of 92.9...led the Steelers to a win after trailing 17-9 entering the fourth quarter to mark the 40th time in his NFL career overcoming a fourth-quarter deficit (regular season: 36 and postseason: 4)...earned his 130th win as a starting quarterback in his 192nd start to mark the third-fewest starts in NFL history to win 130 games (Tom Brady: 168 and Peyton Manning: 189).
- 11/16 vs. Tennessee: Completed 30-of-45 passes for 299 yards with four touchdowns and zero interceptions for a passer rating of
  115.0...increased his 2017 touchdown pass total to 15 extending his streak of consecutive seasons to begin his NFL career with at least 15
  touchdown passes to 14 breaking a tie with Peyton Manning for the longest streak to start an NFL career...with his ninth completion, became
  the ninth player in NFL history to reach 4,000 pass completions...passed Warren Moon (49,325) for the eighth-most passing yards in NFL
  history, with 49,411 in his NFL career.
- 11/26 vs. Green Bay: Completed 33-of-45 passes for 351 yards with four touchdowns and two interceptions for a passer rating of 106.8... added 25 rushing yards on three carries the 11th regular-season game of his NFL career with at least 25 yards on the ground...led the Steelers to a game-winning drive for the 41st time in his NFL career (regular season: 37 / postseason: 4)...threw at least four touchdown passes in back-to-back games for the third time in his regular-season career (Oct. 26-Nov. 2, 2014 and Oct. 2-Oct. 9, 2016).
- 12/4 at Cincinnati Bengals: Completed 24-of-40 passes for 290 yards with two touchdowns and one interception (88.5 rating)...became the eighth quarterback in NFL history to reach 50,000 passing yards in regular-season career games.
- 12/10 vs. Baltimore: Named AFC Offensive Player of the Week...recorded game highs in completions (44), pass attempts (66) and passing yards (506) to go along with two touchdown passes for a passer rating of 99.7...his 44 completions and 66 attempts are franchise single-game records...appeared in the 198th regular-season game of his NFL career and with the Steelers breaking a tie with Gary Anderson for sole possession of the fifth-most games played in franchise history...became the first player in NFL history to record at least 500 passing yards in three games.
- 12/17 vs. New England: Completed 22-of-30 passes for 281 yards with two touchdowns and an interception for a passer rating of 110.6...increased his 2017 touchdown pass total to 25 on an 18-yard scoring toss to WR Eli Rogers in the first quarter marking the seventh season of his NFL career with at least 25 touchdown passes...has thrown at least 25 touchdown passes in back-to-back seasons for the second time in his NFL career (2012-14: three)...extended his franchise-record streak of at least two touchdown passes to six consecutive games.
- 12/25 at Houston: Appeared in the 200th regular-season game of his NFL career tying Mel Blount for the fourth-most regular-season games played in team history...completed 20-of-29 passes for 226 yards with two touchdowns for a passer rating of 115.0...threw a 5-yard touchdown pass to WR Justin Hunter in the first quarter, increasing his consecutive games with at least one touchdown pass streak to 10 the fifth-longest active streak in the NFL...extended his franchise-record streak of at least two touchdown passes to seven consecutive games the longest such active streak in the NFL.

• AFC Divisional Playoff 1/14 vs. Jacksonville: Made his 21st career postseason start and completed 37-of-58 passes for 469 yards with five touchdowns and one interception for a passer rating of 110.5...set franchise single-game playoff records for passing attempts (58), pass completions (37), passing yards (469) and touchdown passes (5)...his 469 passing yards are the second-most in a game in NFL playoff history (489: Bernie Kosar, Jan. 3, 1987 vs. N.Y. Jets) and his 37 completions tied as the fourth-most...his five touchdown passes tied as the fourth-most in an NFL postseason game, becoming the ninth quarterback in NFL playoff history to record at least five touchdown passes in a game (11th occurrence)...broke a tie with Dan Marino (385) for sole possession for the fifth-most pass completions in NFL playoff history, now with 422...tied Terry Bradshaw for the eighth-most touchdown passes in NFL playoff history, with 30...threw two touchdown passes in the first half to mark the fifth opening half of his NFL postseason career with at least two touchdown throws...surpassed John Elway (4,964) for the fifth-most passing yards in NFL playoff history, now with 5,256...completed 14 consecutive passes during the game – matching the longest streak in team postseason history (Terry Bradshaw, Jan. 9, 1983 vs. San Diego).

#### ROETHLISBERGER'S GAME-BY-GAME STATISTICS

								Yds/					Yds	
Date	Opponent	GP	GS	Att	Cmp	Pct.	Yds	Att	TD	Int	Lg	Sk	Lst	Rtg
9/10	at Cleveland	1	1	36	24	66.7	263	7.3	2	1	50	1	8	95.0
9/17	MINNESOTA	1	1	35	23	65.7	243	6.9	2	0	51	2	10	104.8
9/24	at Chicago	1	1	39	22	56.4	235	6.0	1	0	25	3	23	82.7
10/1	at Baltimore	1	1	30	18	60.0	216	7.2	1	1	24	1	8	79.3
10/8	JACKSONVILLE	1	1	55	33	60.0	312	5.7	0	5	49	2	11	37.8
10/15	at Kansas City	1	1	25	17	68.0	252	10.1	1	1	51t	1	7	97.4
10/22	CINCINNATI	1	1	24	14	58.3	224	9.3	2	0	42	0	0	117.4
10/29	at Detroit	1	1	31	17	54.8	317	10.2	1	1	97t	0	0	87.7
11/12	at Indianapolis	1	1	31	19	61.3	236	7.6	2	1	44	1	8	92.9
11/16	TENNESSEE	1	1	45	30	66.7	299	6.6	4	0	41t	3	15	115.0
11/26	GREEN BAY	1	1	45	33	73.3	351	7.8	4	2	39	1	10	106.8
12/4	at Cincinnati	1	1	40	24	60.0	290	7.4	2	1	35t	1	8	88.5
12/10	BALTIMORE	1	1	66	44	63.3	506	7.5	2	0	57	3	20	99.7
12/17	NEW ENGLAND	1	1	30	22	73.3	281	9.3	2	1	69	2	11	110.6
12/25	at Houston	1	1	29	20	69.0	226	7.8	2	0	49	0	0	115.0
12/31	CLEVELAND						IN	ACTIVE						
SEASON T	OTALS	15	15	561	360	64.2	4,251	7.6	28	14	97t	21	139	93.4
NFL TOTAL	LS	200	198	6,493	4,164	64.1	51,065	7.9	329	174	97t	477	3,147	94.0

#### **ROETHLISBERGER'S CAREER RUSHING TOTALS**

Year	Team	Att	Yds	Avg	Lg	TD
2017	Pittsburgh	28	47	1.7	14	0
NEL TO	ΓΔIS	438	1 252	29	31	16

Career Regular-Season Record as a Starter: 135-62 (68.5): 13-0 (100.0) in 2004, 9-3 (75.0) in '05, 7-8 (46.7) in '06, 10-5 (66.7) in '07, 12-4 (75.0) in '08, 9-6 (60.0) in '09, 9-3 (75.0) in '10, 11-4 (73.3) in '11, 7-6 (53.8) in '12, 8-8 (50.0) in '13, 11-5 (68.8) in '14, 7-4 (63.6) in '15, 10-4 (71.4) in '16 and 12-3 (80.0) in '17.

POSTSEA	ASON													
1/14	JACKSONVILLE	1	1	58	37	63.8	469	8.1	5	1	43t	2	7	110.5
POSTSEA	ASON TOTALS	1	1	58	37	63.8	469	8.1	5	1	43t	2	7	110.5
CAREER	TOTALS	21	21	676	422	62.4	5,256	7.8	30	24	65t	51	351	86.5

## ROETHLISBERGER'S CAREER RUSHING TOTALS POSTSEASON

Year	Team	Att	Yds	Avg	Lg	TD
2017	Pittsburgh	2	16	8.0	15	0
NFL TO	OTALS	73	246	3.4	20	3

Career Postseason Record as a Starter 13-8 (61.9): 1-1 (.500) in '04, 4-0 (1.000) in '05, 0-1 (.000) in '07, 3-0 (1.000) in '08, 2-1 (.667) in '10, 0-1 (.000) in '11, 0-1 (.000) in '14, 1-1 (50.0) in '15, 2-1 (66.7) in '16 and 0-1 (0.0) in '17.

### 17 ELI ROGERS

Date

1/14

**Opponent** No JACKSONVILLE 0

POSTSEASON TOTALS

• 12/17 vs. New England: Scored the first touchdown of his 2017 season on an 18-yard pass from QB Ben Roethlisberger in the first quarter, increasing his career touchdown catch total to four (2016: three and 2017: one).

ROGERS' GAME-BY-GAME STATISTICS RECEIVING RUSHING													
Date	Opponent	GP	GS	Rec	Yds	Avg	Lg	TD	No	Yds	Avg	Lg	TD
9/10	at Cleveland	1	1	2	11	5.5	14	0	0	0	0.0	<b>-9</b>	0
9/17	MINNESOTA	1	0	4	43	10.8	16	0	Ö	Õ	0.0	Ő	Ő
9/24	at Chicago	1	Ö	0	0	0.0	0	0	0	Õ	0.0	Õ	0
10/1	at Baltimore	-		•	-	IN	ACTIVE	-	•	-	***		
10/8	JACKSONVILLE					INA	ACTIVE						
10/15	at Kansas City	1	0	0	0	0.0	0	0	0	0	0.0	0	0
10/22	CINCINNATI	1	0	1	10	10.0	10	0	0	0	0.0	0	0
10/29	at Detroit	1	0	0	0	0.0	0	0	0	0	0.0	0	0
11/12	at Indianapolis	1	0	1	2	2.0	2	0	0	0	0.0	0	0
11/16	TENNESSEE	1	1	0	0	0.0	0	0	0	0	0.0	0	0
11/26	GREEN BAY	1	0	3	21	7.0	11	0	0	0	0.0	0	0
12/4	at Cincinnati	1	0	1	4	4.0	4	0	0	0	0.0	0	0
12/10	BALTIMORE	1	0	3	33	11.0	16	0	0	0	0.0	0	0
12/17	NEW ENGLAND	1	1	1	18	18.0	18t	1	0	0	0.0	0	0
12/25	at Houston	1	0	1	6	6.0	6	0	0	0	0.0	0	0
12/31	CLEVELAND	1	1	1	1	1.0	1	0	0	0	0.0	0	0
SEASON TO		14	4	18	149	8.3	18t	1	0	0	0.0	0	0
NFL TOTAL	.S	27	12	66	743	11.3	39	4	1	6	6.0	6	0
				PUNT R	ETURN	IS							
Date	Opponent	No	FC	Yds	Avg	Lg	TD						
9/10	at Cleveland	3	0	32	10.7	13	0						
9/17	MINNESOTA	2	3	-1	-0.5	0	0						
9/24	at Chicago	3	2	15	5.0	15	0						
12/4	at Cincinnati	2	2	7	3.5	7	0						
12/10	BALTIMORE	1	1	-2	-2.0	-2	0						
12/17	NEW ENGLAND	1	0	2	2.0	2	0						
12/25	at Houston	5	2	82	16.4	27	0						
12/31	CLEVELAND	2	0	11	5.5	14	0						
SEASON TO		19 26	10 14	146	7.7	27 27	0						
NFL TOTAL	.5	20	14	191	7.3	21	0						
Career Reg	ular-Season Specia	al Team	s Tackle	<b>s (27):</b> 15	in '14, 1	1 in '15 ar	nd 1 in '17						
POSTSEAS													
	JACKSONVILLE	1	0	5	42	8.4	13	0	0	0	0.0	0	0
	ON TOTALS	1	0	5	42	8.4	13	0	0	0	0.0	0	0
CAREER TO	JIALS	4	2	18	154	8.6	19	0	0	0	0.0	0	0
				PUNT R POSTS	ETURN SEASOI	_							

TD

**Yds Avg** 0.0

#### 24 COTY SENSABAUGH

- 11/12 at Indianapolis: Saw a significant increase in playing time on defense after an injury to Joe Haden.
- 11/16 vs. Tennessee: Made the 30th start of his NFL regular-season career and first with the Steelers...picked off Tennessee QB Marcus Mariota in the second quarter to mark his first interception with the Steelers and third of his NFL career.

CENCADALICUS CAME DV CAME STATISTICS

		SENSABAUGH'S GAME-BY-GAME STATISTICS										
Date	Opponent	GP	GS	T	ΑT	TOT	Sacks	Yds	Int/Yds	PD	FF	FR
9/10	at Cleveland	1	0	0	0	0	0.0	0.0	0/0	0	0	0
9/17	MINNESOTA	1	0	0	0	0	0.0	0.0	0/0	0	0	0
9/24	at Chicago	1	0	0	0	0	0.0	0.0	0/0	0	0	0
10/1	at Baltimore	1	0	0	0	0	0.0	0.0	0/0	0	0	0
10/8	<b>JACKSONVILLE</b>	1	0	0	0	0	0.0	0.0	0/0	0	0	0
10/15	at Kansas City	1	0	0	0	0	0.0	0.0	0/0	0	0	0
10/22	CINCINNATI	1	0	0	0	0	0.0	0.0	0/0	0	0	0
10/29	at Detroit	1	0	0	0	0	0.0	0.0	0/0	0	0	0
11/12	at Indianapolis	1	0	3	0	3	0.0	0.0	0/0	1	0	0
11/16	TENNESSEE	1	1	1	2	3	0.0	0.0	1/32	1	0	0
11/26	GREEN BAY	1	1	1	0	1	0.0	0.0	0/0	0	0	0
12/4	at Cincinnati	1	1	5	1	6	0.0	0.0	0/0	1	0	0
12/10	BALTIMORE	1	1	4	0	4	0.0	0.0	0/0	0	0	0
12/17	NEW ENGLAND	1	0	0	0	0	0.0	0.0	0/0	0	0	0
12/25	at Houston						IN.	ACTIVE				
12/31	CLEVELAND						IN.	ACTIVE				
SEASON	TOTALS	14	4	14	3	17	0.0	0.0	1/32	3	0	0
STEELER	STEELERS TOTALS			14	3	17	0.0	0.0	1/32	3	0	0
NFL TOTA	LS	86	33	155	41	196	1.0	6.0	3/74	25	1	3

Career Regular-Season Special Teams Tackles (18): 2 in '12, 5 in '13, 3 in '14, 2 in '15, 1 in '16 and 5 in '17.

POSTSEASON											
1/14 JACKSONVILLE					IN	ACTIVE					
POSTSEASON TOTALS					IN	ACTIVE					
CAREER TOTALS	1	0	5	1	6	1.0	11.0	0/0	1	0	0

#### 19 JUJU SMITH-SCHUSTER

Named Joe Greene Rookie of the Year for 2017 by the Pittsburgh chapter of the Pro Football Writers of America...led all NFL rookies and set a franchise record for receiving yards by a rookie with 917 during the 2017 regular season...led the 2017 NFL rookie class in touchdown catches (7) and receptions of 40-plus yards (6)...at 20 years old, he became the youngest player to score a touchdown in the NFL since 1964 (Chicago's Andy Livingston) and the youngest NFL player to catch a touchdown pass since 1930 (Green Bay's Arnie Herber)...is the fourth Steelers rookie with at least seven touchdown catches in their first season and the sixth rookie in Steelers history with at least eight total touchdowns in their first season...is the first Steelers rookie - and just the fourth NFL rookie - to earn Offensive AND Special Teams Player of the Week honors, joining Eddie Kennison (1996), Reggie Bush (2006) and Tyreek Hill (2016)...amassed five touchdown catches before turning 21, the most in NFL history by a player before his 21st birthday (turned 21 on Nov. 22)...is the second rookie in Steelers history to record at least 95 receiving yards in back-to-back games, joining Jimmy Orr (1958: four games)...has the most receiving yards by a rookie in Steelers history (917)...is the first rookie in franchise history to record a kickoff return for a touchdown (96 yards) and a touchdown catch (20 yards) in the same game (Dec. 31, 2017 vs. Cleveland)...posted three 100-receiving yard games during his 2017 rookie season...is the second rookie in Steelers history with at least seven touchdown catches in their first NFL season, joining Troy Edwards (1999: 61)...is the fifth rookie in Steelers history with at least seven touchdown catches in their first season...is the seventh rookie in team history to post a touchdown catch in a playoff game and first since a 2014 AFC Wild Card game (Martavis Bryant, Jan. 3, 2015 vs. Baltimore).

- 9/10 at Cleveland: Made his NFL debut.
- 9/17 vs. Minnesota: Scored a touchdown on the first reception of his NFL career on a 4-yard pass from QB Ben Roethlisberger in the second quarter.
- **10/1 at Baltimore:** Amassed receiving yards (47) on three catches, along with a touchdown...caught his second touchdown reception of his rookie season an 11-yard pass from QB Ben Roethlisberger in the second quarter.
- 10/22 vs. Cincinnati: Finished with two catches for 39 yards including a 31-yard touchdown pass from QB Ben Roethlisberger in the second quarter, his third scoring grab of 2017.
- 10/29 at Detroit: Named AFC Offensive Player of the Week...recorded single-game career bests in receptions (7) and receiving yards (193), including a career-long 97-yard touchdown...his 193 receiving yards are the second-most in a single game by a Steelers rookie in team history (205, Jimmy Orr, Dec. 13, 1958)...his 193 receiving yards marked the first 100-yard game by a Steelers rookie since Nov. 6, 2016 (Eli Rogers: 103 at Baltimore)...his 97-yard touchdown catch from QB Ben Roethlisberger is the longest pass play in Steelers history and ties as the longest offensive play in team history (97-yard TD run: Bobby Gage, Dec. 4, 1949 at Chicago).
- 11/12 at Indianapolis: Led the Steelers in receptions (five) and receiving yards (97) to go along with a touchdown catch...caught a seven-yard touchdown pass from QB Ben Roethilisberger in the third quarter the fifth touchdown reception of his 2017 rookie season extending his streak of consecutive games with a touchdown catch to three...caught a 44-yard reception in the third quarter...he has at least one catch of 40+ yards in each of his last two games (Oct. 29 at Detroit: 97T and 41).
- 11/16 vs. Tennessee: Caught four passes for 47 yards with a long of 18.
- 11/26 vs. Green Bay: Inactive due to a hamstring injury.
- 12/10 vs. Baltimore: Suspended by commissioner.
- 12/17 vs. New England: Posted the second 100-yard game of his rookie season, leading the team with 114 yards on a team-best six catches...his 69-yard catch-and-run is the second longest reception of his NFL career.

- 12/25 at Houston: Led all players in receptions (6) and receiving yards (75)...caught a 17-yard touchdown pass from QB Ben Roethlisberger in the fourth quarter...surpassed Mike Wallace for the fourth-most receiving yards by a rookie in Steelers history.
- 12/31 vs. Cleveland: Named AFC Special Teams Player of the Week...set a single-game career high with nine receptions for 143 receiving yards with a touchdown catch...returned a kickoff 96 yards for a touchdown in the third quarter his first kickoff returned for a touchdown and the first by a Steeler since 2010 (Antonio Brown, 98 yards, Sept. 19 at Tennessee)...became the first rookie in franchise history to record a kickoff return for a touchdown (96 yards) and a touchdown catch (20 yards) in the same game...his 265 combined yards (143 receiving + 122 kickoff return) were the second-most by a rookie in Steelers history (273, Charles Johnson, Dec. 24, 1994 at San Diego)...posted his third 100-receiving yard game his rookie season...surpassed Jimmy Orr (1958: 910) for the most receiving yards by a rookie in Steelers history...became the fifth rookie in Steelers history with at least seven touchdown catches in their first season with a 20-yard touchdown catch in the second quarter.
- AFC Divisional Playoff 1/14 vs. Jacksonville: Finished with three catches for five yards and a touchdown catch...is the seventh rookie in team history to post a touchdown catch in a playoff game and first since a 2014 AFC Wild Card game (Martavis Bryant, Jan. 3, 2015 vs. Baltimore).

Date   Opponent   OP   OS   Rec   Yds   Avg   Lg   TD   No   Yds   Avg   Lg   TD					_	MITH-SC	CHUSTE	R'S GAI	ME-BY-GAM	E STATISTI				
9/10 at Cleveland 1 1 1 0 0 0 0.0 0 0 0 0 0 0 0 0 0 0 0 0					CEIVING						RUS	HING		
9/17 MINNESOTA 1 0 3 16 5.3 9 1 0 0 0.0 0 0 0 0 9/12 at Chicago 1 0 2 39 19.5 25 0 0 0 0.0 0 0 0 0 0 0 0 0 0 0 0 0 0 0	Date	Opponent	GP	GS	Rec	Yds	Avg	Lg	TD	No	Yds	Avg	Lg	TD
9/24 at Chicago 1 0 2 39 19.5 25 0 0 0 0.0 0.0 0 0 0 0 0 0 0 0 0 0 0 0		at Cleveland	1	1	0			0	0	0	0	0.0	0	0
10 1   at Baltimore	9/17	MINNESOTA	1	0		16	5.3	9	1	0	0	0.0	0	0
10/8		at Chicago	1						0	0	-	0.0	0	
10/15			1	-						0	0		0	
10/22		JACKSONVILLE	1	-						0	-		0	
10 27			1	•					0	-	0		0	
11/12   at Indianapolis   1   1   5   97   19.4   44   1   0   0   0.0   0   0   0   0   0   0		CINCIN NATI	1	0				31t	1	0	0	0.0	0	0
11/16   TENNESSEE   1			1	1	-				1	0	0	0.0	0	0
11/26   GREEN BAY	11/12	at Indianapolis	1	1	5	97	19.4	44	1	0	0	0.0	0	0
12/4		TENNESSEE	1	1	4	47	11.8			0	0	0.0	0	0
12/10   BALTIMORE	11/26							IN	ACTIVE					
12/17   NEW ENGLAND   1	12/4	at Cincinnati	1	0	4						0	0.0	0	0
12/25   at Houston   1   1   6   75   12.5   49   1   0   0   0.0   0   0   0   12/31   CLEVELAND   1   1   9   143   15.9   46   1   0   0   0   0   0   0   0   0   0	12/10	BALTIMORE				RI	ESERVE/	SUSPENI	DED BY COM	MISSIONER				
12/31   CLEVELAND   1	12/17	NEW ENGLAND	1	1	6	114	19.0	69	0	0	0	0.0	0	0
No	12/25	at Houston	1	1	6	75	12.5	49	1	0	0	0.0	0	0
No	12/31	CLEVELAND	1	1	9	143	15.9	46	1	0	0	0.0	0	0
Date   Opponent   No	SEASON	TOTALS	14	7	58	917	15.8	97t	7	0	0	0.0	0	0
Date   Opponent   No														
9/10 at Cleveland 1 0 4 4.0 4 0 9/17 MINNESOTA 1 0 20 20.0 20 0 10/8 JACKSONVILLE 1 0 9 9.0 9 0 10/15 at Kansas City 1 0 11 11.0 11 0 11/12 at Indianapolis 1 0 25 25.0 25 0 12/17 NEW ENGLAND 2 0 49 24.5 27 0 12/31 CLEVELAND 2 0 122 61.0 96t 1 SEASON TOTALS 9 0 240 26.7 96t 1  POSTSEASON 1/14 JACKSONVILLE 1 1 3 5 1.7 4t 1 0 0 0 0.0 0 0  KICK RETURNS POSTSEASON Date Opponent No FC Yds Avg Lg TD 1/14 JACKSONVILLE 1 0 23 23.0 23 0							-							
9/17 MINNESOTA 1 0 20 20.0 20 0 10/8 JACKSONVILLE 1 0 9 9.0 9 0 10/15 at Kansas City 1 0 11 11.0 11 0 11/12 at Indianapolis 1 0 25 25.0 25 0 12/17 NEW ENGLAND 2 0 49 24.5 27 0 12/31 CLEVELAND 2 0 122 61.0 96t 1 SEASON TOTALS 9 0 240 26.7 96t 1  POSTSEASON 1/14 JACKSONVILLE 1 1 3 5 1.7 4t 1 0 0 0 0.0 0 0 POSTSEASON TOTALS 1 1 3 5 1.7 4t 1 0 0 0 0.0 0 0   KICK RETURNS POSTSEASON  Date Opponent No FC Yds Avg Lg TD 1/14 JACKSONVILLE 1 0 23 23.0 23 0														
10/8			-											
10/15 at Kansas City 1 0 11 11.0 11 0 11/12 at Indianapolis 1 0 25 25.0 25 0 12/17 NEW ENGLAND 2 0 49 24.5 27 0 12/31 CLEVELAND 2 0 122 61.0 96t 1 SEASON TOTALS 9 0 240 26.7 96t 1  POSTSEASON 1/1/4 JACKSONVILLE 1 1 3 5 1.7 4t 1 0 0 0 0.0 0 0  KICK RETURNS POSTSEASON  Date Opponent No FC Yds Avg Lg TD 1/1/4 JACKSONVILLE 1 0 23 23.0 23 0			•	-										
11/1/2 at Indianapolis 1 0 25 25.0 25 0 12/17 NEW ENGLAND 2 0 49 24.5 27 0 12/31 CLEVELAND 2 0 122 61.0 96t 1 SEASON TOTALS 9 0 240 26.7 96t 1  POSTSEASON  1/14 JACKSONVILLE 1 1 3 5 1.7 4t 1 0 0 0 0.0 0 0  KICK RETURNS POSTSEASON  Date Opponent No FC Yds Avg Lg TD 1/14 JACKSONVILLE 1 0 23 23.0 23 0			•	-	-		-							
12/17   NEW ENGLAND   2   0   49   24.5   27   0     12/31   CLEVELAND   2   0   122   61.0   96t   1     SEASON TOTALS   9   0   240   26.7   96t   1      POSTSEASON				-										
12/31   CLEVELAND   2   0   122   61.0   96t   1			-	-										
SEASON TOTALS				-										
POSTSEASON           1/14			_	-				1						
1/14	SEASON	TOTALS	9	0	240	26.7	96t	1						
1/14	DOSTSEA	SON												
POSTSEASON TOTALS 1 1 3 5 1.7 4t 1 0 0 0 0.0 0 0    KICK RETURNS   POSTSEASON			1	1	3	5	17	Λ÷	1	Λ	Λ	0.0	0	
KICK RETURNS   POSTSEASON			•	-										
POSTSEASON           Date         Opponent         No         FC         Yds         Avg         Lg         TD           1/14         JACKSONVILLE         1         0         23         23.0         23         0	PUSISEA	SON TOTALS	1	'	3	3	1.7	41	'	U	U	0.0	U	U
Date         Opponent         No         FC         Yds         Avg         Lg         TD           1/14         JACKSONVILLE         1         0         23         23.0         23         0					KICK R	ETURN	S							
Date         Opponent         No         FC         Yds         Avg         Lg         TD           1/14         JACKSONVILLE         1         0         23         23.0         23         0					POSTS	SEASON	1							
1/14 JACKSONVILLE 1 0 23 23.0 23 0	Date	Opponent	No	FC	Yds	Ava	La	TD						
SEASON TOTALS 1 0 23 23.0 23 0			1	Ö	23	23.0	23	Ö						

#### **51 SEAN SPENCE**

Signed with the Steelers on December 6, 2017...was active for three games with the Indianapolis Colts earlier in the season.

• 12/25 at Houston: Tied for the team-lead with 8 tackles (6 solo), matching a personal single-game high (Oct. 12, 2015 at San Diego)...recorded a sack, his first of 2017.

					SPE	NCE'S	GAME-B	Y-GAME	<b>STATIS</b>	TICS		
Date	Opponent	GP	GS	T	ΑT	TOT	Sacks	Yds	Int/Yds	PD	FF	FR
12/10	BALTIMORE	1	1	0	1	1	0.0	0.0	0/0	0	0	0
12/17	NEW ENGLAND	1	1	3	1	4	0.0	0.0	0/0	0	0	0
12/25	at Houston	1	1	6	2	8	1.0	4.0	0/0	0	0	0
12/31	CLEVELAND	1	1	2	4	4	0.0	0.0	0/0	0	0	0
SEASON	TOTALS	7	4	11	8	19	1.0	4.0	0/0	0	0	0
STEELER	RS TOTALS	38	17	69	34	103	3.0	17.0	0/0	0	0	0
NFL TOTA	ALS	53	23	104	49	153	6.0	39.0	0/0	3	1	1
POSTSEA	ASON											
1/14	JACKSONVILLE	1	1	3	2	5	0.0	0.0	0/0	0	0	0
POSTSE/	ASON TOTALS	1	1	3	2	5	0.0	0.0	0/0	0	0	0

#### **34 CAMERON SUTTON**

Spent the first 12 weeks of the season on injured reserve.

• 12/17 vs. New England: Made the first start of his NFL career and tallied 3 tackles (2 solo).

					SUT	TON'S	GAME-B	Y-GAME	STATIST	TICS		
Date	Opponent	GP	GS	T	ΑT	TOT	Sacks	Yds	Int/Yds	PD	FF	FR
12/4	at Cincinnati	1	0	0	0	0	0.0	0.0	0/0	1	0	0
12/10	BALTIMORE	1	0	2	0	2	0.0	0.0	0/0	0	0	0
12/17	NEW ENGLAND	1	1	2	1	3	0.0	0.0	0/0	0	0	0
12/25	at Houston	1	0	0	0	0	0.0	0.0	0/0	0	0	0
12/31	CLEVELAND	1	0	0	0	0	0.0	0.0	0/0	0	0	0
SEASON T	OTALS	5	1	4	1	5	0.0	0.0	0/0	1	0	0
POSTSEA	SON											
1/14	JACKSONVILLE	1	0	0	0	0	0.0	0.0	0/0	0	0	0
POSTSEA	SON TOTALS	1	0	0	0	0	0.0	0.0	0/0	0	0	0

#### 

 Date
 Opponent
 No
 FC
 Yds
 Avg
 Lg
 TD

 1/14
 JACKSONVILLE
 1
 0
 22
 22.0
 22
 0

 SEASON TOTALS
 1
 0
 22
 22.0
 22
 0

#### 33 FITZGERALD TOUSSAINT

Spent the first 10 games of the season on the practice squad.

TOLICE AINIT'S	<b>GAME-BY-GAME</b>	CTATICTICS
TOUSSAINT S	GAME-BY-GAME	STATISTICS

RUSHING									RI	ECEIVIN	G		
Date	Opponent	GP	GS	Att	Yds	Avg	Lg	TD	No	Yds	Avg	Lg	TD
11/26	GREEN BAY	1	0	0	0	0.0	Ō	0	0	0	0.0	Ō	0
12/4	at Cincinnati	1	0	0	0	0.0	0	0	0	0	0.0	0	0
12/10	BALTIMORE	1	0	0	0	0.0	0	0	0	0	0.0	0	0
12/17	NEW ENGLAND	1	0	1	3	3.0	3	0	0	0	0.0	0	0
12/25	at Houston	1	0	0	0	0.0	0	0	0	0	0.0	0	0
12/31	CLEVELAND	1	0	5	22	4.4	7	0	2	9	4.5	7	0
SEASON	TOTALS	6	0	6	25	4.2	7	0	2	9	4.5	7	0
STEELER	S TOTALS	27	0	38	112	3.0	16	0	5	42	8.4	15	0
NFL TOTA	ALS	31	0	44	137	3.1	16	0	8	69	8.6	15	0

		NICK KETUKNO									
Date	Opponent	No	FC	Yds	Avg	Lg	TD				
12/10	BALTIMORE	1	0	23	23.0	23	0				
12/17	NEW ENGLAND	3	0	36	12.0	15	0				
12/31	CLEVELAND	2	0	35	17.5	19	0				
<b>SEASON</b>	TOTALS	6	0	94	15.7	23	0				
NEL TOT	ΔIS	21	Λ	413	10.7	22	Λ				

Career Regular-Season Special Teams Tackles (4): 4 in '17

POSTSEASO	N TOTALS												
1/14	JACKSONVILLE	1	0	0	0	0.0	0	0	0	0	0.0	0	0
POSTSEASO	N TOTALS	1	0	0	0	0.0	0	0	0	0	0.0	0	0
STEELERS TO	OTALS	3	1	29	97	3.3	15	1	7	62	8.9	27	0
CAREER TOT	ALS	7	1	31	102	3.3	15	1	8	55	6.9	27	0

KICK	RE1	ΓUR	NS
DUS.	TSF	124	M

KICK DETIIDNG

Date	Opponent	No	FC	Yds	Avg	Lg	TD
1/14	JACKSONVILLE	2	0	59	29.5	34	0
<b>SEASON</b>	TOTALS	2	0	59	29.5	34	0

Career Postseason Special Teams Tackles (1): 1 in '17

#### 91 STEPHON TUITT

- 9/10 at Cleveland: Left the game with a left arm injury and did not return.
- 10/22 vs. Cincinnati: Inactive due to a back injury.
- 10/29 at Detroit: Inactive due to a back injury.
- 11/12 at Indianapolis: Registered his first sack of 2017 on Indianapolis QB Jacoby Brissett in the fourth quarter for a loss of nine yards.
- 11/16 vs. Tennessee: Brought down Tennessee QB Marcus Mariota for a six-yard sack in the second quarter.
- 12/25 at Houston: Recorded a seven-yard sack, increasing his 2017 sack total to 3.0 and his career total to 14.5.

		TUITT'S GAME-BY-GAME STATISTICS										
Date	Opponent	GP	GS	T	ΑT	TOT	Sacks	Yds	Int/Yds	PD	FF	FR
9/10	at Cleveland	1	1	1	0	1	0.0	0.0	0/0	0	0	0
9/17	MINNESOTA					IN	VACTIVE					
9/24	at Chicago					IN	VACTIVE					
10/1	at Baltimore	1	1	1	1	2	0.0	0.0	0/0	0	0	0
10/8	JACKSONVILLE	1	1	2	0	2	0.0	0.0	0/0	0	0	0
10/15	at Kansas City	1	1	2	0	2	0.0	0.0	0/0	1	0	0
10/22	CINCINNATI					IN	VACTIVE					
10/29	at Detroit					IN	VACTIVE					
11/12	at Indianapolis	1	1	3	0	3	1.0	9.0	0/0	0	0	0
11/16	TENNESSEE	1	1	2	1	3	1.0	6.0	0/0	0	0	0
11/26	GREEN BAY	1	1	1	1	2	0.0	0.0	0/0	0	0	0
12/4	at Cincinnati	1	1	2	0	2	0.0	0.0	0/0	0	0	0
12/10	BALTIMORE	1	1	1	0	1	0.0	0.0	0/0	1	0	0
12/17	NEW ENGLAND	1	1	0	0	0	0.0	0.0	0/0	0	0	0
12/25	at Houston	1	1	1	1	2	1.0	7.0	0/0	0	1	0
12/31	CLEVELAND	1	1	3	2	5	0.0	0.0	0/0	0	0	0
SEASON	TOTALS	12	12	19	6	25	3.0	22.0	0/0	2	1	0
NFL TOTA	ALS	56	44	98	36	134	14.5	94.0	1/3	6	4	0
POSTSE/												
1/14	JACKSONVILLE	1	1	2	1	3	0.0	0.0	0/0	0	0	0
	ASON TOTALS	1	1	2	1	3	0.0	0.0	0/0	0	0	0
CAREER	TOTALS	7	7	12	6	18	0.0	0.0	0/0	0	0	2

#### **78 ALEJANDRO VILLANUEVA**

Named to his first Pro Bowl in 2017...part of an offensive line that yielded just 24 sacks – tied as third-fewest in the NFL...started all 16 games for the second-straight year...has played in 47 consecutive regular season games – tied for the fifth-longest streak among active NFL tackles.

- 10/1 at Baltimore: Part of an offensive line that helped block for RB Le'Veon Bell to rush for 144 yards and two touchdowns.
- 10/15 at Kansas City: Part of an offensive line that helped block for RB Le'Veon Bell to rush for 179 yards and one touchdown, which ties for the tenth-most rushing yards in a single game in Steelers history.
- 10/22 vs. Cincinnati: Part of an offensive line that gave up zero sacks and helped block for RB Le'Veon Bell to rush for 134 yards.
- 10/29 at Detroit: Part of an offensive line that gave up zero sacks for the second week in a row.
- 12/25 at Houston: Part of an offensive line that gave up zero sacks.

#### **VILLANUEVA'S NFL TOTALS**

Year	Team	GP	GS
2017	Pittsburgh	16	16
NFL TO	DTALS	48	42

#### **VILLANUEVA'S CAREER POSTSEASON TOTALS**

Year	Team	GP	GS
2017	Pittsburgh	1	1
NFL TO	OTALS	6	6

#### 96 L.T. WALTON

- 11/16 vs. Tennessee: Brought down Tennessee QB Marcus Mariota for a four-yard sack in the fourth guarter the first sack of his NFL career.
- 11/26 vs. Green Bay: Brought down Green Bay QB Brett Hundley for a sack of five yards in the third quarter, producing a sack in back-to-back games.

		WALTON'S GAME-BY-GAME STATISTICS											
Date	Opponent	GP	GS	Т	ΑT	TOT	Sacks	Yds	Int/Yds	PD	FF	FR	
9/10	at Cleveland	1	0	0	1	1	0.0	0.0	0/0	0	0	0	
9/17	MINNESOTA	1	0	0	1	1	0.0	0.0	0/0	0	0	0	
9/21	at Chicago	1	0	3	0	3	0.0	0.0	0/0	0	0	0	
10/1	at Baltimore	1	0	0	0	0	0.0	0.0	0/0	0	0	0	
10/8	JACKSONVILLE	1	0	0	0	0	0.0	0.0	0/0	0	0	0	
10/15	at Kansas City	1	0	0	0	0	0.0	0.0	0/0	0	0	0	
10/22	CINCINNATI	1	0	0	0	0	0.0	0.0	0/0	0	0	0	
10/29	at Detroit	1	0	1	0	1	0.0	0.0	0/0	1	0	0	
11/12	at Indianapolis	1	0	0	0	0	0.0	0.0	0/0	0	0	0	
11/16	TENNESSEE	1	0	1	1	2	1.0	4.0	0/0	0	0	0	
11/26	GREEN BAY	1	0	1	0	1	1.0	5.0	0/0	0	0	0	
12/4	at Cincinnati	1	0	0	0	0	0.0	0.0	0/0	0	0	0	
12/10	BALTIMORE	1	0	1	0	1	0.0	0.0	0/0	0	0	0	
12/17	NEW ENGLAND	1	0	1	0	1	0.0	0.0	0/0	0	0	0	
12/25	at Houston	1	0	0	0	0	0.0	0.0	0/0	0	0	0	
12/31	CLEVELAND	1	0	1	0	1	0.0	0.0	0/0	0	0	0	
SEASON		16	0	9	3	12	2.0	9.0	0/0	1	0	0	
NFL TOTA	LS	32	4	15	5	20	2.0	9.0	0/0	2	0	0	
POSTSEA	SON												
1/14	JACKSONVILLE	1	0	0	1	1	0.0	0.0	0/0	0	0	0	
POSTSEA	SON TOTALS	1	0	0	1	1	0.0	0.0	0/0	0	0	0	
CAREER	TOTALS	4	2	2	3	5	0.0	0.0	0/0	0	0	1	

#### **90 T.J. WATT**

Had 7.0 sacks in 2017, second-most by a rookie in Steelers history, the most sacks among all NFL rookie linebackers, and tied for the second-most among all NFL rookies...was the only NFL linebacker to finish the regular season with at least 50 tackles (52), 5.0 sacks (7.0), five passes defensed (8) and one interception (1).

- 9/10 at Cleveland: Recorded 6 tackles (5 solo), 2.0 sacks (11 yards), two quarterback hits and an interception in his NFL debut....became the third player in NFL history and first on Kickoff Weekend to record 2.0 sacks and an interception in an NFL debut, joining Charles Glaze (Oct. 4, 1987) and Tommy Haynes (Oct. 4, 1987)...is the first Steeler with at least 2.0 sacks in their NFL debut since sacks became an official statistic in 1982 (previous mark, 1.5, Kenny Davidson, Sept. 9, 1990 at Cleveland)...is the first Steeler with at least 2.0 sacks and an interception in the same game since 2010 (LaMarr Woodley, Dec. 12 vs. Cincinnati)...brought down Cleveland QB DeShone Kizer for losses of eight and three yards in the third quarter...picked off Cleveland QB DeShone Kizer in the third quarter and returned the ball 17 yards.
- 9/17 vs. Minnesota: Left the game with a groin injury and did not return.
- 10/8 vs. Jacksonville: Tallied 6 tackles (5 solo), two tackles for losses, a quarterback hit and a sack his third of the season of Jacksonville QB Blake Bortles for a loss of three yards in the third guarter.
- **10/22 vs. Cincinnati:** Totaled 6 tackles (5 solo), three quarterback hits, 1 tackle for a loss and a sack of Cincinnati QB Andy Dalton (7-yard loss) in the fourth quarter, increasing his 2017 rookie sack total to 4.0.
- 11/16 vs. Tennessee: Credited with a field goal block on a Tennessee K Ryan Succop 48-yard attempt in the second quarter –
  the first blocked kick by the Steelers since Oct. 16, 2016 at Miami (DT Daniel McCullers).
- 11/26 vs. Green Bay: Recorded the team's fourth sack of the game, bringing down Green Bay QB Brett Hundley on the Packers' first play of
  their final offensive possession in the fourth quarter.
- 12/10 vs. Baltimore: Tallied 4 tackles (all solo) and three quarterback hits...sacked and stripped QB Joe Flacco for a loss of eight yards as the clock expired to end the game.
- 12/31 vs. Cleveland: Tied for the team lead with 8 tackles (DE Tyson Alualu), adding 4 tackles for losses...increased his 2017 rookie sack total
  to 7.0 with a one-yard takedown of Cleveland QB Deshone Kizer in the second quarter the second-most by a Steelers rookie since the
  statistic became official in 1982.

		WATT'S GAME-BY-GAME STATISTICS										
Date	Opponent	GP	GS	T	ΑT	TOT	Sacks	Yds	Int/Yds	PD	FF	FR
9/10	at Cleveland	1	1	5	1	6	2.0	11.0	1/17	1	0	0
9/17	MINNESOTA	1	1	0	2	2	0.0	0.0	0/0	1	0	0
9/24	at Chicago					ll.	NACTIVE					
10/1	at Baltimore	1	1	4	0	4	0.0	0.0	0/0	1	0	0
10/8	JACKSONVILLE	1	1	5	1	6	1.0	3.0	0/0	0	0	0
10/15	at Kansas City	1	1	1	0	1	0.0	0.0	0/0	0	0	0
10/22	CINCINNATI	1	1	5	1	6	1.0	7.0	0/0	0	0	0
10/29	at Detroit	1	1	1	1	2	0.0	0.0	0/0	1	0	0
11/12	at Indianapolis	1	1	3	0	3	0.0	0.0	0/0	0	0	0
11/16	TENNESSEE	1	1	0	1	1	0.0	0.0	0/0	1	0	0
11/26	GREEN BAY	1	1	3	1	4	1.0	6.0	0/0	1	0	0
12/4	at Cincinnati	1	1	0	1	1	0.0	0.0	0/0	0	0	0
12/10	BALTIMORE	1	1	4	0	4	1.0	8.0	0/0	0	1	0
12/17	NEW ENGLAND	1	1	2	0	2	0.0	0.0	0/0	0	0	0
12/25	at Houston	1	1	0	2	2	0.0	0.0	0/0	1	0	0
12/31	CLEVELAND	1	1	6	2	8	1.0	1.0	0/0	0	0	0
SEASON T	OTALS	15	15	39	13	52	7.0	35.0	1/17	7	1	0

Career Regular-Season Special Teams Tackles (2): 2 in '17

Additional Statistics: Has one field goal block (11/16/17 vs. Tennessee).

POSTSE	ASON											
1/14	JACKSONVILLE	1	1	1	1	2	0.0	0.0	0/0	0	0	0
POSTSE	ASON TOTALS	1	1	1	1	2	0.0	0.0	0/0	0	0	0

#### 27 J.J. WILCOX

• 9/24 at Chicago: Recorded his first interception as a Steeler and the sixth of his NFL career, picking off Chicago QB Mike Glennon in the fourth quarter. His takeaway led to a K Chris Boswell 32-yard field goal to tie the game at 17-17.

		WIILCOX'S GAME-BY-GAME STATISTICS										
Date	Opponent	GP	GS	Т	ΑT	TOT	Sacks	Yds	Int/Yds	PD	FF	FR
9/10	at Cleveland	1	0	1	1	2	0.0	0.0	0/0	0	0	0
9/17	MINNESOTA					IN	ACTIVE					
9/24	at Chicago	1	0	4	1	5	0.0	0.0	1/0	1	0	0
10/1	at Baltimore	1	1	3	0	3	0.0	0.0	0/0	0	0	0
10/8	<b>JACKSONVILLE</b>	1	0	1	1	2	0.0	0.0	0/0	0	0	0
10/15	at Kansas City	1	0	0	0	0	0.0	0.0	0/0	0	0	0
10/22	CINCINNATI	1	0	0	0	0	0.0	0.0	0/0	0	0	0
10/29	at Detroit	1	0	0	0	0	0.0	0.0	0/0	0	0	0
11/12	at Indianapolis	1	0	0	0	0	0.0	0.0	0/0	0	0	0
11/16	TENNESSEE					D	ID NOT PI	LAY				
11/26	<b>GREEN BAY</b>	1	0	0	0	0	0.0	0.0	0/0	0	0	0
12/4	at Cincinnati	1	0	0	0	0	0.0	0.0	0/0	0	0	0
12/10	BALTIMORE					IN	ACTIVE					
12/17	NEW ENGLAND					IN	ACTIVE					
12/25	at Houston					IN	ACTIVE					
12/31	CLEVELAND	1	0	0	0	0	0.0	0.0	0/0	0	0	0
SEASON	TOTALS	11	0	9	3	12	0.0	0.0	1/0	1	0	0
STEELER	S TOTALS	11	0	9	3	12	0.0	0.0	1/0	1	0	0
NFL TOTA	LS	68	38	168	60	228	0.0	0.0	6/78	16	2	
POSTSEA	SON											
1/14	JACKSONVILLE					IN	ACTIVE					
	SON TOTALS					IN	ACTIVE					
CAREER	TOTALS	3	2	9	0	9	0.0	0.0	0/0	0	0	0

#### 98 VINCE WILLIAMS

Has played in 79 consecutive regular-season games – the fifth-most consecutive games played streak among active NFL linebackers...reached a single-season career high with 8.0 sacks in 2017...posted a career-high 88 tackles in 2017.

- 9/17 vs. Minnesota: Posted his first sack of the season, bringing down Minnesota QB Case Keenum for a loss of 10 yards in the third quarter, increasing his career sack total to 3.5.
- 10/8 vs. Jacksonville: Tallied 8 tackles (6 solo), two quarterback hits and a sack his second of the season of Jacksonville QB Blake Bortles for a loss of 10 yards in the second quarter.
- 10/15 at Kansas City: Posted his first career multi-sack game, finishing with 2.0 and set a new single-season career high with 4.0 sacks in 2017 (2.0 in 2016).
- 11/12 at Indianapolis: Registered 5 tackles (4 solo) and a sack...brought down Indianapolis QB Jacoby Brissett for a loss of four yards in the fourth quarter.
- 11/26 vs. Green Bay: Tallied 4 tackles (3 solo) and a tackle for loss en route to setting a new single-season career high in tackles on his first takedown, increasing his 2017 total to 57 (53 in 2013).

- 12/4 at Cincinnati: Led all defenders with 9 total tackles (4 solo), increasing his single-season career high tackle total in 2017 to 66...brought
  down Cincinnati QB Andy Dalton for an eight-yard sack in the fourth quarter, increasing his single-season career high sack total in 2017 to 7.0.
- 12/10 vs. Baltimore: Tallied 7 tackles, all solo and one quarterback hit.
- 12/17 vs. New England: Tallied 3 tackles, all solo...recorded the first interception of his NFL career, picking off New England QB Tom Brady
  and returning it 13 yards in the third quarter.
- 12/25 at Houston: Tied for the team lead with 8 tackles (6 solo).
- 12/31 vs. Cleveland: Tallied his eighth sack of the season with a seven-yard takedown of Cleveland QB Deshone Kizer in the second quarter.
- AFC Divisional Playoff 1/14 vs. Jacksonville: Totaled 10 tackles (6 solo) to mark the second-most on the defensive unit.

		WILLIAMS' GAME-BY-GAME STATISTICS										
Date	Opponent	GP	GS	T	ΑT	TOT	Sacks	Yds	Int/Yds	PD	FF	FR
9/10	at Cleveland	1	1	4	1	5	0.0	0.0	0/0	0	0	0
9/17	MINNESOTA	1	1	4	0	4	1.0	10.0	0/0	0	0	0
9/24	at Chicago	1	1	5	2	7	0.0	0.0	0/0	0	0	0
10/1	at Baltimore	1	1	3	0	3	0.0	0.0	0/0	0	0	0
10/8	JACKSONVILLE	1	1	6	2	8	1.0	10.0	0/0	0	0	0
10/15	at Kansas City	1	1	4	0	4	2.0	15.0	0/0	0	0	0
10/22	CINCINNATI	1	1	2	0	2	0.0	0.0	0/0	0	0	0
10/29	at Detroit	1	1	4	4	8	0.0	0.0	0/0	0	0	0
11/12	at Indianapolis	1	1	4	1	5	1.0	4.0	0/0	0	0	0
11/16	TENNESSEE	1	1	6	1	7	1.0	9.0	0/0	0	0	0
11/26	GREEN BAY	1	1	3	1	4	0.0	0.0	0/0	0	0	0
12/4	at Cincinnati	1	1	4	5	9	1.0	8.0	0/0	0	0	0
12/10	BALTIMORE	1	1	7	0	7	0.0	0.0	0/0	0	0	0
12/17	NEW ENGLAND	1	1	3	0	3	0.0	0.0	1/13	1	0	0
12/25	at Houston	1	1	6	2	8	0.0	0.0	0/0	0	0	0
12/31	CLEVELAND	1	1	3	1	4	1.0	7.0	0/0	0	0	0
SEASON T	OTALS	16	16	68	20	88	8.0	63.0	1/13	1	0	0
NFL TOTA	LS	79	33	183	61	244	10.5	69.0	1/13	2	0	3

Career Regular-Season Special Teams Tackles (34): 15 in '14, 11 in '15, 7 in '16 and 1 in '17.

Additional Statistics: Recovered his first career fumble on special teams 11/8/15 vs. Oakland.

POSTSEASON												
1/14	JACKSONVILLE	1	1	6	4	10	0.0	0.0	0/0	0	0	0
POSTSE/	ASON TOTALS	1	1	6	4	10	0.0	0.0	0/0	0	0	0
CAREER	TOTALS	7	1	8	5	13	0.0	0.0	0/0	0	0	0

Career Postseason Special Teams Tackles (6): 2 in '15 and 4 in '16.

#### 21 Joe Haden - CB

HEIGHT – 5-11
WEIGHT – 195
COLLEGE – Florida
BORN – April 14, 1989
BIRTHPLACE – Fort Washington, Md.
HOW ACQUIRED – FA – '17
NFL EXPERIENCE – 8th year

#### **CAREER HIGHLIGHTS**

- Two-time Pro Bowl selection and served as a Pro Bowl captain in 2014.
- According to press box totals, his 101 passes defensed rank second since he entered the NFL in 2010.
- Named second-team Associated Press All-Pro in 2013
- Named the inaugural recipient of the Browns NFL Sportsmanship Award in 2014.
- Browns' 2016 recipient of the Ed Block Courage Award

**PRO (90-81):** Signed with the Steelers on August 31, 2017...released by the Browns on August 30, 2017...placed on Browns' Reserved/Injured list on December 14, 2015...re-signed a five-year extension with the Browns on May 13, 2014...NFL suspension was lifted on October 8, 2012...placed on the Browns' Reserve/Suspended by Commissioner List on September 10, 2012...originally drafted by the Cleveland Browns in the first-round (7th overall) of the 2010 NFL Draft.

**2016 (13-13) (CLE):** Received the Ed Block Courage Award in December, given annually to a member of each of the 32 NFL teams who exemplifies the qualities of courage, compassion, commitment and community...started all 13 games in which he appeared...totaled 48 tackles, three interceptions and 11 passes defensed on the season...intercepted QB Joe Flacco twice...added four passes defensed vs. Baltimore (9/18)...racked up a season-high seven tackles vs. New England (10/9)...intercepted Flacco for a third time on the season at Baltimore (11/10)...he was the only player to record three interceptions from the same quarterback in 2016.

**2015 (5-5) (CLE):** Started all five games in which he appeared...registered 22 tackles, two passes defensed and one fumble recovery...in January, was named a Special Olympics Global Ambassador, becoming the first professional football player to ever hold that distinction...placed on Reserved/Injured list on December 14, 2015 due to a concussion...during a 28-14 victory in the Browns' home opener, totaled six tackles, one pass defensed and one fumble recovery vs. Tennessee (9/20).

**2014** (15-15) (CLE): Named to his second career Pro Bowl and served as team captain...along with Tashaun Gipson and Donte Whitner, marked the first time in team history that the club had three defensive backs selected to the Pro Bowl the same year...led the team and finished second in the NFL with 20 passes defensed...added a career-high 73 tackles, three interceptions, two fumble recoveries and one forced fumble on the season...along with Buster Skrine (18), made the Browns the only NFL team with multiple players accruing 18+ passes defensed...named the inaugural recipient of the Browns NFL Sportsmanship Award...helped the Browns finish first in the NFL in opponent passer rating (74.1) and passes defensed (99)...in a 24-3 primetime win, amassed three tackles, two passes defensed and one fumble recovery, helping the Browns defense limit the Bengals to 79 net passing yards, second fewest by an NFL team in 2014, at Cincinnati (11/6)...posted a career-high 13 tackles and intercepted QB Ryan Mallett in end zone vs. Houston (11/16)...during a 26-24 win, registered five solo tackles and picked off QB Matt Ryan in the end zone, his second interception in as many games, at Atlanta (11/23)...recorded one solo tackle, one interception, two passes defensed and one blocked field goal, becoming the first NFL player to record an interception and blocked field goal in game since Michael Griffin in 2012 at Buffalo (11/3).

2013 (15-15) (CLE): Earned his first Pro Bowl selection...named an AP second-team All-Pro honoree...named to the All-AFC team by the Pro Football Writers of America (PFWA)...started 15 games and registered 60 tackles, four interceptions, one interception returned for a touchdown and 20 passes defensed...ranked second on team in interceptions and passes defensed...recorded four interceptions from Weeks 9-17, tied for the most in the NFL during that stretch...According to STATS LLC, he and Buster Skrine made the Browns one of only two teams (Ravens) with two players posting 19+ passes defensed...limited Pro Bowl WR Calvin Johnson to three receptions for 25 yards vs. Detroit (10/13)...recorded two passes defensed and held WR Dwayne Bowe to one reception, marking only the 10<sup>th</sup> game in the wide receiver's first 96 career games with one or fewer at Kansas City (10/27)...posted his first career multiple-interception game (two) and first interception returned for a touchdown (29 yards) at Cincinnati (11/17).

**2012 (11-11) (CLE):** Started all 11 games in which he appeared...registered 51 tackles, 11 passes defensed, three interceptions and one forced fumble...interception total tied for first on the team...suspended for games 2-5 by the NFL for violating the league's policy on performance enhancing substances...intercepted a Michael Vick pass and returned it 50 yards during the season opener vs. Philadelphia 9/9...intercepted an Andy Dalton pass, returning it 14 yards, and added three passes defensed at Cincinnati (10/14)...recorded a season-high eight tackles at San Diego (10/28)...recorded one interception and forced one fumble vs. Pittsburgh (11/25).

**2011 (15-15) (CLE):** Started 15 games in which he appeared...helped the Browns finish second in the NFL in pass defense, Cleveland's highest finish in that category since 1962...led team with 19 passes defensed, a figure that ranked sixth in the NFL and fourth in the AFC...posted 65 tackles, one sack, a fumble recovery and a forced fumble...named to USA Today's All-Joe Team for unheralded prime performers in 2011...tallied three tackles, a sack and a career-high five pass defenses vs. Cincinnati (9/11)...registered a season-high eight tackles and forced a fumble at Pittsburgh (12/8)...recorded the first fumble recovery of his career and tacked on four tackles vs. Pittsburgh (1/1).

2010 (16-7) (CLE): Played in all 16 games with seven starts...collected 56 tackles, six interceptions for 101 yards, a team-best 18 pass breakups, a sack and a forced fumble on defense...on special teams, added eight tackles and four kickoff returns for a 24.0-yard average...key member of a punt coverage unit that allowed an average of 7.1 yards per return, a figure that was fifth-best in the NFL, while they also downed 29 punts inside the 20...named to the Sporting News All-Rookie team, the PFW/PFWA All-Rookie defense team and the USA Today's All-Joe

Team for unheralded prime performers in 2010...one of five finalists for the Pepsi Rookie of the Year award...interception total led the team, tied for fifth in the NFL and was the second-highest figure among NFL rookies (New England's Devin McCourty, seven)...had an interception in four straight weeks (9-12), the first Brown to do so since Ernie Kellerman in 1968...his six interceptions were the most by a Browns rookie since Anthony Henry had 10 in 2001...his interception total tied with Ken Gorgal and Bert Rechichar for the fourth-highest figure by a Browns rookie...named NFL Defensive Rookie of the Month for November after registering 15 tackles, seven passes defensed and three interceptions...made his NFL debut and registered two tackles and one pass breakup at Tampa Bay (9/12)...recorded four tackles, one pass defensed and two special teams tackles vs. Cincinnati (10/3)...recorded his first career interception and returned it for 62 yards at Pittsburgh (10/17)...posted five tackles, an interception and a season-high four passes defensed as the Browns held the Dolphins to 167 net passing yards at Miami (12/5)...registered five tackles and an interception...came up with the first sack of his career as well as a forced fumble vs. Baltimore (12/26).

**COLLEGE:** Started all 40 career games at the University of Florida (2007-09) before entering the NFL prior to his senior season...recorded 218 tackles, 3.5 sacks and eight interceptions for 166 yards...added 34 passes defensed, three forced fumbles, two fumble recoveries and one blocked field goal...in his final season, was a unanimous first-team All-American, first-team All-Southeastern Conference selection and a finalist for the Jim Thorpe Award, presented annually to the top defensive back in college football...tied for third on the team with 68 tackles, while adding three sacks, two forced fumbles, four interceptions and five special teams tackles in 2009...helped the Gators own the fourth-best pass defense in the nation (152.8 yards per game)...earned second-team All-SEC honors in 2008, after ranking second on the team with a career-high 87 tackles, one half sack, one forced fumble, one fumble recovery, one blocked kick and three interceptions...returned an interception 88 yards to tie for the fourth-longest interception return in team history...after two position changes (from QB to WR to DB) prior to playing in his first collegiate contest, he became the first true freshman in Florida history to start at cornerback in his first career game...earned Freshman All-America first-team and SEC All-Freshman team honors after recording 63 tackles, one fumble recovery and one interception...sociology major.

PERSONAL: Born Joseph Walter Haden III...native of Fort Washington, Md...son of Joe and Zakiya Haden...the oldest of five brothers, whose names all begin with the letter J (Josh, Jordan, Jacob and Jonathon)...was the first college football player in his family, as two of his younger brothers (Josh and Jordan) played collegiately at the University of Toledo...younger brother, Jacob, is a Special Olympics athlete...attended Friendly High School in Md...a four-year starter at quarterback who set a Maryland public school record with 7,371 career passing yards, while tying the career mark for touchdown passes with 80...passed for 2,783 yards with 38 touchdowns, while rushing for 899...active in the Cleveland community and founded the "Haden Nation" ticket program, which provided tickets, apparel and food for the Children's Hunger Alliance and Fatima Family Center...promptly made a charitable donation to the Greater Cleveland Food Bank, helping provide 40,000 meals for families in Northeast Ohio area after signing his contract extension with the Browns through the 2019 season...founder of the Joe Haden Elite Football Experience sports camp benefitting boys grades 3-8...has a foundation in memory of his grandmother called Aunt Berta which benefits kids in need...hosted a celebrity softball tournament in 2014 and 2015 with proceeds benefiting Special Olympics, local youth sports and educational programs...interacts with fans through his social media account, where he has provided meals at restaurants, sponsored youth leagues and attended the Independence High School prom in 2012...has more than 1,200 pairs of shoes in his collection, lists his favorite pair as Nike Air Mag, which was the shoe Marty McFly wore during the movie Back to the Future II...opened a sneaker store, The Restock Cleveland, in November 2014...married his wife Sarah in 2013...the couple welcomed their first son, Joe, in September of 2016.

		HADEN'S 2016 GAME-BY-GAME STATISTICS												
Date	Opponent	GP	GS	T	ΑT	TOT	Sacks	Yds	Int/Yds	PD	FF	FR		
9/11	at Philadelphia	1	1	3	0	3	0.0	0.0	0/0	1	0	0		
9/18	BALTIMORE	1	1	3	1	4	0.0	0.0	2/9	4	0	0		
10/16	at Miami			INACTIVE  1 4 1 5 0.0 0.0 0/0 0 0 0 1 5 2 7 0.0 0.0 0/0 0 0 0 INACTIVE										
10/2	at Washington	1	1	4	1	5	0.0	0.0	0/0	0	0	0		
10/9	NEW ENGLAND	1	1	5	2	7	0.0	0.0	0/0	0	0	0		
10/16	at Tennessee					ll.	NACTIVE							
10/23	at Cincinnati					ll.	NACTIVE							
10/30	N.Y. JETS	1	1	2	0	2	0.0	0.0	0/0	2	0	0		
11/6	DALLAS	1	1	2	0	2	0.0	0.0	0/0	0	0	0		
11/10	at Baltimore	1	1	1	0	1	0.0	0.0	1/0	2	0	0		
11/20	PITTSBURGH	1	1	3	2	5	0.0	0.0	0/0	0	0	0		
11/27	N.Y. GIANTS	1	1	2	0	2	0.0	0.0	0/0	1	0	0		
12/11	CINCINNATI	1	1	4	2	6	0.0	0.0	0/0	0	0	0		
12/18	at Buffalo	1	1	1	0	1	0.0	0.0	0/0	0	0	0		
12/24	SAN DIEGO	1	1	3	2	5	0.0	0.0	0/0	0	0	0		
1/1	at Pittsburgh	1	1	4	1	5	0.0	0.0	0/0	1	0	0		
SEASON T	OTALS	13	13	37	11	48	0.0	0.0	3/9	11	0	0		

				нап	EN'S 20	15 GAI	MF-RY-G	VME 2	TATISTICS	2		
Date	Opponent	GP	GS	T	AT	TOT	Sacks	Yds	Int/Yds	PD	FF	FR
9/13	at N.Y. Jets	1	1	4	2	6	0.0	0.0	0/0	. 0	0	0
9/20	TENNESSEE	1	1	4	2	6	0.0	0.0	0/0	1	Ö	1
9/27	OAKLAND	1	1	4	0	4	0.0	0.0	0/0	0	0	0
10/4	at San Diego					IN	IACTIVE					
10/11	at Baltimore	1	1	3	0	3	0.0	0.0	0/0	1	0	0
10/18	DENVER					IN	IACTIVE					
10/25	at St. Louis					IN	IACTIVE					
11/1	ARIZONA	1	1	3	0	3	0.0	0.0	0/0	0	0	0
11/5	at Cincinnati						IACTIVE					
11/15	at Pittsburgh					IN	IACTIVE					
11/30	BALTIMORE						IACTIVE					
12/6	CINCINNATI						IACTIVE					
12/13	SAN FRANCISCO	)					IACTIVE					
12/14 - Sea							/INJURED					
SEASON 1	TOTALS	5	5	18	4	22	0.0	0.0	0/0	2	0	1
				HAD	EN'S 20	14 GAI	ME-BY-G	AME S	TATISTICS	S		
Date	Opponent	GP	GS	T	ΑT	TOT	Sacks	Yds	Int/Yds	PD	FF	FR
9/7	at Pittsburgh	1	1	1	0	1	0.0	0.0	0/0	0	0	0
9/14	NEW ORLEANS	1	1	6	4	10	0.0	0.0	0/0	1	0	0
9/21	BALTIMORE	1	1	5	1	6	0.0	0.0	0/0	0	0	0
10/5	at Tennessee	1	1	2	2	4	0.0	0.0	0/0	0	0	0
10/12	PITTSBURGH	1	1	3	1	4	0.0	0.0	0/0	2	0	0
10/19	at Jacksonville	1	1	4	0	4	0.0	0.0	0/0	0	0	0
10/26	OAKLAND	1	1	8	1	9	0.0	0.0	0/0	2	0	1
11/2	TAMPA BAY	1	1	2	1	3	0.0	0.0	0/0	3	0	0
11/6	at Cincinnati	1	1	2	1	3	0.0	0.0	0/0	2	0	1
11/16	HOUSTON	1	1	10	3	13	0.0	0.0	1/0	1	0	0
11/23	at Atlanta	1	1	5	0	5	0.0	0.0	1/0	1	0	0
11/30	at Buffalo	1	1	1	0	1	0.0	0.0	1/0	2	0	0
12/7	INDIANAPOLIS	1	1	4	0	4	0.0	0.0	0/0	2	1	0
12/14	CINCINNATI	1	1	2	0	2	0.0	0.0	0/0	1	0	0
12/21	at Carolina	4	4	2	4		IACTIVE	0.0	0.10	2	^	^
12/28 SEASON 1	at Baltimore	1 <b>15</b>	1 <b>15</b>	3 <b>58</b>	1 <b>15</b>	4 <b>73</b>	0.0 <b>0.0</b>	0.0 <b>0.0</b>	0/0 <b>3/0</b>	3 <b>20</b>	0 <b>1</b>	0 <b>2</b>
SEASON	IUIALS	15	10	30	10	13	0.0	0.0	3/0	20	1	2
							_	_	TATISTICS			
Date	Opponent	GP	GS	Ţ	ΑT	TOT	Sacks	Yds	Int/Yds	PD	FF	FR
9/8	MIAMI at Daltimara	1 1	1	1	0	1	0.0	0.0	0/0	1	0	0
9/15 9/22	at Baltimore	1	1 1	3 6	0 1	3	0.0	0.0	0/0	1 1	0	0 0
9/22	at Minnesota CINCINNATI	1	1	4	0	8 4	0.0 0.0	0.0 0.0	0/0 0/0	2	0	0
10/3	BUFFALO	1	1	3	1	4	0.0	0.0	0/0	1	0	0
10/3	DETRIOT	1	1	3	0	3	0.0	0.0	0/0	1	0	0
10/13	at Green Bay	1	1	3	0	3	0.0	0.0	0/0	0	0	0
10/27	at Kansas City	1	1	3	0	3	0.0	0.0	0/0	2	0	0
11/3	BALTIMORE	1	1	3	3	6	0.0	0.0	1/0	2	0	0
11/17	at Cincinnati	1	1	0	2	2	0.0	0.0	2/44	2	0	0
11/24	PITTSBURGH	1	i	3	0	3	0.0	0.0	0/0	3	0	0
12/1	JACKSONVILLE	1	1	3	0	3	0.0	0.0	1/13	1	0	Ő
12/8	at New England	1	1	3	1	4	0.0	0.0	0/0	Ö	ő	ő
12/15	CHICAGO	1	1	4	1	5	0.0	0.0	0/0	1	0	0
12/22	at N.Y. JETS	1	1	1	1	2	0.0	0.0	0/0	2	Ö	Ō
12/29	at Pittsburgh					IN	IACTIVE					
SEASON 7	TOTALS "	15	15	43	11	54	0.0	0.0	4/57	20	0	0

	HADEN'S 2012 GAME-BY-GAME STATISTICS												
Date	Opponent	GP	GS	Т	ΑT		Sacks	Yds	Int/Yds	PD	FF	FR	
9/9	PHILADELPHIA	1	1	5	1	6	0.0	0.0	1/50	2	0	0	
9/16 9/23	at Cincinnati BUFFALO						SUSPENI SUSPENI						
9/27	at Baltimore						SUSPENI						
10/7	at N.Y. Giants						SUSPENI						
10/14	CINCINNATI	1	1	6	1	7	0.0	0.0	1/14	3	0	0	
10/21	at Indianapolis	1	1	2	0	2	0.0	0.0	0/0	0	0	0	
10/28 11/4	SAN DIEGO BALTIMORE	1 1	1 1	5 3	3 1	8 4	0.0 0.0	0.0 0.0	0/0 0/0	0 1	0 0	0 0	
11/4	at Dallas	1	1	2	1	3	0.0	0.0	1/0	2	1	0	
11/25	PITTSBURGH		•	_	•		ACTIVE	0.0	., •	_	•	·	
12/2	at Oakland	1	1	4	0	4	0.0	0.0	0/0	1	0	0	
12/9	KANSAS CITY	1	1	3	1	4	0.0	0.0	0/0	0	0	0	
12/16 12/23	WASHINGTON at Danver	1 1	1 1	3 3	0 1	3 4	0.0 0.0	0.0 0.0	0/0 0/0	2	0 0	0	
12/23	at Denver at Pittsburgh	1	1	3 4	2	6	0.0	0.0	0/0	0	0	0	
	N TOTALS	11	11	40	11	51	0.0	0.0	3/64	11	1	ŏ	
							.= D\/ A		=:0=:0				
Date	Opponent	GP	GS	HAD!	EN'S 20 AT	-	/IE-BY-G Sacks	AME S	ATISTICS	PD	FF	FR	
9/11	CINCINNATI	1	1	1	2	3	1.0	0.0	0/0	5	0	0	
9/18	at Indianapolis	1	1	5	0	5	0.0	0.0	0/0	Ö	Ö	Ö	
9/25	MIAMI	1	1	4	0	4	0.0	0.0	0/0	1	0	0	
10/2	TENNESSEE	1	1	1	0	1	0.0	0.0	0/0	2	0	0	
10/16 10/23	at Oakland SEATTLE	1	1	4	1	IN. 5	ACTIVE 0.0	0.0	0/0	1	0	0	
10/23	at San Francisco	1	1	5	1	6	0.0	0.0	0/0	1	0	0	
11/6	at Houston	1	1	7	0	7	0.0	0.0	0/0	0	Ö	Ö	
11/13	ST. LOUIS	1	1	4	0	4	0.0	0.0	0/0	3	0	0	
11/20	JACKSONVILLE	1	1	4	0	4	0.0	0.0	0/0	3	0	0	
11/27 12/4	at Cincinnati BALTIMORE	1 1	1 1	4 3	1 0	5 3	0.0 0.0	0.0 0.0	0/0 0/0	0 1	0 0	0	
12/4	at Pittsburgh	1	1	5	3	8	0.0	0.0	0/0	0	1	0	
12/18	at Arizona	1	1	2	2	4	0.0	0.0	0/0	0	0	Ő	
12/24	at Baltimore	1	1	1	1	2	0.0	0.0	0/0	2	0	0	
1/1	PITTSBURGH	1	1	3	1	4	0.0	0.0	0/0	0	0	1	
SEASO	N TOTALS	15	15	53	12	65	1.0	0.0	0/0	19	1	1	
				HAD	EN'S 20	10 GAN	ME-BY-G	AME ST	TATISTICS	3			
Date	Opponent	GP	GS	T	ΑT		Sacks	Yds	Int/Yds	PD	FF	FR	
9/12 9/19	at Tampa Bay KANSAS CITY	1 1	1 0	2 1	0 1	2 2	0.0 0.0	0.0 0.0	0/0 0/0	1 0	0 0	0	
9/26	at Baltimore	1	0	1	1	2	0.0	0.0	0/0	1	0	0	
10/3	CINCINNATI	1	Ö	4	0	4	0.0	0.0	0/0	1	Ö	Ő	
10/10	ATLANTA	1	0	1	0	1	0.0	0.0	0/0	0	0	0	
10/17	at Pittsburgh	1	0	2	0	2	0.0	0.0	1/62	1	0	0	
10/24	at New Orleans	1	0	5	1	6	0.0	0.0	0/0	0	0	0	
11/7 11/14	NEW ENGLAND N.Y. JETS	1 1	0 0	1 6	1 0	2 6	0.0 0.0	0.0 0.0	0/0 1/0	1 2	0 0	0	
11/21	at Jacksonville	1	0	3	0	3	0.0	0.0	1/27	3	0	0	
11/28	CAROLINA	1	1	2	1	3	0.0	0.0	1/12	1	0	0	
12/5	at Miami	1	1	4	1	5	0.0	0.0	1/0	4	0	0	
12/12	at Buffalo	1	1	0	0	0	0.0	0.0	0/0	1	0	0	
12/19 12/26	at Cincinnati BALTIMORE	1 1	1 1	6 5	1 0	7 5	0.0 1.0	0.0 5.0	0/0 1/0	0 1	0 1	0 0	
1/2	PITTSBURGH	1	1	6	0	6	0.0	0.0	0/0	1	Ó	0	
	N TOTALS	16	7	49	7	56	1.0	5.0	6/101	18	1	Ö	

		HADEN'S CAREER TOTALS										
Year	Team	GP	GS	T	ΑT	TOT	Sacks	Yds	Int/Yds	PD	FF	FR
2010	Cleveland	16	7	49	7	56	1.0	5.0	6/101	18	1	0
2011	Cleveland	15	15	53	12	65	1.0	0.0	0/0	19	1	1
2012	Cleveland	11	11	40	11	51	0.0	0.0	3/64	11	1	0
2013	Cleveland	15	15	43	11	54	0.0	0.0	4/57	20	0	0
2014	Cleveland	15	15	58	15	73	0.0	0.0	3/0	20	1	2
2015	Cleveland	5	5	18	4	22	0.0	0.0	0/0	2	0	1
2016	Cleveland	13	13	37	11	48	0.0	0.0	3/9	11	0	0
NFL TO	TALS	90	81	298	71	369	2.0	0.0	19/231	101	4	4

Additional Statistics: Returned four kicks for 96 yards (24.0 average) in 2010; returned two punts for 18 yards (9.0 average) in 2016; blocked FG at Buffalo, 11/30/14; special-teams tackles – 8 in 2010.

Regular-Season Single-Game Highs:
Total Tackles: 13, vs. Houston, 11/16/14; Solo Tackles: 10, vs. Houston, 11/16/14; Sacks: 1.0, two times, last vs. Cincinnati, 9/11/11; Sack Yards: 5.0, vs. Baltimore, 12/26/10; Interceptions: 2, two times, last vs. Baltimore, 9/18/16; Interception Yards: 62, at Pittsburgh, 10/17/10; TDs: 1, at Cincinnati, 11/17/13 (Andy Dalton, 79 yards). Passes Defensed: 5, vs. Cincinnati, 9/11/11; Forced Fumbles: 1, four times, last vs. Indianapolis, 12/7/14; Fumble Recoveries: 1, four times, last vs. Tennessee 9/20/15.

#### 89 Vance McDonald - TE

HEIGHT – 6-4
WEIGHT – 267
COLLEGE – Rice
BORN – June 13, 1990
BIRTHPLACE – Winnie, Texas
HOW ACQUIRED – TR – '17 (SF)
NFL EXPERIENCE – 5th year

**PRO (48-30/3-1):** Acquired by the Steelers via trade with the 49ers (Steelers acquired McDonald and a 2018 fifth-round draft selection in exchange for a 2018 fourth-round draft choice) on August 29, 2017...placed on the 49ers' Reserve/Injured List due to a shoulder injury on December 12, 2016...re-signed a five-year extension with the 49ers on December 9, 2016... placed on the 49ers' Reserve/Injured List due to a back injury on December 9, 2014...originally drafted by the San Francisco 49ers in the second round (55th overall) of the 2013 NFL Draft.

2016 (11-11) (SF): Started all 11 games in which he appeared...registered 24 receptions for 391 yards and four touchdowns, both career-highs...scored on a career-long 75-yard touchdown reception at Carolina (9/18), marking the second-longest touchdown reception by a TE in 49ers' franchise history...notched three receptions for 84 yards and one touchdown, a 65-yard touchdown reception from QB Colin Kaepernick, vs. New Orleans (11/6)...became only the fourth TE since the merger in 1970, and the first since 1997, to register two touchdown receptions of 65 yards-or-more in the same season...recorded three receptions for 46 yards and one touchdown vs. New England (9/20), to give him a single-season career-high four touchdown receptions on the year...suffered a season-ending shoulder injury and was placed on the 49ers' Reserve/Injured List on December 12.

2015 (14-11) (SF): Played in 14 games with 11 starts...totaled 30 receptions for 326 yards and three touchdowns...recorded four receptions for 65 yards and the first touchdown of his NFL career on a 19-yard pass at Seattle (11/22)...registered six receptions for 71 yards and one touchdown vs. Arizona (11/29).

2014 (8-4) (SF): Saw action in eight games with four starts...hauled in two receptions for 30 yards.

**2013 (15-4/3-1) (SF):** Saw action in 15 games with four starts...tallied eight receptions for 119 yards...recorded one reception for 25 yards in his NFL debut vs. Green Bay (9/8)...notched his first postseason catch on a 13-yard reception in the NFC Conference Championship at Seattle (1/19).

**COLLEGE:** Played in 42 games with 28 starts for the Owls, where he finished his career ranked sixth in school history with 119 receptions, seventh with 1,504 receiving yards and fifth with 15 touchdowns...as a senior, was a consensus First-Team All-Conference USA selection, while serving as a team captain...started all 10 games he appeared in, recording 36 receptions for 458 yards and two touchdowns...in 2011, earned First-Team All-Conference USA honors...played in 12 games with 11 starts and led the team with 43 receptions yards and five touchdowns...as a sophomore, earned the George R. Brown Award, given to the Owls top receiver...played in 10 games with six starts and tallied 28 receptions for 396 yards and eight touchdowns...joined the Rice football team as a walk-on in 2009 and earned Conference USA All-Freshman honors...played in 10 games with one start and notched 12 receptions for 118 yards...graduated with a bachelor's degree in kinesiology.

**PERSONAL:** Attended East Chambers (Winnie, Texas) High School...earned All-District 24-2A and All-Region III honors as a senior...also lettered in basketball, where he earned first-team all-district honors as a senior...member of the National Honor Society, where he served as treasurer...two-time 49ers Community Service Family Award recipient (2015 and 2016)...along with fellow 49ers TE Garrett Celek and DT Tank Carradine, visited Haiti in conjunction with Convoy of Hope, working together to teach healthy eating habits and sustainable agriculture techniques to local families...in partnership with his local church, he and his wife helped build a church and develop a trade school for young men to learn different skills such as carpentry and welding in Nicaragua...married his high school sweetheart, Kendi Davis...the couple welcomed their first son, Coman Kayle, in July of 2016.

		MCDONALD'S 2016 GAME-BY-GAME STATISTICS										
Date	Opponent	GP	GS	Rec	Yds	Avg	Lg	TD				
9/12	L.A. RAMS	1	1	2	14	7.0	8t	1				
9/18	at Carolina	1	1	1	75	75.0	75t	1				
9/25	at Seattle	1	1	2	4	2.0	2	0				
10/2	DALLAS			IN	ACTIVE							
10/6	ARIZONA			IN	ACTIVE							
10/16	at Buffalo	1	1	2	25	12.5	19	0				
10/23	TAMPA BAY	1	1	1	24	24.0	24	0				
11/6	NEW ORLEANS	1	1	3	84	28.0	65t	1				
11/13	at Arizona	1	1	4	50	12.5	32	0				
11/20	NEW ENGLAND	1	1	3	46	15.3	24	1				
11/27	at Miami	1	1	4	60	15.0	35	0				
12/4	at Chicago	1	1	2	9	4.5	5	0				
12/11	N.Y. JETS	1	1	0	0	0.0	0	0				
12/12 - Seas	on	RESERVE/INJURED LIST										
SEASON TO	TALS	11	11	24	391	16.3	75t	4				

		MCD	ONALD	'S 2015	GAME-	BY-GAM	E STATI	STICS
Date	Opponent	GP	GS	Rec	Yds	Avg	Lg	TD
9/14	MINNESOTA	1	1	1	5	5.0	5	0
9/20	at Pittsburgh	1	1	0	0	0.0	0	0
9/27	at Arizona			IN	ACTIVE			
10/4	GREEN BAY	1	0	1	7	7.0	7	0
10/11	at N.Y. Giants	1	1	2	9	4.5	6	0
10/18	BALITMORE	1	0	1	10	10.0	10	0
10/22	SEATTLE	1	0	1	1	1.0	1	0
11/1	at St. Louis	1	1	1	13	13.0	13	Ō
11/8	ATLANTA	1	1	2	19	9.5	13	0
11/22	at Seattle	1	1	4	65	16.3	36	1
11/29	ARIZONA	1	1	6	71	11.8	20	1
12/6	at Chicago	1	i 1	2	18	9.0	12	Ö
12/13	at Cleveland			_	ACTIVE	0.0		ŭ
12/20	CINCINNATI	1	1	1	10	10.0	10	0
12/27	at Detroit	1	1	5	61	12.2	26	1
1/3	ST. LOUIS	i	i	3	37	12.3	24	Ö
	I TOTALS	14	11	30	326	10.9	36	3
OLAGOI	ITOTALO	17	•••	30	320	10.5	30	J
		MCD	ONALD	S 2014	GAME-E	BY-GAM	E STATI	STICS
Date	Opponent	GP	GS	Rec	Yds	Avg	Lg	TD
9/7	at Dallas	1	0	0	0	0.0	Ō	0
9/14	CHICAGO	1	1	1	9	9.0	9	0
9/21	at Arizona			IN	ACTIVE			
9/28	PHILADELPHIA			IN	ACTIVE			
10/5	KANSAS CITY	1	1	0	0	0.0	0	0
10/13	at St. Louis	1	1	1	21	21.0	21	0
10/19	at Denver	1	0	0	0	0.0	0	0
11/2	ST. LOUIS	1	0	0	0	0.0	0	0
11/9	at New Orleans	1	0	0	0	0.0	0	0
11/16	at N.Y. Giants	1	1	0	0	0.0	0	0
11/23	WASHINGTON			IN	ACTIVE			
11/23 11/27	WASHINGTON SEATTLE				ACTIVE ACTIVE			
				IN				
11/27	SEATTLE at Oakland		RE	IN	ACTIVE ACTIVE	LIST		
11/27 12/7 12/9 - Se	SEATTLE at Oakland	8	RE 4	IN.	ACTIVE ACTIVE	LIST 15.0	21	0
11/27 12/7 12/9 - Se	SEATTLE at Oakland ason		4	IN/ IN/ SERVE/I 2	ACTIVE ACTIVE NJURED 30	15.0		
11/27 12/7 12/9 - Se SEASON	SEATTLE at Oakland ason I TOTALS	MCD	4 ONALD	IN/ IN/ SERVE/I 2	ACTIVE ACTIVE NJURED 30	15.0 BY-GAM	E STATI	STICS
11/27 12/7 12/9 - Se SEASON	SEATTLE at Oakland ason I TOTALS Opponent	MCD GP	4 ONALD GS	IN/ IN/ SERVE/I 2 'S 2013 Rec	ACTIVE ACTIVE NJURED 30 GAME-F Yds	15.0 BY-GAM Avg	E STATI Lg	STICS
11/27 12/7 12/9 - Se SEASON Date 9/8	SEATTLE at Oakland ason I TOTALS Opponent GREEN BAY	MCD GP	4 ONALD GS 0	IN/ IN/ SERVE/I 2 'S 2013 Rec 1	ACTIVE ACTIVE NJURED 30 GAME-F Yds 25	15.0 BY-GAM Avg 25.0	E STATI Lg 25	STICS TD 0
11/27 12/7 12/9 - Se SEASON Date 9/8 9/15	SEATTLE at Oakland ason I TOTALS Opponent GREEN BAY at Seattle	MCD GP 1	4 ONALD GS 0 0	INA INA SERVE/I 2 S 2013 Rec 1 1	ACTIVE ACTIVE NJURED 30 GAME-F Yds 25 19	15.0 BY-GAM Avg 25.0 19.0	<b>E STATI Lg</b> 25 19	STICS TD 0 0
11/27 12/7 12/9 - Se SEASON Date 9/8 9/15 9/22	SEATTLE at Oakland ason I TOTALS Opponent GREEN BAY at Seattle INDIANAPOLIS	MCD GP 1 1	4 ONALD GS 0 0 1	INA INA SERVE/I 2 S 2013 Rec 1 1 1	ACTIVE ACTIVE NJURED 30 GAME-F Yds 25 19 6	15.0 BY-GAM Avg 25.0 19.0 6.0	<b>E STATI Lg</b> 25 19 6	STICS TD 0 0
11/27 12/7 12/9 - Se SEASON Date 9/8 9/15 9/22 9/26	SEATTLE at Oakland ason I TOTALS Opponent GREEN BAY at Seattle INDIANAPOLIS vs. St. Louis	MCD GP 1 1 1	4 ONALD GS 0 0 1 1	INA INA ESERVE/I 2 IS 2013 Rec 1 1 1 1	ACTIVE ACTIVE NJURED 30 GAME-I Yds 25 19 6 9	15.0 BY-GAM Avg 25.0 19.0 6.0 9.0	E STATI Lg 25 19 6	STICS
11/27 12/7 12/9 - Se SEASON Date 9/8 9/15 9/22 9/26 10/6	SEATTLE at Oakland ason I TOTALS  Opponent GREEN BAY at Seattle INDIANAPOLIS vs. St. Louis HOUSTON	MCD GP 1 1 1 1	4 ONALD GS 0 0 1 1	IN. IN. ESERVE/I 2 ES 2013 Rec 1 1 1 1 0	ACTIVE ACTIVE NJURED 30 GAME-I Yds 25 19 6 9 0	15.0 BY-GAM Avg 25.0 19.0 6.0 9.0 0.0	E STATI Lg 25 19 6 9	STICS
11/27 12/7 12/9 - Se SEASON Date 9/8 9/15 9/22 9/26 10/6 10/13	SEATTLE at Oakland ason I TOTALS  Opponent GREEN BAY at Seattle INDIANAPOLIS vs. St. Louis HOUSTON ARIZONA	MCD GP 1 1 1 1 1	4 ONALD GS 0 0 1 1 1 0	IN.	ACTIVE ACTIVE NJURED 30 GAME-I Yds 25 19 6 9 0 7	15.0 BY-GAM Avg 25.0 19.0 6.0 9.0 0.0 7.0	E STATI Lg 25 19 6 9 0 7	STICS TD 0 0 0 0
11/27 12/7 12/9 - Se SEASON Date 9/8 9/15 9/22 9/26 10/6 10/13 10/20	SEATTLE at Oakland ason I TOTALS  Opponent GREEN BAY at Seattle INDIANAPOLIS vs. St. Louis HOUSTON ARIZONA at Tennessee	MCD GP 1 1 1 1 1 1	4 ONALD GS 0 0 1 1 1 0 0	IN.	ACTIVE ACTIVE NJURED 30 GAME-IE Yds 25 19 6 9 0 7 20	15.0 BY-GAM Avg 25.0 19.0 6.0 9.0 0.0 7.0 20.0	E STATI Lg 25 19 6 9 0 7 20	STICS
11/27 12/7 12/9 - Se SEASON Date 9/8 9/15 9/22 9/26 10/6 10/13 10/20 10/27	SEATTLE at Oakland ason I TOTALS  Opponent GREEN BAY at Seattle INDIANAPOLIS vs. St. Louis HOUSTON ARIZONA at Tennessee at Jacksonville	MCD GP 1 1 1 1 1 1 1	4 ONALD GS 0 0 1 1 0 0 0	IN.	ACTIVE ACTIVE NJURED 30 GAME-E Yds 25 19 6 9 0 7 20 0	15.0 BY-GAM Avg 25.0 19.0 6.0 9.0 0.0 7.0 20.0 0.0	E STATI Lg 25 19 6 9 0 7 20 0	STICS TD 0 0 0 0 0 0 0 0 0 0
11/27 12/7 12/9 - Se SEASON Date 9/8 9/15 9/22 9/26 10/6 10/13 10/20 10/27 11/10	SEATTLE at Oakland ason I TOTALS  Opponent GREEN BAY at Seattle INDIANAPOLIS vs. St. Louis HOUSTON ARIZONA at Tennessee at Jacksonville CAROLINA	MCD GP 1 1 1 1 1 1 1	4 ONALD GS 0 0 1 1 1 0 0 0 0	IN.	ACTIVE ACTIVE NJURED 30 GAME-E Yds 25 19 6 9 0 7 20 0	37-GAM Avg 25.0 19.0 6.0 9.0 0.0 7.0 20.0 0.0	E STATI Lg 25 19 6 9 0 7 20 0	STICS TD 0 0 0 0 0 0 0 0 0 0 0
11/27 12/7 12/9 - Se SEASON Date 9/8 9/15 9/22 9/26 10/6 10/13 10/20 10/27 11/10 11/17	SEATTLE at Oakland ason I TOTALS  Opponent GREEN BAY at Seattle INDIANAPOLIS vs. St. Louis HOUSTON ARIZONA at Tennessee at Jacksonville CAROLINA at New Orleans	MCD GP 1 1 1 1 1 1 1 1 1	4 ONALD GS 0 0 1 1 0 0 0 0 0	IN.	ACTIVE ACTIVE NJURED 30 GAME-E Yds 25 19 6 9 0 7 20 0 0	15.0 BY-GAM Avg 25.0 19.0 6.0 9.0 0.0 7.0 20.0 0.0 0.0 10.0	E STATI Lg 25 19 6 9 0 7 20 0 10	STICS TD 0 0 0 0 0 0 0 0 0 0 0 0 0 0 0 0
11/27 12/7 12/9 - Se SEASON Date 9/8 9/15 9/22 9/26 10/6 10/13 10/20 10/27 11/10 11/17 11/25	SEATTLE at Oakland ason I TOTALS  Opponent GREEN BAY at Seattle INDIANAPOLIS vs. St. Louis HOUSTON ARIZONA at Tennessee at Jacksonville CAROLINA at New Orleans at Washington	MCD GP 1 1 1 1 1 1 1 1 1 1 1	4 ONALD GS 0 0 1 1 1 0 0 0 0 0	IN.	ACTIVE ACTIVE NJURED 30  GAME-E Yds 25 19 6 9 0 7 20 0 10 23	15.0 BY-GAM Avg 25.0 19.0 6.0 9.0 0.0 7.0 20.0 0.0 0.0 10.0 23.0	E STATI Lg 25 19 6 9 0 7 20 0 10 23	STICS TD 0 0 0 0 0 0 0 0 0 0 0 0 0 0 0 0 0 0
11/27 12/7 12/9 - Se SEASON Date 9/8 9/15 9/22 9/26 10/6 10/13 10/20 10/27 11/10 11/17 11/25 12/1	SEATTLE at Oakland ason I TOTALS  Opponent GREEN BAY at Seattle INDIANAPOLIS vs. St. Louis HOUSTON ARIZONA at Tennessee at Jacksonville CAROLINA at New Orleans at Washington ST. LOUIS	MCD GP 1 1 1 1 1 1 1 1 1 1 1 1 1 1 1 1 1	4 ONALD GS 0 0 1 1 1 0 0 0 0 0	IN.	ACTIVE ACTIVE NJURED 30  GAME-F Yds 25 19 6 9 0 7 20 0 10 23 0	15.0 BY-GAM Avg 25.0 19.0 6.0 9.0 0.0 7.0 20.0 0.0 10.0 23.0 0.0	E STATI Lg 25 19 6 9 0 7 20 0 10 23 0	STICS TD 0 0 0 0 0 0 0 0 0 0 0 0 0 0 0 0 0 0
11/27 12/7 12/9 - Se SEASON Date 9/8 9/15 9/22 9/26 10/6 10/13 10/20 10/27 11/17 11/17 11/25 12/1 12/8	SEATTLE at Oakland ason I TOTALS  Opponent GREEN BAY at Seattle INDIANAPOLIS vs. St. Louis HOUSTON ARIZONA at Tennessee at Jacksonville CAROLINA at New Orleans at Washington ST. LOUIS SEATTLE	MCD GP 1 1 1 1 1 1 1 1 1 1 1	4 ONALD GS 0 0 1 1 1 0 0 0 0 0	IN/ IN/ IN/ IN/ IN/ IN/ IN/ IN/ IN/ IN/	ACTIVE ACTIVE NJURED 30  GAME-IF Yds 25 19 6 9 0 7 20 0 0 10 23 0 0 0 0 0 0 0 0 0 0 0 0 0 0 0 0 0 0	15.0 BY-GAM Avg 25.0 19.0 6.0 9.0 0.0 7.0 20.0 0.0 0.0 10.0 23.0	E STATI Lg 25 19 6 9 0 7 20 0 10 23	STICS TD 0 0 0 0 0 0 0 0 0 0 0 0 0 0 0 0 0 0
11/27 12/7 12/9 - Se SEASON Date 9/8 9/15 9/22 9/26 10/6 10/13 10/20 10/27 11/10 11/17 11/25 12/1 12/8 12/15	SEATTLE at Oakland ason I TOTALS  Opponent GREEN BAY at Seattle INDIANAPOLIS vs. St. Louis HOUSTON ARIZONA at Tennessee at Jacksonville CAROLINA at New Orleans at Washington ST. LOUIS SEATTLE at Tampa Bay	MCD'GP 1 1 1 1 1 1 1 1 1 1 1 1 1 1 1 1 1 1 1	4 ONALD GS 0 0 1 1 1 0 0 0 0 0 0 0 0 1 1 1 0	IN/ IN/ IN/ IN/ IN/ IN/ IN/ IN/ IN/ IN/	ACTIVE ACTIVE NJURED 30  GAME-IF Yds 25 19 6 9 0 7 20 0 0 10 23 0 0 0 TIVE	15.0 BY-GAM Avg 25.0 19.0 6.0 9.0 0.0 7.0 20.0 0.0 10.0 23.0 0.0	E STATI Lg 25 19 6 9 0 7 20 0 10 23 0 0	STICS TD 0 0 0 0 0 0 0 0 0 0 0 0 0 0 0 0 0 0
11/27 12/7 - Se SEASON Date 9/8 9/15 9/22 9/26 10/6 10/13 10/20 11/17 11/10 11/17 11/25 12/1 12/8 12/15 12/23	SEATTLE at Oakland ason I TOTALS  Opponent GREEN BAY at Seattle INDIANAPOLIS vs. St. Louis HOUSTON ARIZONA at Tennessee at Jacksonville CAROLINA at New Orleans at Washington ST. LOUIS SEATTLE at Tampa Bay ATLANTA	MCD'GP 1 1 1 1 1 1 1 1 1 1 1 1 1 1 1 1 1 1 1	4 ONALD GS 0 0 1 1 1 0 0 0 0 0 0 0 0 1 1 1 1 0	IN/ IN/ IN/ IN/ IN/ IN/ IN/ IN/ IN/ IN/	ACTIVE ACTIVE NJURED 30  GAME-IF Yds 25 19 6 9 0 7 20 0 0 10 23 0 0 0 TIVE 0	15.0 BY-GAM Avg 25.0 19.0 6.0 9.0 0.0 7.0 20.0 0.0 10.0 23.0 0.0 0.0	E STATI Lg 25 19 6 9 0 7 20 0 10 23 0 0	STICS TD 0 0 0 0 0 0 0 0 0 0 0 0 0 0 0 0 0 0
11/27 12/7 - Se SEASON Date 9/8 9/15 9/22 9/26 10/6 10/13 10/27 11/10 11/17 11/25 12/1 12/8 12/15 12/23 12/29	SEATTLE at Oakland ason I TOTALS  Opponent GREEN BAY at Seattle INDIANAPOLIS vs. St. Louis HOUSTON ARIZONA at Tennessee at Jacksonville CAROLINA at New Orleans at Washington ST. LOUIS SEATTLE at Tampa Bay ATLANTA at Arizona	MCD'GP 1 1 1 1 1 1 1 1 1 1 1 1 1 1 1 1 1 1 1	4 ONALD GS 0 0 1 1 0 0 0 0 0 0 0 0 1 1 1 0 0 0 1 1 1 0	IN.	ACTIVE ACTIVE NJURED 30  GAME-I Yds 25 19 6 9 0 7 20 0 0 10 23 0 0 TIVE 0 0 0	15.0 BY-GAM Avg 25.0 19.0 6.0 9.0 0.0 7.0 20.0 0.0 10.0 23.0 0.0 0.0 0.0 0.0	E STATI Lg 25 19 6 9 0 7 20 0 10 23 0 0 0	STICS TD 0 0 0 0 0 0 0 0 0 0 0 0 0 0 0 0 0 0
11/27 12/7 - Se SEASON Date 9/8 9/15 9/22 9/26 10/6 10/13 10/27 11/10 11/17 11/25 12/1 12/8 12/15 12/23 12/29	SEATTLE at Oakland ason I TOTALS  Opponent GREEN BAY at Seattle INDIANAPOLIS vs. St. Louis HOUSTON ARIZONA at Tennessee at Jacksonville CAROLINA at New Orleans at Washington ST. LOUIS SEATTLE at Tampa Bay ATLANTA	MCD'GP 1 1 1 1 1 1 1 1 1 1 1 1 1 1 1 1 1 1 1	4 ONALD GS 0 0 1 1 1 0 0 0 0 0 0 0 0 1 1 1 1 0	IN/ IN/ IN/ IN/ IN/ IN/ IN/ IN/ IN/ IN/	ACTIVE ACTIVE NJURED 30  GAME-IF Yds 25 19 6 9 0 7 20 0 0 10 23 0 0 0 TIVE 0	15.0 BY-GAM Avg 25.0 19.0 6.0 9.0 0.0 7.0 20.0 0.0 10.0 23.0 0.0 0.0	E STATI Lg 25 19 6 9 0 7 20 0 10 23 0 0	STICS TD 0 0 0 0 0 0 0 0 0 0 0 0 0 0 0 0 0 0
11/27 12/7 - Se SEASON Date 9/8 9/15 9/22 9/26 10/6 10/13 10/27 11/10 11/17 11/25 12/1 12/8 12/15 12/23 12/29	SEATTLE at Oakland ason I TOTALS  Opponent GREEN BAY at Seattle INDIANAPOLIS vs. St. Louis HOUSTON ARIZONA at Tennessee at Jacksonville CAROLINA at New Orleans at Washington ST. LOUIS SEATTLE at Tampa Bay ATLANTA at Arizona I TOTALS  ASON	MCD'GP 1 1 1 1 1 1 1 1 1 1 1 1 1 1 1 1 1 1 1	4 ONALD GS 0 0 1 1 0 0 0 0 0 0 0 0 1 1 1 0 0 0 1 1 1 0	IN.	ACTIVE ACTIVE NJURED 30  GAME-I Yds 25 19 6 9 0 7 20 0 0 10 23 0 0 TIVE 0 0 0	15.0 BY-GAM Avg 25.0 19.0 6.0 9.0 0.0 7.0 20.0 0.0 10.0 23.0 0.0 0.0 0.0 0.0	E STATI Lg 25 19 6 9 0 7 20 0 10 23 0 0 0	STICS TD 0 0 0 0 0 0 0 0 0 0 0 0 0 0 0 0 0 0
11/27 12/7 12/9 - Se SEASON Date 9/8 9/15 9/22 9/26 10/6 10/13 10/20 10/27 11/10 11/17 11/25 12/1 12/8 12/15 12/23 12/29 SEASON POSTSE 1/5	SEATTLE at Oakland ason I TOTALS  Opponent GREEN BAY at Seattle INDIANAPOLIS vs. St. Louis HOUSTON ARIZONA at Tennessee at Jacksonville CAROLINA at New Orleans at Washington ST. LOUIS SEATTLE at Tampa Bay ATLANTA at Arizona I TOTALS	MCD'GP 1 1 1 1 1 1 1 1 1 1 1 1 1 1 1 1 1 1 1	4 ONALD GS 0 0 1 1 0 0 0 0 0 0 0 0 1 1 1 0 0 0 1 1 1 0	IN.	ACTIVE ACTIVE NJURED 30  GAME-I Yds 25 19 6 9 0 7 20 0 0 10 23 0 0 TIVE 0 0 0	15.0 BY-GAM Avg 25.0 19.0 6.0 9.0 0.0 7.0 20.0 0.0 10.0 23.0 0.0 0.0 0.0 0.0	E STATI Lg 25 19 6 9 0 7 20 0 10 23 0 0 0	STICS TD 0 0 0 0 0 0 0 0 0 0 0 0 0 0 0 0 0 0
11/27 12/7 12/9 - Se SEASON Date 9/8 9/15 9/22 9/26 10/6 10/13 10/20 10/27 11/10 11/17 11/25 12/1 12/8 12/15 12/23 12/29 SEASON	SEATTLE at Oakland ason I TOTALS  Opponent GREEN BAY at Seattle INDIANAPOLIS vs. St. Louis HOUSTON ARIZONA at Tennessee at Jacksonville CAROLINA at New Orleans at Washington ST. LOUIS SEATTLE at Tampa Bay ATLANTA at Arizona I TOTALS  ASON	MCD'GP 1 1 1 1 1 1 1 1 1 1 1 1 1 1 1 1 1 1 1	4 ONALD GS 0 0 1 1 0 0 0 0 0 0 1 1 1 0 4	IN.	ACTIVE ACTIVE NJURED 30  GAME-IS Yds 25 19 6 9 0 7 20 0 10 23 0 0 TIVE 0 0 119	15.0 BY-GAM Avg 25.0 19.0 6.0 9.0 0.0 7.0 20.0 0.0 10.0 23.0 0.0 0.0 0.0 14.9	E STATI Lg 25 19 6 9 0 7 20 0 10 23 0 0 25	STICS TD 0 0 0 0 0 0 0 0 0 0 0 0 0 0 0 0 0 0
11/27 12/7 12/9 - Se SEASON Date 9/8 9/15 9/22 9/26 10/6 10/13 10/20 10/27 11/10 11/17 11/25 12/1 12/8 12/15 12/23 12/29 SEASON POSTSE 1/5	SEATTLE at Oakland ason I TOTALS  Opponent GREEN BAY at Seattle INDIANAPOLIS vs. St. Louis HOUSTON ARIZONA at Tennessee at Jacksonville CAROLINA at New Orleans at Washington ST. LOUIS SEATTLE at Tampa Bay ATLANTA at Arizona I TOTALS  ASON at Green Bay	MCD'GP 1 1 1 1 1 1 1 1 1 1 1 1 1 1 1 1 1 1 1	4 ONALD GS 0 0 1 1 0 0 0 0 0 0 1 1 1 0 4	IN.	ACTIVE ACTIVE NJURED 30  GAME-IF Yds 25 19 6 9 0 7 20 0 0 10 23 0 0 TIVE 0 119  OTIVE 0 119	15.0 BY-GAM Avg 25.0 19.0 6.0 9.0 0.0 7.0 20.0 0.0 10.0 23.0 0.0 0.0 0.0 14.9	E STATI Lg 25 19 6 9 0 7 20 0 10 23 0 0 25 0 0 13	STICS TD 0 0 0 0 0 0 0 0 0 0 0 0 0 0 0 0 0 0
11/27 12/7 - Se SEASON Date 9/8 9/15 9/22 9/26 10/6 10/13 10/20 10/27 11/10 11/17 11/25 12/1 12/8 12/15 12/29 SEASON POSTSE 1/5 1/12 1/19	SEATTLE at Oakland ason ITOTALS  Opponent GREEN BAY at Seattle INDIANAPOLIS vs. St. Louis HOUSTON ARIZONA at Tennessee at Jacksonville CAROLINA at New Orleans at Washington ST. LOUIS SEATTLE at Tampa Bay ATLANTA at Arizona ITOTALS  ASON at Green Bay at Carolina	MCD GP 1 1 1 1 1 1 1 1 1 1 1 1 1 1 1 1 1 1	4 ONALD GS 0 0 1 1 0 0 0 0 0 1 1 1 0 4	IN/ IN/ IN/ IN/ IN/ IN/ IN/ IN/ IN/ IN/	ACTIVE ACTIVE NJURED 30  GAME-IF Yds 25 19 6 9 0 7 20 0 0 10 23 0 0 TIVE 0 119	15.0  BY-GAM  Avg 25.0 19.0 6.0 9.0 0.0 20.0 0.0 10.0 23.0 0.0 0.0 0.0 14.9	E STATI Lg 25 19 6 9 0 7 20 0 10 23 0 0 25	STICS TD 0 0 0 0 0 0 0 0 0 0 0 0 0 0 0 0 0 0

#### **MCDONALD'S CAREER TOTALS**

Year	Team	GP	GS	Rec	Yds	Avg	Lg	TD
2016	San Francisco	11	11	24	391	16.3	75t	4
2015	San Francisco	14	11	30	326	10.9	36	3
2014	San Francisco	8	4	2	30	15.0	21	0
2013	San Francisco	15	4	7	119	14.9	25	0
NFL TOTALS		48	30	64	866	13.5	75t	7

Regular-Season Single-Game Highs:
Receptions: 6, vs. Arizona, 11/29/15; Yards: 84, vs. New Orleans, 11/6/16; Long: 75t, at Carolina, 9/18/16; Touchdowns: 1, seven times, last vs. New England, 11/20/16.

## MCDONALD'S CAREER TOTALS

				P	ostse <i>l</i>	ASON		
Year	Team	GP	GS	Rec	Yds	Avg	Lg	TD
2013	San Francisco	3	1	1	13	13.0	13	0
NFI TO	OTALS	3	1	1	13	13.0	13	0

#### 38 Stevan Ridley - RB

HEIGHT – 5-11
WEIGHT – 220
COLLEGE – LSU
BORN – January 27, 1989
BIRTHPLACE – Natchez, MS
HOW ACQUIRED – FA – '17
NFL EXPERIENCE – 6<sup>th</sup> year

**PRO (62-26/5-1):** Signed with the Steelers as a free agent on 12/19/17...released by the Vikings on 10/9/17...signed by the Broncos on 9/2/17...signed by the Broncos on 7/27/17...released by the Falcons on 11/23/16...signed by the Falcons on 10/25/16...released by the Colts on 9/3/16...signed by the Colts on 8/28/16...released by the Lions on 8/25/16...signed by the Lions as an unrestricted free agent on 4/5/16... signed by the N.Y. Jets as an unrestricted free agent on 4/13/15...originally drafted by the New England Patriots in the third round (73<sup>rd</sup> overall) of the 2011 NFL Draft.

2016 (1-0) (ATL): Appeared one game with the Falcons (11/3/16 at Tampa Bay)...rushed three times for seven yards.

2015 (8-1) (NYJ): Appeared in eight games with one start (1/3/16 at Buffalo)...rushed 36 times for 90 yards.

2014 (6-5) (NE): Saw action in six games with five starts...recorded 340 rushing yards on 94 carries and two touchdowns...caught four passes for 20 yards.

**2013** (14-6/2-0) (NE): Played in 14 games with 6 starts...totaled 773 rushing yards on 178 attempts...caught 10 passes for 62 yards...tallied 16 carries for 69 yards and two touchdowns in postseason play...his two touchdowns in the divisional round vs. Indianapolis were a career postseason-high.

**2012 (16-13/2-1) (NE):** Appeared in all 16 games with 12 starts...totaled career-highs in carries (290), rushing yards (1,263) and touchdowns (12)...added six catches for 51 yards...rushed 33 times for 152 yards and caught one pass for 13 yards in the postseason.

2011 (16-3/1-0) (NE): Appeared in all 16 games with three starts during the regular season...rushed 87 times for 441 yards and one touchdown (at Oakland 10/2/11)...registered 3 receptions for 13 yards...rushed four times for 21 yards and caught one pass for four yards in the divisional round of the playoffs vs. Denver.

**COLLEGE:** Played in 39 games with nine starts during his LSU career...served as LSU's primary running back in 2010 after serving in a backup role in 2008 and 2009...rushed for 1,419 yards and 18 touchdowns during his career, including 1,147 yards and 15 TDs as a junior in 2010...opted to forgo his senior season and put his name in for the 2011 NFL Draft.

**PERSONAL:** Two-way player who saw action at running back, fullback, quarterback and linebacker in high school...named first team all-state by the Clarion Ledger after accumulating 3,089 yards rushing and 28 touchdowns as a senior...passed for 627 yards...totaled 85 tackles at linebacker...awarded as the 2006 Natchez Democrat Metro Player of the Year...led his team to the 1A state championship, a game in which he had 52 carries for 317 yards and three touchdowns...as a junior, tallied over 2,300 all-purpose yards, including 1,800 yards rushing with 22 touchdowns.

					DLEY'S	2016 GA	ME-BY-	GAME STA			_		
				ISHING		_				ECEIVIN	_	_	
Date	Opponent	GP	GS	Att	Yds	Avg	Lg	TD	No	Yds	Avg	Lg	TD
11/3	at Tampa Bay	1	0	3	7	2.3	7	0	0	0	0.0	0	0
SEASON 1	IOTALS	1	0	3	7	2.3	7	0	0	0	0.0	0	0
				RIDL	EY'S 2	015 GAN	IE-BY-G	AME STAT	ISTICS				
			RL	ISHING					RE	CEIVIN	G		
Date	Opponent	GP	GS	Att	Yds	Avg	Lg	TD	No	Yds	Avg	Lg	TD
11/12	BUFFALO	1	0	3	-1	-0.3	3	0	0	0	0.0	Ö	0
11/22	at Houston	1	0	4	0	0.0	7	0	1	-5	-5.0	-5	0
11/29	MIAMI	1	0	2	1	0.5	2	0	0	0	0.0	0	0
12/6	at N.Y Giants	1	0	3	4	1.3	3	0	0	0	0.0	0	0
12/13	TENNESSEE	1	0	6	23	3.8	11	0	0	0	0.0	0	0
12/19	at Dallas	1	0	2	-2	-1.0	0	0	2	3	3.0	3	0
12/27	<b>NEW ENGLAND</b>	1	0	7	36	5.1	13	0	0	0	0.0	0	0
1/3	at Buffalo	1	1	9	29	3.2	13	0	2	0	0.0	2	0
SEASON 1	TOTALS	8	1	36	90	2.5	13	0	4	-2	-0.5	3	0
				BIDI	FY'S 2	014 GAN	IF-RY-G	AME STAT	POITE				
			DI	ISHING	LI 0 2		IL-DI-C	ANIL OTAT		ECEIVIN	C		
Date	Opponent	GP	GS	Att	Yds	Avg	Lg	TD	No	Yds	Avg	۱a	TD
9/7	at Miami	1	1	8	21	5.2	12	1	2	7	3.5	Lg 4	0
9/14	at Minnesota	1	1	25	101	5.2	12	1	0	Ó	0.0	0	0
9/21	OAKLAND	1	1	19	54	4.1	19	0	1	7	7.0	7	0
9/29	at Kansas City	1	0	5	28	6.2	33	3	0	ó	0.0	0	0
10/5	CINCINNATI	1	1	27	113	4.0	12	0	0	0	0.0	0	0
10/3	at Buffalo	1	1	10	23	6.1	23	1	1	6	6.0	6	0
SEASON 1		6	5	94	340	4.9	44	7	4	20	<b>5.0</b>	7	0

#### **RIDLEY'S 2013 GAME-BY-GAME STATISTICS**

						JIS GAN	IE-D1-G	AME SIA					
			Rl	JSHING	ì				R	ECEIVIN	G		
Date	Opponent	GP	GS	Att	Yds	Avg	Lg	TD	No	Yds	Avg	Lg	TD
9/8	at Buffalo	1	1	9	46	5.1	20	0	0	0	0.0	Ö	0
9/12	N.Y. JETS	1	1	16	40	2.5	9	0	0	0	0.0	0	0
9/22	TAMPA BAY	1	0	11	35	3.2	9	0	1	8	8.0	8	0
9/29	at Atlanta	1	1	11	53	4.8	14	0	2	26	13.0	24	0
10/13	NEW ORLEANS	1	0	20	96	4.8	19	2	1	14	14.0	14	Ö
10/20	at N.Y. JETS	1	0	11	50	4.5	17t	1	2	3	1.5	5	0
10/27	MIAMI	1	0	14	79	5.6	23	i 1	0	0	0.0	Ö	Ö
11/3	PITTSBURGH	1	1	26	115	4.4	13	2	3	9	3.0	3	0
11/18	at Carolina	i	1	13	48	3.7	13	1	0	0	0.0	0	0
11/10	DENVER	1	1	4	14	3.5	7	Ó	0	0	0.0	0	0
12/8	CLEVELAND	1	0	8	35	4.4	12	0	1	2	2.0	2	0
12/0		1	0	8	34	4.4	11	0	0	0	0.0	0	0
	at Miami		•	-				-	0	-		-	-
12/22	at Baltimore	1	0	15	54	3.6	8	0	-	0	0.0	0	0
12/29	BUFFALO	1	0	12	74	6.2	29	0	0	0	0.0	0	0
SEASON	TOTALS	14	6	178	773	4.3	29	7	10	62	6.2	24	0
DOOTOE													
	ASON TOTALS						40						
1/11	INDIANAPOLIS	1	0	14	52	3.7	10	2	0	0	0.0	0	0
1/19	at Denver	1	0	5	17	3.4	8	0	0	0	0.0	0	0
POSTSE	ASON TOTALS	2	0	19	69	3.6	10	2	0	0	0.0	0	0
				חום	LEVIC 1	142 CAR	IF DV A	ARAT OTA	TICTICC				
				KIU	ヒヒょうとい	JIZ GAN	IE-B1-G	AME STA	1101160				
			Rl	טוא JSHING		JIZ GAIV	IE-BT-G	AIVE STA		ECEIVIN	G		
Date	Opponent	GP		JSHING	ì				R	ECEIVIN Yds		La	TD
Date 9/9	Opponent at Tennessee	<b>GP</b>	GS	JSHING Att	i Yds	Avg	Lg	TD	R No	Yds	Avg	<b>Lg</b> 20	<b>TD</b>
9/9	at Tennessee	1	<b>GS</b> 1	JSHING Att 21	Yds 125	<b>Avg</b> 6.0	<b>Lg</b> 17	<b>TD</b> 1	<b>R</b> <b>No</b> 2	<b>Yds</b> 27	<b>Avg</b> 13.5	20	0
9/9 9/16	at Tennessee ARIZONA	1 1	<b>GS</b> 1 1	JSHING Att 21 18	Yds 125 71	<b>Avg</b> 6.0 3.9	<b>Lg</b> 17 20	<b>TD</b> 1 0	R No 2 3	<b>Yds</b> 27 24	<b>Avg</b> 13.5 8.0	20 16	0
9/9 9/16 9/23	at Tennessee ARIZONA at Baltimore	1 1 1	<b>GS</b> 1 1 1	JSHING Att 21 18 13	Yds 125 71 37	Avg 6.0 3.9 2.8	<b>Lg</b> 17 20 14	<b>TD</b> 1 0 0	R No 2 3 0	<b>Yds</b> 27 24 0	<b>Avg</b> 13.5 8.0 0.0	20 16 0	0 0 0
9/9 9/16 9/23 9/30	at Tennessee ARIZONA at Baltimore at Buffalo	1 1 1 1	<b>GS</b> 1 1 1 1	JSHING Att 21 18 13 22	Yds 125 71 37 106	Avg 6.0 3.9 2.8 4.8	<b>Lg</b> 17 20 14 13	<b>TD</b> 1 0 0 2	R No 2 3 0 0	Yds 27 24 0	Avg 13.5 8.0 0.0 0.0	20 16 0 0	0 0 0
9/9 9/16 9/23 9/30 10/7	at Tennessee ARIZONA at Baltimore at Buffalo DENVER	1 1 1 1	<b>GS</b> 1 1 1 1 0	JSHING Att 21 18 13 22 28	Yds 125 71 37 106 151	Avg 6.0 3.9 2.8 4.8 5.4	<b>Lg</b> 17 20 14 13 20	<b>TD</b> 1 0 0 2 1	R No 2 3 0 0	Yds 27 24 0 0	Avg 13.5 8.0 0.0 0.0	20 16 0 0	0 0 0 0
9/9 9/16 9/23 9/30 10/7 10/14	at Tennessee ARIZONA at Baltimore at Buffalo DENVER at Seattle	1 1 1 1 1	GS 1 1 1 1 1 0 0 0	JSHING Att 21 18 13 22 28 16	Yds 125 71 37 106 151 34	Avg 6.0 3.9 2.8 4.8 5.4 2.1	<b>Lg</b> 17 20 14 13 20 6	TD 1 0 0 2 1	R No 2 3 0 0 0	Yds 27 24 0 0 0	Avg 13.5 8.0 0.0 0.0 0.0 0.0	20 16 0 0 0	0 0 0 0 0
9/9 9/16 9/23 9/30 10/7 10/14 10/21	at Tennessee ARIZONA at Baltimore at Buffalo DENVER at Seattle N.Y. JETS	1 1 1 1 1 1	GS 1 1 1 1 1 0 0 0 0	JSHING Att 21 18 13 22 28 16 17	Yds 125 71 37 106 151 34 65	Avg 6.0 3.9 2.8 4.8 5.4 2.1 3.8	<b>Lg</b> 17 20 14 13 20 6 12	TD 1 0 0 2 1 0 0 0	R No 2 3 0 0 0 1	Yds 27 24 0 0 0 0	Avg 13.5 8.0 0.0 0.0 0.0 0.0	20 16 0 0 0 0	0 0 0 0 0 0
9/9 9/16 9/23 9/30 10/7 10/14 10/21 10/28	at Tennessee ARIZONA at Baltimore at Buffalo DENVER at Seattle N.Y. JETS at St. Louis	1 1 1 1 1 1 1	GS 1 1 1 1 1 0 0 0 1 1	JSHING Att 21 18 13 22 28 16 17 15	Yds 125 71 37 106 151 34 65 127	Avg 6.0 3.9 2.8 4.8 5.4 2.1 3.8 8.5	Lg 17 20 14 13 20 6 12 41	TD 1 0 0 2 1 0 0 1 1	R No 2 3 0 0 0 1 0 0	Yds 27 24 0 0 0 0 0	Avg 13.5 8.0 0.0 0.0 0.0 0.0 0.0	20 16 0 0 0 0 0	0 0 0 0 0 0
9/9 9/16 9/23 9/30 10/7 10/14 10/21 10/28 11/11	at Tennessee ARIZONA at Baltimore at Buffalo DENVER at Seattle N.Y. JETS at St. Louis BUFFALO	1 1 1 1 1 1 1 1	GS 1 1 1 1 0 0 0 1 1 1	JSHING Att 21 18 13 22 28 16 17 15 22	Yds 125 71 37 106 151 34 65 127 98	Avg 6.0 3.9 2.8 4.8 5.4 2.1 3.8 8.5 4.5	Lg 17 20 14 13 20 6 12 41 24	TD 1 0 0 2 1 0 0 1 1 1 1	R No 2 3 0 0 1 0 0 0	Yds 27 24 0 0 0 0 0 0 0	Avg 13.5 8.0 0.0 0.0 0.0 0.0 0.0 0.0 0.0	20 16 0 0 0 0 0 0	0 0 0 0 0 0 0
9/9 9/16 9/23 9/30 10/7 10/14 10/21 10/28 11/11 11/18	at Tennessee ARIZONA at Baltimore at Buffalo DENVER at Seattle N.Y. JETS at St. Louis BUFFALO INDIANAPOLIS	1 1 1 1 1 1 1 1 1	GS 1 1 1 1 0 0 0 1 1 1 1 1	JSHING Att 21 18 13 22 28 16 17 15 22 13	Yds 125 71 37 106 151 34 65 127 98 28	Avg 6.0 3.9 2.8 4.8 5.4 2.1 3.8 8.5 4.5 2.2	Lg 17 20 14 13 20 6 12 41 24	TD 1 0 0 2 1 0 0 1 1 1 1 1	R No 2 3 0 0 1 0 0 0 0	Yds 27 24 0 0 0 0 0 0 0 0 0	Avg 13.5 8.0 0.0 0.0 0.0 0.0 0.0 0.0 0.0	20 16 0 0 0 0 0 0	0 0 0 0 0 0 0
9/9 9/16 9/23 9/30 10/7 10/14 10/21 10/28 11/11 11/18 11/22	at Tennessee ARIZONA at Baltimore at Buffalo DENVER at Seattle N.Y. JETS at St. Louis BUFFALO INDIANAPOLIS at N.Y. Jets	1 1 1 1 1 1 1 1 1	GS 1 1 1 1 0 0 0 1 1 1 1 1 1 1 1 1 1 1 1	JSHING Att 21 18 13 22 28 16 17 15 22 13	Yds 125 71 37 106 151 34 65 127 98 28 97	Avg 6.0 3.9 2.8 4.8 5.4 2.1 3.8 8.5 4.5 2.2 4.6	Lg 17 20 14 13 20 6 12 41 24 11 9t	TD 1 0 0 2 1 0 0 1 1 1 1 1 1	R No 2 3 0 0 0 1 0 0 0 0	Yds 27 24 0 0 0 0 0 0 0 0 0 0 0 0 0 0 0 0 0 0	Avg 13.5 8.0 0.0 0.0 0.0 0.0 0.0 0.0 0.0 0.0	20 16 0 0 0 0 0 0 0	0 0 0 0 0 0 0 0
9/9 9/16 9/23 9/30 10/7 10/14 10/21 10/28 11/11 11/18 11/22 12/2	at Tennessee ARIZONA at Baltimore at Buffalo DENVER at Seattle N.Y. JETS at St. Louis BUFFALO INDIANAPOLIS at N.Y. Jets at Miami	1 1 1 1 1 1 1 1 1 1	GS 1 1 1 1 0 0 0 1 1 1 1 1 1 1 1 1 1	JSHING Att 21 18 13 22 28 16 17 15 22 13 21	Yds 125 71 37 106 151 34 65 127 98 28 97 71	Avg 6.0 3.9 2.8 4.8 5.4 2.1 3.8 8.5 4.5 2.2 4.6 3.7	Lg 17 20 14 13 20 6 12 41 24 11 9t 11	TD 1 0 0 2 1 0 0 1 1 1 1 1 1	R No 2 3 0 0 0 1 0 0 0 0 0	Yds 27 24 0 0 0 0 0 0 0 0 0 0 0 0 0 0 0 0 0 0	Avg 13.5 8.0 0.0 0.0 0.0 0.0 0.0 0.0 0.0 0.0 0.0	20 16 0 0 0 0 0 0 0 0	0 0 0 0 0 0 0 0
9/9 9/16 9/23 9/30 10/7 10/14 10/21 10/28 11/11 11/18 11/22 12/2 12/10	at Tennessee ARIZONA at Baltimore at Buffalo DENVER at Seattle N.Y. JETS at St. Louis BUFFALO INDIANAPOLIS at N.Y. Jets at Miami HOUSTON	1 1 1 1 1 1 1 1 1 1 1	GS 1 1 1 1 0 0 0 1 1 1 1 1 1 1 1 1 1 1 1	JSHING Att 21 18 13 22 28 16 17 15 22 13 21 19	Yds 125 71 37 106 151 34 65 127 98 28 97 71	Avg 6.0 3.9 2.8 4.8 5.4 2.1 3.8 8.5 4.5 2.2 4.6 3.7 4.0	Lg 17 20 14 13 20 6 12 41 24 11 9t 11	TD 1 0 0 2 1 0 0 1 1 1 1 1 1 1	R No 2 3 0 0 0 1 0 0 0 0 0 0	Yds 27 24 0 0 0 0 0 0 0 0 0 0 0 0 0 0 0 0 0 0	Avg 13.5 8.0 0.0 0.0 0.0 0.0 0.0 0.0 0.0 0.0 0.0	20 16 0 0 0 0 0 0 0 0	0 0 0 0 0 0 0 0 0
9/9 9/16 9/23 9/30 10/7 10/14 10/21 10/28 11/11 11/18 11/22 12/2 12/10 12/16	at Tennessee ARIZONA at Baltimore at Buffalo DENVER at Seattle N.Y. JETS at St. Louis BUFFALO INDIANAPOLIS at N.Y. Jets at Miami HOUSTON SAN FRANCISCO	1 1 1 1 1 1 1 1 1 1 1	GS 1 1 1 1 0 0 0 0 1 1 1 1 1 1 1 1 1 1 1	JSHING Att 21 18 13 22 28 16 17 15 22 13 21 19 18 9	Yds 125 71 37 106 151 34 65 127 98 28 97 71 72 23	Avg 6.0 3.9 2.8 4.8 5.4 2.1 3.8 8.5 4.5 2.2 4.6 3.7 4.0 2.6	Lg 17 20 14 13 20 6 12 41 24 11 9t 11 14t 9	TD 1 0 0 2 1 0 0 1 1 1 1 1 1 1 0	R No 2 3 0 0 0 1 0 0 0 0 0 0 0 0 0 0 0 0 0 0 0	Yds 27 24 0 0 0 0 0 0 0 0 0 0 0 0 0 0 0 0 0 0	Avg 13.5 8.0 0.0 0.0 0.0 0.0 0.0 0.0 0.0 0.0 0.0	20 16 0 0 0 0 0 0 0 0	0 0 0 0 0 0 0 0 0
9/9 9/16 9/23 9/30 10/7 10/14 10/21 10/28 11/11 11/18 11/22 12/2 12/10 12/16 12/23	at Tennessee ARIZONA at Baltimore at Buffalo DENVER at Seattle N.Y. JETS at St. Louis BUFFALO INDIANAPOLIS at N.Y. Jets at Miami HOUSTON SAN FRANCISCO at Jacksonville	1 1 1 1 1 1 1 1 1 1 1 1 1	GS 1 1 1 1 0 0 0 0 1 1 1 1 1 1 1 1 1 1 1	JSHING Att 21 18 13 22 28 16 17 15 22 13 21 19 18 9 18	Yds 125 71 37 106 151 34 65 127 98 28 97 71 72 23 84	Avg 6.0 3.9 2.8 4.8 5.4 2.1 3.8 8.5 4.5 2.2 4.6 3.7 4.0 2.6 4.7	Lg 17 20 14 13 20 6 12 41 24 11 9t 11 14t 9 16	TD 1 0 0 2 1 0 0 1 1 1 1 1 1 0 0 0	R No 2 3 0 0 0 1 0 0 0 0 0 0 0 0 0 0 0 0 0 0 0	Yds 27 24 0 0 0 0 0 0 0 0 0 0 0 0 0 0 0 0 0 0	Avg 13.5 8.0 0.0 0.0 0.0 0.0 0.0 0.0 0.0 0.0 0.0	20 16 0 0 0 0 0 0 0 0 0 0 0	0 0 0 0 0 0 0 0 0
9/9 9/16 9/23 9/30 10/7 10/14 10/21 10/28 11/11 11/18 11/22 12/2 12/10 12/16 12/23 12/30	at Tennessee ARIZONA at Baltimore at Buffalo DENVER at Seattle N.Y. JETS at St. Louis BUFFALO INDIANAPOLIS at N.Y. Jets at Miami HOUSTON SAN FRANCISCO at Jacksonville MIAMI	1 1 1 1 1 1 1 1 1 1 1 1 1 1 1 1 1 1 1	GS 1 1 1 1 0 0 0 0 1 1 1 1 1 1 1 1 1 0	JSHING Att 21 18 13 22 28 16 17 15 22 13 21 19 18 9 18 20	Yds 125 71 37 106 151 34 65 127 98 28 97 71 72 23 84 74	Avg 6.0 3.9 2.8 4.8 5.4 2.1 3.8 8.5 4.5 2.2 4.6 3.7 4.0 2.6 4.7 3.7	Lg 17 20 14 13 20 6 12 41 24 11 9t 11 14t 9 16 13	TD 1 0 0 2 1 0 0 1 1 1 1 1 1 0 0 2 2	R No 2 3 0 0 0 1 0 0 0 0 0 0 0 0 0 0 0 0 0 0 0	Yds 27 24 0 0 0 0 0 0 0 0 0 0 0 0 0 0 0 0 0 0	Avg 13.5 8.0 0.0 0.0 0.0 0.0 0.0 0.0 0.0 0.0 0.0	20 16 0 0 0 0 0 0 0 0 0 0 0	0 0 0 0 0 0 0 0 0 0
9/9 9/16 9/23 9/30 10/7 10/14 10/21 10/28 11/11 11/18 11/22 12/2 12/10 12/16 12/23	at Tennessee ARIZONA at Baltimore at Buffalo DENVER at Seattle N.Y. JETS at St. Louis BUFFALO INDIANAPOLIS at N.Y. Jets at Miami HOUSTON SAN FRANCISCO at Jacksonville MIAMI	1 1 1 1 1 1 1 1 1 1 1 1 1	GS 1 1 1 1 0 0 0 0 1 1 1 1 1 1 1 1 1 1 1	JSHING Att 21 18 13 22 28 16 17 15 22 13 21 19 18 9 18	Yds 125 71 37 106 151 34 65 127 98 28 97 71 72 23 84	Avg 6.0 3.9 2.8 4.8 5.4 2.1 3.8 8.5 4.5 2.2 4.6 3.7 4.0 2.6 4.7	Lg 17 20 14 13 20 6 12 41 24 11 9t 11 14t 9 16	TD 1 0 0 2 1 0 0 1 1 1 1 1 1 0 0 0	R No 2 3 0 0 0 1 0 0 0 0 0 0 0 0 0 0 0 0 0 0 0	Yds 27 24 0 0 0 0 0 0 0 0 0 0 0 0 0 0 0 0 0 0	Avg 13.5 8.0 0.0 0.0 0.0 0.0 0.0 0.0 0.0 0.0 0.0	20 16 0 0 0 0 0 0 0 0 0 0 0	0 0 0 0 0 0 0 0 0
9/9 9/16 9/23 9/30 10/7 10/14 10/21 10/28 11/11 11/18 11/22 12/2 12/10 12/16 12/23 12/30 SEASON	at Tennessee ARIZONA at Baltimore at Buffalo DENVER at Seattle N.Y. JETS at St. Louis BUFFALO INDIANAPOLIS at N.Y. Jets at Miami HOUSTON SAN FRANCISCO at Jacksonville MIAMI TOTALS	1 1 1 1 1 1 1 1 1 1 1 1 1 1 1 1 1 1 1	GS 1 1 1 1 0 0 0 0 1 1 1 1 1 1 1 1 1 0	JSHING Att 21 18 13 22 28 16 17 15 22 13 21 19 18 9 18 20	Yds 125 71 37 106 151 34 65 127 98 28 97 71 72 23 84 74	Avg 6.0 3.9 2.8 4.8 5.4 2.1 3.8 8.5 4.5 2.2 4.6 3.7 4.0 2.6 4.7 3.7	Lg 17 20 14 13 20 6 12 41 24 11 9t 11 14t 9 16 13	TD 1 0 0 2 1 0 0 1 1 1 1 1 1 0 0 2 2	R No 2 3 0 0 0 1 0 0 0 0 0 0 0 0 0 0 0 0 0 0 0	Yds 27 24 0 0 0 0 0 0 0 0 0 0 0 0 0 0 0 0 0 0	Avg 13.5 8.0 0.0 0.0 0.0 0.0 0.0 0.0 0.0 0.0 0.0	20 16 0 0 0 0 0 0 0 0 0 0 0	0 0 0 0 0 0 0 0 0 0
9/9 9/16 9/23 9/30 10/7 10/14 10/21 10/28 11/11 11/18 11/22 12/2 12/10 12/16 12/23 12/30 SEASON	at Tennessee ARIZONA at Baltimore at Buffalo DENVER at Seattle N.Y. JETS at St. Louis BUFFALO INDIANAPOLIS at N.Y. Jets at Miami HOUSTON SAN FRANCISCO at Jacksonville MIAMI TOTALS ASON TOTALS	1 1 1 1 1 1 1 1 1 1 1 1 1 1 1 1 1 1 1	GS 1 1 1 1 0 0 0 0 1 1 1 1 1 1 1 1 1 1 1	JSHING Att 21 18 13 22 28 16 17 15 22 13 21 19 18 9 18 20 290	Yds 125 71 37 106 151 34 65 127 98 28 97 71 72 23 84 74 1,263	Avg 6.0 3.9 2.8 4.8 5.4 2.1 3.8 8.5 4.5 2.2 4.6 3.7 4.0 2.6 4.7 3.7 4.4	Lg 17 20 14 13 20 6 12 41 24 11 9t 11 14t 9 16 13 41	TD 1 0 0 2 1 0 0 1 1 1 1 1 1 0 0 2 12 12	R No 2 3 0 0 0 0 0 0 0 0 0 0 0 0 0 0 0 0 0 0	Yds 27 24 0 0 0 0 0 0 0 0 0 0 0 51	Avg 13.5 8.0 0.0 0.0 0.0 0.0 0.0 0.0 0.0 0.0 0.0	20 16 0 0 0 0 0 0 0 0 0 0 0 0 0 0 0 0 0 0	0 0 0 0 0 0 0 0 0 0 0 0 0 0
9/9 9/16 9/23 9/30 10/7 10/14 10/21 10/28 11/11 11/18 11/22 12/2 12/10 12/16 12/23 12/30 SEASON POSTSEA	at Tennessee ARIZONA at Baltimore at Buffalo DENVER at Seattle N.Y. JETS at St. Louis BUFFALO INDIANAPOLIS at N.Y. Jets at Miami HOUSTON SAN FRANCISCO at Jacksonville MIAMI TOTALS ASON TOTALS HOUSTON	1 1 1 1 1 1 1 1 1 1 1 1 1 1 1 1 1 1 1	GS 1 1 1 1 0 0 0 0 1 1 1 1 1 1 1 1 1 1 1	JSHING Att 21 18 13 22 28 16 17 15 22 13 21 19 18 9 18 20 290	Yds 125 71 37 106 151 34 65 127 98 28 97 71 72 23 84 74 1,263	Avg 6.0 3.9 2.8 4.8 5.4 2.1 3.8 8.5 4.5 2.2 4.6 3.7 4.0 2.6 4.7 3.7 4.4	Lg 17 20 14 13 20 6 12 41 24 11 9t 11 14t 9 16 13 41	TD 1 0 0 2 1 0 0 1 1 1 1 1 1 2 1 2 12	R No 2 3 0 0 0 0 0 0 0 0 0 0 0 0 0 0 0 0 0 0	Yds 27 24 0 0 0 0 0 0 0 0 0 0 51	Avg 13.5 8.0 0.0 0.0 0.0 0.0 0.0 0.0 0.0 0.0 0.0	20 16 0 0 0 0 0 0 0 0 0 0 0 0 0 0 0 0 0 0	0 0 0 0 0 0 0 0 0 0 0 0 0 0 0 0 0 0 0
9/9 9/16 9/23 9/30 10/7 10/14 10/21 10/28 11/11 11/18 11/22 12/2 12/10 12/16 12/23 12/30 SEASON POSTSEA 1/13 1/20	at Tennessee ARIZONA at Baltimore at Buffalo DENVER at Seattle N.Y. JETS at St. Louis BUFFALO INDIANAPOLIS at N.Y. Jets at Miami HOUSTON SAN FRANCISCO at Jacksonville MIAMI TOTALS ASON TOTALS HOUSTON BALTIMORE	1 1 1 1 1 1 1 1 1 1 1 1 1 1 1 1 1 1 1	GS 1 1 1 1 0 0 0 0 1 1 1 1 1 1 1 1 1 1 1	JSHING Att 21 18 13 22 28 16 17 15 22 13 21 19 18 9 18 20 290	Yds 125 71 37 106 151 34 65 127 98 28 97 71 72 23 84 4 4,263	Avg 6.0 3.9 2.8 4.8 5.4 2.1 3.8 8.5 4.5 2.2 4.6 3.7 4.0 2.6 4.7 3.7 4.4	Lg 17 20 14 13 20 6 12 41 24 11 9t 11 14t 9 16 13 41	TD 1 0 0 2 1 0 0 1 1 1 1 1 1 1 2 1 2 1 0 0 0 1 1 1 1	R No 2 3 0 0 0 0 0 0 0 0 0 0 0 0 0 0 0 0 0 0	Yds 27 24 0 0 0 0 0 0 0 0 0 0 0 51	13.5 8.0 0.0 0.0 0.0 0.0 0.0 0.0 0.0 0.0 0.0	20 16 0 0 0 0 0 0 0 0 0 0 0 0 0 0 0 0 0 0	0 0 0 0 0 0 0 0 0 0 0 0 0 0 0 0 0 0 0
9/9 9/16 9/23 9/30 10/7 10/14 10/21 10/28 11/11 11/18 11/22 12/2 12/10 12/16 12/23 12/30 SEASON POSTSEA 1/13 1/20	at Tennessee ARIZONA at Baltimore at Buffalo DENVER at Seattle N.Y. JETS at St. Louis BUFFALO INDIANAPOLIS at N.Y. Jets at Miami HOUSTON SAN FRANCISCO at Jacksonville MIAMI TOTALS ASON TOTALS HOUSTON	1 1 1 1 1 1 1 1 1 1 1 1 1 1 1 1 1 1 1	GS 1 1 1 1 0 0 0 0 1 1 1 1 1 1 1 1 1 1 1	JSHING Att 21 18 13 22 28 16 17 15 22 13 21 19 18 9 18 20 290	Yds 125 71 37 106 151 34 65 127 98 28 97 71 72 23 84 74 1,263	Avg 6.0 3.9 2.8 4.8 5.4 2.1 3.8 8.5 4.5 2.2 4.6 3.7 4.0 2.6 4.7 3.7 4.4	Lg 17 20 14 13 20 6 12 41 24 11 9t 11 14t 9 16 13 41	TD 1 0 0 2 1 0 0 1 1 1 1 1 1 2 1 2 12	R No 2 3 0 0 0 0 0 0 0 0 0 0 0 0 0 0 0 0 0 0	Yds 27 24 0 0 0 0 0 0 0 0 0 0 51	Avg 13.5 8.0 0.0 0.0 0.0 0.0 0.0 0.0 0.0 0.0 0.0	20 16 0 0 0 0 0 0 0 0 0 0 0 0 0 0 0 0 0 0	0 0 0 0 0 0 0 0 0 0 0 0 0 0 0 0 0 0 0

#### **RIDLEY'S 2011 GAME-BY-GAME STATISTICS**

RUSHING										RECEIVING					
Date	Opponent	GP	GS	Att	Yds	Avg	Lg	TD		No	Yds	Avg	Lg	TD	
9/12	at Miami	1	0	0	0	0.0	Ö	0		0	0	0.0	Ö	0	
9/18	SAN DIEGO	1	0	2	9	4.5	6	0		0	0	0.0	0	0	
9/25	at Buffalo	1	0	6	42	7.0	16	0		1	8	8.0	8	0	
10/2	at Oakland	1	0	10	97	9.7	33t	1		1	3	3.0	3	0	
10/9	N.Y. JETS	1	0	7	13	1.9	5	0		0	0	0.0	0	0	
10/16	DALLAS	1	1	3	19	6.3	16	0		0	0	0.0	0	0	
10/30	at Pittsburgh	1	0	0	0	0.0	0	0		0	0	0.0	0	0	
11/6	N.Y. GIANTS	1	0	3	10	3.3	6	0		1	2	2.0	2	0	
11/13	at N.Y. Jets	1	0	5	4	8.0	3	0		0	0	0.0	0	0	
11/21	KANSAS CITY	1	0	0	0	0.0	0	0		0	0	0.0	0	0	
11/27	at Philadelphia	1	0	4	4	1.0	6	0		0	0	0.0	0	0	
12/4	INDIANAPOLIS	1	0	8	33	4.1	8	0		0	0	0.0	0	0	
12/11	at Washington	1	0	0	0	0.0	0	0		0	0	0.0	0	0	
12/18	at Denver	1	0	11	65	5.9	24	0		0	0	0.0	0	0	
12/24	MIAMI	1	0	13	64	4.9	18	0		0	0	0.0	0	0	
1/1	BUFFALO	1	1	15	81	5.4	21	0		0	0	0.0	0	0	
SEASC	N TOTALS	16	2	87	441	5.1	33t	1		3	13	4.3	8	0	
POSTS	EASON TOTALS														
1/14	DENVER	1	0	4	21	5.3	11	0		1	4	4.0	4	0	
POSTS	EASON TOTALS	1	0	4	21	5.3	11	0		1	4	4.0	4	0	
						RIDI FY	('S CAR	EER TO	TALS						
				R	USHING						RE	CEIVIN	G		
Year	Team	GP	GS	Att	Yds	Avq	Lg	TD		No	Yds	Avg	Lg	TD	
2011	New England	16	2	87	441	5.1	33t	1		3	13	4.3	8	0	
2012	New England	16	12	290	1,263	4.4	41	12		6	51	8.5	20	0	
2013	New England	14	6	178	773	4.3	29	7		10	62	6.2	24	0	
2014	New England	6	5	94	340	3.6	43	2		4	20	5.0	7	0	
2015	N.Y. Jets	8	1	36	90	2.5	13	0		4	-2	-0.5	3	0	
2016	Atlanta	1	0	3	7	2.3	7	0		0	0	0.0	0	0	
NFL TO	TALS	61	26	688	2,914	4.2	43	22		27	144	5.3	24	0	

Regular-Season Single-Game Highs:
Attempts: 28, vs. Denver, 10/7/12; Yards: 151, vs. Denver, 10/7/12; Avg. (Min. 10 Att.): 9.7, at Oakland 10/2/11; Long: 43, vs. Cincinnati 10/5/14; Touchdowns: 2, four times, last vs. Pittsburgh, 11/13/13; Receptions: 3, two times, last vs. Pittsburgh, 11/3/13; Receiving Yards: 27, at Tennessee, 9/9/12; Receiving Long: 24, at Atlanta, 9/29/13.

#### **RIDLEY'S CAREER TOTALS** POSTSEASON

		RUSHING RECEIVING								G			
Year	Team	GP	GS	Att	Yds	Avg	Lg	TD	No	Yds	Avg	Lg	TD
2011	New England	1	0	4	21	5.3	11	0	1	4	4.0	4	0
2012	New England	2	1	33	152	4.7	23	1	1	13	13.0	13	3
2013	New England	2	0	19	69	3.6	10	2	0	0	0.0	0	0
NFL TOTALS 5 1 56 242 4.3 23 3								3	2	17	8.5	13	0

### Post-Season Single-Game Highs:

Attempts: 18, vs. Baltimore, 1/20/13; Yards: 82, vs. Houston, 1/13/13; Avg. (Min. 10 Att.): 5.5, vs. Houston, 1/13/13; Long: 23, vs. Houston, 1/13/13; Touchdowns: 2, vs. Indianapolis, 1/11/14; Receptions: 1, two times, last vs. Houston, 1/13/13; Receiving Yards: 13, vs. Houston, 1/13/13; Receiving Long: 13, vs. Houston, 1/13/13.

#### 51 Sean Spence - LB

HEIGHT – 5-11
WEIGHT – 231
COLLEGE – Miami (Fla.)
BORN – June 7, 1990
BIRTHPLACE – Miami, Fla.
HOW ACQUIRED – FA – '17
NFL EXPERIENCE – 7<sup>th</sup> year

PRO (50-20/3-1): Recipient of the Steelers' Ed Block Courage Award in 2014...signed by the Steelers on December 6, 2017...released by the Colts on October 3, 2017...signed by the Colts on September 13, 2017...released by the Colts on September 2, 2017...signed by the Colts to a one-year contract on March 19, 2017...signed by the Titans to a one-year contract on March 16, 2016...placed on the Steelers' Physically Unable to Perform (PUP) List on August 25, 2013 due to a knee injury...originally drafted by the Steelers in the third round (86th overall) of the 2012 NFL Draft.

2017 (3-0) (IND): Saw action in three games with the Indianapolis Colts.

2016 (15-6) (TEN): Saw action in 15 games with six starts at linebacker and finished third on the Titans' squad with 77 tackles...collected 3.0 sacks, eight quarterback pressures, 4 tackles for loss, three passes defensed and a forced fumble...ranked fifth on the team with seven special teams tackles...was inactive for one contest...tied for the team lead in tackles once (at MIA)...led or tied for the team lead in sacks twice (vs. CLE, at JAX)...led or tied for the team lead in special teams tackles three times...(vs. OAK, at MIA, vs. JAX)...tied for a career-high with 8 tackles at Miami (10/9/16) and at Detroit (9/18/16).

**2015** (15-4/2-0): Played in 15 regular-season games with four starts...inactive due to a hamstring injury 12/6 vs. Indianapolis...notched 34 tackles and one sack...recorded three special teams tackles during the regular season...saw action in both postseason contests.

2013 (0-0): Missed the entire season on the Steelers' PUP List due to a knee injury.

2012 (0-0): Missed the entire season on the Steelers' Reserve/Injured list due to a knee injury.

**COLLEGE:** Started 40-of-47 games at Miami (Fla.) (2008-11)...totaled 318 tackles, 47.0 TFLs, 10.5 sacks, caused four fumbles, recovered another, deflected nine passes and had a seven-yard interception return for a touchdown...became the first Hurricane to record 100 tackles in consecutive seasons (111 in 2010 and 106 in 2011) since 2003 (Jonathan Vilma)...is just one of six Hurricanes to ever record 100 tackles at least twice in a career...in 2011, he earned All-Atlantic Coast Conference first-team honors from the Atlantic Coast Sports Media Association...he was named the team's Most Valuable Player earned second-team All-ACC honors from the Atlantic Coast Sports Media Association in 2010...was a Freshman All-American selection by *The Sporting News* and *College Football News*, and he named the Atlantic Coast Conference Defensive Rookie of the Year by the Atlantic Coast Sports Media Association in 2008...majored in general studies.

**PERSONAL:** Attended Northwestern High School (Miami, Fla.)...in 2007, the team's national championship campaign, he delivered 123 tackles with two interceptions and 3.0 sacks...earned All-American honors from Prep State...added all-state accolades from the Florida Sportswriters Association and ranked sixth on the *Miami Herald* South Florida Top 25...selected to the *Atlanta Journal-Constitution* Super Southern 100 team...he competed in the inaugural Under-Armour All-Star game...during his junior campaign, the team compiled a 15-0 record, with the linebacker leading the state with 197 tackles that included 10.0 TFLs...son of Crystal and Samuel Spence...has one daughter, Summer Joy...Full name: Sean Ryan Christopher Spence.

		SPENCE'S 2017 GAME-BY-GAME STATISTICS											
Date	Opponent	GP	GS	JEN	AT	TOT	Sacks	Yds	Int/Yds	PD	FF	FR	
9/17	ARIZONA	1	0	0	0	0	0.0	0.0	0/0	0	0	0	
9/24	CLEVELAND	1	Õ	Ö	Ö	0	0.0	0.0	0/0	Ö	Õ	0	
10/1	at Seattle	1	0	0	0	0	0.0	0.0	0/0	0	0	0	
SEASON T		3	Ö	Ö	Ö	Ö	0.0	0.0	0/0	Ö	Ö	Ö	
				SPEN	ICE'S 2	016 G <i>A</i>	ME-BY-	SAME S	TATISTIC	S			
Date	Opponent	GP	GS	T	ΑT	TOT	Sacks	Yds	Int/Yds	PD	FF	FR	
9/11	MINNESOTA	1	0	1	1	2	0.0	0.0	0/0	0	0	0	
9/18	at Detroit	1	1	2	1	3	0.0	0.0	0/0	0	0	0	
9/25	OAKLAND	1	1	2	1	3	0.0	0.0	0/0	0	0	0	
10/2	at Houston	1	0	1	2	3	0.0	6.0	0/0	0	0	0	
10/9	at Miami	1	0	3	3	6	0.0	0.0	0/0	0	0	0	
10/16	CLEVELAND	1	0	4	0	4	1.0	2.0	0/0	0	0	0	
10/23	INDIANAPOLIS	1	0	4	0	4	0.0	0.0	0/0	0	0	0	
10/27	JACKSONVILLE	1	0	1	2	3	0.0	0.0	0/0	0	0	0	
11/6	at San Diego	1	1	4	2	6	0.0	0.0	0/0	0	0	0	
11/13	GREEN BAY	1	1	1	0	1	0.0	0.0	0/0	0	0	0	
11/20	at Indianapolis	1	0	0	1	1	0.0	0.0	0/0	0	0	0	
11/27	at Chicago	1	1	1	0	1	0.0	0.0	0/0	0	0	0	
12/11	DENVER	1	0	3	0	3	0.0	0.0	0/0	0	0	0	
12/24	at Jacksonville	1	1	5	0	5	1.0	5.0	0/0	0	0	0	
1/1	HOUSTON	1	0	3	2	5	1.0	15.0	0/0	0	1	0	
SEASON T	OTALS	15	6	35	15	50	3.0	22.0	0/0	0	1	0	

SPENCE'S 2015 GAME-BY-GAME STATISTICS													
Date	Opponent	GP	GS	Т	AT	TOT	Sacks	Yds	Int/Yds	PD	FF	FR	
9/10	at New England	1	0	0	0	0	0.0	0.0	0/0	0	0	0	
9/20	SAN FRANCISCO	1	0	0	1	1	0.0	0.0	0/0	0	0	0	
9/27	at St. Louis	1	1	2	3	5	0.0	0.0	0/0	0	0	0	
10/1	BALTIMORE	1	1	4	3	7	1.0	6.0	0/0	0	0	0	
10/12	at San Diego	1	1	8	0	8	0.0	0.0	0/0	0	0	0	
10/18	ARIZONA	1	1	4	0	4	0.0	0.0	0/0	0	0	0	
10/25	at Kansas City	1	0	0	0	0	0.0	0.0	0/0	0	0	0	
11/1	CINCINNATI	1	0	0	0	0	0.0	0.0	0/0	0	0	0	
11/8	OAKLAND	1	0	0	0	0	0.0	0.0	0/0	0	0	0	
11/15	CLEVELAND	1	0	4	0	4	0.0	0.0	0/0	0	0	0	
11/29	at Seattle	1	0	2	0	2	0.0	0.0	0/0	0	0	0	
12/6	INDIANAPOLIS					IN	IACTIVE						
12/13	at Cincinnati	1	0	0	0	0	0.0	0.0	0/0	0	0	0	
12/20	DENVER	1	0	1	0	1	0.0	0.0	0/0	0	0	0	
12/27	at Baltimore	1	0	1	0	1	0.0	0.0	0/0	0	0	0	
1/3	at Cleveland	1	0	1	0	1	0.0	0.0	0/0	0	0	0	
SEASO	N TOTALS	15	4	27	7	34	1.0	6.0	0/0	0	0	0	
POSTSE	ASON												
1/9	at Cincinnati	1	0	0	0	0	0.0	0.0	0/0	0	0	0	
1/17	at Denver	1	0	0	0	0	0.0	0.0	0/0	0	0	0	
.,	ASON TOTALS	2	ŏ	ŏ	ŏ	Ŏ	0.0	0.0	0/0	Ŏ	ŏ	ŏ	
				-		-			TATISTIC				
Date	Opponent	GP	GS	T	ΑT	TOT	Sacks	Yds	Int/Yds	PD	FF	FR	
9/7	CLEVELAND	1	0	0	0	0	0.0	0.0	0/0	0	0	0	
9/11	at Baltimore	1	0	0	0	0	0.0	0.0	0/0	0	0	0	
9/21	at Carolina	1	0	2	0	2	0.0	0.0	0/0	0	0	0	
9/28	TAMPA BAY	1	1	2	1	3	0.0	0.0	0/0	0	0	0	
10/5	at Jacksonville	1 1	1 1	3 2	3 3	6 5	0.0	0.0	0/0	1	0	0	
10/12	at Cleveland	•		2 5	ა 1		0.0	0.0	0/0	0	0	0	
10/20 10/26	HOUSTON INDIANAPOLIS	1 1	1 0	0	1	6 1	0.0 0.0	0.0 0.0	0/0 0/0	0	0	1 0	
11/2	BALTIMORE	1	0	1	1	2	0.0	0.0	0/0	0	0	0	
11/2	at N.Y. Jets	1	0	2	4	6	0.0	0.0	0/0	0	0	0	
11/3	at Tennessee	1	1	2	3	5	0.0	0.0	0/0	0	0	0	
11/30	NEW ORLEANS	1	Ó	1	1	2	0.0	0.0	0/0	0	0	0	
12/7	at Cincinnati	1	1	1	3	4	0.0	0.0	0/0	0	0	0	
12/14	at Atlanta	1	1	3	0	3	0.0	0.0	0/0	0	0	0	
12/21	KANSAS CITY	i	1	3	0	3	0.0	0.0	0/0	0	0	0	
12/21	CINCINNATI	1	1	2	2	4	1.0	7.0	0/0	0	0	0	
	N TOTALS	16	9	29	23	52	1.0	7.0	0/0	1	0	1	
DOCTOR	ACON												
POSTSE 1/3	BALTIMORE	1	1	1	1	2	1.0	13.0	0/0	0	1	0	
	ASON TOTALS	1	1	1	1	2	1.0	13.0	0/0	0	1	0	
100101	LAGON TOTALS	'	•	'	'	2	1.0	13.0	0/0	U		U	
	SPENCE'S CAREER TOTALS												
Year	Team	GP	GS	T	ΑT	TOT	Sacks	Yds	Int/Yds	PD	FF	FR	
2014	Pittsburgh	16	9	29	23	52	1.0	7.0	0/0	0	0	1	
2015	Pittsburgh	15	4	27	. 7	34	1.0	6.0	0/0	0	0	0	
2016	Tennessee	15	6	35	15	50	3.0	22.0	0/0	3		0	
NFL TO	IALS	46	19	93	41	134	5.0	35.0	0/0	3	1	1	

Career Special Teams Tackles (6): 3 in '14 and 3 in '15.

Regular-Season Single-Game Highs:
Total Tackles: 8, at San Diego, 10/12/15; Solo Tackles: 8, at San Diego, 10/12/15; Sacks: 1.0, five times, last vs. Houston, 1/1/17; Sack Yards: 15.0, vs. Houston, 1/1/17; Interceptions: N/A; Interception Yards: N/A; Passes Defensed: 1, three times, last vs. Green Bay, 11/13/16; Forced Fumbles: 1 vs. Houston, 1/1/17; Fumble Recoveries: 1, vs. Houston, 10/20/14.

#### **SPENCE'S CAREER TOTALS**

			POSTSEASON												
Year	Team	GP	GS	Т	ΑT	TOT	Sacks	Yds	Int/Yds	PD	FF	FR			
2014	Pittsburgh	1	1	1	1	2	1.0	13.0	0/0	0	1	0			
2015	Pittsburgh	2	0	0	0	0	0.0	0.0	0/0	0	0	0			
NFL TOTALS		3	1	1	1	2	1.0	13.0	0/0	0	1	0			



# **2017 Final Preseason**

# Statistics

- **♦** Statistics (Off./Def./Spec. Teams)
- ★ Starting Lineups



Won	3,	Lost	1
-----	----	------	---

8/11/2017 8/20/2017 8/26/2017 8/31/2017	W W L W	20- 12 17- 13 15- 19 17- 14			Atlanta F Indianap at Carolir	olis Colts na Panthers	0	
Total First Downs					PI	ttsburgh <b>62</b>	Op	ponent <b>78</b>
Rushing						25		20
Passing						31		48
Penalty						6		10
3rd Down: Made/Att						16/53		21/60
3rd Down Pct.						30.2%		35.0%
4th Down: Made/Att						0/2		2/5
4th Down Pct.						0.0%		40.0%
Possession Avg.						27:43		32:17
<b>Total Net Yards</b>						1105		1188
Avg. Per Game						276.3		297.0
Total Plays						238		263
Avg. Per Play						4.6		4.5
Net Yards Rushing						442		328
Avg. Per Game						110.5		82.0
Total Rushes						104		102
Net Yards Passing						663		860
Avg. Per Game						165.8		215.0
Sacked/Yards Lost						8/55		14/103
Gross Yards						718		963
Attempts/Completion	ıs					126/76 60.3%		147/87 59.2%
Completion Pct. Had Intercepted						60.3%		59.2% 7
Punts/Average						24/41.6	-	22/43.9
Net Punting Avg.						39.9	-	35.3
Penalties/Yards						24/217		28/234
Fumbles/Ball Lost						6/2		4/2
Touchdowns						7		5
Rushing						2		4
Passing						4		1
Returns						1		0
Score By Periods			Q1	Q2	Q3	Q4	ОТ	Pts
Team			3	26	19	21	0	69
Opponents			24	25	3	6	0	58
Scoring	TD	Ru	Pa	Rt	PAT	FG	2Pt	Pts
C.Boswell	0	0	0	0	6/7	7/7	0	27
J.Hunter	2	0	2	0	0/0	0/0	0	12
X.Grimble	1	0	1	0	0/0	0/0	0	6
C.Hamilton	1	0	1	0	0/0	0/0	0	6
T.Williams	1	0	0	1	0/0	0/0	0	6
T.Watson	1	1	0	0	0/0	0/0	0	6
J.Dobbs	1	1	0	0	0/0	0/0	0	6
Team	7 5	2 4	4 1	1 0	6/7	7/7	0	69 58
Opponents	-	-	-	-	4/5	8/9	U	58
2-Pt. Conversions: T	eam u/ C	, Oppone	ents: U/ (	J				

Rushing			No.	Yds		Avg	Long	TD
T.Watson			37	173		4.7	15t	1
J.Conner			24	124		5.2	19	0
K.Davis J.Dobbs			20 7	68 34		3.4 4.9	11 16	0 1
F.Toussaint			8	25		3.1	11	0
T.Williams			1	10		10.0	10	0
J.Smith-Schuster			1	9		9.0	9	0
R.Nix			1	2		2.0	2	0
M.Bryant			1	-1		-1.0	-1	0
B.Houston Team			4	-2 <b>442</b>		-0.5	2	0
Opponents			104 102	328		4.3 3.2	19 35	2 4
Opponents			102	320		3.2	33	4
Receiving			No.	Yds		Avg	Long	TD
M.Tucker			8	97		12.1	34	0
E.Rogers			8	68		8.5	15	0
M.Bryant C.Hamilton			7 6	43 123		6.1 20.5	23 44	0 1
J.Hunter			6	91		15.2	58t	2
T.Watson			6	47		7.8	22	0
J.Smith-Schuster			4	35		8.8	15	0
J.James			4	21		5.3	12	0
S.Coates			4	21		5.3	8	0
D.Johnson			3	36		12.0	18	0
X.Grimble			3	26		8.7	10t	1
J.McGee			3	13		4.3	9	0
D.Heyward-Bey			3	12		4.0	6	0
K.Davis A.Brown			3 2	9 28		3.0 14.0	9 15	0
C.Severin			2	24		12.0	14	0
F.Toussaint			2	11		5.5	8	0
P.Odom			1	10		10.0	10	0
J.Conner			1	3		3.0	3	0
D.Ayers			0	0		0	0	0
Team			76	718		9.4	58t	4
Opponents			87	963		11.1	55	1
Interceptions			No.	Yds		Avg	Long	TD
Interceptions J.Dangerfield			<b>No.</b> 2	<b>Yds</b> 19		<b>Avg</b> 9.5	Long 18	<b>TD</b> 0
J.Dangerfield A.Moats			2	19 20		9.5 20.0	18 20	0
J.Dangerfield A.Moats R.Shazier			2 1 1	19 20 12		9.5 20.0 12.0	18 20 12	0 0 0
J.Dangerfield A.Moats R.Shazier M.Golden			2 1 1	19 20 12 7		9.5 20.0 12.0 7.0	18 20 12 7	0 0 0
J.Dangerfield A.Moats R.Shazier M.Golden M.Galambos			2 1 1 1 1	19 20 12 7 0		9.5 20.0 12.0 7.0 0.0	18 20 12 7 0	0 0 0 0
J.Dangerfield A.Moats R.Shazier M.Golden M.Galambos J.Hagen			2 1 1 1 1	19 20 12 7 0		9.5 20.0 12.0 7.0 0.0 0.0	18 20 12 7 0	0 0 0 0 0
J.Dangerfield A.Moats R.Shazier M.Golden M.Galambos			2 1 1 1 1	19 20 12 7 0		9.5 20.0 12.0 7.0 0.0	18 20 12 7 0	0 0 0 0
J.Dangerfield A.Moats R.Shazier M.Golden M.Galambos J.Hagen Team Opponents	No	Vde	2 1 1 1 1 1 7 6	19 20 12 7 0 0 58 61	TR	9.5 20.0 12.0 7.0 0.0 0.0 8.3 10.2	18 20 12 7 0 0 20 27	0 0 0 0 0 0 0
J.Dangerfield A.Moats R.Shazier M.Golden M.Galambos J.Hagen Team Opponents	<b>No</b> 24	<b>Yds</b> 998	2 1 1 1 1 1 7 6	19 20 12 7 0 0 58 61	<b>TB</b>	9.5 20.0 12.0 7.0 0.0 0.0 <b>8.3</b> 10.2	18 20 12 7 0 0 20 27	0 0 0 0 0 0 0
J.Dangerfield A.Moats R.Shazier M.Golden M.Galambos J.Hagen Team Opponents	No 24 <b>24</b>	Yds 998 998	2 1 1 1 1 7 6 Avg 41.6	19 20 12 7 0 0 58 61	<b>ТВ</b> 0 <b>0</b>	9.5 20.0 12.0 7.0 0.0 0.0 8.3 10.2	18 20 12 7 0 0 20 27	0 0 0 0 0 0 0
J.Dangerfield A.Moats R.Shazier M.Golden M.Galambos J.Hagen Team Opponents  Punting J.Berry	24	998	2 1 1 1 1 1 7 6	19 20 12 7 0 0 58 61 <b>Net</b> 39.9	0	9.5 20.0 12.0 7.0 0.0 0.0 <b>8.3</b> 10.2	18 20 12 7 0 0 20 27 Lg 55	0 0 0 0 0 0 0 0
J.Dangerfield A.Moats R.Shazier M.Golden M.Galambos J.Hagen Team Opponents  Punting J.Berry Team Opponents	24 <b>24</b>	998 <b>998</b> <b>965</b>	2 1 1 1 1 1 7 6 <b>Avg</b> 41.6 43.9	19 20 12 7 0 58 61 Net 39.9 39.9 35.3	0 <b>0</b>	9.5 20.0 12.0 7.0 0.0 0.0 8.3 10.2 In 12 12	18 20 12 7 0 20 27 Lg 55 55 56	0 0 0 0 0 0 0 0 0 0
J.Dangerfield A.Moats R.Shazier M.Golden M.Galambos J.Hagen Team Opponents  Punting J.Berry Team Opponents  Punt Returns	24 <b>24</b>	998 <b>998</b> <b>965</b>	2 1 1 1 1 7 6 Avg 41.6 41.6 43.9	19 20 12 7 0 58 61  Net 39.9 35.3	0 <b>0</b>	9.5 20.0 12.0 7.0 0.0 0.0 8.3 10.2 In 12 12 3	18 20 12 7 0 0 20 27 Lg 55 55	0 0 0 0 0 0 0 0 0 0 1
J.Dangerfield A.Moats R.Shazier M.Golden M.Galambos J.Hagen Team Opponents  Punting J.Berry Team Opponents  Punt Returns T.Williams	24 <b>24</b>	998 <b>998</b> <b>965</b>	2 1 1 1 1 1 7 6 <b>Avg</b> 41.6 43.9	19 20 12 7 0 58 61 Net 39.9 39.9 35.3	0 <b>0</b>	9.5 20.0 12.0 7.0 0.0 0.0 8.3 10.2 In 12 12	18 20 12 7 0 0 20 27 Lg 55 55 56	0 0 0 0 0 0 0 0 0 0
J.Dangerfield A.Moats R.Shazier M.Golden M.Galambos J.Hagen Team Opponents  Punting J.Berry Team Opponents  Punt Returns T.Williams E.Rogers	24 <b>24</b>	998 <b>998</b> <b>965</b>	2 1 1 1 1 1 7 6 Avg 41.6 41.6 43.9	19 20 12 7 0 58 61 Net 39.9 35.3 Yds 87	0 <b>0</b>	9.5 20.0 12.0 7.0 0.0 0.0 8.3 10.2 In 12 12 3	18 20 12 7 0 0 20 27 Lg 55 55 56	0 0 0 0 0 0 0 0 0 0 1 TD
J.Dangerfield A.Moats R.Shazier M.Golden M.Galambos J.Hagen Team Opponents  Punting J.Berry Team Opponents  Punt Returns T.Williams	24 <b>24</b>	998 <b>998</b> <b>965</b>	2 1 1 1 1 1 7 6 <b>Avg</b> 41.6 41.6 43.9	19 20 12 7 0 0 58 61  Net 39.9 39.9 35.3  Yds 87	0 <b>0</b>	9.5 20.0 12.0 7.0 0.0 8.3 10.2 In 12 12 3 Avg 12.4 6.3	18 20 12 7 0 0 20 27 Lg 55 55 56 Long 64t 9	0 0 0 0 0 0 0 0 0 1 TD 1
J.Dangerfield A.Moats R.Shazier M.Golden M.Galambos J.Hagen Team Opponents  Punting J.Berry Team Opponents  Punt Returns T.Williams E.Rogers D.Ayers J.Haden C.Sutton	24 <b>24</b>	998 <b>998</b> <b>965</b>	2 1 1 1 1 1 7 6 Avg 41.6 41.6 43.9 Ret FC 7 2 3 0 2 0 0 1	19 20 12 7 0 0 58 61  Net 39.9 35.3  Yds 87 19 23 0 0	0 <b>0</b>	9.5 20.0 12.0 7.0 0.0 0.0 8.3 10.2 In 12 12 3 Avg 12.4 6.3 11.5 0.0 0	18 20 12 7 0 0 20 27 Lg 55 55 56 Long 64t 9 20 0	0 0 0 0 0 0 0 0 1 TD 1 0 0
J.Dangerfield A.Moats R.Shazier M.Golden M.Galambos J.Hagen Team Opponents  Punting J.Berry Team Opponents  Punt Returns T.Williams E.Rogers D.Ayers J.Haden C.Sutton Team	24 <b>24</b>	998 <b>998</b> <b>965</b>	2 1 1 1 1 1 7 6 <b>Avg</b> 41.6 41.6 43.9 <b>Ret FC</b> 7 2 3 0 2 0 2 0 0 1 14 3	19 20 12 7 0 0 58 61 Net 39.9 35.3 Yds 87 19 23 0 0 129	0 <b>0</b>	9.5 20.0 12.0 7.0 0.0 0.0 <b>8.3</b> 10.2 In 12 12 3 Avg 12.4 6.3 11.5 0.0 9.2	18 20 12 7 0 0 20 27 Lg 55 56 Long 64t 9 20 0 64t	0 0 0 0 0 0 0 0 0 1 TD 1 0 0 0
J.Dangerfield A.Moats R.Shazier M.Golden M.Galambos J.Hagen Team Opponents  Punting J.Berry Team Opponents  Punt Returns T.Williams E.Rogers D.Ayers J.Haden C.Sutton	24 <b>24</b>	998 <b>998</b> <b>965</b>	2 1 1 1 1 1 7 6 Avg 41.6 41.6 43.9 Ret FC 7 2 3 0 2 0 0 1	19 20 12 7 0 0 58 61  Net 39.9 35.3  Yds 87 19 23 0 0	0 <b>0</b>	9.5 20.0 12.0 7.0 0.0 0.0 8.3 10.2 In 12 12 3 Avg 12.4 6.3 11.5 0.0 0	18 20 12 7 0 0 0 27 27 Lg 555 556 Long 64t 9 20 0 0	0 0 0 0 0 0 0 0 1 TD 1 0 0
J.Dangerfield A.Moats R.Shazier M.Golden M.Galambos J.Hagen Team Opponents  Punting J.Berry Team Opponents  Punt Returns T.Williams E.Rogers D.Ayers J.Haden C.Sutton Team	24 <b>24</b>	998 <b>998</b> <b>965</b>	2 1 1 1 1 1 7 6 <b>Avg</b> 41.6 41.6 43.9 <b>Ret FC</b> 7 2 3 0 2 0 2 0 0 1 14 3	19 20 12 7 0 0 58 61 Net 39.9 35.3 Yds 87 19 23 0 0 129	0 <b>0</b>	9.5 20.0 12.0 7.0 0.0 0.0 <b>8.3</b> 10.2 In 12 12 3 Avg 12.4 6.3 11.5 0.0 9.2	18 20 12 7 0 0 20 27 Lg 55 56 Long 64t 9 20 0 64t	0 0 0 0 0 0 0 0 0 1 TD 1 0 0 0
J.Dangerfield A.Moats R.Shazier M.Golden M.Galambos J.Hagen Team Opponents  Punting J.Berry Team Opponents  Punt Returns T.Williams E.Rogers D.Ayers J.Haden C.Sutton Team Opponents	24 <b>24</b>	998 <b>998</b> <b>965</b>	2 1 1 1 1 7 6 Avg 41.6 41.6 43.9 Ret FC 7 2 3 0 2 0 2 0 0 1 1 14 3 10 9	19 20 12 7 0 0 58 61 Net 39.9 35.3 Yds 87 19 23 0 0 129 40	0 <b>0</b>	9.5 20.0 12.0 7.0 0.0 0.0 8.3 10.2 In 12 12 3 Avg 12.4 6.3 11.5 0.0 9.2 4.0	18 20 12 7 0 0 20 27 Lg 55 55 56 Long 64t 9 20 0 0 64t 16	0 0 0 0 0 0 0 0 1 TD 1 0 0 0 0
J.Dangerfield A.Moats R.Shazier M.Golden M.Galambos J.Hagen Team Opponents  Punting J.Berry Team Opponents  Punt Returns T.Williams E.Rogers D.Ayers J.Haden C.Sutton Team Opponents  Kickoff Returns K.Davis J.Haden	24 <b>24</b>	998 <b>998</b> <b>965</b>	2 1 1 1 1 7 6 8 41.6 41.6 43.9 Ret FC 7 2 3 0 2 0 2 0 2 0 0 1 14 3 10 9	19 20 12 7 0 0 58 61 Net 39.9 35.3 Yds 87 19 23 0 0 129 40 Yds 109 0	0 <b>0</b>	9.5 20.0 12.0 7.0 0.0 0.0 8.3 10.2 In 12 12 3 Avg 12.4 6.3 11.5 0.0 9.2 4.0	18 20 12 7 0 0 20 27 Lg 555 56 Long 64t 9 20 0 64t 16 Long 21 0	0 0 0 0 0 0 0 0 0 0 0 1 1 1 0 0 0 0 0 0
J.Dangerfield A.Moats R.Shazier M.Golden M.Galambos J.Hagen Team Opponents  Punting J.Berry Team Opponents  Punt Returns T.Williams E.Rogers D.Ayers J.Haden C.Sutton Team Opponents  Kickoff Returns K.Davis J.Haden M.Tucker	24 <b>24</b>	998 <b>998</b> <b>965</b>	2 1 1 1 1 1 7 6 Avg 41.6 41.6 43.9 Ret FC 7 2 3 0 2 0 0 1 14 3 10 9	19 20 12 7 0 0 58 61  Net 39.9 39.9 35.3  Yds 87 19 23 0 0 129 40  Yds 109 0 50	0 <b>0</b>	9.5 20.0 12.0 7.0 0.0 0.0 8.3 10.2 In 12 12 3 12.4 6.3 11.5 0.0 0 9.2 4.0 Avg 18.2 2 0.0 25.0	18 20 12 7 0 0 20 27 Lg 55 56 Long 64t 9 20 0 64t 16 Long 21 0 29	0 0 0 0 0 0 0 0 0 0 1 1 TD 1 0 0 0 0 0 0 0 0 0 0 0 0 0 0 0 0 0 0 0
J.Dangerfield A.Moats R.Shazier M.Golden M.Galambos J.Hagen Team Opponents  Punting J.Berry Team Opponents  Punt Returns T.Williams E.Rogers D.Ayers J.Haden C.Sutton Team Opponents  Kickoff Returns K.Davis J.Haden M.Tucker F.Toussaint	24 <b>24</b>	998 <b>998</b> <b>965</b>	2 1 1 1 1 1 7 6 Avg 41.6 41.6 43.9 Ret FC 7 2 3 0 2 0 0 1 1 1 1 3 0 0 0 0 0 0 0 0 0 0 0 0 0	19 20 12 7 0 0 58 61  Net 39.9 35.3  Yds 87 19 23 0 0 129 40  Yds 109 0 50 24	0 <b>0</b>	9.5 20.0 12.0 7.0 0.0 0.0 8.3 10.2 In 12 12 3 Avg 12.4 6.3 11.5 0.0 0 9.2 4.0 Avg 18.2 0.0 0.0 0.0 0.0 0.0 0.0 0.0 0.0 0.0 0	18 20 12 7 0 0 27 Lg 55 55 56 Long 64t 9 20 0 64t 16 Long 21 0 29 24	0 0 0 0 0 0 0 0 0 0 0 1 1 7 0 0 0 0 0 0
J.Dangerfield A.Moats R.Shazier M.Golden M.Galambos J.Hagen Team Opponents  Punting J.Berry Team Opponents  Punt Returns T.Williams E.Rogers D.Ayers J.Haden C.Sutton Team Opponents  Kickoff Returns K.Davis J.Haden M.Tucker F.Toussaint J.Shepherd	24 <b>24</b>	998 <b>998</b> <b>965</b>	2 1 1 1 1 1 7 6 41.6 41.6 43.9 Ret FC 7 2 3 0 2 0 2 0 0 1 1 14 3 10 9	19 20 12 7 0 0 58 61 Net 39.9 35.3 Yds 87 19 23 0 0 129 40 Yds 109 0 50 24 19	0 <b>0</b>	9.5 20.0 12.0 0.0 0.0 0.0 8.3 10.2 ln 122 12 3 3 11.5 0.0 9.2 4.0 4.0 25.0 24.0 19.0	18 20 12 7 0 0 20 27 Lg 55 55 6 Long 64t 9 20 0 64t 16 Long 21 0 29 24 19	0 0 0 0 0 0 0 0 0 0 0 1 1 7 0 0 0 0 0 0
J.Dangerfield A.Moats R.Shazier M.Golden M.Galambos J.Hagen Team Opponents  Punting J.Berry Team Opponents  Punt Returns T.Williams E.Rogers D.Ayers J.Haden C.Sutton Team Opponents  Kickoff Returns K.Davis J.Haden M.Tucker F.Toussaint J.Shepherd C.Hamilton	24 <b>24</b>	998 <b>998</b> <b>965</b>	2 1 1 1 1 7 6 8 41.6 41.6 43.9 Ret FC 7 2 3 0 2 0 2 0 0 1 1 14 3 10 9	19 20 12 7 0 0 58 61 Net 39.9 35.3 Yds 87 19 23 0 0 129 40 Yds 109 0 50 24 19 19	0 <b>0</b>	9.5 20.0 12.0 7.0 0.0 0.0 8.3 10.2 12 12 3 Avg 12.4 6.3 11.5 0.0 9.2 4.0 Avg 18.2 0.0 25.0 24.0 19.0	18 20 12 7 0 0 20 27 Lg 555 56 Long 64t 9 20 0 64t 16 Long 21 0 29 24 19 19	0 0 0 0 0 0 0 0 0 0 1 1 1 0 0 0 0 0 0 0
J.Dangerfield A.Moats R.Shazier M.Golden M.Galambos J.Hagen Team Opponents  Punting J.Berry Team Opponents  Punt Returns T.Williams E.Rogers D.Ayers J.Haden C.Sutton Team Opponents  Kickoff Returns K.Davis J.Haden M.Tucker F.Toussaint J.Shepherd	24 <b>24</b>	998 <b>998</b> <b>965</b>	2 1 1 1 1 1 7 6 41.6 41.6 43.9 Ret FC 7 2 3 0 2 0 2 0 0 1 1 14 3 10 9	19 20 12 7 0 0 58 61 Net 39.9 35.3 Yds 87 19 23 0 0 129 40 Yds 109 0 50 24 19	0 <b>0</b>	9.5 20.0 12.0 0.0 0.0 0.0 8.3 10.2 ln 122 12 3 3 11.5 0.0 9.2 4.0 4.0 25.0 24.0 19.0	18 20 12 7 0 0 20 27 Lg 55 55 6 Long 64t 9 20 0 64t 16 Long 21 0 29 24 19	0 0 0 0 0 0 0 0 0 0 0 1 1 7 0 0 0 0 0 0
J.Dangerfield A.Moats R.Shazier M.Golden M.Galambos J.Hagen Team Opponents  Punting J.Berry Team Opponents  Punt Returns T.Williams E.Rogers D.Ayers J.Haden C.Sutton Team Opponents  Kickoff Returns K.Davis J.Haden M.Tucker F.Toussaint J.Shepherd C.Hamilton Team Opponents	24 <b>24</b>	998 998 965	2 1 1 1 1 1 7 6 <b>Avg</b> 41.6 41.6 43.9 <b>Ret FC</b> 7 2 3 0 2 0 0 1 1 14 3 10 9	19 20 12 7 0 0 58 61 Net 39.9 35.3 Yds 87 19 23 0 0 129 40 Yds 109 0 50 24 19 19 19 221 340	0 0 0 3	9.5 20.0 12.0 0.0 0.0 8.3 10.2 ln 122 12 3 3 Avg 12.4 6.3 11.5 0.0 9.2 4.0 4.0 25.0 24.0 19.0 19.0 19.0 15.8 20.0	18 20 12 7 0 0 20 27 Lg 55 56 Long 64t 9 20 0 64t 16 Long 21 0 29 24 19 19 19 29 34	0 0 0 0 0 0 0 0 0 0 1 1 7 0 0 0 0 0 0 0
J.Dangerfield A.Moats R.Shazier M.Golden M.Galambos J.Hagen Team Opponents  Punting J.Berry Team Opponents  Punt Returns T.Williams E.Rogers D.Ayers J.Haden C.Sutton Team Opponents  Kickoff Returns K.Davis J.Haden M.Tucker F.Toussaint J.Shepherd C.Hamilton Team Opponents	24 <b>24</b>	998 998 965 F	2 1 1 1 1 7 6 <b>Avg</b> 41.6 41.6 43.9 <b>Ret FC</b> 7 2 3 0 2 0 0 1 14 3 10 9 <b>No.</b> 6 3 2 1 1 1 14 17 20-29	19 20 12 7 7 0 0 58 86 61 Net 39.9 35.3 Yds 87 19 23 0 0 129 40 Yds 109 0 50 24 19 19 221 340 30-3	0 0 3 3	9.5 20.0 12.0 0.0 0.0 0.0 8.3 10.2 In 12 12 3 Avg 12.4 6.3 11.5 0.0 9.2 4.0 Avg 18.2 0.0 25.0 24.0 19.0 19.0 19.0 19.0 19.0 19.0 19.0 19	18 20 12 7 0 0 20 27 Lg 55 56 Long 64t 9 20 0 64t 16 Long 21 0 29 24 19 19 29 34	0 0 0 0 0 0 0 0 0 0 0 0 0 0 0 0 0 0 0
J.Dangerfield A.Moats R.Shazier M.Golden M.Galambos J.Hagen Team Opponents  Punting J.Berry Team Opponents  Punt Returns T.Williams E.Rogers D.Ayers J.Haden C.Sutton Team Opponents  Kickoff Returns K.Davis J.Haden M.Tucker F.Toussaint J.Shepherd C.Hamilton Team Opponents	24 <b>24</b>	998 998 965	2 1 1 1 1 1 7 6 <b>Avg</b> 41.6 41.6 43.9 <b>Ret FC</b> 7 2 3 0 2 0 0 1 1 14 3 10 9	19 20 12 7 0 0 0 58 61 Net 39.9 35.3 Yds 87 19 23 0 0 129 40 Yds 109 221 340 30-3 44	0 0 0 3	9.5 20.0 12.0 7.0 0.0 0.0 8.3 10.2 In 12 12 3 3 Avg 12.4 6.3 11.5 0.0 9.2 4.0 4.0 19.0 19.0 19.0 19.0 19.0 19.0 19.0 19	18 20 12 7 0 0 20 27 Lg 55 56 Long 64t 9 20 0 64t 16 Long 21 0 29 24 19 19 19 29 34	0 0 0 0 0 0 0 0 0 0 1 1 7 0 0 0 0 0 0 0
J.Dangerfield A.Moats R.Shazier M.Golden M.Galambos J.Hagen Team Opponents  Punting J.Berry Team Opponents  Punt Returns T.Williams E.Rogers D.Ayers J.Haden C.Sutton Team Opponents  Kickoff Returns K.Davis J.Haden M.Tucker F.Toussaint J.Shepherd C.Hamilton Team Opponents	24 <b>24</b>	998 998 965 , f	2 1 1 1 1 1 7 6 Avg 41.6 41.6 43.9 Ret FC 7 2 3 0 2 0 2 0 0 1 14 3 10 9 No. 6 3 2 1	19 20 12 7 0 0 58 61 Net 39.9 35.3 Yds 87 19 23 0 0 129 40 Yds 109 0 50 24 19 19 19 221 340 30-3	0 0 3 3 39 4	9.5 20.0 12.0 7.0 0.0 0.0 8.3 10.2 In 12.4 6.3 11.5 0 9.2 4.0 25.0 24.0 19.0 19.0 19.0 15.8 20.0	18 20 12 7 0 0 27 Lg 55 55 56 Long 64t 9 20 0 64t 16 Long 21 0 29 24 19 19 29 34	0 0 0 0 0 0 0 0 1 1 0 0 0 0 0 0 0 0 0 0

Fumbles Lost: B.Roethlisberger 1, C.Hamilton 1 **Total: 2**Opponent Fumble Recoveries: L.Fort 1, M.Hilton 1 **Total: 2** 

Passing	Att	Cmp	Yds	Cmp%	Yds/Att	TD	TD%	Int	Int%	Long	Sack	Lost	Rating
J.Dobbs	64	38	406	59.4%	6.3	2	3.1%	3	4.7%	58t	6/	43	68.9
L.Jones	37	25	191	67.6%	5.2	1	2.7%	2	5.4%	22	1/	8	66.4
B.Roethlisberger	9	6	73	66.7%	8.1	0	0.0%	0	0.0%	15	1/	4	91.4
B.Houston	16	7	48	43.8%	3.0	1	6.3%	1	6.3%	14	0/	0	45.8
Team	126	76	718	60.3%	5.7	4	3.2%	6	4.8%	58t	8/	55	66.8
Opponents	147	87	963	59.2%	6.6	1	0.7%	7	4.8%	55	14/	103	61.1

Sacks: A.Moats 3.0, A.Chickillo 2.0, M.Hilton 2.0, T.Watt 2.0, F.Huguenin 2.0, J.Harrison 1.5, R.Philon 1.0, V.Williams 0.5 **Team: 14.0, Opponents: 8.0** 

### 2017 Preseason Defensive and Special Teams Stats

## **2017 Preseason Starting Lineups**

<u>Date</u>	<u>Opponent</u>	<u>WR</u>	<u>LT</u>	<u>LG</u>	<u>C</u>	<u>RG</u>	<u>RT</u>	<u>TE</u>	<u>WR</u>	<u>QB</u>	<u>RB</u>	<u>FB</u>
11-Aug	at NYG	Heyward-Bey	Hubbard	Foster	Finney	DeCastro	Gilbert	James	Smith-Shuster	Dobbs	Toussaint	Johnson (TE)
20-Aug	ATL	Bryant	Villanueva	Foster	Finney	DeCastro	Gilbert	James	Heyward-Bey	Dobbs	Toussaint	Nix
26-Aug	IND	Brown	Villanueva	Foster	Finney	DeCastro	Gilbert	James	Bryant	Roethlisberger	K.Davis	Johnson (FB)
31-Aug	at CAR	Heyward-Bey	Hooks	Milton	Finney	Hubbard	Gilbert	James	Rogers	Jones	Watson	Hunter (WR)
Data	Onnonent	15	NIT	DE	LOLD	IIID	DII D	DOI D	LCD	DCD	cc	FC.
<u>Date</u>	Opponent	<u>LE</u> .	<u>NT</u>	<u>RE</u>	<u>LOLB</u>	<u>LILB</u>	RILB	ROLB	<u>LCB</u>	RCB	<u>SS</u>	<u>FS</u>
11-Aug	at NYG	Heyward	Hargrave	Tuitt	Matakevich	Moats	Williams	Watt	Sensabaugh	Cockrell	Golden	Dangerfield
20-Aug	ATL	Heyward	Hargrave	Tuitt	Chickillo	Matakevich	Williams	Watt	Burns	Cockrell	Hilton	Golden
26-Aug	IND	Heyward	Hargrave	Tuitt	Dupree	Shazier	Williams	Watt	Burns	Cockrell	S.Davis	Golden
31-Aug	at CAR	Alualu	Hargrave	Hooks	Watt	Matakevich	Williams	Dupree	Burns	Cockrell	S.Davis	Golden



# 2017 Final Regular-Season

Statistics

- ♦ Statistics (Offense/Def./Spec. Teams)
- **♦ Starting Lineups, Player Participation**
- Individual Highs
- Drive Engineering, Scoring Drives
- → Third/Fourth Down Conversions



#### Pittsburgh Steelers / Week 17 / Through Sunday, December 31, 2017 / Regular Season

Won 13, Lost 3									Rushing			No.	Yds		Avg	Long	TD
									L.Bell			321	1291		4.0	27	9
									J.Conner			32	144		4.5	23	0
9/10/2017	W	21- 18		а	t Clevela	nd Browns			S.Ridley			26	108		4.2	21	1
9/17/2017	W	26-9		Ν	/linnesota	a Vikings			B.Roethlisberger			28	47		1.7	14	0
9/24/2017	L	17- 23			t Chicago	-			D.Heyward-Bey			2	32		16.0	29t	1
10/1/2017	W	26- 9				re Ravens											
10/8/2017	Ĺ	9- 30				lle Jaguars			F.Toussaint			6	25		4.2	7	0
10/3/2017	W					•			M.Bryant			6	22		3.7	13	0
		19- 13				City Chief	5		T.Watson			5	8		1.6	3	0
10/22/2017	W	29- 14			Cincinnati				R.Nix			3	0		0.0	1t	1
10/29/2017	W	20- 15			t Detroit				L.Jones			8	-10		-1.3	0	0
11/12/2017	W	20- 17				polis Colts			Team			437	1667		3.8	29t	12
11/16/2017	W	40- 17		Т	ennesse	e Titans			Opponents			385	1693		4.4	90t	14
11/26/2017	W	31- 28			Green Bay	y Packers											
12/4/2017	W	23- 20		а	t Cincinn	ati Bengals	6										
12/10/2017	W	39- 38		Е	Baltimore	Ravens			Receiving			No.	Yds		Avg	Long	TD
12/17/2017	L	24- 27				and Patriot	s		A.Brown			101	1533		15.2	57	9
12/25/2017	w	34- 6			t Houston		•		L.Bell			85	655		7.7	42	2
12/31/2017	W	28- 24			Cleveland				J.Smith-Schuster			58	917		15.8	97t	7
12/31/2017	vv	20- 24					_		M.Bryant			50	603		12.1	51	3
					Pit	tsburgh	Op	ponent	*								
Total First Downs						348		270	J.James			43	372		8.7	32	3
Rushing						96		89	E.Rogers			18	149		8.3	18t	1
Passing						217		157	V.McDonald			14	188		13.4	28	1
Penalty						35		24	X.Grimble			5	32		6.4	12	1
3rd Down: Made/Att						92/209	-	72/199	J.Hunter			4	23		5.8	7	1
3rd Down Pct.						44.0%		36.2%	D.Heyward-Bey			2	47		23.5	44	0
4th Down: Made/Att						3/8		6/19	F.Toussaint			2	9		4.5	7	0
4th Down Pct.						37.5%		31.6%	R.Nix			2	6		3.0	5	1
									J.Conner			0	0		0	0	0
Possession Avg.						31:56		28:04	Team			384	4534		11.8	97t	29
Total Net Yards						6047		4910				297	3610		12.2	75t	20
Avg. Per Game						377.9		306.9	Opponents			297	3010		12.2	751	20
Total Plays						1051		940									
Avg. Per Play						5.8		5.2	Interceptions			No.	Yds		Ava	Long	TD
Net Yards Rushing						1667		1693							Avg	Long	
Avg. Per Game						104.2		105.8	S.Davis			3	76		25.3	41	0
Total Rushes						437		385	R.Shazier			3	2		0.7	2	0
Net Yards Passing						4380		3217	M.Hilton			2	45		22.5	26	0
Avg. Per Game						273.8		201.1	C.Sensabaugh			1	32		32.0	32	0
									T.Watt			1	17		17.0	17	0
Sacked/Yards Lost						24/154	;	56/393	V.Williams			1	13		13.0	13	0
Gross Yards						4534		3610	J.Haden			1	1		1.0	1	0
Attempts/Completion	ns				5	90/384		99/297	J.Wilcox			1	0		0.0	0	0
Completion Pct.						65.1%		59.5%	A.Burns			1	0		0.0	Ö	Ö
Had Intercepted						15		16	R.Golden			1	-1		-1.0	-1	0
Punts/Average						64/43.2	7	77/45.1				1	-1 -1		-1.0	-1 -1	0
Net Punting Avg.						39.8		42.4	W.Gay			-					
Penalties/Yards					1	01/896	110	0/1041	Team			16	184		11.5	41	0
Fumbles/Ball Lost						15/5		19/6	Opponents			15	152		10.1	51t	2
Touchdowns						43		36									
																	_
Rushing						12		14	Punting	No	Yds	Avg	Net	TB	ln	Lg	В
Passing						29		20	J.Berry	64	2763	43.2	39.8	2	26	62	0
Returns						2		2	Team	64	2763	43.2	39.8	2	26	62	0
Score By Periods			Q1	Q2	Q3	Q4	ОТ	Pts	Opponents	77	3469	45.1	42.4	0	30	62	1
Team			79	137	87	103	0	406									
Opponents			65	84	91	62	6	308									
Scoring	TD	Ru	Pa	Rt	PAT	FG	2Pt	Pts	Punt Returns		Re	t FC	Yds		Avg	Long	TD
•	0			0					E.Rogers		19	10	146		7.7	27	0
C.Boswell		0	0		37/39	35/38	0	142	A.Brown		11	10	61		5.5	16	0
L.Bell	11	9	2	0	0/0	0/0	0	66	Team		30	20	207		6.9	27	0
A.Brown	9	0	9	0	0/0	0/0	1	56	Opponents		23	24	177		7.7	32	0
J.Smith-Schuster	8	0	7	1	0/0	0/0	0	48	Орроненка						• • • •	02	·
M.Bryant	3	0	3	0	0/0	0/0	1	20									
J.James	3	0	3	0	0/0	0/0	0	18	Kickoff Returns			No.	Yds		Avg	Long	TD
R.Nix	2	1	1	0	0/0	0/0	0	12	J.Smith-Schuster			9	240		26.7	96t	1
X.Grimble	1	0	1	0	0/0	0/0	Ō	6	M.Bryant			9	151		16.8	38	0
D.Heyward-Bey	1	1	0	0	0/0	0/0	Ō	6				7					
S.Ridley	1	1	0	0	0/0	0/0	0	6	T.Watson				140		20.0	25	0
V.McDonald	1	0	1	0	0/0	0/0	0	6	F.Toussaint			6	94		15.7	23	0
									R.Golden			1	5		5.0	5	0
J.Hunter	1	0	1	0	0/0	0/0	0	6	X.Grimble			1	0		0.0	0	0
E.Rogers	1	0	1	0	0/0	0/0	0	6	Team			33	630		19.1	96t	1
A.Chickillo	1	0	0	1	0/0	0/0	0	6	Opponents			43	906		21.1	40	0
Team	43	12	29	2	37/39	35/38	2	406	1								
	36	14	20	2	28/31	20/24	2	308									
Opponents									Field Goals		1-19	20-29	30-	39	40-	49	50+
• •	eam 2/ 4	, Oppon	ents. 2/ 4	+											70-		
2-Pt. Conversions: T					Dunree 6	0 M Hilton	140 T	Alualu	C.Boswell		0/0	10/10	12/		9/	10	4/4
2-Pt. Conversions: T Sacks: C.Heyward 1	2.0, V.W	illiams 8.	.0, T.Wat	tt 7.0, B.					C.Boswell <b>Team</b>		0/0			14	9/		4/ 4 <b>4/ 4</b>
2-Pt. Conversions: T Sacks: C.Heyward 1 4.0, A.Chickillo 3.0, 9	2.0, V.W S.Tuitt 3.	illiams 8. 0, J.Harg	.0, T.Wat grave 2.0	tt 7.0, B. ), L.Walt	on 2.0, S	Davis 1.0,			Team		0/ 0 <b>0/ 0</b>	10/ 10 <b>10/ 10</b>	12/ <b>12/</b>	14 <b>14</b>	9/ <b>9/</b>	10	4/ 4
2-Pt. Conversions: T Sacks: C.Heyward 1	2.0, V.W S.Tuitt 3.	illiams 8. 0, J.Harg	.0, T.Wat grave 2.0	tt 7.0, B. ), L.Walt	on 2.0, S	Davis 1.0,					0/0	10/ 10	12/ <b>12/</b>	14	9/	10	

Fumbles Lost: L.Bell 2, L.Jones 1, E.Rogers 1, B.Roethlisberger 1 **Total: 5**Opponent Fumble Recoveries: A.Burns 2, M.Mitchell 1, C.Heyward 1, R.Shazier 1, B.Dupree 1 **Total: 6** 

Passing	Att	Cmp	Yds	Cmp%	Yds/Att	TD	TD%	Int	Int%	Long	Sack	Lost	Rating
B.Roethlisberger	561	360	4251	64.2%	7.6	28	5.0%	14	2.5%	97t	21/	139	93.4
L.Jones	28	23	239	82.1%	8.5	1	3.6%	1	3.6%	46	3/	15	99.3
R.Golden	1	1	44	100.0%	44.0	0	0.0%	0	0.0%	44	0/	0	118.8
Team	590	384	4534	65.1%	7.7	29	4.9%	15	2.5%	97t	24/	154	94.1
Opponents	499	297	3610	59.5%	7.2	20	4.0%	16	3.2%	75t	56/	393	81.8

# 2017 PITTSBURGH STEELERS REGULAR-SEASON DEFENSIVE/SPECIAL TEAMS STATISTICS

SPECIAL TEAMS STATISTICS

Player	U	Α	Tot	Sacks/Yds.	QP	Int./Yards	PD	FF	FR	U	Α	Tot	FF	FR	BL
Davis	69	21	90	1/12	2	3/76	8	1	0	2	0	2	0	0	0
Shazier	68	21	89	0/0	2	3/2	11	2	1	0	0	0	0	0	0
Williams	68	20	88	8/63	14	1/13	1	0	0	1	0	1	0	0	0
Burns	47	7	54	0/0	1	1/0	13	0	2	0	0	0	0	0	0
Hilton	42	12	54	4/34	8	2/45	6	1	0	6	4	10	0	0	0
Mitchell	35	18	53	0/0	1	0/0	2	0	1	0	0	0	0	0	0
Watt	39	13	52	7/36	12	1/17	8	1	0	1	1	2	0	0	1
Heyward	30	15	45	12/71	22	0/0	3	2	1	0	0	0	0	0	0
Dupree	31	9	40	6/56	7	0/0	1	0	1	0	0	0	0	0	0
Alualu	25	14	39	4/27	6	0/0	1	0	0	0	0	0	0	0	0
Hargrave	21	11	32	2/16	4	0/0	2	1	0	0	0	0	0	0	0
Tuitt	19	6	25	3/22	12	0/0	2	1	0	0	0	0	0	0	0
Haden	18	2	20	1/3	1	1/1	7	0	0	0	0	0	0	0	0
Gay	16	3	19	0/0	0	1/-1	3	2	0	0	0	0	0	0	0
Spence	11	8	19	1/4	2	0	0	0	0	0	0	0	0	0	0
Sensabaugh	14	3	17	0/0	0	1/32	3	0	0	5	0	5	0	0	0
Golden	11	4	15	0/0	0	1/-1	2	0	0	2	2	4	0	0	0
Chickillo	9	5	14	3/25	3	0/0	1	0	0	4	1	5	0	0	0
Wilcox	9	3	12	0/0	0	1/0	1	0	0	0	0	0	0	0	0
Walton	9	3	12	2/9	3	0/0	1	0	0	0	0	0	0	0	0
Matakevich	7	2	9	0/0	0	0/0	1	0	0	11	3	14	0	0	2
Sutton	4	1	5	0	0	0	1	0	0	0	0	0	0	0	0
Moats	4	1	5	0	0	0	0	0	0	2	1	3	0	0	0
Harrison	3	0	3	1/8	2	0	0	0	0	0	0	0	0	0	0
Fort	2	0	2	1/7	1	0	4	0	0	7	2	9	0	0	0
McCullers	1	0	1	0	0	0	0	0	0	0	0	0	0	0	0
Nix	0	0	0	0	0	0	0	0	0	6	4	10	0	0	0
Heyward-Bey	0	0	0	0	0	0	0	0	0	3	3	6	0	0	0
Rogers	0	0	0	0	0	0	0	0	0	1	0	1	0	0	0
McDonald	0	0	0	0	0	0	0	1	0	1	0	1	0	0	0
Toussaint	0	0	0	0	0	0	0	0	0	2	2	4	0	0	0
Boswell	0	0	0	0	0	0	0	0	0	1	0	1	0	0	0
Grimble	0	0	0	0	0	0	0	0	0	0	1	1	0	0	0
Brown	0	0	0	0	0	0	0	0	1	0	0	0	0	0	0
Allen	0	0	0	0	0	0	0	0	0	0	2	2	0	0	0
Canaday	0	0	0	0	0	0	0	0	0	0	1	1	0	0	0
TOTALS	612	202	814	56/393	98	16/184	80	12	7	55	27	82	0	0	3
OPPONENTS	643	331	974	24/154	67	15/152	79	8	4	56	10	66	0	3	1

# 2017 Regular Season Starting Lineups

<u>Date</u>	<u>Opponent</u>	<u>WR</u>	<u>LT</u>	<u>LG</u>	<u>C</u>	<u>RG</u>	<u>RT</u>	<u>TE</u>	<u>WR</u>	<u>QB</u>	RB	<u>FB</u>
10-Sep	at CLE	Brown	Villanueva	Foster	Pouncey	DeCastro	Gilbert	James	Smith-Shuster	Roethlisberger	Bell	Rogers (WR)
17-Sep	MIN	Brown	Villanueva	Foster	Pouncey	DeCastro	Gilbert	Hubbard	James (TE)	Roethlisberger	Bell	Nix
24-Sep	at CHI	Brown	Villanueva	Foster	Pouncey	DeCastro	Hubbard	James	Bryant (WR)	Roethlisberger	Bell	Grimble (WR)
1-Oct	at BAL	Brown	Villanueva	Foster	Pouncey	DeCastro	Hubbard	McDonlad	Finney (TE)	Roethlisberger	Bell	Nix
8-Oct	JAC	Brown	Villanueva	Foster	Pouncey	DeCastro	Hubbard	James	Bryant	Roethlisberger	Bell	McDonald (TE)
15-Oct	at KC	Brown	Villanueva	Finney	Pouncey	DeCastro	Gilbert	James	Bryant	Roethlisberger	Bell	McDonald (TE)
22-Oct	CIN	Brown	Villanueva	Foster	Pouncey	DeCastro	Hubbard	James	Bryant	Roethlisberger	Bell	McDonald (TE)
29-Oct	at DET	Brown	Villanueva	Foster	Pouncey	DeCastro	Hubbard	James	Hunter	Roethlisberger	Bell	Smith-Schuster
12-Nov	at IND	Brown	Villanueva	Foster	Pouncey	DeCastro	Gilbert	McDonald	Smith-Shuster	Roethlisberger	Bell	Grimble (WR)
16-Nov	TEN	Brown	Villanueva	Foster	Pouncey	DeCastro	Gilbert	James	Smith-Shuster	Roethlisberger	Bell	Rogers (WR)
26-Nov	GB	Brown	Villanueva	Foster	Pouncey	DeCastro	Hubbard	James	Bryant	Roethlisberger	Bell	Nix
4-Dec	at CIN	Brown	Villanueva	Foster	Pouncey	DeCastro	Hubbard	James	Hawkins (TE)	Roethlisberger	Bell	Nix
10-Dec	BAL	Brown	Villanueva	Foster	Pouncey	DeCastro	Hubbard	James	McDonald	Roethlisberger	Bell	Bryant (WR)
17-Dec	NE	Brown	Villanueva	Foster	Pouncey	DeCastro	Hubbard	James	Smith-Shuster	Roethlisberger	Bell	Eli Rogers (WR)
25-Dec	at HOU	Smith-Shuster	Villanueva	Finney	Pouncey	DeCastro	Gilbert	James	Bryant	Roethlisberger	Bell	McDonald (TE)
31-Dec	CLE	Smith-Shuster	Villanueva	Foster	Finney	Feiler	Gilbert	James	Bryant	Jones	Ridley	Rogers (WR)

<u>Date</u>	<u>Opponent</u>	<u>LE</u>	<u>NT</u>	<u>RE</u>	LOLB	<u>LILB</u>	<u>RILB</u>	ROLB	<u>LCB</u>	<u>RCB</u>	<u>SS</u>	<u>FS</u>
10-Sep	at CLE	Heyward	Hargrave	Tuitt	Chickillo	Shazier	Williams	Watt	Haden	Burns	Davis	Mitchell
17-Sep	MIN	Heyward	Hilton (DB)	Alualu	Dupree	Shazier	Williams	Watt	Haden	Burns	Davis	Gay
24-Sep	at CHI	Heyward	Hargrave	Alualu	Dupree	Shazier	Williams	Chickillo	Haden	Burns	Davis	Mitchell
1-Oct	at BAL	Heyward	Hargrave	Tuitt	Dupree	Shazier	Williams	Watt	Haden	Burns	Davis	Wilcox
8-Oct	JAC	Heyward	Hargrave	Tuitt	Dupree	Shazier	Williams	Watt	Haden	Burns	Davis	Mitchell
15-Oct	at KC	Heyward	Hargrave	Tuitt	Dupree	Shazier	Williams	Watt	Haden	Burns	Davis	Mitchell
22-Oct	CIN	Heyward	Hargrave	Alualu	Dupree	Shazier	Williams	Watt	Haden	Burns	Davis	Mitchell
29-Oct	at DET	Heyward	Hargrave	Alualu	Dupree	Shazier	Williams	Watt	Haden	Burns	Davis	Mitchell
12-Nov	at IND	Heyward	Hargrave	Tuitt	Dupree	Shazier	Williams	Watt	Haden	Burns	Davis	Mitchell
16-Nov	TEN	Heyward	Hilton (DB)	Tuitt	Dupree	Shazier	Williams	Watt	Sensabaugh	Burns	Davis	Golden
26-Nov	GB	Heyward	Hilton (DB)	Tuitt	Dupree	Shazier	Williams	Watt	Sensabaugh	Burns	Davis	Mitchell
4-Dec	at CIN	Heyward	Hilton (DB)	Tuitt	Dupree	Shazier	Williams	Watt	Sensabaugh	Burns	Davis	Golden
10-Dec	BAL	Heyward	Hargrave	Tuitt	Dupree	Spence	Williams	Watt	Sensabaugh	Burns	Davis	Mitchell
17-Dec	NE	Heyward	Hargrave	Tuitt	Dupree	Spence	Williams	Watt	Sutton	Burns	Davis	Mitchell
25-Dec	at HOU	Heyward	Hargrave	Tuitt	Dupree	Spence	Williams	Watt	Haden	Burns	Davis	Mitchell
31-Dec	CLE	Alualu	Hargrave	Tuitt	Dupree	Spence	Williams	Watt	Haden	Burns	Davis	Mitchell

## **2017 PLAYER PARTICIPATION**

Games	1	2	3	4	5	6	7	8	9	10	11	12	13	14	15	16				
	Ser	Sep	Sep	Oct	Oct	Oct	Oct	Oct	Nov	Nov	Nov	Dec	Dec	Dec	Dec	Dec				
	10	17	24	1	8	15	22	29	12	16		4		17	25	31				
	@		@	@		@		@	@			@			@			2	017 Injury	2017
	CLE	MIN	CHI	BAL	JAC	KC	CIN	DET	IND	TEN	GB	CIN	BAL	NE	HOU	CLE	Career	Consec.	Games	Games/
																	G/S	G/S	Missed	Starts
Names																				
Adams, Keion	IR	IR	IR	IR	IR	IR	IR	IR	IR	IR	IR	IR	IR	IR	IR	IR	0/0	0/0	16	0/0
Allen, Brian	SI	Р	SI	Р	SI	Р	SI	SI	SI	Р	Р	Р	Р	Р	Р	Р	10/0	7/0	0	10/0
Alualu, Tyson	Р		RDE		Р	Р		ERDE		Р	Р	Р	Р	Р	Р	LDE	126/93	16/1	0	16/5
Bell, Le'Veon	RB	RB	RB	RB	RB	RB	RB	RB	RB	RB	RB	RB	RB	RB	RB	SI	62/62	0/0	0	15/15
Berry, Jordan	Р	Р	Р	Р	Р	Р	Р	Р	Р	Р	Р	Р	Р	Р	Р	Р	48/0	48/0	0	16/0
Boswell, Chris	Р	Р	Р	Р	Р	Р	Р	Р	Р	Р	Р	Р	Р	Р	Р	Р	43/0	20/0	0	16/0
Brown, Antonio	WR	WR		WR	WR	WR	WR	WR	WR	WR	WR	WR	WR	WR	SI	SI	115/88	0/0	2	14/14
Bryant, Martavis	Ρ	Р	WR	Р	WR	WR	WR	SI	Р	Р	WR	Р	WR	Р	WR	WR	36/16	8/2	0	15/8
Burns, Artie	RCE	RCB	RCB	RCB	RCE	RCB	RCB	RCB F	RCB	RCB	RCB	RCB	RCB	RCB	RCB	RCB	32/25	32/25	0	16/16
Canaday, Kameron	Ρ	Р	Р	Р	Р	Р	Р	Р	Р	Р	Р	Р	Р	Р	Р	Р	16/0	16/0	0	16/0
Chickillo, Anthony	LOL	вР	LOL	вР	Р	Р	Р	Р	Р	Р	Р	Р	Р	Р	Р	Р	38/9	16/0	0	16/2
Conner, James	Р	Р	Р	Р	Р	Р	Р	Р	Р	Р	Р	Р	Р	Р	IR	IR	14/0	0/0	2	14/0
Crawford, Antonio	IR	IR	IR	IR	IR	IR	IR	IR	IR	IR	IR	IR	IR	IR	IR	IR	0/0	0/0	16	0/0
Davis, Sean	SS	SS	SS	SS	SS	SS	SS	SS	SS	SS	SS	SS	SS	SS	SS	SS	32/25	32/23	0	16/16
DeCastro, David	RG		RG			RG			RG			RG			RG		82/81	0/0	0	15/15
Dobbs, Joshua	SI	SI	SI	SI	SI	SI	SI	SI	SI	SI	SI	SI	SI	SI	SI	DNP	0/0	0/0	0	0/0
Dupree, Bud	SI															B LOLB	39/25	15/15	1	15/15
Feiler, Matt	SI	SI	P	P		PDNF			SI	SI	SI	SI	SI	SI	SI	RG	4/1	1/1	0	4/1
Finney, B.J.	DN		Р	TE	P	LG	P	Р	DNF		P	P	P	P	LG	C	27/7	7/2	0	14/4
Fort, L.J.	P	PS	P	P	P	P	P	P	P	P	P	P	P	P	Р	P	47/2	15/0	0	15/0
Foster, Ramon	ĹG	LG	ĹG	ĹG	ĹG	SI	ĹG	ĹG	ĹG	ĹG	ĹG	ĹG	ĹG	ĹG	SI	ĹG	131/115	1/1	2	14/14
Friend, Kyle	PS	PS	PS	PS	PS	PS	PS	PS	PS	PS	PS	PS	PS	PS	PS	PS	0/0	0/0	0	0/0
Galambos, Matt	PS	PS	гэ	гЭ	гэ	гэ	гЭ	гэ	гЭ	гэ	гэ	гэ	гэ	гЭ	гэ	гЭ	0/0	0/0	0	0/0
Gay, William	Р	FS	- P	- P	P	- P	- P	- P	- P	- P	- P	- P	- P	- P	- P	- P	176/102	176/0	0	16/1
Gay, William Gilbert, Marcus	RT	RT	DNF	-	SI	RT	SI	SI	RT	RT	RS	RS	RS	RS	RT	RT	83/82	2/2	4	7/7
	P	P	Р	- 31 P	ЭI Р	P	ЭI Р	ЭI Р	P	FS	Р	FS	Р	Р	P	P P	92/13	16/0	0	16/2
Golden, Robert	P	P P	TE	-	P	SI		•			P		P P	P	P	P P				
Grimble, Xavier	•			Р	•		Р	Р	TE	Р	•	Р	•		•	•	28/4	10/0	0	15/2
Haden, Joe		3 LCE					SLUE	SLUE	SLUE	351	SI	SI	SI	SI	LCE	BLCB	101/92	2/2	4	11/11
Hagen, Jacob	PS	PS	PS	PS	PS	PS	- NIT	- NIT	- NIT	-	-	-	- NIT	- NIT	- NIT	-	0/0	0/0	0	0/0
Hargrave, Javon	NT	Р	NT	NT	NT	NT	NT	NT	NT	P	P	P	NT	NT	NT	NT	30/25	18/4	0	16/12
Harrison, James	Р	DNF	·	SI	SI	Р	Р	DNF		SI	SI	SI	Р	DNF		-	192/117	0/0	0	5/0
Hawkins, Jerald	SI	SI	SI	SI	SI	SI	SI	SI	SI		Р		Р	Р		P	5/1	1/0	0	5/1
Heyward, Cameron		E LDE															102/67	0/0	0	15/15
Heyward-Bey, Darrius	Р	Р	Р	Р	Р	Р	Р	Р	Р	Р	Р	Р	Р	Р	Р	Р	130/70	18/0	0	16/0
Hilton, Mike	Р	DB	Р	Р	Р	Р	Р	Р	Р	DB	DB	DB	Р	Р	Р	Р	16/4	16/0	0	16/4
Hooks, Lavon	PS	PS	PS	PS	PS	PS	PS	PS	PS	PS			PS	PS	PS	PS	0/0	0/0	0	0/0
Hubbard, Chris	Р	TE	RT	RT	RT	Р	RT	Р	Р	Р	RT	RT	RT	RT	Р	Р	38/14	31/0	0	15/9
Huguenin, Farrington	PS	PS	PS	PS	PS	PS	PS	PS		PS		PS		PS	PS	PS	0/0	0/0	0	0/0
Hunter, Justin	SI	SI	SI	Р	Р	SI	SI	WR		DNF		DNF		SI	Р	Р	55/19	2/0	0	7/1
James, Jesse	TE	TE	TE	Р	ΤE	TE	ΤE	TE	Р	TE	TE	TE	TE	ΤE	ΤE	TE	40/29	40/7	0	16/14
Johnson, Steven	-	Р	-	-	-	-	-	-	-	-	-	-	-	-	-	-	64/7	0/0	0	1/0
Jones, Landry	DNF	DNF	DNF	DNP	DNF	DNP	DNF	DNP	DNF	PDNF	PDNF	PDNF	PDNF	DNF	РΡ	QB	17/5	2/1	0	2/1
Matakevich, Tyler	Р	Р	Р	Р	Р	Р	Р	Р	Р	Р	Р	Р	SI	Р	Р	Р	31/0	3/0	1	15/0
Matthews, Mike	IR	IR	IR	IR	IR	IR	IR	IR	IR	IR	IR	IR	IR	IR	IR	IR	0/0	0/0	16	0/0
Bold denotes starter and p																			-	
P - Played																				

Played
Did Not Play
Sunday Inactive
Practice Squad
Reserve/PUP List
Reserve/Suspended
Reserve/Injured List
Reserve/Injured; Designated For Return
Reserve/Suspended By Commissioner P DNP SI PS PUP

SUS IR DFR

RS

## **2017 PLAYER PARTICIPATION**

Games	1	2	3	4	5	6	7	8	9	10	11	12	13	14	15	16				
	Sep	Sep	Sep	Oct	Oct	Oct	Oct	Oct	Nov	Nov	Nov	Dec	Dec	Dec	Dec	: Dec				
	10	17	24	1	8	15	22	29	12	16	26	4	10	17	25	31				
	@		@	@		@		@	@			@			@			2	017 Injury	2017
	CLE	MIN	CHI	BAL	JAC	KC	CIN	DET	IND	TEN	GB	CIN	BAL	NE	HOU	CLE	Career	Consec.	Games	Games/
																	G/S	G/S	Missed	Starts
Names																				
McCullers, Daniel	SI	DNI	PΡ	SI	SI	SI	Р	DNF	DNF	PP	SI	SI	SI	SI	SI	Р	42/1	1/0	0	4/0
McDonald, Vance	Р	SI	Р	ΤE	ΤE	ΤE	ΤE	SI	ΤE	SI	SI	SI	ΤE	SI	ΤE	Р	58/37	2/0	6	10/7
McGee, Jake	PS	PS	PS	PS	PS	PS	PS	PS	PS	PS	PS	PS	PS	PS	PS	PS	0/0	0/0	0	0/0
Mitchell, Mike	Р	Р	FS	SI	FS	FS	FS	FS	FS	SI	FS	SI	FS	FS	FS	FS	137/83	4/4	3	13/12
Moats, Arthur	Р	Р	Р	Р	Р	SI	SI	Р	Р	Р	Р	Р	Р	Р	Р	Р	121/45	9/0	0	14/0
Nix, Roosevelt	Р	FΒ	Р	FΒ	Р	Р	Р	Р	Р	Р	FΒ	FΒ	Р	Р	Р	Р	41/9	24/0	0	16/4
Phillips, Dashaun	PS	PS	PS	PS	PS	PS	PS	PS	PS	PS	PS	PS	PS	PS	PS	PS	11/2	0/0	0	0/0
Pouncey, Maurkice	С	С	С	С	С	С	С	С	С	С	С	С	С	С	С	SI	92/92	0/0	0	15/15
Ridley, Stevan															Р	RB	63/27	2/1	0	2/1
Roethlisberger, Ben	QB		QB	QB	QB	QB	QB	QB	QB	QB	QB	QB	QB		QB	SI	200/198	0/0	0	15/15
Rogers, Eli	WR	Р	Р	SI	SI	Р	Р	Р	Р	WR	Р	Р	Р	WR	Р	WR	27/12	11/1	0	14/4
Rogers, Jake	PS	PS	PS	PS	PS	PS	PS	PS	PS	PS	PS	PS	PS	PS	-	-	0/0	0/0	0	0/0
Sensabaugh, Coty	Р	Р	Р	Р	Р	Р	Р	Р	Р	CB	CB	CB	CB	Р	SI	SI	86/33	0/0	0	14/4
Shazier, Ryan	LILE	LILB	LILB	LILB	LILB	LILB	LILB	LILB	LILB	LILB	LILB	LILB	SI	IR	IR	IR	46/41	0/0	4	12/12
Smith-Schuster, JuJu	WR	Р	Р	Р	Р	Р	Р	WR	WR	WR	SI	Р	RS	WR	WR	WR	14/7	3/3	1	14/7
Spence, Sean	-	-	-	-	-	-	-	-	-	-	-	-	LILB	LILB	LILB	LILB	53/23	4/4	0	4/4
Sutton, Cameron	IR	IR	IR	IR	IR	IR	IR	IR	IR	IR	DNF	P	Р	LCE		Р	5/1	5/0	10	5/1
Thomas, Justin	PS	PS	PS	PS	PS	PS	PS	PS	PS	PS	-	-	-	-	PS	PS	0/0	0/0	0	0/0
Toussaint, Fitzgerald	PS	PS	PS	PS	PS	PS	PS	PS	PS	PS	Р	Р	Р	Р	Р	Р	31/0	6/0	0	6/0
Tucker, Marcus	PS	PS	PS	PS	PS	PS	PS	PS	PS	PS	PS	PS	PS	PS	PS	PS	0/0	0/0	0	0/0
Tuitt, Stephon	RDI	ESI	SI	RDE	ERDI	ERDE	SI	SI	RDE	RDE	RDE	ERDI	ERDE	ERDE	ERDI	ERDE	95/44	8/8	4	12/12
Villanueva, Al	LT	LT	LT	LT	LT	LT	LT	LT	LT	LT	LT	LT	LT	LT	LT	LT	48/42	48/42	0	16/16
Watson, Terrell	Р	Р	Р	Р	Р	Р	Р	Р	Р	Р	PS	PS	PS	PS	PS	PS	11/0	0/0	0	10/0
Walton, L.T.	Р	Р	Р	Р	Р	Р	Р	Р	Р	Р	Р	Р	Р	Р	Р	Р	32/5	23/0	0	16/0
Watt, T.J.	ROLI	B ROLI	зSI	ROLE	3 ROLE	3 ROLE	ROLE	ROLE	ROLE	ROLE	ROLE	3 ROLE	ROLE	ROLE	3 ROLE	B ROLB	15/15	13/13	0	15/15
Willcox, J.J.	Р	SI	Р	FS	Р	Р	Р	Р	Р	DNP	Р	Р	SI	SI	SI	Р	70/40	1/0	0	11/1
Williams, Vince	RILE	3 RILB	RILB	RILB	RILE	RILB	RILB	RILB	RILB	RILB	RILB	RILE	RILE	RILE	RILE	3 RILB	79/33	79/16	0	16/16

Bold denotes starter and position
P — Played
DNP — Did Not Play
SI — Sunday Inactive
PS — Practice Squad
PUP — Reserve/PUP List
SUS — Reserve/Suspended
IR — Reserve/Injured List

Reserve/Injured; Designated For Return Reserve/Suspended By Commissioner DFR RS

#### **2017 INDIVIDUAL HIGHS**

OPP	ONENTS	STEELERS				
			RUSHING			
JAC (10/8)	Leonard Fournette	28	Rushes	35	Le'Veon Bell	at BAL (10/1)
				35	Le'Veon Bell	CIN (10/22)
JAC (10/8)	Leonard Fournette	181	Yards	179	Le'Veon Bell	at KC (10/15)
JAC (10/8)	Leonard Fournette	90t	Long	29	Darrius Heyward-Bey	
at CHI (9/24)	Jordan Howard	2	TDs	2	Le'Veon Bell	at BAL (10/1)
JAC (10/8)	Leonard Fournette	2		2	Le'Veon Bell	BAL (12/10)
BAL (12/10)	Javorius Allen	2				
			<b>RECEIVING</b>			
NE (12/17)	Rob Gronkowski	9	Receptions	12	Le'Veon Bell	GB (11/26)
NE (12/17)	Rob Gronkowski	168	Yards	213	Antonio Brown	BAL (12/10)
TEN (11/16)	Rishard Matthews	75	Long	97t	JuJu Smith-Schuster	at DET (10/29)
at CIN (12/4)	A.J. Green	2	TDs	3	Antonio Brown	TEN (11/16)
CLE (12/31)	Rashard Higgins	2				. ,
			PASSING			
at BAL (10/1)	Joe Flacco	49	Attempts	66	Ben Roethlisberger	BAL (12/10)
at BAL (10/1)	Joe Flacco	31	Completions	44	Ben Roethlisberger	BAL (12/10
at DET (10/29)	Matthew Stafford	423	Yards	506	Ben Roethlisberger	BAL (12/10
TEN (11/16)	Marcus Marriota	75	Long	97t	Ben Roethlisberger	at DET (10/29
GB (11/26)	Brett Hundley	3	TDs	4	Ben Roethlisberger	TEN (11/16)
( :)	_,,,,,,,,,,,,,,,,,,,,,,,,,,,,,,,,,,,,,,	_		4	Ben Roethlisberger	GB (11/26)
TEN (11/16)	Marcus Marriota	4	INTs	5	Ben Roethlisberger	JAC (10/8)
-+ IND (44/40)	Chastar Danse	4	PUNT RETURNS	_	Eli Danana	-+ LIOLI (40/05)
at IND (11/12)	Chester Rogers	4	Returns	5	Eli Rogers	at HOU (12/25)
at KC (10/15)	Tyreek Hill	39	Yards	82	Eli Rogers	at HOU (12/25)
at KC (10/15)	Tyreek Hill	32	Long TDs	27	Eli Rogers	at HOU (12/25)
			KICKOFF RETURNS			
TEN (11/16)	Adoree' Jackson	5	Returns	5	Martavis Bryant	BAL (12/10)
BAL (12/10)	Chris Moore	5	retario	O	Martavio Bryant	D/(L (12/10)
TEN (11/16)	Adoree' Jackson	103	Yards	122	JuJu Smith-Schuster	CLE (12/31)
BAL (12/10)	Michael Campanaro	40	Long	96	JuJu Smith-Schuster	CLE (12/31)
DAL (12/10)	Michael Campanaio	40	TDs	30	Judu Sillitii-Schuster	OLL (12/31)
			PUNTS			
at HOU (12/25)	Shane Lechler	7	Punts	6	Jordan Berry	at CLE (9/10)
att. 100 (12/20)	5a 200	-		6	Jordan Berry	at IND (11/12)
at HOU (12/25)	Shane Lechler	342	Yards	297	Jordan Berry	at IND (11/12)
CIN (10/22)	Kevin Huber	50	Avg.	50.7	Jordan Berry	TEN (11/16)
at HOU (12/25)	Shane Lechler	48.9	Net	49.5	Jordan Berry	at IND (11/12)
at 1100 (12/23) at CHI (9/24)	Pat O'Donnell	62	Long	62	Jordan Berry	at KC (10/15)
at CLE (9/10)	Britton Colquitt	3	In 20	3	Jordan Berry	at CHI (9/24)
MIN (9/17)	Ryan Quigley	3	111 20	3	Jordan Berry	at IND (11/12)
` ,		3		_		` ,
JAC (10/8)	Brad Norton			3	Jordan Berry	GB (11/26)
at KC (10/15)	Dustin Colquitt	3		3	Jordan Berry	at CIN (12/4)
at CIN (12/4)	Kevin Huber	3	Tarrell 1		Laurdana D	-1 01 !! (0/5 !)
=	-	-	Touchbacks	1	Jordan Berry	at CHI (9/24)
				1	Jordan Berry	at KC (10/15)

#### **2017 INDIVIDUAL HIGHS**

OP	PONENTS			STEELERS						
			INTERCEPTIONS							
JAC (10/8)	Tashaun Gipson	2	Interceptions	1	T.J. Watt	at CLE (9/10)				
				1	J.J. Wilcox	at CHI (9/24)				
				1	Ryan Shazier	at BAL (10/1)				
				1	Mike Hilton	at BAL (10/1)				
				1	Ryan Shazier	JAC (10/8)				
				1	Joe Haden	CIN (10/22)				
				1	William Gay	CIN (10/22)				
				1	Ryan Shazier	at IND (11/12)				
				1	Sean Davis	TEN (11/16)				
				1	Mike Hilton	TEN (11/16)				
				1	Coty Sensabaugh	TEN (11/16)				
				1	Rob Golden	TEN (11/16)				
				1	Sean Davis	BAL (12/10)				
				1	Vince Williams	NE (12/17)				
				1	Artie Burns	at HOU (12/25)				
				1	Sean Davis	CLE (12/31)				
JAC (10/8)	Barry Church	51	Long Return	41	Sean Davis	TEN (11/16)				
JAC (10/8)	Barry Church	1	TDs							
JAC (10/8)	Telvin Smith	1								
			TACKLES							
GB (11/26)	Blake Martinez	15	Total	12	Sean Davis	BAL (12/10)				
GB (11/26)	Blake Martinez	12	Solo	11	Ryan Shazier	at CHÌ (9/24)				
, ,				11	Ryan Shazier	at BAL (10/1)				
MIN (9/17)	Eric Kendricks	6	Assisted	6	Javon Hargrave	JAC (10/8)				
MIN (9/17)	Everson Griffen	2.0	Sacks	3.0	Mike Hitlon	at HOU (12/25)				
, ,						, ,				

## **2017 DRIVE ENGINEERING**

## <u>Steelers</u>

#### **REGULAR SEASON**

	No.		M	lissed	Blkd		Blkd					S	coring	1st
<b>STEELERS</b>	<b>Drives</b>	<u>TD</u>	<u>FG</u>	<u>FG</u>	FG	<u>Punt</u>	<u>Punt</u>	<b>Downs</b>	Fum.	<u>Int.</u>	Safety Time	<u>Pts</u>	Effic.	<u>Drive</u>
Sept. 10 at CLE	10	2	0	0	0	6	0	7	1	1	0 28:50	21	20%	Punt
Sept. 17 MIN	12	2	4	0	0	5	0	22	0	0	0 34:22	26	50%	Punt
Sept. 24 at CHI	11	2	1	0	0	4	0	19	2	0	0 27:34	17	27%	Punt
Oct. 1 at BAL	11	3	1	1	0	4	0	22	1	1	0 35:29	26	36% Field	d goal
Oct. 8 JAC	12	0	3	0	0	3	0	21	0	5	0 31:08	9	0% Field	d goal
Oct. 15 at KC	10	2	1	0	0	5	0	23	0	1	0 36:39	19	30%	Punt
Oct. 22 CIN	11	2	5	0	0	2	0	21	0	0	0 35:15	29	63%Touch	down
Oct. 29 at DET	12	2	2	0	0	4	0	17	1	1	0 28:23	20	30% Field	d goal
Nov. 12 at IND	12	2	2	0	0	6	0	18	1	1	0 29:58	18	33% Interc	eption
Nov. 16 TEN	12	4	4	0	0	3	0	25	1	0	0 31:40	40	66%Touch	down
Nov. 26 GB	11	4	1	0	0	3	0	28	1	2	0 33:36	31	45%Touch	down
Dec. 4 at CIN	10	2	3	0	0	4	0	24	0	1	0 29:49	23	50% Interc	eption
Dec. 10 BAL	11	4	4	0	0	3	0	31	1	0	0 33:50	39	72%Touch	down
Dec. 17 NE	9	3	1	0	0	4	0	21	0	1	0 35:07	24	44%	Punt
Dec. 25 at HOU	11	4	2	0	0	0	0	20	0	0	0 30:56	34	54% Field	d goal
Dec. 31 CLE	13	4	0	0	0	4	1	20	1	1	0 29:05	28	30%Touch	down

#### **Opponents**

	No.		M	issed	Blkd		Blkd					S	Scoring	1st
<b>OPPONENTS</b>	<b>Drives</b>	<u>TD</u>	<u>FG</u>	<u>FG</u>	FG	<u>Punt</u>	<u>Punt</u>	<b>Downs</b>	Fum.	<u>Int.</u>	Safety Time	<u>Pts</u>	Effic.	<u>Drive</u>
Sept. 10 at CLE	11	2	1	0	0	5	1	7	1	1	0 31:10	18	27%	Blocked Punt
Sept. 17 MIN	12	1	1	0	0	6	0	14	0	0	0 25:38	9	16%	Punt
Sept. 24 at CHI	13	3	1	0	1	5	0	18	5	1	0 33:59	23	30%	Punt
Oct. 1 at BAL	12	1	1	1	0	5	0	18	3	1	0 24:31	9	16%	Punt
Oct. 8 JAC	10	4	1	0	0	5	0	15	0	5	0 28:52	30	50%	Field goal
Oct. 15 at KC	11	1	2	0	0	4	0	12	0	0	1 23:21	13	27%	Safety
Oct. 22 CIN	11	2	0	0	0	5	0	11	0	2	0 24:45	14	27%	Punt
Oct. 29 at DET	11	0	5	0	0	3	0	21	1	0	0 31:37	15	45%	Field goal
Nov. 12 at IND	12	2	1	0	0	7	0	13	0	1	0 30:02	17	25%	Punt
Nov. 16 TEN	13	2	1	1	1	3	0	17	0	4	0 28:20	17	23%	Interception
Nov. 26 GB	11	4	0	1	0	5	0	15	0	0	0 26:46	28	36%T	ouchdown
Dec. 4 at CIN	9	2	2	0	0	5	0	19	0	0	0 30:11	20	44%	Field goal
Dec. 10 BAL	12	5	1	0	0	3	0	26	2	1	0 26:10	38	50%	Interception
Dec. 17 NE	10	3	2	0	0	2	0	21	0	1	0 24:53	27	<b>50%</b> T	ouchdown
Dec. 25 at HOU	10	1	0	0	1	7	0	13	1	1	0 29:04	6	10%	Punt
Dec. 31 CLE	12	3	1	0	0	5	0	17	1	1	0 30:55	24	33%	Punt

#### **2017 STEELERS SCORING DRIVES**

		REGULAR	SEAS	<u>ON</u>				
					Drive	Score		Time
Opponent	Obtained	Scoring Play	Plays	Yards	Time	Pit-Opp	Qtr	Remain
at Cleveland	Punt	Matakevich punt block recovery	-	-	-	7-0	1	12:44
at Cleveland	Punt	James 4 yd. pass from Roethlisberger	12	68	5:26	7-7	2	0:45
at Cleveland	Kickoff	James 2 yd. pass from Roethlisberger	6	75	3:50	21-10	3	5:37
MINNESOTA	Punt	Bryant 27 yd. pass from Roethlisberger	9	78	2:18	7-0	1	3:02
MINNESOTA	Punt	Smith-Schuster 4 yd. pass from Roethlisbe	erger 5	60	3:12	14-0	2	13:31
MINNESOTA	Downs	Boswell 46 yd. field goal	4	8	2:06	17-3	3	12:19
MINNESOTA	Kickoff	Boswell 29 yd. field goal	10	74	4:52	20-9	3	5:05
MINNESOTA	Punt	Boswell 37 yd. field goal	11	64	4:44	23-9	4	3:18
MINNESOTA	Downs	Boswell 43 yd. field goal	4	5	0:20	26-9	4	1:53
at Chicago	Punt	Brown 7 yd. pass from Roethlisberger	13	77	7:11	7-7	2	5:42
at Chicago	Fumble	Bell 1 yd. run	6	16	2:42	14-17	3	6:43
at Chicago	Interception	Boswell 32 yd. field goal	4	7	0:54	17-17	4	8:03
at Baltimore	Punt	Boswell 31 yd. field goal	16	84	10:23	3-0	1	0:26
at Baltimore	Punt	Boswell 49 yd. field goal	9	15	2:59	6-0	2	7:25
at Baltimore	Fumble	Bell 1 yd. run	6	28	2:24	13-0	2	3:24
at Baltimore	Punt	Smith-Schuster 11 yd. pass from Roethlisberger		70	1:35	19-0	2	0:38
at Baltimore	Interception	Bell 1 yd. run	7	49	3:11	26-9	4	2:26
JACKSONVILLE	Punt	Boswell 29 yd. field goal	7	61	3:06	3-0	1	10:17
JACKSONVILLE	Interception	, ,	6	45	0:38	6-7	2	0:03
<u>JACKSONVILLE</u>	Kickoff	Boswell 20 yd. field goal	14	73	6:06	9-7	3	<u>8:54</u>
at Kansas City	Punt	Safety				2-0	1	7:49
at Kansas City	Kickoff	Bell 3 yd. run	12	75	6:25	9-3	2	14:55
at Kansas City	Punt	Boswell 24 yd. field goal	12	93	6:43	12-3	2	2:08
at Kansas City	Kickoff	Brown 51 yd. pass from Roethlisberger	5	75	2:49	19-10	4	3:24
CINCINNATI	Kickoff	Brown 7 yd. pass from Roethlisberger	9	75	5:35	7-0	1	9:25
CINCINNATI	Kickoff	Smith-Schuster 31 yd. pass from Roethlisberger	5	75	2:18	14-7	2	12:52
CINCINNATI	Kickoff	Boswell 22 yd. field goal	10	75	5:22	17-14	2	1:50
CINCINNATI	Punt	Boswell 24 yd. field goal	7	71	1:28	20-14	2	0:00
CINCINNATI	Punt	Boswell 41 yd. field goal	11	54	5:57	23-14	3	7:23
CINCINNATI	Kickoff	Boswell 49 yd. field goal	4	9	1:20	26-14	3	5:28
CINCINNATI	Punt	Boswell 25 yd. field goal	10	70	4:06	29-14	4	5:14
at Detroit	Kickoff	Boswell 34 yd. field goal	7	59	2:48	3-0	1	12:12
at Detroit	Kickoff	Bell 5 yd. run	9	75	5:01	10-6	2	4:10
at Detroit	Punt	Boswell 38 yd. field goal	9	28	4:08	13-12	3	9:21
at Detroit	Downs	Smith-Schuster 97 yd. pass from Roethlisberger		98	1:24	20-12	3	12:54
at Indianapolis	Punt	Boswell 41 yd. field goal	8	39	1:09	3-10	2	0:30
at Indianapolis	Kickoff	Smith-Schuster 7 yd. pass from Roethlisberger	8	78	4:59	9-17	3	7:47
at Indianapolis	Interception	McDonald 7 yd. pass from Roethlisberger	3	10	1:00	17-17	4	11:52
at Indianapolis	Punt	Boswell 33 yd. field goal	10	70	3:10	20-17	4	0:00
TENNESSEE	Kickoff	Brown 41 yd. pass from Roethlisberger	6	75	2:35	7-0	1	12:25
TENNESSEE	Interception		5	1	1:46	10-0	1	9:41
TENNESSEE	Interception		7	10	1:34	13-7	2	1:37
TENNESSEE	Punt	Boswell 50 yd. field goal	7	35	0:53	16-7	2	0:18
TENNESSEE	Kickoff	Brown 5 yd. pass from Roethlisberger	10	75	4:48	23-14	3	10:01
TENNESSEE	Kickoff	James 1 yd. pass from Roethlisberger	12	75	5:38	30-17	4	14:56
TENNESSEE	Punt	Brown 10 yd. pass from Roethlisberger	3	51	1:27	37-17	4	12:12
TENNESSEE	Interception		10	44	6:18	40-17	4	5:21
GREEN BAY	Kickoff	Grimble 1 yd. pass from Roethlisberger	12	59	6:46	6-0	1	8:14
GREEN BAY	Punt	Bryant 17 yd. pass from Roethlisberger	5	65	2:51	14-14	2	7:20
GREEN BAY	Missed FG	Brown 1 yd. pass from Roethlisberger	6	53	3:25	21-21	3	0:50
GREEN BAY	Punt	Brown 33 yd. pass from Roethlisberger	7	68	4:14	28-21	4	8:42
GREEN BAY	Punt	Boswell 53 yd. field goal	4	35	0:17	31-28	4	0:00
at Cincinnati	Kickoff	Boswell 30 yd. field goal	3	71	0:31	3-17	2	0:00
at Cincinnati	Punt	Bell 35 yd. pass from Roethlisberger	9	78	4:58	10-17	3	8:58
at Cincinnati	Punt	Boswell 37 yd. field goal	11	74	4:29	13-20	4	10:07
at Cincinnati	Punt	Brown 6 yd. pass from Roethlisberger	9	80	4:10	20-20	4	3:51
at Cincinnati	Punt	Boswell 38 yd. field goal	8	39	2:42	23-20	4	0:00
BALTIMORE	Interception	Bell 20 yd. pass from Roethlisberger	8	59	3:25	7-0	1	6:59
BALTIMORE	Punt	Bell 1 yd. run	12	90	6:10	14-0	2	13:11
BALTIMORE	Kickoff	Boswell 52 yd. field goal	9	54	4:53	17-7	2	4:14
BALTIMORE	Kickoff	Boswell 43 yd. field goal	11	50	1:52	20-14	2	0:01
BALTIMORE	Kickoff	Boswell 24 yd. field goal	15	80	5:27	23-31	4	12:16
BALTIMORE	Punt	Nix 1 yd. pass from Roethlisberger	5	67	1:14	29-31	4	9:15
BALTIMORE	Kickoff	Bell 11 yd. run	8	68	3:15	36-38	4	3:29
BALTIMORE	Punt	Boswell 46 yd. field goal	10	55	1:43	39-38	4	0:42
NEW ENGLAND	Kickoff	Rogers 18 yd. pass from Roethlisberger	8	69	3:28	7-7	1	5:32
NEW ENGLAND	Punt	Boswell 51 yd. field goal	9	43	4:57	10-7	2	12:15
NEW ENGLAND	Kickoff	Bryant 4 yd. pass from Roethlisberger	15	78	8:39	17-10	2	0:25
NEW ENGLAND	Interception	Bell 3 yd. run	5	22	2:58	24-16	3	1:33
TAL VY LINGLAIND		Don o ya. ran			2.00	27 10		1.00

#### **2017 STEELERS SCORING DRIVES**

					Drive	Score		Time
Opponent	Obtained	Scoring Play	Plays	Yards	Time	Pit-Opp	Qtr	Remain
at Houston	Kickoff	Boswell 34 yd. field goal	8	59	4:20	3-0	1	10:40
at Houston	Punt	Hunter 5 yd. pass from Roethlisberger	6	54	2:04	10-0	1	6:59
at Houston	Interception	Nix 1yd. run	11	80	6:07	17-0	2	4:14
at Houston	Fumble	Boswell 36 yd. field goal	6	10	1:52	20-0	2	0:53
at Houston	Punt	Bell 10 yd. run	7	42	3:55	27-0	3	1:48
at Houston	Kickoff	Smith-Schuster 18 yd. pass from Roethlisberge	er 5	79	3:04	34-6	4	9:26
CLEVELAND	Kickoff	Heyward-Bey 29 yd. run	8	72	4:17	7-0	1	10:43
CLEVELAND	Punt	Smith-Schuster 20 yd. pass from Jones	3	28	1:21	14-0	2	13:26
CLEVELAND	Kickoff	Ridley 4 yd. run	8	75	3:47	21-7	2	7:59
CLEVELAND	Kickoff	Smith-Schuster 96 yd. kickoff return	0	96	0:12	28-24	3	10:42

#### **2017 OPPONENTS SCORING DRIVES**

					Drive	Score		Time
Opponent	Obtained	Scoring Play	Plays	Yards	Time	Pit-Opp	Qtr	<b>Remain</b>
at Cleveland	Kickoff	Kizer run for 1yd.	12	68	5:25	14-7	1	0:22
at Cleveland	Punt	Gonzalez 24 yd. field goal	7	53	4:29	14-10	3	9:27
at Cleveland	Kickoff	Coleman 3 yd. pass from Kizer	8	73	3:05	21-18	4	3:36
MINNESOTA	Kickoff	Forbath 42 yd. field goal	11	51	4:41	14-3	2	8:50
MINNESOTA	Kickoff	Hamm 1 yd. run	6	82	2:22	17-9	3	9:57
at Chicago	muffed punt	Howard 3 yd. run	6	29	3:24	0-7	1	9:09
at Chicago	kickoff	Shaheen 2 yd. pass from Glennon	9	75	4:59	7-14	2	0:43
at Chicago	Kickoff	Barth 24 yd. field goal	1	0	0:00	7-17	2	0:00
at Chicago	Kickoff	Howard 19 yd. run	4	74	1:33	23-17	5	8:27
at Baltimore	Interception	Tucker 42 yd. field goal	4	-6	0:56	19-3	3	12:32
at Baltimore	Missed FG	Wallace 16 yd. pass from Flacco	3	66	1:03	26-9	3	6:02
Jacksonville	Interception		8	47	4:05	3-7	1	12:19
Jacksonville	Interception							
Jacksonville	Interception	Church 51 yd. INT return						
Jacksonville	Punt	Myers 47 yd. field goal	13	67	8:07	9-23	4	6:43
<u>Jacksonville</u>		Fournette 90 yd. run	3	98	1:29	9-30	4	1:47
at Kansas City	Own kickoff	Butker 46 yd. field goal	4	4	1:29	3-2	1	6:20
at Kansas City		Thomas 57 yd. pass from Smith	8	82	2:50	12-10	4	6:13
at Kansas City		Butker 33 yd. field goal	6	52	1:07	19-13	4	2:17
CINCINNATI	Punt	Lafell 7 yd. pass from Dalton	8	53	3:34	7-7	1	0:10
CINCINNATI	Kickoff	Kroft 1 yd. pass from Dalton	12	75	5:40	14-14	2	7:12
at Detroit	Kickoff	Prater 48 yd. field goal	8	45	4:22	3-3	1	7:50
at Detroit	Punt	Prater 37 yd. field goal	8	39	3:33	6-3	2	4:10
at Detroit	Kickoff	Prater 51 yd. field goal	6	42	1:56	9-10	2	2:14
at Detroit	Fumble	Prater 34 yd. field goal	8	63	0:43	12-13	2	0:13
at Detroit	Kickoff	Prater 19 yd. field goal	10	74	5:07	20-15	4	12:54
at Indianapolis	Punt	Moncrief 60 yd. pass from Brissett	4	68	1:21	0-7	2	14:52
at Indianapolis	Punt	Vinatieri 48 yd. field goal	13	63	7:13	0-10	2	5:51
at Indianapolis	Kickoff	Rogers 61 yd. pass from Brissett	4	75	2:14	3-17	3	12:46
TENNESSEE	Kickoff	Mariota 7 yd. run	11	68	6:36	10-7	1	3:05
TENNESSEE	Kickoff	Matthews 75 yd. from Mariota	1	75	0:11	16-14	3	14:49
TENNESSEE	Kickoff	Succop 44 yd. field goal	8	49	4:27	23-17	3	5:34
GREEN BAY	Kick	Cobb 39 yd. pass from Hundley	6	60	3:29	6-7	1	4:45
GREEN BAY	Kick	Williams 54 yd. pass from Hundley	3	55	0:50	6-14	1	1:22
GREEN BAY	Kick	Adams 55 yd. pass from Hundley	6	76	2:54	21-14	3	12:06
GREEN BAY	Kick	Williams 4 yd. run	12	77	6:40	28-28	4	2:02
at Cincinnati	Interception	Bullock 35 yd. field goal	5	27	2:04	0-3	1	10:48
at Cincinnati	Punt	Green 8 yd. pass from Dalton	12	85	6:34	0-10	1	0:41
at Cincinnati	Punt	Green 15 yd. pass from Dalton	15	78 50	6:13	17-0	2	0:31
at Cincinnati	Kickoff	Bullock 41 yd. field goal	10	52	5:25	10-20	3_	3:33
BALTIMORE	Kickoff	Moore 30 yd. pass from Flacco	9	78	4:04	14-7	2	9:07
BALTIMORE	Kickoff	Collins 18 yd. run	5	85	2:21	17-14	2	1:53
BALTIMORE	Punt	Tucker 47 yd. field goal	6	46	2:07	20-17	3	10:06
BALTIMORE	Punt	Allen 1 yd. run	7	60	3:06	20-24	3	5:20
BALTIMORE	Punt	Ricard 6 yd. pass from Flacco	3 6	74 50	1:13	20-31	3	2:43
BALTIMORE	Kickoff	Allen 9 yd. run		<u>56</u>	2:31	29-38	4	6:44
NEW ENGLAND		Burkhead 1 yd. run	6	77 61	3:11	0-7	1	9:00
NEW ENGLAND	Kickoff	Gostkowski 32 yd. field goal	9	61	3:11	10-10	2	9:04
NEW ENGLAND		Cooks 4 yd. pass from Brady	12	75	6:10	17-16	3	8:50
NEW ENGLAND	Punt	Gostkowski 46 yd. field goal	9	44	3:42	24-19	4	3:56
NEW ENGLAND		Lewis 8 yd. run	<u>5</u> 7	77	1:10	24-27	4	0:56
at Houston	Kickoff	Hopkins 3 yd. pass from Yates  Johnson Jr. 2yd. run		75 74	4:18	27-6	4	12:30
CLEVELAND	Punt		5		1:40	14-7	2	11:46
CLEVELAND	Punt	Higgins 56 yd. pass from Kizer	2 7	60	0:46	21-14	2	7:13
CLEVELAND	Punt	Higgins 5 yd. pass from Kizer		68 55	4:06	28-21	3	10:54
CLEVELAND	Punt	Gonzalez 51 yd. field goal	16	55	8:38	28-24	3	2:04

## THIRD/FOURTH DOWN CONVERSIONS

		THIR	D DOWN		FOURT	TH DOWN	l
<u>Date</u>	<u>Opponent</u>	<u>Made</u>	Att.	Pct.	<u>Made</u>	Att.	Pct.
9/10/17	STEELERS	5	13	38%	0	0	0%
	at Cleveland	3	12	25%	2	2	100%
9/17/17	STEELERS	3	13	23%	0	0	0%
	Minnesota	5	15	30%	0	3	0%
9/24/17	STEELERS	4	11	36%	0	0	0%
	at Chicago	4	12	33%	0	0	0%
10/1/17	STEELERS	7	15	47%	0	0	0%
	at Baltimore	5	13	38%	0	2	0%
10/8/17	STEELERS	7	15	47%	0	0	0%
	Jacksonville	6	12	50%	0	0	0%
10/15/17	STEELERS	4	11	36%	0	0	0%
	at Kansas City	3	11	27%	0	2	0%
10/22/17	STEELERS	2	11	18%	1	3	33%
	at Cincinnati	3	11	27%	1	2	50%
10/29/17	STEELERS	7	14	50%	0	0	0%
	at Detroit	2	12	17%	0	2	0%
11/12/17	STEELERS	5	13	38%	0	0	0%
	at Indianapolis	6	15	40%	0	0	0%
11/16/17	STEELERS	4	12	33%	0	1	0%
	Tennessee	5	13	38%	1	2	50%
11/26/17	STEELERS	8	13	62%	1	1	100%
	Green Bay	6	13	46%	1	1	100%
12/4/17	STEELERS	4	12	33%	1	1	100%
	at Cincinnati	7	14	50%	0	0	0%
12/10/17	STEELERS	12	18	67%	0	0	0%
	Baltimore	4	10	40%	0	0	0%
12/17/17	STEELERS	10	16	63%	0	0	0%
	New England	3	9	33%	1	1	100%
12/25/17	STEELERS	7	12	58%	0	0	0%
	at Houston	3	12	25%	0	1	0%
12/31/17	STEELERS	3	10	30%	0	2	0%
	Cleveland	7	15	47%	0	1	0%
	STEELERS	92	209	44.0%	3	8	37.5%
	OPPONENTS	72	185	36.2%	6	19	31.5%



- **♦ Steelers/Opponents Long Plays**
- → Game-By-Game Off./Def./Spec. Teams
- → Top Individual Performances
- ♦ Opening Drives By-The-Half
- ♦ Individual Statistics By-The-Half
- → Player Stats Breakdown
- Quarterback Sacks/Hurries/Pressures
- Passes Defensed/Blocked Kicks
- **♦** Forced Turnovers-Results/Game-By-Game
- **♦ Weekly Rankings**
- ♦ Opposing Quarterbacks vs. Steelers



## **STEELERS LONG PLAYS**

## Min. passing/kickoff returns 25 yards; runs/punt returns 15 yards

#### STEELERS (65)

- (,		
Runs (18)		
29 yards	Darrius Heyward-Bey	CLEVELAND (12/31)
27 yards	Le'Veon Bell	at Kansas City (10/15)
23 yards	James Conner	at Baltimore (10/1)
22 yards	Le'Veon Bell	at Houston (12/25)
21 yards	Stevan Ridley	CLEVELAND (12/31)
21 yards	Le'Veon Bell	at Baltimore (10/1)
18 yards	Le'Veon Bell	NEW ENGLAND (12/17)
17 yards	Le'Veon Bell	at Kansas City (10/15)
17 yards	Le'Veon Bell	at Baltimore (10/1)
16 yards	Le'Veon Bell	at Cincinnati (12/4)
16 yards	Stevan Ridley	CLEVELAND (12/31)
15 yards	Le'Veon Bell	at Cleveland (9/10)
15 yards	Le'Veon Bell	JACKSONVILLE (10/8)
15 yards	Le'Veon Bell Le'Veon Bell	at Kansas City (10/15)
15 yards 15 yards	Le'Veon Bell	CINCINNATI (10/22) at Indianapolis (11/12)
15 yards	Le'Veon Bell	NEW ENGLAND (12/17)
15 yards	Stevan Ridley	CLEVELAND (12/31)
10 yaras	Ciovan Maioy	022 (22 (14)
Passes (37)		
97 yards	Ben Roethlisberger to JuJu Smith-Schuster*	at Detroit (10/29)
69 yards	Ben Roethlisberger to JuJu Smith-Schuster	NEW ENGLAND (12/17)
49 yards	Ben Roethlisberger to JuJu Smith-Schuster	at Houston (12/25)
39 yards	Ben Roethlisberger to JuJu Smith-Schuster	NEW ENGLAND (12/17)
36 yards	Ben Roethlisberger to JuJu Smith-Schuster	at Houston (12/25)
53 yards	Ben Roethlisberger to Antonio Brown	BALTIMORÈ (12/10)
51 yards	Ben Roethlisberger to Martavis Bryant	MINNESOTA (9/17)
51 yards	Ben Roethlisberger to Antonio Brown*	at Kansas City (10/15)
50 yards	Ben Roethlisberger to Antonio Brown	at Cleveland (9/10)
49 yards	Ben Roethlisberger to Antonio Brown	JACKSONVILLE (10/8)
46 yards	Landry Jones to JuJu Smith-Schuster	CLEVELAND (12/31)
44 yards	Robert Golden to Darrius Heyward-Bey	CINCINNATI (10/22)
44 yards	Ben Roethlisberger to JuJu Smith-Schuster	at Indianapolis (11/12)
43 yards	Ben Roethlisberger to Antonio Brown	BALTIMORE (12/10)
42 yards	Ben Roethlisberger to Le'Veon Bell	CINCINNATI (10/22)
41 yards	Ben Roethlisberger to Antonio Brown*	TENNESSEE (11/16)
41 yards 40 yards	Ben Roethlisberger to JuJu Smith-Schuster Ben Roethlisberger to Antonio Brown	at Detroit (10/29) at Detroit (10/29)
39 yards	Ben Roethlisberger to Antonio Brown	GREEN BAY (11/26)
39 yards	Ben Roethlisberger to Martavis Bryant	NEW ENGLAND (12/17)
38 yards	Ben Roethlisberger to Antonio Brown	at Cleveland (9/10)
35 yards	Ben Roethlisberger to Le'Veon Bell*	at Cincinnati (12/4)
34 yards	Landry Jones to JuJu Smith-Schuster	CLEVELAND (12/31)
34 yards	Ben Roethlisberger to Antonio Brown	BALTIMORE (12/10)
33 yards	Ben Roethlisberger to Le'Veon Bell	at Cincinnati (12/4)
33 yards	Ben Roethlisberger to Antonio Brown*	GREEN BAY (11/26)
32 yards	Ben Roethlisberger to Jesse James	at Detroit (10/29)
32 yards	Ben Roethlisberger to Antonio Brown	at Indianapolis (11/12)
31 yards	Ben Roethlisberger to JuJu Smith Schuster	CINCINNATI (10/22)
30 yards	Ben Roethlisberger to Antonio Brown	at Kansas City (10/15)
28 yards	Ben Roethlisberger to Antonio Brown	BALTIMORE (12/10)
28 yards	Ben Roethlisberger to Vance McDonald	CINCINNATI (10/22) MINNESOTA (9/17)
27 yards 26 yards	Ben Roethlisberger to Martavis Bryant* Ben Roethlisberger to Antonio Brown	MINNESOTA (9/17)
26 yards	Ben Roethlisberger to McDonald	at Kansas City (10/15)
26 yards	Ben Roethlisberger to Antonio Brown	at Kansas City (10/15)
25 yards	Ben Roethlisberger to JuJu Smith-Schuster	at Chicago (9/24)
20 yardo	2511 Hoodiniosoligal to dada Silikii Collactor	at 51116ag5 (6/21)
Punt Returns (5	5)	
27 yards	Eli Rogers	at Houston (12/25)
16 yards	Antonio Brown	TENNESSEE (11/16)
16 yards	Eli Rogers	at Houston (12/25)
15 yards	Eli Rogers	at Chicago (9/24)
15 yards	Eli Rogers	at Houston (12/25)
Kickoff Returns	s (5)	
96 yards	JuJu Smith-Schuster*	CLEVELAND (12/31)
38 yards	Martavis Bryant	GREEN BAY (11/26)
26 yards	JuJu Smith-Schuster	CLEVELAND (12/31)
25 yards	Terrell Watson	MINNESOTA (9/17)
25 yards	JuJu Smith-Schuster	at Indianapolis (11/12)

\*Touchdown

## **OPPONENT LONG PLAYS**

## Min. passing/kickoff returns 25 yards; runs/punt returns 15 yards

#### **OPPONENTS (62)**

D (40)		
Runs (18)	Language France (Lat	14 OKOONI) (II LE (40/0)
90 yards	Leonard Fournette*	JACKSONVILLE (10/8)
50 yards	Alex Collins Alfred Blue	at Baltimore (10/1)
48 yards 36 yards	Tarik Cohen	at Houston (12/25) at Chicago (9/24)
26 yards	Tarik Cohen	at Chicago (9/24)
25 yards	Joe Mixon	CINCINNATI (10/22)
25 yards	Dalvin Cook	MINNESOTA (9/17)
23 yards	Alex Collins	at Baltimore (10/1)
21 yards	Alex Collins	BALTIMORE (12/10)
20 yards	DeShone Kizer	CLEVELAND (12/31)
19 yards	Chris Ivory	JACKSONVILLE (10/8)
18 yards	Jordan Howard	at Chicago (9/24)
18 yards	Alex Collins	BALTIMORE (12/10)
17 yards	Joe Mixon	CINCINNATI (10/22)
17 yards	Alex Collins	BALTIMORE (12/10)
16 yards 16 yards	Derrick Henry Lamar Miller	TENNESSEE (11/16)
16 yards	DeShone Kizer	at Houston (12/25) CLEVELAND (12/31)
10 yards	Decirone Mizer	OLL VELAND (12/31)
Passes (33)		
75 yards `	Marcus Mariota to Rishard Matthews*	TENNESSEE (11/16)
61 yards	Jacoby Brissett to Chester Rogers*	at Indianapolis (11/12)
60 yards	Jacoby Brissett to Donte Moncrief*	at Indianapolis (11/12)
57 yards	Alex Smith to De'Anthony Thomas*	at Kansas City (10/15)
56 yards	DeShone Kizer to Rashard Higgins*	CLEVELAND (12/31)
55 yards	Brett Hundley to Davante Adams*	GREEN BAY (11/26)
54 yards	Brett Hundley to Jamaal Williams*	GREEN BAY (11/26)
54 yards 44 yards	DeShone Kizer to Josh Gordon  Matthew Stafford to Eric Ebron	CLEVELAND (12/31) at Detroit (10/29)
43 yards	Matthew Stafford to Marvin Jones	at Detroit (10/29)
43 yards	Tom Brady to Rob Gronkowski	NEW ENGLAND (12/17)
42 yards	Marcus Mariota to Delanie Walker	TENNESSEE (11/16)
40 yards	Joe Flacco to Mike Wallace	BALTIMORE (12/10)
39 yards	Brett Hundley to Randall Cobb*	GREEN BAY (11/26)
37 yards	Alex Smith to Kareem Hunt	at Kansas City (10/15)
37 yards	Joe Flacco to Alex Collins	BALTIMORE (12/10)
34 yards	Matthew Stafford to T.J. Jones	at Detroit (10/29)
34 yards	DeShone Kizer to David Njoku	CLEVELAND (12/31)
33 yards	Matthew Stafford to Marvin Jones	at Detroit (10/29)
33 yards	DeShone Kizer to Josh Gordon	CLEVELAND (12/31)
31 yards 31 yards	T.J. Yates to DeAndre Hopkins Blake Bortles to Margise Lee	at Houston (12/25) JACKSONVILLE (10/8)
31 yards	Tom Brady to Rob Gronkowski	NEW ENGLAND (12/17)
30 yards	Joe Flacco to Chris Moore	BALTIMORE (12/10)
29 yards	Alex Smith to Kareem Hunt	at Kansas City (10/15)
29 yards	DeShone Kizer to Ricardo Louis	at Cleveland (9/10)
27 yards	Andy Dalton to Brandon LaFell	at Cincinnati (12/4)
27 yards	Case Keenum to Kyle Rudolph	MINNESOTA (9/17)
26 yards	Tom Brady to Rob Gronkowski	NEW ENGLAND (12/17)
26 yards	Tom Brady to Rob Gronkowski	NEW ENGLAND (12/17)
25 yards	Matthew Stafford to T.J. Jones	at Detroit (10/29)
25 yards	Brett Hundley to Richard Rogers	GREEN BAY (11/26)
18 yards	DeShone Kizer to Corey Coleman	CLEVELAND (12/31)
Punt Returns (2	2)	
25 yards	Jabrill Peppers	at Cleveland (9/10)
17 yards	Chester Rogers	at Indianapolis (11/12)
Vielett Det	. (0)	
Kickoff Returns		BALTIMORE (12/10)
40 yards 35 yards	Michael Campanaro Jabrill Peppers	CLEVELAND (12/31)
30 yards	Alex Erickson	CINCINNATI (10/22)
29 yards	Deonte Thompson	at Chicago (9/24)
29 yards	Michael Campanro	at Baltimore (10/1)
27 yards	Jerick McKinnon	MINNESOTA (9/17)
27 yards	Alex Collins	at Baltimore (10/1)
25 yards	Jordan Todman	at Houston (12/25)
16 yards	Jordan Todman	at Houston (12/25)

<sup>\*</sup>Touchdown

#### **2017 GAME-BY-GAME OFFENSE**

Games	1	2	3	4	5	6	7	8	9	10	11	12	13	14	15	16
	Sept	Sept	Sept	Oct	Oct	Oct	Oct	Oct		Nov	Nov	Dec	Dec	Dec	Dec	Dec
	10	17	24	1	8	15	22	29		16	26	4	10	17	25	31
	@		@	@	140	@	OIN	@ DET	@	TEN	0.0	@ OIN	D 4 1	NE	@	01.5
Dointo	CLE 21	MIN	CHI 17	BAL 26	JAC	KC 19	CIN 29	DET 20	IND 18	TEN 40	GB 31	CIN 23	BAL 39	NE 24	HOU 34	CLE
Points		26			9											<b>7</b> 7
1st Quarter	7	7	0	3	3	2	7	3	0	10	6	0	7	7	10	
2nd Quarter	7	7	7	16	3	10	13	7	3	6	8	3	13	10	10	14
3rd Quarter	7	6	7	0	3	0	6	10	6	7	7	7	0	7	7	7
4th Quarter	0	6	3	7	0	7	3	0	11	17	10	13	19	0	7	0
Overtime	0	0	0	0	0	0	0	0	0	0	0	0	0	0	0	0
First Downs	16	22	19	22	21	23	21	17	18	25	28	24	31	21	20	20
Rushing	1	6	6	10	5	13	7	3	5	3	6	5	6	7	6	7
Passing	13	12	11	10	16	9	11	11	11	19	21	15	23	14	12	9
Penalty	2	4	2	2	0	1	3	3	2	3	1	4	2	0	2	4
3rd Down Eff.	5-13	3-13	4-11	7-15	7-15	4-11	2-11	7-14	5-13				12-18		7-12	3-10
Percentage	38%	23%	36%	47%	47%	36%	18%	50%	38%				67%	63%	58%	30%
4th Down Eff.	0-0	0	0	0	0	0	1-3	0	0	0-1	1-1	1/1	0/0	0/0	0/0	0-2
Percentage	0%	0%	0%	0%	0%	0%	33%	0%	0%		100%		100%	0%	0%	0%
Total Net Yards	290	335	282	381	371	439	420	392	316	349	462	374	545	413	330	348
Plays	54	69	59	73	77	63	68	60	62	69	70	63	85	36	58	58
Avg./Play	5.4	4.9	4.8	5.2	4.8	7.0	6.2	6.5	5.1	5.1	6.6	5.9	6.4	6.6	5.7	6.0
Net Yards Rush	35	102	70	173	70	194	152	75	88	65	121	92	59	143	104	124
Plays	17	32	17	42	20	37	43	29	30	21	24	22	16	31	28	28
Avg./Play	2.1	3.2	4.1	4.1	3.5	5.2	3.5	2.6	2.9	3.1	5.0	4.2	3.7	4.6	3.7	4.4
Net Yards Pass.	255	233	212	208	301	245	268	317	228	284	341	282	486	270	226	224
Sack/loss	1/8	2/10	2/17	1/8	2/11	1/7	0/0	0/0	1/8	3/15	1/10	1/8	3/20	2/11	0/0	3/15
Gross Yards	263	243	235	216	312	252	268	319	236	299	351	290	506	281	226	239
Att./Comp.	36/24	35/23	39/22	30/18	55/33	25/17	15/25	17/31	19/31	30/45	33/45	40/24	66/44	30/22	30/20	27/23
Int.	1	0	0	1	5	1	0	1	1	0	2	1	0	1	0	1
Avg./Play	6.9	6.3	5.0	6.7	5.3	9.4	10.7	10.2	7.1	5.9	7.4	6.9	7.0	8.4	7.5	7.5
Punts/Avg.	6/45.8	5/38.6	5/40.6	4/37.5	3/44.7 !	5/41.4 2	2/45.0 4	1/47.0	5/49.5	3/50.7 3	3/32.3	4/44.5	3/47.0	4/42.8	3/47.8	4/36.0
Blocked	0	0	0	0	0	0	0	0	0	0	0	0	0	0	0	0
Punt Ret./Yds.	3/32	2/-1	3/15	2/15	1/0	1	1/7	1	1/7	2/23	3/9	2/7	1/-2	1/2	5/82	2/11
Kickoff Ret./Yds.	1/4	2/45	1/24	2/36	2/14	1/11	1/16	0/0	2/43	1/21	2/58		6/78			4/157
Int. Ret./Yds.	1/17	0/0	1/0	1/0	1/0	1/16	0	0/0	1/0	4/98	2/3	1/0	1/35	1/13	1/0	1/0
Penalties/Yds.	13/143	10/72	6/40	8/60	0/0	6/57	1/5	5/37	9/70	7/61	5/45		6/101	6/63	4/24	3/15
Fumbles/Lost	1/0	0/0	2/2	1/0	0/0	1/0	0/0	1/1	1/0	1/0	1/1	0/0	1/0	1/0	0/0	4/1
Touchdowns	3	2	2	3	0	2	2	2	2	4	4	2	4	3	4	4
Rushing	0	0	1	2	0	1	0	1	0	0	0	0	2		2	2
Passing	2	2	1	1	0	1	2	1	2	4	4	2	2		2	1
Returns	0	0	0	0	0	0	0	0	0	0	0	0	0		0	1
Fumbles	1	0	2	0	0	1	0	1	0	1	1	0	1	1	0	4
Interceptions	1	0	0	1	5	1	0	1	1	0	2	-	0	-	0	1
Safeties Allowed	0	0	0	0	0	0	0	0	0	0	0		0		0	0
PAT/Att.	3/3	2/2	2/2	2/2	0/0	2/2	2/2	2/2	1/2	4/4	3/4	2/2	3/4	3/3	4/4	4/4
FG/Att.		2/2 4/4	1/2				2/2 5/5	2/2 2/2								
PG/Att. 2PT/Att.	0/0	4/4 0/0		2/3 0/1	3/3 0/0	1/1 0/0	0/0	0/0	2/3 1/1	4/4 0/0	1/1	3/3 0/0	4/4 0/1	1/1 0/0	4/6 2/2	0/0
	0/0		0								1/1					0/0
Time of Poss.	28:50		27:34	35:29	31:08	36:39								35:07		
Give/Take Rat.	1/1	0/1	2/1	1/3	5/1	1/0	0/2	2/1	1/1	0/4	2/0	1/0	0/1	1/1	0/2	2/2
Avg. Drive Start	Pit 21	Pit 32	Pit 36	Pit 31	Pit 22	Pit 21	Pit 29	Pit 25	Pit 32	Pit 44	Pit 32	Pit 22	Pit 21	Pit 27	7it 33	Pit 32

#### 2017 GAME-BY-GAME DEFENSE

Games	1	2	3		5	6	7	8	9	10	11	12	13	14	15	16
	Sept	Sept 17	Sept 24	Oct 1	Oct 8	Oct 15	Oct 22	Oct 29		Nov 16	Nov 26	Dec 4	Dec 10	Dec 17	Dec 25	Dec 31
	10 @	17	24 @	и @	0	13 @	22	29 @	12 @	10	20	4 @	10	17	23 @	31
	CLE	MIN	CHI	BAL	JAC	KC	CIN	DET		TEN	GB	CIN	BAL	NE		CLE
Points Allowed	18	9	23	0	30	13	14	15	13	17	28	20	38	27	6	24
1st Quarter	7	0	7	0	0	3	7	3	0	7	14	10	0	7	0	0
2nd Quarter	0	3	10		7	0	7	9	10	0	0	7	14	3	0	14
3rd Quarter	3	6	0	9	13	0	0	0	7	10	7	3	17	6	0	10
4th Quarter	8	0	0	0	10	10	0	3	0	0	7	0	7	11	6	0
Overtime	0	0	6	0	0	0	0	0	0	0	0	0	0	0	0	0
First Downs	20	14	18		15	12	11	21	13	17	15	19	26	21	13	17
Rushing	3	5	13	4	10	1	2	4	3	5	6	6	9	5	0	6
Passing	12	8	4	14	5	10	8	16	8	9	8	13	13	14	1	10
Penalty	5	1	1	0	0	1	1	1	2	3	1	0	4	2	7	1
3rd Down Eff.	3/15	5/15	4/12	5/13	6/12	3/11	3-11	2/12	6/15	5/13	6/13	7/14	4/10	3/9	3/12	7/15
Percentage	25%	33%	33%	38%	50%	27%	27%	17%	40%	38%	46%	50%	40%	33%	25%	47%
4th Down Eff.	2/2	0/3	0	0/2	0/0	0/2	1/2	0/2	0/0	1/2	1/1	0/0	0/0	1/1	0/1	0/1
Percentage	100%	0%	0%		0%	0%	50%	0%	0%		50%	0%		100%	0%	0%
Total Net Yards	237	237	306	288	313	251	179	482	267	316	307	353	413	360	227	374
Plays	62	60	62	68	53	52	51	69	56	60	54	60	62	56	52	63
Avg./Play	3.8	4.0	4.9	4.2	5.9	4.8	3.5	7.0	4.8	5.3	5.7	5.9	6.7	6.4	4.4	5.9
Net Yards Rush	57	91	222	82	231	28	71	71	71	52	80	130	152	77	176	102
Plays	25	20	38	15	37	15	17	22	29	21	24	22	26	19	28	27
Avg./Play	2.3	4.6	5.8	5.5	6.2	1.9	4.2	3.2	2.4	2.5	3.3	5.9	5.8	4.1	6.3	3.8
Net Yards Pass.	180	146	84	206	82	223	108	411	196	264	227	223	261	283	51	272
Sack/loss	7/42	2/21	2/17	4/29	2/13	3/23	4/32	2/11	3/26	5/42	4/18	2/11	1/8	2/15	7/42	6/42
Gross Yards	222	167	101	235	95	246	108	423	222	306	245	234	269	298	93	314
Att./Comp.	30/20	38/20	22/15	49/31	14/8	34/19	30/17	45/27	14/24	22/34	17/26	36/21	35/20	35/22	17/8	30/16
Int.	1	0	1	2	1	0	2	0	1	4	0	0	1	1	1	1
Avg./Play	42	3.7	3.5	3.9	5.1	6.0	3.2	8.7	7.3	6.8	7.6	5.9	7.3	7.6	2.1	7.6
Punts/Avg.	6/242	6/44.0	6/44.5	5/44.4	5/38	4/47.5	5/50	3/39.7	7/46.9	3/47.3	5/48.2	5/49.2	2 3/47.0	2/48.0	7/48.9	94/36.0
Blocked	1	0	0	0	0	0	0	0	0	0	0	0	0	0	0	1
Punt Ret./Yds.	3/34	1/12	1/0	1/0	0	3/39	1/19	2/21	4/17	1/10	0/0	2/9	1/-2	1/11	1/7	1/-2
Kickoff Ret./Yds.	1/14	2/52	3/69	4/96	1/14	2/46	1/16	1/20	0	5/103	3/59	2/29	6/78	4/74	2/41	4/102
Int. Ret./Yds.	1/17	0/0	0/0	2/21	5/103	1/16	2/-1	1/0	1/0	4/98	0/0	0/0	1/35	1/13	0/1	1/0
Penalties/Yds.	13/144	11/131	10/73	6/55	0/0	7/48	5/54	6/57	9/82	9/65	3/27	13/173	3/35	0/0	7/80	9/77
FF/FR	1/0	0/0	2/1	1/0	0/0	0/0	1/0	0/1	1/0	0/0	0/0	0/0	2/0	0/0	1/1	1/1
TD's Allowed	2	1	3	1	0	1	2	0	2	2	4	2	5	3	1	3
Rushing	1	1	2	0	0	0	0	0	0	1	1	0	3	2	0	1
Passing	1	0	1	1	0	1	2	0	2	1	3	2	2	1	1	2
Returns	0	0	0	0	0	0	0	0	0	0	0	0	0	0	0	0
Defense	0	0	0	0	0	0	0	0	0	0	0	0	0	0	0	0
Safeties	0	0	0	0	0	1	0	0	0	0	0	0	0	0	0	0
PAT/Att.	2/2	0/1	2/2		3/4	1/1	2/2	0/0	2/2	2/2	4/4	2/2	5/5	2/3	0/1	3/3
FG/Att.	1/1	1/1	1/2		1/1	2/2	0/0	5/5	1/1	1/2		2/2		2/2	0/0	1/1
2PT/Att.	1/1	0/0	0/0		0/0	0/0	0	0	0/0	0/0	0/0	0/0	0/0	1/1	0/0	0/0
Time of Poss.	31:10	25:38		24:31		23:21										30:55
Take/Give Rat.	1/1	1/0	2/1	1/3	5/1	0/1	0/2	2/1	1/1	0/4	0/0	0/1	1/0	1/1	2/0	2/2
Avg. Drive Start	CLV 29			BLT 28												
g. = o otal t	V-1 L/	27	5.11 00	22.20	55 20		J 127					LL	<b></b> 0	20		J 0

#### 2017 GAME-BY-GAME SPECIAL TEAMS

Games	1	2	3	4	5	6	7	8	(	9 10	11	12	13	14	15	16
	Sept	Sept	Sept	Oct	Oct	Oct	Oct	Oct	Nov	Nov	Nov	Dec	Dec	Dec	Dec	Dec
	10	17	24	1	8	15	22	29	12	16	26	4	10	17	25	31
	@		@	@		@		@	@			@			@	
	CLE	MIN	CHI	BAL	JAC	KC	CIN	DET	IND	TEN	GB	CIN	BAL	NE	HOU	CLE
PUNTS	6	5	6	4	5	4	2	4	6	3	3	4	3	4	3	5
Punts/Avg.	6/45.8	5/38.6	6/44.5	4/37.5	5/44.7	4/47.5	2/45	4/47	6/49.5	3/50.7	3/32.3	4/44.5	3/47.0	4/42.8	3/47.7	4/36
Yards	275	193	267	150	190	190	90	188	297	152	97	178	141	171	143	144
Long	59	46	62	48	42	54	51	53	58	59	36	58	48	60	57	46
Blocked	0	0	0	0	0	0	0	0	0	0	0	0	0	0	0	0
Touchback	0	0	0	0	0	0	0	0	0	0	0	0	0	0	0	0
Fair Catch	0	2	3	1	1	1	1	2	1	0	2	2	2	2	2	3
50+	2	0	0	0	2	1	1	2	4	1	0	2	0	1	1	0
120	0	2	3	1	2	2	0	2	3	1	3	3	0	1	1	2
KICKS	3	2	3	2	2	4	0	5	2	4	4	4	7	4	6	4
PAT/Att.	3/3	4/4	2/2	2/2	3/4	1/1	2/2	2/2	1/2	4/4	3/4	2/2	3/3	3/3	4/4	4/4
2-PT/Att.	0/0	0/0	0/0	0/1	0/0	0/0	0/0	0/0	1/1	0/0	1/1	0/0	0/1	0/0	0/0	0/0
Safeties	0	0	0	0	0	1	0	0	0	0	0	0	0	0	0	0
Points	3	12	3	6	3	1	2	6	3	0	5	0	3	3	2	4
FIELD GOALS	3	4	1	3	1	2	5	2	3	4	1	2	4	1	2	4
Made/Att.	0/0	4/4	1/2	3/5	1/1	2/2	5/5	2/2	2/3	4/4	1/1	2/2	4/4	1/1	2/2	0/0
Long	0	46	24	49	47	46	49	38	41	50	53	37	52	51	36	0
Blocked	0	0	0	0	0	0	0	0	0	0	0	0	0	0	0	0
Points	0	12	3	6	3	6	15	6	0	12	3	6	12	3	0	0
RETURNS	4	2	1	1	1	3	2	1	3	3	5	4	7	6	6	6
Punt Ret./Yds.	3/32	2/-1	1/0	1/0	0/0	3/39	1/7	1/0	1/7	2/23	3/9	2/7	1/-2	1/2	5/82	2/11
Long	13	0	0	0	0	32	7	0	7	16	7	7	0	2	27	14
Kickoff Ret./Yds	. 1/4	2/45	3/69	2/36	1	2/46	1/16	0	2/43	1/21	2/58	2/38	6/78	5/85	1/0	4/157
Long	4	25	29	21	14	29	16	0	25	21	38	22	23	27	0	96

# **TOP INDIVIDUAL PERFORMANCES**

#### **TOP STEEL ERS PERFORMANCES IN 2017**

OVER THE LEAST PERFORMANCES IN 2017												
Rushing Yards (100 o Player Le'Veon Bell	Opponent at Kansas City	<b>Date</b> 10/15	<b>No.</b> 32	<b>Yds.</b> 179	<b>Avg.</b> 5.6	<b>LG</b> 27	<b>TD</b>					
Le'Veon Bell Le'Veon Bell Le'Veon Bell	at Baltimore CINCINNATI NEW ENGLAND	10/1 10/22 12/17	35 35 24	144 134 117	4.1 3.8 4.9	21 15 18	2 0 1					
Receiving Yards (100					_							
Player	Opponent	Date	No.	Yds.	Avg.	LG	TD					
Antonio Brown	BALTIMORE	12/10	11	213	19.4	57	0					
JuJu Smith-Schuster	at Detroit	10/29	10	193	27.6	97 50	1					
Antonio Brown Antonio Brown	at Cleveland GREEN BAY	9/10 11/26	11 10	182 169	16.5 16.9	50 39	0 2					
Antonio Brown	JACKSONVILLE	10/8	10	157	15.7	39 49	0					
Antonio Brown	at Kansas City	10/5	8	155	19.4	51	1					
Antonio Brown	TENNESSEE	11/16	10	144	14.4	41	3					
JuJu Smith-Schuster	CLEVELAND	12/31	9	143	15.9	46	1					
JuJu Smith-Schuster	NEW ENGLAND	12/17	6	114	19.0	69	0					
Antonio Brown	at Chicago	9/24	10	110	11.0	23	1					
Le'Veon Bell	at Cincinnati	12/4	5	106	21.2	35	1					
Antonio Brown	at Cincinnati	12/4	8	101	12.6	24	1					
Passing Yards (300 or	r More)											
Player	Opponent	Date	Att.	Comp.	Yds.	TD	Int.	Rtg.				
Ben Roethlisberger	BALTIMORE	12/10	66	44	506	2	0	99.7				
Ben Roethlisberger	GREEN BAY	11/26	45	33	351	4	2	106.8				
Ben Roethlisberger	at Detroit	10/29	31	17	317	1	1	87.7				
Ben Roethlisberger	JACKSONVILLE	10/8	55	33	312	0	5	37.8				
TOP OPPONENT I	NDIVIDUAL PE	RFORMA	NCES IN	2017								
Rushing Yards (100 o	r More)											

Rushing Yards (100 d	or More)							
Player	Opponent	Date	No.	Yds.	Avg.	LG	TD	
Leonard Fournette	JACKSONVILLE	10/8	28	181	6.5	90	2	
Jordan Howard	at Chicago	9/24	23	140	6.0	19	2	
Alex Collins	BALTIMÖRE	12/10	18	120	6.7	21	1	
Alfred Blue	at Houston	12/25	16	108	6.8	48	0	
Receiving Yards (100	or More)							
Player	Opponent	Date	No.	Yds.	Avg.	LG	TD	
Rob Gronkowski	NEW ENGLAND	12/17	9	169	18.7	31	0	
Marvin Jones	at Detroit	10/29	11	128	21.3	43	0	
Josh Gordon	CLEVELAND	12/31	4	115	28.8	54	0	
Rishard Matthews	TENNESSEE	11/16	5	113	22.6	75	1	
Chester Rogers	at Indianapolis	11/12	6	104	17.3	61	1	
Passing Yards (300 o	or More)							
Player	Opponent	Date	Att.	Comp.	Yds.	TD	Int.	Rtg.
Matthew Stafford	at Detroit	10/29	45	27	423	0	0	91.2
DeShone Kizer	CLEVELAND	12/31	30	16	314	2	1	98.5
Marcus Mariota	TENNESSEE	11/16	33	22	306	1	4	66.8

## **2017 OPENING DRIVES (STEELERS)**

1<sup>st</sup> HALF 2<sup>nd</sup> HALF

<b>STEELERS</b>	<b>POINTS</b>	1ST DOWNS	YDS	<b>POINTS</b>	1ST DOWNS	<b>YDS</b>
Sept. 10 at Cle	0	0	14	0	0	-8
Sept. 17 MIN	0	0	7	3	0	3
Sept. 24 at CHI	0	0	3	0	2	28
Oct. 1 at BAL	3	6	84	0	0	4
Oct. 8 JAC	3	2	61	3	5	73
Oct. 15 at KC	0	3	34	0	1	24
Oct. 22 CIN	7	5	75	3	3	54
Oct. 29 at DET	3	2	59	3	2	28
Nov. 12 at IND	0	0	5	7	5	77
Nov. 16 TEN	7	4	75	7	6	75
Nov. 26 GB	7	5	64	0	2	34
Dec. 4 at CIN	0	1	28	7	4	78
Dec. 10 BAL	7	4	59	0	1	12
Dec. 17 NE	0	1	29	0	2	33
Dec. 25 at HOU	3	4	59	0	0	7
Dec. 31 CLE	7	4	72	7	0	0

## **2017 OPENING DRIVES (Opponents)**

1<sup>st</sup> HALF 2<sup>nd</sup> HALF

<b>OPPONENTS</b>	<b>POINTS</b>	1ST DOWNS	YDS	<b>POINTS</b>	1ST DOWNS	YDS
				<u> </u>		
Sept. 10 at Cle	0	0	-4	3	2	53
Sept. 17 MIN	0	1	19	0	0	6
Sept. 24 at CHI	0	0	-1	0	0	-2
Oct. 1 at BAL	0	2	36	3	0	-6
Oct. 8 JAC	0	0	5	0	0	0
Oct. 15 at KC	-2	0	-8	0	0	9
Oct. 22 CIN	0	2	37	0	0	9
Oct. 29 at DET	3	2	45	0	0	4
Nov. 12 at IND	0	0	8	7	2	75
Nov. 16 TEN	0	0	2	7	1	75
Nov. 26 GB	7	3	55	7	2	76
Dec. 4 at CIN	3	1	27	0	0	8
Dec. 10 BAL	0	2	53	3	1	46
Dec. 17 NE	7	4	72	7	5	79
Dec. 25 at HOU	0	0	-5	0	2	16
Dec. 31 CLE	0	0	-20	7	3	68

#### LE'VEON BELL...BY THE HALF

		FI	RST HAL	_F				S	ECOND	HALF	
Date Opponent	Att	Yds	Avg	Lg	TD		Att	Yds	Avg	Lg	TD
9/10/17 @ CLE 9/17/17 MIN	4 13	8 49	2.0 3.8	5 11	0		6 14	24 38	4.0 2.7	15 9	0
9/17/17 WIIN 9/24/17 @ CHI	6	49 22	3.8 3.7	9	0		14 9	38 39	4.3	13	0 1
10/1/17 @ BAL	16	57	3.6	16	1		19	87	4.6	21	1
10/8/17 JAC	9	28	3.1	13	0		6	19	3.2	15	0
10/15/17@ KC	17	99	5.8	17	1		15	80	5.3	27	0
10/22/17 CIN	14	51	3.6	11	0		21	83	4.0	15	0
10/29/17@ DET	13	41	3.2	8	1		12	35	2.9	8	0
11/12/17@ IND	9	40	4.4	15	0		17	40	2.4	9	0
11/16/17 TEN	4	19	4.8	7	0		8	27	3.4	7	0
11/26/17 GB	10	42	4.2	11	0		10	53	5.3	14	0
12/4/17@ CIN	7	25	3.6	5	0		11	51	4.6	16	0
12/10/17 BAL	7	28	4.0	10	1		6	20	3.3	11t	1
12/17/17 NE 12/25/17 @ HOU	12 10	50 47	4.2 4.7	10 22	0		12 7	67 5	5.6 7.1	18 49	1 1
12/31/17 CLE	10	47	4.7	22	U	Inactive	,	5	7.1	49	ı
12/31/17 GLL						mactive					
DECEIVING											
RECEIVING		FI	RST HAI	_F				S	ECOND	HALF	
Date Opponent	Rec	FI Yds	RST HAI Avg	_F _Lg	TD		Rec	S Yds	ECOND   Avg	HALF Lg	TD
Date Opponent 9/10/17 @ CLE	1			Lg 6	TD 0		2		<b>Avg</b> 4.5		<b>TD</b> 0
Date Opponent 9/10/17 @ CLE 9/17/17 MIN	1	<b>Yds</b> 6 0	<b>Avg</b> 6 0	<b>Lg</b> 6 0	0		2	Yds 9 4	<b>Avg</b> 4.5 1.0	<b>Lg</b> 10 4	0 0
Date Opponent 9/10/17 @ CLE 9/17/17 MIN 9/24/17 @ CHI	1 0 2	Yds 6 0 16	Avg 6 0 8.0	<b>Lg</b> 6 0 9	0 0 0		2 4 4	Yds 9 4 21	Avg 4.5 1.0 5.3	Lg 10 4 12	0 0 0
Date Opponent 9/10/17 @ CLE 9/17/17 MIN 9/24/17 @ CHI 10/1/17 @ BAL	1 0 2 3	Yds 6 0 16 38	Avg 6 0 8.0 12.7	Lg 6 0 9 18	0 0 0 0		2 4 4 1	Yds 9 4 21 4	Avg 4.5 1.0 5.3 4	Lg 10 4 12 4	0 0 0 0
Date Opponent 9/10/17 @ CLE 9/17/17 MIN 9/24/17 @ CHI 10/1/17 @ BAL 10/8/17 JAC	1 0 2 3 6	Yds 6 0 16 38 32	Avg 6 0 8.0 12.7 5.3	Lg 6 0 9 18 9	0 0 0 0		2 4 4 1 5	Yds 9 4 21 4 14	Avg 4.5 1.0 5.3 4 3.5	Lg 10 4 12 4 9	0 0 0 0
Date Opponent 9/10/17 @ CLE 9/17/17 MIN 9/24/17 @ CHI 10/1/17 @ BAL 10/8/17 JAC 10/15/17@ KC	1 0 2 3 6 2	Yds 6 0 16 38 32 3	Avg 6 0 8.0 12.7 5.3 1.5	Lg 6 0 9 18 9	0 0 0 0 0		2 4 4 1 5	Yds 9 4 21 4 14 9	Avg 4.5 1.0 5.3 4 3.5 9.0	Lg 10 4 12 4 9	0 0 0 0 0
Date Opponent 9/10/17 @ CLE 9/17/17 MIN 9/24/17 @ CHI 10/1/17 @ BAL 10/8/17 JAC 10/15/17@ KC 10/22/17 CIN	1 0 2 3 6 2 3	Yds 6 0 16 38 32 3 58	Avg 6 0 8.0 12.7 5.3 1.5 19.3	Lg 6 0 9 18 9 6 42	0 0 0 0 0 0		2 4 4 1 5 1	Yds 9 4 21 4 14 9	Avg 4.5 1.0 5.3 4 3.5 9.0 0	Lg 10 4 12 4 9 9	0 0 0 0 0 0
Date Opponent 9/10/17 @ CLE 9/17/17 MIN 9/24/17 @ CHI 10/1/17 @ BAL 10/8/17 JAC 10/15/17@ KC 10/22/17 CIN 10/29/17@ DET	1 0 2 3 6 2 3 1	Yds 6 0 16 38 32 3 58 2	Avg 6 0 8.0 12.7 5.3 1.5 19.3 2.0	Lg 6 0 9 18 9 6 42 2	0 0 0 0 0 0		2 4 4 1 5 1 0	Yds 9 4 21 4 14 9 0 3.0	Avg 4.5 1.0 5.3 4 3.5 9.0 0 3	Lg 10 4 12 4 9 9 0 3	0 0 0 0 0 0
Date Opponent 9/10/17 @ CLE 9/17/17 MIN 9/24/17 @ CHI 10/1/17 @ BAL 10/8/17 JAC 10/15/17@ KC 10/22/17 CIN 10/29/17@ DET 11/12/17 @ IND	1 0 2 3 6 2 3 1 1	Yds 6 0 16 38 32 3 58 2 9	Avg 6 0 8.0 12.7 5.3 1.5 19.3 2.0	Lg 6 0 9 18 9 6 42 2	0 0 0 0 0 0 0		2 4 4 1 5 1 0 1 4	Yds 9 4 21 4 14 9 0 3.0 23	Avg 4.5 1.0 5.3 4 3.5 9.0 0 3 5.8	Lg 10 4 12 4 9 9 0 3 13	0 0 0 0 0 0 0
Date Opponent 9/10/17 @ CLE 9/17/17 MIN 9/24/17 @ CHI 10/1/17 @ BAL 10/8/17 JAC 10/15/17@ KC 10/22/17 CIN 10/29/17@ DET	1 0 2 3 6 2 3 1	Yds 6 0 16 38 32 3 58 2	Avg 6 0 8.0 12.7 5.3 1.5 19.3 2.0	Lg 6 0 9 18 9 6 42 2	0 0 0 0 0 0		2 4 4 1 5 1 0	Yds 9 4 21 4 14 9 0 3.0	Avg 4.5 1.0 5.3 4 3.5 9.0 0 3	Lg 10 4 12 4 9 9 0 3	0 0 0 0 0 0
Date Opponent 9/10/17 @ CLE 9/17/17 MIN 9/24/17 @ CHI 10/1/17 @ BAL 10/8/17 JAC 10/15/17@ KC 10/22/17 CIN 10/29/17@ DET 11/12/17 @ IND 11/16/17 TEN	1 0 2 3 6 2 3 1 1	Yds 6 0 16 38 32 3 58 2 9	Avg 6 0 8.0 12.7 5.3 1.5 19.3 2.0 9 3.5	Lg 6 0 9 18 9 6 42 2 9 8	0 0 0 0 0 0 0		2 4 4 1 5 1 0 1 4 7	Yds 9 4 21 4 14 9 0 3.0 23 50	Avg 4.5 1.0 5.3 4 3.5 9.0 0 3 5.8 7.1	Lg 10 4 12 4 9 9 0 3 13	0 0 0 0 0 0 0 0
Date Opponent 9/10/17 @ CLE 9/17/17 MIN 9/24/17 @ CHI 10/1/17 @ BAL 10/8/17 JAC 10/15/17@ KC 10/22/17 CIN 10/29/17@ DET 11/12/17 @ IND 11/16/17 TEN 11/26/17 GB	1 0 2 3 6 2 3 1 1 2 6	Yds 6 0 16 38 32 3 58 2 9 7 27	Avg 6 0 8.0 12.7 5.3 1.5 19.3 2.0 9 3.5 4.5	Lg 6 0 9 18 9 6 42 2 9 8	0 0 0 0 0 0 0 0		2 4 4 1 5 1 0 1 4 7	Yds 9 4 21 4 14 9 0 3.0 23 50 61	Avg 4.5 1.0 5.3 4 3.5 9.0 0 3 5.8 7.1 10.2	Lg 10 4 12 4 9 9 0 3 13 14 15	0 0 0 0 0 0 0 0
Date Opponent 9/10/17 @ CLE 9/17/17 MIN 9/24/17 @ CHI 10/1/17 @ BAL 10/8/17 JAC 10/15/17@ KC 10/22/17 CIN 10/29/17@ DET 11/12/17 @ IND 11/16/17 TEN 11/26/17 GB 12/4/17@ CIN 12/10/17 BAL 12/17/17 NE	1 0 2 3 6 2 3 1 1 2 6 1 2	Yds 6 0 16 38 32 3 58 2 9 7 27 33 27 44	Avg 6 0 8.0 12.7 5.3 1.5 19.3 2.0 9 3.5 4.5 33 13.5	Lg 6 0 9 18 9 6 42 2 9 8 8 33 20 17	0 0 0 0 0 0 0 0 0		2 4 4 1 5 1 0 1 4 7 6 4 7	Yds 9 4 21 4 14 9 0 3.0 23 50 61 73	Avg 4.5 1.0 5.3 4 3.5 9.0 0 3 5.8 7.1 10.2 18.3 7.1 4.0	Lg 10 4 12 4 9 9 0 3 13 14 15 35t	0 0 0 0 0 0 0 0 0 0 0
Date Opponent 9/10/17 @ CLE 9/17/17 MIN 9/24/17 @ CHI 10/1/17 @ BAL 10/8/17 JAC 10/15/17@ KC 10/22/17 CIN 10/29/17@ DET 11/12/17 @ IND 11/16/17 TEN 11/26/17 GB 12/4/17@ CIN 12/10/17 BAL 12/17/17 NE 12/25/17 @ HOU	1 0 2 3 6 2 3 1 1 2 6 1 2	Yds 6 0 16 38 32 3 58 2 9 7 27 33 27	Avg 6 0 8.0 12.7 5.3 1.5 19.3 2.0 9 3.5 4.5 33 13.5	Lg 6 0 9 18 9 6 42 2 9 8 8 33 20	0 0 0 0 0 0 0 0 0 0		2 4 4 1 5 1 0 1 4 7 6 4 7	Yds 9 4 21 4 14 9 0 3.0 23 50 61 73 50	Avg 4.5 1.0 5.3 4 3.5 9.0 0 3 5.8 7.1 10.2 18.3 7.1	Lg 10 4 12 4 9 9 0 3 13 14 15 35t 12	0 0 0 0 0 0 0 0 0 0 0
Date Opponent 9/10/17 @ CLE 9/17/17 MIN 9/24/17 @ CHI 10/1/17 @ BAL 10/8/17 JAC 10/15/17@ KC 10/22/17 CIN 10/29/17@ DET 11/12/17 @ IND 11/16/17 TEN 11/26/17 GB 12/4/17@ CIN 12/10/17 BAL 12/17/17 NE	1 0 2 3 6 2 3 1 1 2 6 1 2	Yds 6 0 16 38 32 3 58 2 9 7 27 33 27 44	Avg 6 0 8.0 12.7 5.3 1.5 19.3 2.0 9 3.5 4.5 33 13.5	Lg 6 0 9 18 9 6 42 2 9 8 8 33 20 17	0 0 0 0 0 0 0 0 0 0	Inactive	2 4 4 1 5 1 0 1 4 7 6 4 7	Yds 9 4 21 4 14 9 0 3.0 23 50 61 73 50 4	Avg 4.5 1.0 5.3 4 3.5 9.0 0 3 5.8 7.1 10.2 18.3 7.1 4.0	Lg 10 4 12 4 9 9 0 3 13 14 15 35t 12 4	0 0 0 0 0 0 0 0 0 0 0

#### JAMES CONNER...BY THE HALF

		FI	RST HA	LF				SE	COND I	HALF	
Date Opponent	Att	Yds	Avg	Lg	TD		Att	Yds	Avg	Lg	TD
9/10/17 @ CLE	1	1	1.0	1	0		3	10	3.3	5	0
9/17/17 MIN	1	9	9.0	9	0		0	0	0	0	0
9/24/14 @ CHI	0	0	0	0	0		0	0	0	0	0
10/1/17 @ BAL	3	28	9.3	23	0		1	-2	-2	-2	0
10/8/17 JAC	0	0	0	0	0		3	9	3.0	5	0
10/15/17@ KC	2	14	7.0	11	0		0	0	0	0	0
10/22/17 CIN	1	5	5.0	5	0		2	14	7.0	10	0
10/29/17@ DET	1	1	1.0	1	0		0	0	0	0	0
11/12/17@ IND	0	0	0	0	0		1	12	12	12	0
11/16/17 TEN	2	-1	-0.5	0	0		3	13	4.3	5	0
11/26/17 GB	0	0	0	0	0		0	0	0	0	0
12/4/17@ CIN	0	0	0	0	0		3	12	4.0	10	0
12/10/17 BAL	2	6	3.0	6	0		0	0	0	0	0
12/17/17 NE	1	10	10.0	10	0		2	3	1.5	2	0
12/25/17 @ HOU						IR					
12/31/17 CLE						IR					

#### RECEIVING

		FI	RST HAI	LF				SE	ECOND F	HALF	
Date Opponent	Rec	Yds	Avg	Lg	TD		Rec	Yds	Avg	Lg	TD
9/10/17 @ CLE	1	1	1.0	1	0		3	10	3.3	5	0
9/17/17 MIN	1	9	9.0	9	0		0	0	0	0	0
9/24/14 @ CHI	0	0	0	0	0		0	0	0	0	0
10/1/17 @ BAL	3	28	9.3	23	0		1	-2	-2	-2	0
10/8/17 JAC	0	0	0	0	0		3	9	3.0	5	0
10/15/17@ KC	2	14	7.0	11	0		0	0	0	0	0
10/22/17 CIN	0	0	0	0	0		0	0	0	0	0
10/29/17@ DET	0	0	0	0	0		0	0	0	0	0
11/12/17@ IND	0	0	0	0	0		0	0	0	0	0
11/16/17 TEN	0	0	0	0	0		0	0	0	0	0
11/26/17 GB	0	0	0	0	0		0	0	0	0	0
12/4/17@ CIN	0	0	0	0	0		0	0	0	0	0
12/10/17 BAL	0	0	0	0	0		0	0	0	0	0
12/17/17 NE	0	0	0	0	0		0	0	0	0	0
12/25/17 @ HOU						IR					
12/31/17 CLE						IR					

#### TERRELL WATSON...BY THE HALF

		FI	RST HAL	_F				SE	ECOND I	HALF	
Date Opponent	Att	Yds	Avg	Lg	TD		Att	Yds	Avg	Lg	TD
9/10/17 @ CLE	0	0	Ō	Ō	0		0	0	Ō	Ō	0
9/17/17 MIN	0	0	0	0	0		1	1	1.0	1	0
9/24/17 @ CHI	1	3	3.0	3	0		0	0	0	0	0
10/1/17 @ BAL	1	1	1	1	0		0	0	0	0	0
10/8/17 JAC	0	0	0	0	0		0	0	0	0	0
10/15/17@ KC	1	3	3.0	3	0		0	0	0	0	0
10/22/17 CIN	0	0	0	0	0		1	0	0	0	0
10/29/17@ DET	0	0	0	0	0		0	0	0	0	0
11/12/17@ IND	0	0	0	0	0		0	0	0	0	0
11/16/17 TEN	0	0	0	0	0		0	0	0	0	0
11/26/17 GB						Practice Squad					
12/4/17@ CIN						Practice Squad					
12/10/17 BAL						Practice Squad					
12/17/17 NE						Practice Squad					
12/25/17 @ HOU						Practice Squad					
12/31/17 CLE						Practice Squad					

#### RECEIVING

		FI	RST HAL	_F				SE	ECOND I	HALF	
Date Opponent	Rec	Yds	Avg	Lg	TD		Rec	Yds	Avg	Lg	TD
9/10/17 @ CLE	0	0	0	0	0		0	0	0	0	0
9/17/17 MIN	0	0	0	0	0		0	0	0	0	0
9/24/17 @ CHI	0	0	0	0	0		0	0	0	0	0
10/1/17 @ BAL	0	0	0	0	0		0	0	0	0	0
10/8/17 JAC	0	0	0	0	0		0	0	0	0	0
10/15/17@ KC	0	0	0	0	0		0	0	0	0	0
10/22/17 CIN	0	0	0	0	0		0	0	0	0	0
10/29/17@ DET	0	0	0	0	0		0	0	0	0	0
11/12/17@ IND	0	0	0	0	0		0	0	0	0	0
11/16/17 TEN	0	0	0	0	0		0	0	0	0	0
11/26/17 GB						Practice Squad					
12/4/17@ CIN						Practice Squad					

11/26/17 GBPractice Squad12/4/17@ CINPractice Squad12/10/17 BALPractice Squad12/17/17 NEPractice Squad12/25/17 @ HOUPractice Squad12/31/17 CLEPractice Squad

#### ROOSEVELT NIX ...BY THE HALF

		FII	RST HAL	.F			SE	ECOND I	HALF	
Date Opponent	Att	Yds	Avg	Lg	TD	Att	Yds	Avg	Lg	TD
9/10/17 @ CLE 9/17/17 MIN	0 0	0 0	0 0	0 0	0 0	0	0 0	0 0	0 0	0
9/24/17 @ CHI	0	0	0	0	0	0	0	0	0	0
10/1/17 @ BAL	0	0	0	0	0	0	0	0	0	0
10/8/17 JAC	0	0	0	0	0	0	0	0	0	0
10/15/17@ KC	0	0	0	0	0	0	0	0	0	0
10/22/17 CIN	0	0	0	0	0	0	0	0	0	0
10/29/17@ DET	0	0	0	0	0	0	0	0	0	0
11/12/17@ IND	0	0	0	0	0	0	0	0	0	0
11/16/17 TEN	0	0	0	0	0	0	0	0	0	0
11/26/17 GB	0	0	0	0	0	0	0	0	0	0
12/4/17@ CIN	0	0	0	0	0	0	0	0	0	0
12/10/17 BAL 12/17/17 NE	0 0	0 0	0 0	0 0	0 0	0	0 0	0 0	0	0
12/17/17 NE 12/25/17 @ HOU	1	1	1.0	1	1	0	0	0	0	0
12/31/17 CLE	2	-1	-0.5	0	0	0	0	0	0	0
12/31/17 OLL	۷	'	0.5	U	O	O	O	Ü	O	U
RECEIVING										
			RST HAL		TD			ECOND F		TD
Date Opponent	Rec	Yds	Avg	Lg	TD	Rec	Yds	Avg	Lg	TD
Date Opponent 9/10/17 @ CLE	0	Yds 0	Avg 0	Lg 0	0	0	Yds 0	Avg 0	Lg 0	0
Date Opponent 9/10/17 @ CLE 9/17/17 MIN	0	<b>Yds</b> 0 0	<b>Avg</b> 0 0	<b>Lg</b> 0 0	0 0	0	<b>Yds</b> 0 0	<b>Avg</b> 0 0	<b>Lg</b> 0 0	0
Date Opponent 9/10/17 @ CLE 9/17/17 MIN 9/24/17 @ CHI	0 0 0	Yds 0 0 0	<b>Avg</b> 0 0 0	Lg 0 0	0 0 0	0 0 0	Yds 0 0 0	<b>Avg</b> 0 0 0	<b>Lg</b> 0 0 0	0 0 0
Date Opponent 9/10/17 @ CLE 9/17/17 MIN 9/24/17 @ CHI 10/1/17 @ BAL	0	<b>Yds</b> 0 0	<b>Avg</b> 0 0	Lg 0 0 0 0	0 0 0	0 0 0 0	<b>Yds</b> 0 0	Avg 0 0 0 0	Lg 0 0 0 0	0 0 0 0
Date Opponent 9/10/17 @ CLE 9/17/17 MIN 9/24/17 @ CHI	0 0 0 0	Yds 0 0 0	Avg 0 0 0 0	Lg 0 0	0 0 0	0 0 0	Yds 0 0 0 0	<b>Avg</b> 0 0 0	<b>Lg</b> 0 0 0	0 0 0
Date Opponent 9/10/17 @ CLE 9/17/17 MIN 9/24/17 @ CHI 10/1/17 @ BAL 10/8/17 JAC	0 0 0 0	Yds 0 0 0 0	Avg 0 0 0 0	Lg 0 0 0 0	0 0 0 0	0 0 0 0	Yds 0 0 0 0	Avg 0 0 0 0 0	Lg 0 0 0 0	0 0 0 0
Date Opponent 9/10/17 @ CLE 9/17/17 MIN 9/24/17 @ CHI 10/1/17 @ BAL 10/8/17 JAC 10/15/17@ KC 10/22/17 CIN 10/29/17 @ DET	0 0 0 0 0	Yds 0 0 0 0 0	Avg 0 0 0 0 0	Lg 0 0 0 0 0	0 0 0 0 0	0 0 0 0 0	Yds 0 0 0 0 0	Avg 0 0 0 0 0	Lg 0 0 0 0 0	0 0 0 0 0 0
Date Opponent 9/10/17 @ CLE 9/17/17 MIN 9/24/17 @ CHI 10/1/17 @ BAL 10/8/17 JAC 10/15/17@ KC 10/22/17 CIN 10/29/17 @ DET 11/12/17@ IND	0 0 0 0 0 0 0	Yds 0 0 0 0 0 0 0 0	Avg 0 0 0 0 0 0 0 0	Lg 0 0 0 0 0 0 0	0 0 0 0 0 0 0	0 0 0 0 0 0 0	Yds 0 0 0 0 0 0 0 0 0 0 0	Avg 0 0 0 0 0 0 0 0 0 0 0 0 0 0 0 0 0 0 0	Lg 0 0 0 0 0 0 0	0 0 0 0 0 0 0
Date Opponent 9/10/17 @ CLE 9/17/17 MIN 9/24/17 @ CHI 10/1/17 @ BAL 10/8/17 JAC 10/15/17 @ KC 10/22/17 CIN 10/29/17 @ DET 11/12/17@ IND 11/16/17 TEN	0 0 0 0 0 0 0 0	Yds	Avg 0 0 0 0 0 0 0 0 0 0 0 0 0 0 0 0 0 0 0	Lg 0 0 0 0 0 0 0 0	0 0 0 0 0 0 0	0 0 0 0 0 0 0 0	Yds 0 0 0 0 0 0 0 0 0 0 0 0 0 0 0 0 0 0 0	Avg 0 0 0 0 0 0 0 0 0 0 0 0 0 0 0 0 0 0 0	Lg 0 0 0 0 0 0 0 0	0 0 0 0 0 0 0
Date Opponent 9/10/17 @ CLE 9/17/17 MIN 9/24/17 @ CHI 10/1/17 @ BAL 10/8/17 JAC 10/15/17 @ KC 10/22/17 CIN 10/29/17 @ DET 11/12/17@ IND 11/16/17 TEN 11/26/17 GB	0 0 0 0 0 0 0 0	Yds 0 0 0 0 0 0 0 0 0 0 0 0 0 0 0 0 0 0 0	Avg 0 0 0 0 0 0 0 0 0 0 0 0 0 0 0 0 0 0 0	Lg 0 0 0 0 0 0 0 0	0 0 0 0 0 0 0	0 0 0 0 0 0 0 0	Yds 0 0 0 0 0 0 0 0 0 0 0 0 0 0 0 0 0 0 0	Avg 0 0 0 0 0 0 0 0 0 0 0 0 0 0 0 0 0 0 0	Lg 0 0 0 0 0 0 0 0	0 0 0 0 0 0 0 0
Date Opponent 9/10/17 @ CLE 9/17/17 MIN 9/24/17 @ CHI 10/11/17 @ BAL 10/8/17 JAC 10/15/17 @ KC 10/22/17 CIN 10/29/17 @ DET 11/12/17@ IND 11/16/17 TEN 11/26/17 GB 12/4/17@ CIN	0 0 0 0 0 0 0 0 0	Yds 0 0 0 0 0 0 0 0 0 0 0 0 0 0 0 0 0 0 0	Avg 0 0 0 0 0 0 0 0 0 0 0 0 0 0 0 0 0 0 0	Lg 0 0 0 0 0 0 0 0 0 0 0 0 0 0 0 0 0 0 0	0 0 0 0 0 0 0 0	0 0 0 0 0 0 0 0 0	Yds 0 0 0 0 0 0 0 0 0 0 0 0 0 0 0 0 0 0 0	Avg 0 0 0 0 0 0 0 0 0 0 0 0 0 0 0 0 0 0 0	Lg 0 0 0 0 0 0 0 0 0 0 0 0 0 0 0 0 0 0 0	0 0 0 0 0 0 0 0
Date Opponent 9/10/17 @ CLE 9/17/17 MIN 9/24/17 @ CHI 10/11/17 @ BAL 10/8/17 JAC 10/15/17 @ KC 10/22/17 CIN 10/29/17 @ DET 11/12/17@ IND 11/16/17 TEN 11/26/17 GB 12/4/17@ CIN 12/10/17 BAL	0 0 0 0 0 0 0 0 0 0	Yds 0 0 0 0 0 0 0 0 0 0 0 0 0 0 0 0 0 0 0	Avg 0 0 0 0 0 0 0 0 0 0 0 0 0 0 0 0 0 0 0	Lg 0 0 0 0 0 0 0 0 0 0 0 0 0 0 0 0 0 0 0	0 0 0 0 0 0 0 0 0	0 0 0 0 0 0 0 0 0 0 0	Yds 0 0 0 0 0 0 0 0 0 0 0 0 1	Avg 0 0 0 0 0 0 0 0 0 0 0 0 0 0 0 1.0	Lg 0 0 0 0 0 0 0 0 0 0 0 0 1 t	0 0 0 0 0 0 0 0 0 0 0
Date Opponent 9/10/17 @ CLE 9/17/17 MIN 9/24/17 @ CHI 10/1/17 @ BAL 10/8/17 JAC 10/15/17 @ KC 10/22/17 CIN 10/29/17 @ DET 11/12/17@ IND 11/16/17 TEN 11/26/17 GB 12/4/17@ CIN 12/10/17 BAL 12/17/17 NE	0 0 0 0 0 0 0 0 0 0 0 0 0 0 0 0 0 0 0	Yds 0 0 0 0 0 0 0 0 0 0 0 0 0 0 5	Avg 0 0 0 0 0 0 0 0 0 0 0 0 0 0 0 0 5.0	Lg 0 0 0 0 0 0 0 0 0 0 0 5	0 0 0 0 0 0 0 0 0	0 0 0 0 0 0 0 0 0 0 0	Yds 0 0 0 0 0 0 0 0 0 0 0 0 0 1 0 0 0 0 0	Avg 0 0 0 0 0 0 0 0 0 0 0 0 0 0 0 0 1.0 0 0	Lg 0 0 0 0 0 0 0 0 0 0 0	0 0 0 0 0 0 0 0 0 0
Date Opponent 9/10/17 @ CLE 9/17/17 MIN 9/24/17 @ CHI 10/11/17 @ BAL 10/8/17 JAC 10/15/17 @ KC 10/22/17 CIN 10/29/17 @ DET 11/12/17@ IND 11/16/17 TEN 11/26/17 GB 12/4/17@ CIN 12/10/17 BAL 12/17/17 NE 12/25/17 @ HOU	0 0 0 0 0 0 0 0 0 0 0 0 0 0 0 0 0 0 0	Yds 0 0 0 0 0 0 0 0 0 0 0 0 0 0 5 0 0	Avg 0 0 0 0 0 0 0 0 0 0 0 0 0 0 0 0 0 0 0	Lg 0 0 0 0 0 0 0 0 0 0 0 5 0	0 0 0 0 0 0 0 0 0 0	0 0 0 0 0 0 0 0 0 0 0 0	Yds 0 0 0 0 0 0 0 0 0 0 0 0 0 0 0 0 0 0 0	Avg 0 0 0 0 0 0 0 0 0 0 0 0 0 0 0 0 0 0 0	Lg 0 0 0 0 0 0 0 0 0 0 0	0 0 0 0 0 0 0 0 0 0 0 0
Date Opponent 9/10/17 @ CLE 9/17/17 MIN 9/24/17 @ CHI 10/1/17 @ BAL 10/8/17 JAC 10/15/17 @ KC 10/22/17 CIN 10/29/17 @ DET 11/12/17@ IND 11/16/17 TEN 11/26/17 GB 12/4/17@ CIN 12/10/17 BAL 12/17/17 NE	0 0 0 0 0 0 0 0 0 0 0 0 0 0 0 0 0 0 0	Yds 0 0 0 0 0 0 0 0 0 0 0 0 0 0 5	Avg 0 0 0 0 0 0 0 0 0 0 0 0 0 0 0 0 5.0	Lg 0 0 0 0 0 0 0 0 0 0 0 5	0 0 0 0 0 0 0 0 0	0 0 0 0 0 0 0 0 0 0 0	Yds 0 0 0 0 0 0 0 0 0 0 0 0 0 1 0 0 0 0 0	Avg 0 0 0 0 0 0 0 0 0 0 0 0 0 0 0 0 1.0 0 0	Lg 0 0 0 0 0 0 0 0 0 0 0	0 0 0 0 0 0 0 0 0 0

#### ANTONIO BROWN...BY THE HALF

		F	IRST HA	LF				S	ECOND I	HALF	
Date Opponent	Rec	Yds	Avg	Lg	TD		Rec	Yds	Avg	Lg	TD
9/10/17 @ CLE	6	102	17.0	50	0		5	80	16.0	38	0
9/17/17 MIN	3	28	9.3	12	0		2	34	17.0	26	0
9/24/17 @ CHI	7	77	11.0	23	1		3	33	11.0	13	0
10/1/17 @ BAL	3	26	8.7	14	0		1	8	8	8	0
10/8/17 JAC	4	97	24.3	49	0		6	60	10	21	0
10/15/17@ KC	4	47	11.8	26	0		4	108	27	51t	1
10/22/17 CIN	3	46	15.3	23	1		1	19	19	19	0
10/29/17@ DET	4	71	17.8	40	0		1	-1	-1.0	-1	0
11/12/17@ IND	2	15	7.5	10	0		1	32	32.0	32	0
11/16/17 TEN	5	88	17.6	41	1		5	56	11.2	23	2
11/26/17 GB	4	74	18.5	39	0		6	95	15.8	33t	2
12/4/17@ CIN	3	41	13.7	20	0		5	60	12.0	24	1
12/10/17 BAL	4	74	18.5	43	0		7	139	19.9	57	0
12/17/17 NE	2	24	12.0	19	0		0	0	0	0	0
12/25/17 @ HOU						Inactive					
12/31/17 CLE						Inactive					

RUSHING
---------

		FII	RST HAI		SECOND HALF					
Date Opponent	Att	Yds	Avg	Lg	TD	Att	Yds	Avg	Lg	TD
9/10/17 @ CLE	0	0	0	0	0	0	0	0	0	0
9/17/17 MIN	0	0	0	0	0	0	0	0	0	0
9/24/17 @ CHI	0	0	0	0	0	0	0	0	0	0
10/1/17 @ BAL	0	0	0	0	0	0	0	0	0	0
10/8/17 JAC	0	0	0	0	0	0	0	0	0	0
10/15/17@ KC	0	0	0	0	0	0	0	0	0	0
10/22/17 CIN	0	0	0	0	0	0	0	0	0	0
10/29/17@ DET	0	0	0	0	0	0	0	0	0	0
11/12/17@ IND	0	0	0	0	0	0	0	0	0	0
11/16/17 TEN	0	0	0	0	0	0	0	0	0	0
11/26/17 GB	0	0	0	0	0	0	0	0	0	0
12/4/17@ CIN	0	0	0	0	0	0	0	0	0	0
12/10/17 BAL	0	0	0	0	0	0	0	0	0	0
12/17/17 NE	0	0	0	0	0	0	0	0	0	0
12/25/17 @ HOU	0	0	0	0	0	0	0	0	0	0
12/31/17 CLE	0	0	0	0	0	0	0	0	0	0

#### MARTAVIS BRYANT...BY THE HALF

		FI			SI	ECOND	HALF				
Date Opponent	Rec	Yds	Avg	Lg	TD		Rec	Yds	Avg	Lg	TD
9/10/17 @ CLE	1	0	0	0	0		1	14	14	14	0
9/17/17 MIN	1	27	27	27	1		2	64	32	51	0
9/24/17 @ CHI	2	30	15	17	0		0	0	0	0	0
10/1/17 @ BAL	3	48	16	24	0		0	0	0	0	0
10/8/17 JAC	1	1	2	2	0		4	19	4.8	9	0
10/15/17@ KC	2	27	13.5	20	0		0	0	0	0	0
10/22/17 CIN	1	3	3.0	3	0		0	0	0	0	0
10/29/17@ DET						Inactive					
11/12/17@ IND	1	13	13.0	13	0		2	29	14.5	19	0
11/16/17 TEN	0	0	0	0	0		2	30	15.0	20	0
11/26/17 GB	2	27	13.5	17	1		2	13	6.5	10	0
12/4/17@ CIN	3	28	9.3	15	0		1	12	12.0	12	0
12/10/17 BAL	4	17	4.3	8	0		2	16	8.0	9	0
12/17/17 NE	3	53	17.7	39	1		1	6	6.0	6	0
12/25/17 @ HOU	3	60	20.0	36	0		0	0	0	0	0
12/31/17 CLE	4	40	10.0	15	0		2	25	12.5	17	0

#### RUSHING

		FII				SE	COND I	HALF			
Date Opponent	Att	Yds	Avg	Lg	TD		Att	Yds	Avg	Lg	TD
9/10/17 @ CLE	0	0	0	0	0		0	0	0	0	0
9/17/17 MIN	1	7	7	7	0		0	0	0	0	0
9/24/17 @ CHI	0	0	0	0	0		0	0	0	0	0
10/1/17 @ BAL	0	0	0	0	0		0	0	0	0	0
10/8/17 JAC	1	13	13	13	0		0	0	0	0	0
10/15/17@ KC	0	0	0	0	0		0	0	0	0	0
10/22/17 CIN	1	2	2.0	2	0		0	0	0	0	0
10/29/17@ DET						Inactive					
11/12/17@ IND	1	-9	-9	-9	0		0	0	0	0	0
11/16/17 TEN	0	0	0	0	0		0	0	0	0	0
11/26/17 GB	1	1.0	1	1	0		0	0	0	0	0
12/4/17@ CIN	0	0	0	0	0		0	0	0	0	0
12/10/17 BAL	0	0	0	0	0		0	0	0	0	0
12/17/17 NE	0	0	0	0	0		0	0	0	0	0
12/25/17 @ HOU	0	0	0	0	0		1	8	8.0	8	0
12/31/17 CLE	0	0	0	0	0		0	0	0	0	0

#### DARRIUS HEYWARD-BEY...BY THE HALF

	FIRST HALF							SECOND HALF			
Date Opponent	Rec	Yds	Avg	Lg	TD		Rec	Yds	Avg	Lg	TD
9/10/17 @ CLE 9/17/17 MIN	0 0	0	0 0	0 0	0 0		0	0	0	0 0	0
9/24/17 @ CHI	0	0	0	0	0		0	0	0	0	0
10/1/17 @ BAL	0	0	0	0	0		0	0	0	0	0
10/8/17 JAC	0	0	0	0	0		0	0	0	0	0
10/15/17@ KC	0	0	0	0	0		0	0	0	0	0
10/22/17 CIN	0	0	0	0	0		1	44	44.0	44	0
10/29/17@ DET	0	0	0	0	0		0	0	0	0	0
11/12/17@ IND	0	0	0	0	0		0	0	0	0	0
11/16/17 TEN	0	0	0	0	0		0	0	0	0	0
11/26/17 GB	0	0	0	0	0		0	0	0	0	0
12/4/17@ CIN 12/10/17 BAL	0	0	0	0 0	0 0		0	0	0	0 0	0
12/10/17 DAL 12/17/17 NE	0	0	0	0	0		1	3	3.0	3	0
12/17/17 NC 12/25/17 @ HOU	0	0	0	0	0		0	0	0	0	0
12/31/17 CLE	0	0	0	0	0		0	0	0	0	0
	-		-	-	-		_	-	-	-	-
RUSHING		Е	DCT IIAI	г				C	COND	IIALE	
	Att		RST HAL		TD		Δtt		ECOND		TD
RUSHING  Date Opponent 9/10/17 @ CLE	Att 0	FI Yds 0	RST HAL Avg 0	-F Lg 0	<b>TD</b> 0		Att 0	SI Yds 0	ECOND   Avg 0	HALF Lg 0	TD 0
Date Opponent		Yds	Avg	Lg				Yds	Avg	Lg	
Date Opponent 9/10/17 @ CLE	0	Yds 0	Avg 0	Lg 0	0		0	Yds 0	Avg 0	Lg 0	0
Date Opponent 9/10/17 @ CLE 9/17/17 MIN 9/24/17 @ CHI 10/1/14 @ BAL	0 0 0 0	Yds 0 0 0 0	<b>Avg</b> 0 0	<b>Lg</b> 0 0	0 0		0 0 0 1	<b>Yds</b> 0 0	<b>Avg</b> 0 0	<b>Lg</b> 0 0	0 0
Date Opponent 9/10/17 @ CLE 9/17/17 MIN 9/24/17 @ CHI 10/1/14 @ BAL 10/8/17 JAC	0 0 0 0	Yds 0 0 0 0	Avg 0 0 0 0	Lg 0 0 0 0	0 0 0 0		0 0 0 1 0	Yds 0 0 0 3 0	Avg 0 0 0 0 3.0	Lg 0 0 0 3 0	0 0 0 0
Date Opponent 9/10/17 @ CLE 9/17/17 MIN 9/24/17 @ CHI 10/1/14 @ BAL 10/8/17 JAC 10/15/17@ KC	0 0 0 0 0	Yds 0 0 0 0 0	Avg 0 0 0 0 0	Lg 0 0 0 0 0	0 0 0 0 0		0 0 0 1 0	Yds 0 0 0 3 0	Avg 0 0 0 0 3.0 0	Lg 0 0 0 3 0	0 0 0 0 0
Date Opponent 9/10/17 @ CLE 9/17/17 MIN 9/24/17 @ CHI 10/1/14 @ BAL 10/8/17 JAC 10/15/17 @ KC 10/22/17 CIN	0 0 0 0 0 0	Yds 0 0 0 0 0 0	Avg 0 0 0 0 0 0	Lg 0 0 0 0 0 0	0 0 0 0 0 0		0 0 0 1 0 0	Yds 0 0 0 3 0 0	Avg 0 0 0 3.0 0	Lg 0 0 0 3 0 0	0 0 0 0 0 0
Date Opponent 9/10/17 @ CLE 9/17/17 MIN 9/24/17 @ CHI 10/1/14 @ BAL 10/8/17 JAC 10/15/17 @ KC 10/22/17 CIN 10/29/17 @ DET	0 0 0 0 0 0	Yds 0 0 0 0 0 0 0 0 0 0	Avg 0 0 0 0 0 0 0 0 0 0 0 0 0 0 0 0 0 0 0	Lg 0 0 0 0 0 0 0	0 0 0 0 0 0		0 0 0 1 0 0 0	Yds 0 0 0 3 0 0 0 0	Avg 0 0 0 3.0 0 0	Lg 0 0 0 3 0 0 0	0 0 0 0 0 0
Date Opponent 9/10/17 @ CLE 9/17/17 MIN 9/24/17 @ CHI 10/1/14 @ BAL 10/8/17 JAC 10/15/17 @ KC 10/22/17 CIN 10/29/17 @ DET 11/12/17@ IND	0 0 0 0 0 0 0	Yds 0 0 0 0 0 0 0 0	Avg 0 0 0 0 0 0 0 0 0 0 0 0 0 0 0 0 0 0 0	Lg 0 0 0 0 0 0 0	0 0 0 0 0 0 0		0 0 0 1 0 0 0	Yds 0 0 0 0 3 0 0 0 0 0 0 0 0 0 0	Avg 0 0 0 3.0 0 0 0	Lg 0 0 0 3 0 0 0	0 0 0 0 0 0 0
Date Opponent 9/10/17 @ CLE 9/17/17 MIN 9/24/17 @ CHI 10/1/14 @ BAL 10/8/17 JAC 10/15/17 @ KC 10/22/17 CIN 10/29/17 @ DET 11/12/17@ IND 11/16/17 TEN	0 0 0 0 0 0 0 0	Yds 0 0 0 0 0 0 0 0 0 0 0 0 0 0 0 0 0 0 0	Avg 0 0 0 0 0 0 0 0 0 0 0 0 0 0 0 0 0 0 0	Lg 0 0 0 0 0 0 0	0 0 0 0 0 0 0		0 0 0 1 0 0 0 0	Yds 0 0 0 0 0 0 0 0 0 0 0 0 0 0 0 0 0 0 0	Avg 0 0 0 0 0 0 0 0 0 0 0 0 0 0 0 0 0 0 0	Lg 0 0 0 0 0 0 0 0 0 0 0 0 0 0 0 0 0 0 0	0 0 0 0 0 0 0 0
Date Opponent 9/10/17 @ CLE 9/17/17 MIN 9/24/17 @ CHI 10/11/14 @ BAL 10/8/17 JAC 10/15/17 @ KC 10/22/17 CIN 10/29/17 @ DET 11/12/17@ IND 11/16/17 TEN 11/26/17 GB	0 0 0 0 0 0 0 0	Yds 0 0 0 0 0 0 0 0 0 0 0 0 0 0 0 0 0 0 0	Avg 0 0 0 0 0 0 0 0 0 0 0 0 0 0 0 0 0 0 0	Lg 0 0 0 0 0 0 0 0	0 0 0 0 0 0 0		0 0 0 1 0 0 0 0 0	Yds 0 0 0 0 0 0 0 0 0 0 0 0 0 0 0 0 0 0 0	Avg 0 0 0 0 0 0 0 0 0 0 0 0 0 0 0 0 0 0 0	Lg 0 0 0 0 3 0 0 0 0 0	0 0 0 0 0 0 0 0 0
Date Opponent 9/10/17 @ CLE 9/17/17 MIN 9/24/17 @ CHI 10/11/14 @ BAL 10/8/17 JAC 10/15/17 @ KC 10/22/17 CIN 10/29/17 @ DET 11/12/17@ IND 11/16/17 TEN 11/26/17 GB 12/4/17@ CIN	0 0 0 0 0 0 0 0 0	Yds	Avg 0 0 0 0 0 0 0 0 0 0 0 0 0 0 0 0 0 0 0	Lg 0 0 0 0 0 0 0 0 0 0 0 0 0 0 0 0 0 0 0	0 0 0 0 0 0 0 0		0 0 0 1 0 0 0 0 0	Yds 0 0 0 0 0 0 0 0 0 0 0 0 0 0 0 0 0 0 0	Avg 0 0 0 0 0 0 0 0 0 0 0 0 0 0 0 0 0 0 0	Lg 0 0 0 0 0 0 0 0 0 0	0 0 0 0 0 0 0 0 0
Date Opponent 9/10/17 @ CLE 9/17/17 MIN 9/24/17 @ CHI 10/11/14 @ BAL 10/8/17 JAC 10/15/17 @ KC 10/22/17 CIN 10/29/17 @ DET 11/12/17@ IND 11/16/17 TEN 11/26/17 GB	0 0 0 0 0 0 0 0	Yds 0 0 0 0 0 0 0 0 0 0 0 0 0 0 0 0 0 0 0	Avg 0 0 0 0 0 0 0 0 0 0 0 0 0 0 0 0 0 0 0	Lg 0 0 0 0 0 0 0 0	0 0 0 0 0 0 0		0 0 0 1 0 0 0 0 0	Yds 0 0 0 0 0 0 0 0 0 0 0 0 0 0 0 0 0 0 0	Avg 0 0 0 0 0 0 0 0 0 0 0 0 0 0 0 0 0 0 0	Lg 0 0 0 0 3 0 0 0 0 0	0 0 0 0 0 0 0 0 0
Date Opponent 9/10/17 @ CLE 9/17/17 MIN 9/24/17 @ CHI 10/11/14 @ BAL 10/8/17 JAC 10/15/17 @ KC 10/22/17 CIN 10/29/17 @ DET 11/12/17@ IND 11/16/17 TEN 11/26/17 GB 12/4/17@ CIN 12/10/17 BAL	0 0 0 0 0 0 0 0 0	Yds	Avg 0 0 0 0 0 0 0 0 0 0 0 0 0 0 0 0 0 0 0	Lg 0 0 0 0 0 0 0 0 0 0 0 0 0 0 0 0 0 0 0	0 0 0 0 0 0 0 0 0		0 0 0 1 0 0 0 0 0 0	Yds	Avg 0 0 0 3.0 0 0 0 0 0 0 0 0	Lg 0 0 0 0 0 0 0 0 0 0 0 0 0 0 0 0 0 0 0	0 0 0 0 0 0 0 0 0
Date Opponent 9/10/17 @ CLE 9/17/17 MIN 9/24/17 @ CHI 10/11/14 @ BAL 10/8/17 JAC 10/15/17 @ KC 10/22/17 CIN 10/29/17 @ DET 11/12/17@ IND 11/16/17 TEN 11/26/17 GB 12/4/17@ CIN 12/10/17 BAL 12/17/17 NE	0 0 0 0 0 0 0 0 0 0	Yds	Avg 0 0 0 0 0 0 0 0 0 0 0 0 0 0 0 0 0 0 0	Lg 0 0 0 0 0 0 0 0 0 0 0 0 0 0 0 0 0 0 0	0 0 0 0 0 0 0 0 0		0 0 0 1 0 0 0 0 0 0 0	Yds	Avg 0 0 0 3.0 0 0 0 0 0 0 0 0 0 0 0 0 0	Lg 0 0 0 0 0 0 0 0 0 0 0 0 0 0 0 0 0 0 0	0 0 0 0 0 0 0 0 0 0

#### JUJU SMITH-SCHUSTER...BY THE HALF

		FI	RST HA	LF		SECOND HALF					
Date Opponent	Rec	Yds	Avg	Lg	TD	Rec	Yds	Avg	Lg	TD	
9/10/17 @ CLE	0	0	0	0	0	0	0	0	0	0	
9/17/17 MIN	2	7	3.5	4	1	1	9	9	9	0	
9/24/17 @ CHI	1	14	14.0	14	0	1	25	25	25	0	
10/1/17 @ BAL	2	30	15	19	1	1	17	17	17	0	
10/8/17 JAC	1	21	21.0	21	0	3	37	12.3	14	0	
10/15/17@ KC	2	20	10.0	15	0	1	12	12	12	0	
10/22/17 CIN	2	39	19.5	31	1	0	0	0	0	0	
10/29/17@ DET	3	61	20.3	41	0	4	132	33.0	97t	1	
11/12/17@ IND	2	26	13.0	15	0	3	71	23.7	44	1	
11/16/17 TEN	1	11	11.0	11	0	3	36	12.0	18	0	
11/26/17 GB	0	0	0	0	0	0	0	0	0	0	
12/4/17@ CIN	1	7	7.0	7	0	3	10	3.3	5	0	
12/10/17 BAL				Res	erve/Su	spension by commission	ner				
12/17/17 NE	3	36	12.0	17	0	3	78	26.0	69	0	
12/25/17 @ HOU	1	-2	-2	0	0	5	77	15.4	49	1	
12/31/17 CLE	7	127	18.1	46	1	2	16	8.0	10	0	

		FII	RST HAL	.F SECC					HALF	
Date Opponent	Att	Yds	Avg	Lg	TD	Att	Yds	Avg	Lg	TD
9/10/17 @ CLE	0	0	0	0	0	0	0	0	0	0
9/17/17 MIN	0	0	0	0	0	0	0	0	0	0
9/24/17 @ CHI	0	0	0	0	0	0	0	0	0	0
10/1/17 @ BAL	0	0	0	0	0	0	0	0	0	0
10/8/17 JAC	0	0	0	0	0	0	0	0	0	0
10/15/17@ KC	0	0	0	0	0	0	0	0	0	0
10/22/17 CIN	0	0	0	0	0	0	0	0	0	0
10/29/17@ DET	0	0	0	0	0	0	0	0	0	0
11/12/17@ IND	0	0	0	0	0	0	0	0	0	0
11/16/17 TEN	0	0	0	0	0	0	0	0	0	0
11/26/17 GB	0	0	0	0	0	0	0	0	0	0
12/4/17@ CIN	0	0	0	0	0	0	0	0	0	0
12/10/17 BAL				Re	serve/Su	spension by commission	ner			
12/17/17 NE	0	0	0	0	0	0	0	0	0	0
12/25/17 @ HOU	0	0	0	0	0	0	0	0	0	0
12/31/17 CLE	0	0	0	0	0	0	0	0	0	0

#### ELI ROGERS...BY THE HALF

		FI	RST HA	LF			SI	SECOND HALF			
Date Opponent	Rec	Yds	Avg	Lg	TD		Rec	Yds	Avg	Lg	TD
9/10/17 @ CLE	2	11	5.5	9	0		0	0	0	0	0
9/17/17 MIN	0	0	0	0	0		4	43	10.8	16	0
9/24/17 @ CHI	0	0	0	0	0		0	0	0	0	0
10/1/17 @ BAL						Inactive					
10/8/17 JAC						Inactive					
10/15/17@ KC	0	0	0	0	0		0	0	0	0	0
10/22/17 CIN	1	10	10.0	10	0		0	0	0	0	0
10/29/17@ DET	0	0	0	0	0		0	0	0	0	0
11/12/17@ IND	0	0	0	0	0		1	2	2.0	2	0
11/16/17 TEN	0	0	0	0	0		0	0	0	0	0
11/26/17 GB	1	4	4.0	4	0		2	17	8.5	11	0
12/4/17@ CIN	0	0	0	0	0		1	4	4.0	4	0
12/10/17 BAL	2	24	12.0	16	0		1	9	9.0	9	0
12/17/17 NE	1	18	18.0	18t	18		0	0	0	0	0
12/25/17 @ HOU	1	6	6.0	6	0		0	0	0	0	0
12/31/17 CLE	1	1	1.0	1	0		0	0	0	0	0

#### RUSHING

RUJIIIIU											
		FI	RST HAI	_F				SI	ECOND F	<del>1</del> ALF	
Date Opponent	Att	Yds	Avg	Lg	TD		Att	Yds	Avg	Lg	TD
9/10/17 @ CLE	0	0	0	0	0		0	0	0	0	0
9/17/17 MIN	0	0	0	0	0		0	0	0	0	0
9/24/17 @ CHI	0	0	0	0	0		0	0	0	0	0
10/1/17 @ BAL						Inactive					
10/8/17 JAC						Inactive					
10/15/17@ KC	0	0	0	0	0		0	0	0	0	0
10/22/17 CIN	0	0	0	0	0		0	0	0	0	0
10/29/17@ DET	0	0	0	0	0		0	0	0	0	0
11/12/17@ IND	0	0	0	0	0		0	0	0	0	0
11/16/17 TEN	0	0	0	0	0		0	0	0	0	0
11/26/17 GB	0	0	0	0	0		0	0	0	0	0
12/4/17@ CIN	0	0	0	0	0		0	0	0	0	0
12/10/17 BAL	0	0	0	0	0		0	0	0	0	0
12/17/17 NE	0	0	0	0	0		0	0	0	0	0
12/25/17 @ HOU	0	0	0	0	0		0	0	0	0	0
12/31/17 CLE	0	0	0	0	0		0	0	0	0	0

#### JUSTIN HUNTER...BY THE HALF

		FI	RST HAL		SECON				) HALF		
Date Opponent 9/10/17 @CLE	Rec	Yds	Avg	Lg	TD	Inactive	Rec	Yds	Avg	Lg	TD
9/17/17 MIN						Inactive					
9/24/17 @ CHI	•	•			•	Inactive		-	_	_	
10/1/17 @ BAL	0	0	0	0	0		1	5	5	5	0
10/8/17 JAC	0	0	0	0	0		1	6	6	6	0
10/15/17@ KC						Inactive					
10/22/17 CIN						Inactive					
10/29/17@ DET	1	7	7.0	7	0		0	0	0	0	0
11/12/17@ IND						Inactive					
11/16/17 TEN	0	0	0	0	0		0	0	0	0	0
11/26/17 GB	0	0	0	0	0		0	0	0	0	0
12/4/17@ CIN	0	0	0	0	0		0	0	0	0	0
12/10/17 BAL	0	0	0	0	0		0	0	0	0	0
12/17/17 NE						Inactive					
12/25/17 @ HOU	1	5	5.0	5	1		0	0	0	0	0
12/31/17 CLE	0	0	0	0	0		0	0	0	0	0

#### JESSE JAMES...BY THE HALF

		FI	RST HA	LF			SI	SECOND HALF		
Date Opponent	Rec	Yds	Avg	Lg	TD	Rec	Yds	Avg	Lg	TD
9/10/17 @ CLE	3	29	9.7	19	1	3	12	4.0	8	1
9/17/17 MIN	3	19	6.3	12	0	1	8	8.0	8	0
9/24/17 @ CHI	1	14	14.0	14	0	1	5	5.0	5	0
10/1/17 @ BAL	2	33	16.5	18	0	1	7	7.0	7	0
10/8/17 JAC	0	0	0	0	0	3	24	8.0	15	0
10/15/17@ KC	0	0	0	0	0	0	0	0	0	0
10/22/17 CIN	0	0	0	0	0	0	0	0	0	0
10/29/17@ DET	2	42	21.0	32	0	0	0	0	0	0
11/12/17@ IND	0	0	0	0	0	0	0	0	0	0
11/16/17 TEN	2	8	4.0	5	0	3	13	4.3	11	1
11/26/17 GB	3	32	10.7	17	0	0	0	0	0	0
12/4/17@ CIN	0	0	0	0	0	1	13	13.0	13	0
12/10/17 BAL	4	35	8.8	11	0	6	62	10.3	18	0
12/17/17 NE	2	7	3.5	6	0	0	0	0	0	0
12/25/17 @ HOU	0	0	0	0	0	0	0	0	0	0
12/31/17 CLE	1	7	7.0	7	0	1	2	2.0	2	0

#### VANCE MCDONALD...BY THE HALF

		FI	RST HA	LF				S	ECOND	HALF	
Date Opponent	Rec	Yds	Avg	Lg	TD		Rec	Yds	Avg	Lg	TD
9/10/17 @ CLE	0	0	0	0	0		0	0	0	0	0
9/17/17 MIN						Inactive					
9/24/17 @ CHI	0	0	0	0	0		0	0	0	0	0
10/1/17 @ BAL	0	0	0	0	0		0	0	0	0	0
10/8/17 JAC	0	0	0	0	0		0	0	0	0	0
10/15/17@ KC	1	26	26.0	26	0		0	0	0	0	0
10/22/17 CIN	2	37	18.5	28	0		1	12	12.0	12	0
10/29/17@ DET						Inactive					
11/12/17@ IND	1	9	9.0	9	0		1	7	7.0	7	1
11/16/17 TEN						Inactive					
11/26/17 GB						Inactive					
12/4/17@ CIN						Inactive					
12/10/17 BAL	3	43	14.3	19	0		1	9	9.0	9	0
12/17/17 NE						Inactive					
12/25/17 @ HOU	4	52	13.0	20	0		0	0	0	0	0
12/31/17 CLE	0	0	0	0	0		1	5	5.0	0	0

#### XAVIER GRIMBLE...BY THE HALF

		FII	rst hai	_F				SE	COND F	IALF	
Date Opponent	Rec	Yds	Avg	Lg	TD		Rec	Yds	Avg	Lg	TD
9/10/17 @ CLE	0	0	0	0	0		0	0	0	0	0
9/17/17 MIN	0	0	0	0	0		0	0	0	0	0
9/24/17 @ CHI	0	0	0	0	0		0	0	0	0	0
10/1/17 @ BAL	0	0	0	0	0		0	0	0	0	0
10/8/17 JAC	0	0	0	0	0		0	0	0	0	0
10/15/17@ KC						Inactive					
10/22/17 CIN	0	0	0	0	0		0	0	0	0	0
10/29/17@ DET	0	0	0	0	0		0	0	0	0	0
11/12/17@ IND	0	0	0	0	0		0	0	0	0	0
11/16/17 TEN	0	0	0	0	0		0	0	0	0	0
11/26/17 GB	0	0	0	0	0		0	0	0	0	0
12/4/17@ CIN	1	9	9.0	9	0		0	0	0	0	0
12/10/17 BAL	0	0	0	0	0		0	0	0	0	0
12/17/17 NE	1	8	8.0	0	0		0	0	0	0	0
12/25/17 @ HOU	0	0	0	0	0		0	0	0	0	0
12/31/17 CLE	0	0	0	0	0		1	2	2.0	2	0

#### BEN ROETHLISBERGER...BY THE HALF

		DLI	I IVOL	IIILIJL		-IVD I	111	
FIRST HALF								
Date Opponent	Att	Cmp	Pct	Yds	TD	Int	Lg	Rtg
9/10/17 @ CLE	20	13	65.0%	148	1	0	50	103.8
9/17/17 MIN	18	9	50.0%	81	2	0	27	99.5
9/24/17 @ CHI	22	13	59.0%	151	1	0	23	95.1
10/1/17 @ BAL	20	13	59.0%	175	1	0	24	109.4
10/8/17 JAC	21	12	57.1%	152	0	1	49	60.0
10/15/17@ KC	15	11	73.3%	123	0	1	26	69.6
10/22/17 CIN	16	12	75.0%	193	2	0	42	154.4
10/29/17@ DET	18	11	61.1%	183	0	1	41	72.2
11/12/17@ IND	15	7	46.6%	72	0	0	15	33.2
11/16/17 TEN	22	10	45.4%	114	1	0	41	76.7
11/26/17 GB	25	17	68.0%	165	2	1	39	96.3
12/4/17@ CIN	16	8	50.0%	109	0	1	33	46.1
12/10/17 BAL	26	19	73.0%	220	1	0	43	111.1
12/17/17 NE	19	15	78.9%	182	2	0	39	141.7
12/25/17@ HOU	22	15	68.1%	149	1	0	36	102.3
12/31/17 CLE				In	active			
SECOND HALF								
Date Opponent	Att	Cmp	Pct	Yds	TD	Int	Lg	Rtg
9/10/17 @ CLE	16	11	68.8%	115	1	1	38	84.1
9/17/17 MIN	17	14	82.4%	162	0	0	51	106.4
9/24/17 @ CHI	17	9	52.9%	84	0	0	25	66.8
10/1/17 @ BAL	10	5	50.0%	41	0	1	17	21.3
10/8/17 JAC	34	21	61.8%	160	0	4	21	33.6
10/15/17@ KC	10	6	60.0%	129	1	0	51t	43.2
10/22/17 CIN	8	2	25.0%	31	2	0	19	43.2
10/29/17@ DET	13	6	46.2%	134	1	0	97t	109.1
11/12/17@ IND	16	12	75.0%	164	2	0	44	146.9
11/16/17 TEN	23	20	87.0%	185	3	0	23	139.8
11/26/17 GB	20	16	80.0%	186	2	1	33t	117.9
12/4/17@ CIN	24	16	66.7%	181	2	0	35t	116.8
12/10/17 BAL	40	25	62.6%	286	1	0	57	92.3
12/17/17 NE	11	7	63.6%	99	0	1	69	54.7
12/25/17@ HOU	7	5	71.4%	77	1	0	49	147.0
12/31/17 CLE				In	active			

RUSHING

		FI	RST HA	LF				SE	ECOND I	HALF	
Date Opponent	Att	Yds	Avg	Lg	TD	į.	Att	Yds	Avg	Lg	TD
9/10/17 @ CLE	0	0	0	0	0		3	-8	-2.7	-1	0
9/17/17 MIN	0	0	0	0	0		2	-2	-1.0	-1	0
9/24/17 @ CHI	0	0	0	0	0		1	6	6.0	6	0
10/1/17 @ BAL	0	0	0	0	0		1	-1	-1.0	-1	0
10/8/17 JAC	1	1	1	1	0		0	0	0	0	0
10/15/17@ KC	0	0	0	0	0		2	-2	-1.0	-1	0
10/22/17 CIN	0	0	0	0	0		3	-3	-1.0	0	0
10/29/17@ DET	1	-1	-1	-1	0		2	-1	-0.5	0	0
11/12/17@ IND	2	5	2.5	5	0		0	0	0	0	0
11/16/17TEN	1	10	10.0	10	0		0	0	0	0	0
11/26/17GB	2	17	8.5	14	0		1	8	8.0	8	0
12/4/17@ CIN	0	0	0	0	0		1	4	4.0	4	0
12/10/17BAL	1	5	5.0	5	0		0	0	0.0	0	0
12/17/17NE	1	0	0.0	0	0		2	10	5.0	5	0
12/25/17 @ HOU	1	-1	-1.0	0	0		0	0	0	0	0
12/31/17 CLE	0	0	0	0	0		0	0	0	0	0

#### LANDRY JONES...BY THE HALF

FIRST HALF								
Date Opponent	Att	Cmp	Pct	Yds	TD	Int	Lg	Rtg
9/10/17 @ CLE				Did	not play			
9/17/17 MIN				Did	not play			
9/24/17 @ CHI					not play			
10/1/17 @ BAL				Did	not play			
10/8/17 JAC					not play			
10/15/17@ KAS					not play			
10/22/17 CIN					not play			
10/29/17@ DET				Did	not play			
12/12/17@ IND					not play			
12/16/17TEN					not play			
11/26/17 GB					not play			
12/4/17 @ CIN					not play			
12/10/17 BAL					not play			
12/17/17 NE				Did	not play			
12/25/17@ HOU	0	0	0	0	Ó	0	0	0
12/31/17 CLE	18	15	83.3%	187	1	1	46	105.3
SECOND HALF								
SECOND HALF Date Opponent	Att	Cmp	Pct	Yds	TD	Int	Lg	Rtg
	Att	Cmp	Pct		TD not play	Int	Lg	Rtg
Date Opponent	Att	Стр	Pct	Did		Int	Lg	Rtg
Date Opponent 9/10/17 @ CLE	Att	Cmp	Pct	Did Did	not play	Int	Lg	Rtg
Date         Opponent           9/10/17         @ CLE           9/17/17         MIN	Att	Cmp	Pct	Did Did Did	not play not play	Int	Lg	Rtg
Date Opponent 9/10/17 @ CLE 9/17/17 MIN 9/24/17 @ CHI	Att	Cmp	Pct	Did Did Did Did	not play not play not play	Int	Lg	Rtg
Date Opponent 9/10/17 @ CLE 9/17/17 MIN 9/24/17 @ CHI 10/1/17 @ BAL	Att	Cmp	Pct	Did Did Did Did Did	not play not play not play not play	Int	Lg	Rtg
Date Opponent 9/10/17 @ CLE 9/17/17 MIN 9/24/17 @ CHI 10/1/17 @ BAL 10/8/17 JAC	Att	Стр	Pct	Did Did Did Did Did Did	not play not play not play not play not play	Int	Lg	Rtg
Date Opponent 9/10/17 @ CLE 9/17/17 MIN 9/24/17 @ CHI 10/1/17 @ BAL 10/8/17 JAC 10/15/17@ KAS	Att	Cmp	Pct	Did Did Did Did Did Did Did	not play not play not play not play not play not play	Int	Lg	Rtg
Date Opponent 9/10/17 @ CLE 9/17/17 MIN 9/24/17 @ CHI 10/1/17 @ BAL 10/8/17 JAC 10/15/17 @ KAS 10/22/17 CIN	Att	Cmp	Pct	Did Did Did Did Did Did Did	not play not play not play not play not play not play not play	Int	Lg	Rtg
Date Opponent 9/10/17 @ CLE 9/17/17 MIN 9/24/17 @ CHI 10/1/17 @ BAL 10/8/17 JAC 10/15/17 @ KAS 10/22/17 CIN 10/29/17@ DET	Att	Cmp	Pct	Did Did Did Did Did Did Did Did	not play not play not play not play not play not play not play not play	Int	Lg	Rtg
Date Opponent 9/10/17 @ CLE 9/17/17 MIN 9/24/17 @ CHI 10/1/17 @ BAL 10/8/17 JAC 10/15/17 @ KAS 10/22/17 CIN 10/29/17@ DET 12/12/17 @ IND 12/16/17 TEN 11/26/17 GB	Att	Cmp	Pct	Did Did Did Did Did Did Did Did Did	not play not play not play not play not play not play not play not play	Int	Lg	Rtg
Date Opponent 9/10/17 @ CLE 9/17/17 MIN 9/24/17 @ CHI 10/1/17 @ BAL 10/8/17 JAC 10/15/17 @ KAS 10/22/17 CIN 10/29/17@ DET 12/12/17 @ IND 12/16/17 TEN 11/26/17 GB 12/4/17 @ CIN	Att	Cmp	Pct	Did Did Did Did Did Did Did Did Did Did	not play not play	Int	Lg	Rtg
Date Opponent 9/10/17 @ CLE 9/17/17 MIN 9/24/17 @ CHI 10/1/17 @ BAL 10/8/17 JAC 10/15/17 @ KAS 10/22/17 CIN 10/29/17@ DET 12/12/17 @ IND 12/16/17 TEN 11/26/17 GB	Att	Cmp	Pct	Did Did Did Did Did Did Did Did Did Did	not play not play	Int	Lg	Rtg
Date Opponent 9/10/17 @ CLE 9/17/17 MIN 9/24/17 @ CHI 10/1/17 @ BAL 10/8/17 JAC 10/15/17 @ KAS 10/22/17 CIN 10/29/17 @ DET 12/12/17 @ IND 12/16/17 TEN 11/26/17 GB 12/4/17 @ CIN 12/10/17 BAL 12/17/17 NE	Att	Cmp		Did Did Did Did Did Did Did Did Did Did	not play not play	Int	Lg	Rtg
Date Opponent 9/10/17 @ CLE 9/17/17 MIN 9/24/17 @ CHI 10/1/17 @ BAL 10/8/17 JAC 10/15/17 @ KAS 10/22/17 CIN 10/29/17@ DET 12/12/17 @ IND 12/16/17 TEN 11/26/17 GB 12/4/17 @ CIN 12/10/17 BAL	<b>Att</b> 1 9	Cmp 0	Pct	Did Did Did Did Did Did Did Did Did Did	not play not	<b>Int</b> 0	Lg 0 17	Rtg

RUSHING

				FIRS	T HAL	.F				SI	ECOND I	HALF	
Date	Opponent	Att	Yds	5	Avg	Lg	TD		Att	Yds	Avg	Lg	TD
9/10/17	@ CLE							Did not play					
9/17/17	MIN							Did not play					
9/24/17	@ CHI							Did not play					
10/1/17	@ BAL							Did not play					
10/8/17 .	JAC							Did not play					
10/15/17	@ KC							Did not play					
10/22/17	CIN							Did not play					
10/29/17	@ DET							Did not play					
11/12/17	@ IND							Did not play					
11/16/17	TEN							Did not play					
11/26/170	GB							Did not play					
12/4/17@	P CIN							Did not play					
12/10/17	BAL							Did not play					
12/17/17	NE							Did not play					
12/25/17	@ HOU	0	(	)	0	0	0	, ,	2	-1	-0.5	0	0
12/31/17	CLE	0	(	)	0	0	0		3	-6	-2.0	0	0

#### JOSHUA DOBBS...BY THE HALF

FIRST HALF Date Opponent 9/10/17 @ CLE 9/17/17 MIN 9/24/17 @ CHI 10/1/17 @ BAL 10/8/17 JAC 10/15/17 @ KAS 10/22/17 CIN 10/29/17@ DET 12/12/17@ IND 12/16/17 TEN 11/26/17 GB 12/4/17 @ CIN 12/10/17 BAL 12/17/17 NE 12/25/17@ HOU 12/31/17 CLE	Att	Стр	Pct	Yds Inac Inac Inac Inac Inac Inac Inac Inac	ctive ctive ctive ctive ctive ctive ctive ctive ctive ctive	Int	Lg	Rtg
SECOND HALF Date Opponent 9/10/17 @ CLE 9/17/17 MIN 9/24/17 @ CHI 10/1/17 @ BAL 10/8/17 JAC 10/15/17@ KAS 10/22/17CIN 10/29/17@ DET 12/12/17@ IND 12/16/17TEN 11/26/17GB 12/4/17 @ CIN 12/10/17 BAL 12/17/17 NE 12/25/17@ HOU 12/31/17CLE	Att	Стр	Pct	Yds Inac Inac Inac Inac Inac Inac Inac Inac	ctive	Int	Lg	Rtg

#### RUSHING

Date         Opponent         Att         Yds         Avg         Lg         TD         Att         Yds         Avg         Lg         TD           9/10/17         @ CLE         Inactive         Inactive <th></th> <th></th> <th></th> <th>FIR</th> <th>ST HALF</th> <th></th> <th></th> <th></th> <th></th> <th>SI</th> <th>ECOND I</th> <th>HALF</th> <th></th>				FIR	ST HALF					SI	ECOND I	HALF	
9/17/17 MIN Inactive 9/24/17 @ CHI Inactive 10/1/17 @ BAL Inactive 10/8/17 JAC Inactive 10/15/17@ KAS Inactive 10/22/17 CIN Inactive 10/29/17@ DET Inactive 12/12/17@ IND Inactive 12/16/17 TEN Inactive 11/26/17 GB Inactive 12/4/17 @ CIN Inactive 12/10/17 BAL Inactive 12/17/17 NE Inactive 12/25/17@ HOU Inactive	Date	Opponent	Att	Yds	Avg	Lg	TD		Att	Yds	Avg	Lg	TD
9/24/17 @ CHI       Inactive         10/1/17 @ BAL       Inactive         10/8/17 JAC       Inactive         10/15/17@ KAS       Inactive         10/22/17CIN       Inactive         10/29/17@ DET       Inactive         12/12/17@ IND       Inactive         12/16/17TEN       Inactive         11/26/17GB       Inactive         12/4/17 @ CIN       Inactive         12/10/17 BAL       Inactive         12/17/17 NE       Inactive         12/25/17@ HOU       Inactive	9/10/17	@ CLE						Inactive					
10/1/17 @ BAL       Inactive         10/8/17 JAC       Inactive         10/15/17@ KAS       Inactive         10/22/17 CIN       Inactive         10/29/17@ DET       Inactive         12/12/17@ IND       Inactive         12/16/17 TEN       Inactive         11/26/17 GB       Inactive         12/4/17 @ CIN       Inactive         12/10/17 BAL       Inactive         12/17/17 NE       Inactive         12/25/17@ HOU       Inactive	9/17/17	MIN						Inactive					
10/8/17 JAC       Inactive         10/15/17@ KAS       Inactive         10/22/17 CIN       Inactive         10/29/17@ DET       Inactive         12/12/17@ IND       Inactive         12/16/17 TEN       Inactive         11/26/17 GB       Inactive         12/4/17 @ CIN       Inactive         12/10/17 BAL       Inactive         12/17/17 NE       Inactive         12/25/17@ HOU       Inactive	9/24/17	@ CHI						Inactive					
10/15/17@ KAS       Inactive         10/22/17 CIN       Inactive         10/29/17@ DET       Inactive         12/12/17@ IND       Inactive         12/16/17 TEN       Inactive         11/26/17 GB       Inactive         12/4/17 @ CIN       Inactive         12/10/17 BAL       Inactive         12/17/17 NE       Inactive         12/25/17@ HOU       Inactive	10/1/17	@ BAL						Inactive					
10/22/17 CIN       Inactive         10/29/17@ DET       Inactive         12/12/17@ IND       Inactive         12/16/17 TEN       Inactive         11/26/17 GB       Inactive         12/4/17 @ CIN       Inactive         12/10/17 BAL       Inactive         12/17/17 NE       Inactive         12/25/17@ HOU       Inactive	10/8/17	JAC						Inactive					
10/29/17@ DET       Inactive         12/12/17@ IND       Inactive         12/16/17TEN       Inactive         11/26/17GB       Inactive         12/4/17 @ CIN       Inactive         12/10/17 BAL       Inactive         12/17/17 NE       Inactive         12/25/17@ HOU       Inactive	10/15/17	7@ KAS						Inactive					
12/12/17@ IND       Inactive         12/16/17TEN       Inactive         11/26/17GB       Inactive         12/4/17 @ CIN       Inactive         12/10/17 BAL       Inactive         12/17/17 NE       Inactive         12/25/17@ HOU       Inactive	10/22/17	7CIN						Inactive					
12/16/17TEN       Inactive         11/26/17GB       Inactive         12/4/17 @ CIN       Inactive         12/10/17 BAL       Inactive         12/17/17 NE       Inactive         12/25/17@ HOU       Inactive	10/29/17	7@ DET						Inactive					
11/26/17GB       Inactive         12/4/17 @ CIN       Inactive         12/10/17 BAL       Inactive         12/17/17 NE       Inactive         12/25/17@ HOU       Inactive	12/12/17	7@ IND						Inactive					
12/4/17 @ CIN Inactive 12/10/17 BAL Inactive 12/17/17 NE Inactive 12/25/17@ HOU Inactive	12/16/17	7TEN						Inactive					
12/10/17 BAL       Inactive         12/17/17 NE       Inactive         12/25/17@ HOU       Inactive	11/26/17	7GB						Inactive					
12/17/17 NE Inactive 12/25/17@ HOU Inactive	12/4/17	@ CIN						Inactive					
12/25/17@ HOU Inactive	12/10/17	7 BAL						Inactive					
	12/17/17	7 NE						Inactive					
12/31/17 CLE Did not play	12/31/17							Did not plag	y				



# Pittsburgh Steelers Player Stats Breakdowns

# **QB BEN ROETHLISBERGER**

ROETHLISBERGER'S CAREER 300-YARD PASSING GAMES (58)

REGULA	R SEASON - 53 (3	30 <b>-22</b>	as a starter)						0 (00)	
Date	Opponent	Att	Cmp	Yds	Pct	TD	Int	Lg	Rtg	Result
12/18/04	at N.Y. Giants	28	18	316	64.3	1	2	40	84.8	W, 33-30
12/4/05	CINCINNATI	41	29	386	70.7	3	3	41	94.2	L, 38-31
10/29/06	at Oakland	37	25	301	67.6	1	4	49	61.7	L, 20-13
11/5/06	DENVER	38	54	433	70.4	1	3	63	77.2	L, 31-20
10/5/08	at Jacksonville	41	26	309	63.4	3	1	48	100.6	W, 26-21
11/16/08	SAN DIEGO	41	31	308	75.6	0	0	30	96.4	W, 11-10
12/21/08	at Tennessee	39	25	329	64.1	2	2	31	86.4	L, 31-14
9/10/09	TENNESSEE	43	33	363	76.7	1	2	34t	89.6	W, 13-10
10/4/09	SAN DIEGO	33 35	26	333	79.0	2 2	0	35	128.9	W, 38-28
10/18/09 11/22/09	CLEVELAND	35 42	23 32	417 398	65.7 76.2	3	1 2	52t 41	113.6 109.0	W, 28-14
12/20/09	at Kansas City GREEN BAY	46	29	503	63.0	3	0	60t	121.9	L, 27-24 (OT) W, 37-36
10/24/10	at Miami	27	19	302	70.4	2	0	53t	132.0	W, 23-22
11/14/10	NEW ENGLAND	49	30	387	61.2	3	1	33t	97.9	L, 39-26
12/23/10	CAROLINA	32	22	320	68.8	1	Ö	43t	111.5	W, 27-3
9/25/11	at Indianapolis	37	25	364	67.6	1	1	81t	97.1	W, 23-20
10/23/11	at Arizona	39	26	361	66.7	3	Ö	95t	121.8	W, 32-20
10/30/11	NEW ENGLAND	50	36	365	72.0	2	1	26	97.5	W, 25-17
11/6/11	BALTIMORE	37	20	330	54.1	1	1	32	82.0	L, 23-20
12/19/11		44	25	330	56.8	0	3	39	52.3	Ĺ, 20-3
9/23/12	at Oakland	49	36	384	73.5	4	0	22	123.2	L, 34-31
10/11/12	at Tennessee	40	24	363	60.0	1	1	82t	87.8	L, 26-23
12/16/12	at Dallas	40	24	339	60.0	2	1	60	93.6	L, 26-24 (OT)
9/22/13	CHICAGO	41	26	406	63.4	2	2	45	92.1	L, 40-23
9/29/13	vs. Minnesota	51	36	383	70.6	1	1	36	90.6	L, 34-27
11/3/13	at New England	48	28	400	58.3	4	2	42	95.8	L, 55-31
11/17/13	DETROIT	45	29	367	64.4	4	0	47t	119.4	W, 37-27
12/8/13	MIAMI	39	23	349	58.9	3	0	67	114.2	L, 34-28
9/7/14	CLEVELAND	34	23	365	67.6	1	1	41	100.7	W, 30-27
9/28/14	TAMPA BAY	40	29	314	72.5	3	0	31	120.2	L, 27-24
10/26/14	INDIANAPOLIS	49 37	40 25	522 340	81.6 67.6	6 6	0 0	52 54t	150.6 136.3	W, 51-34
11/2/14 11/9/14	BALTIMORE at N.Y. Jets	43	30	343	69.8	1	2	80t	81.8	W, 43-23 L, 20-13
11/3/14	NEW ORLEANS	<del>4</del> 3	32	435	55.2	2	2	48	76.4	L, 20-13 L, 35-32
12/7/14	at Cincinnati	39	25	350	64.1	3	0	94t	118.5	W, 42-21
12/14/14	at Atlanta	35	27	360	77.1	0	0	44	109.2	W, 27-20
12/28/14	CINCINNATI	38	24	317	63.2	2	1	63t	96.1	W, 27-17
9/10/15	at New England	38	26	351	68.4	1	1	43	95.4	L, 28-21
	SAN FRANCISCO	27	21	369	77.8	3	0	59	155.8	W, 43-18
11/8/15	OAKLAND	44	24	334	54.5	2	1	59	84.8	W, 38-35
*11/15/15	CLEVELAND	33	22	379	66.7	3	1	64	123.2	W, 30-9
11/29/15	at Seattle	55	36	456	65.5	1	2	69t	82.1	L, 39-30
12/6/15	INIANAPOLIS	39	24	364	61.5	4	0	68t	126.4	W, 45-10
12/20/15	DENVER	55	40	380	72.7	3	2	23t	94.5	W, 34-27
1/3/16	at Cleveland	36	24	349	66.7	3	2	66	102.7	W, 28-12
9/12/16	at Washington	37	27	300	73.0	3	1	42	112.4	W, 38-16
10/2/16	KANSAS CITY	27	22	300	81.5	5	0	47	152.5	W, 43-14
10/9/16	N.Y. JETS	47 46	34	380	72.3	4	0	72t	124.4	W, 31-13
11/13/16	DALLAS	46	37	408 312	80.4	3	0	44	125.4	L, 35-30
10/8/17 10/29/17	JACKSONVILLE at Datroit	55 31	33 17	317	60.0 54.8	0 1	5 1	49 07t	37.8 87.7	L, 30-9 W, 20-15
11/26/17	at Detroit GREEN BAY	45	33	351	73.3	4	2	97t 39	106.8	W, 20-13 W, 31-28
12/10/17	BALTIMORE	66	44	506	66.7	2	0	57	99.7	W, 39-38
	start vs. Cleveland	00		000	00.7	2	Ü	01	00.1	***, 55 55
POSTSE.	ASON - 5 (0-5)									
1/5/08	JACKSONVILLE	42	29	337	69.0	2	3	37	79.5	L, 31-29
1/3/15	BALTIMORE	45	31	334	68.9	1	2	44	79.3	L, 30-17
1/17/16	at Denver	37	24	339	64.9	0	0	58	94.3	L, 23-16
1/22/17	at New England	47	31	314	66.0	1	1	30t	83.1	L, 36-19
1/14/18	JACKSONVILLE	58	37	469	63.8	5	1	43t	110.5	L, 45-42

ROETHLISBERGER'S GAME-WINNING DRIVES (43) (Victories in which Roethlisberger rallied the team from a fourth-quarter deficit or tie)

REGULA	R SEASON - 39						
Date	Opponent	Down	Won	Go-Ahead Score	Drive	Clock at end	Passing
10/3/04	CINCINNATI	14-17	28-17	Bettis 1-yd. run	13-89; 6:41	9:03	2-3, 17 yds.
10/17/04	at Dallas	10-20	24-20	Bettis 2-yd. run	5-24; 1:50	0:30	2-2, 17 yds.
12/5/04	at Jacksonville	14-16	17-16	Reed 37-yd. FG	6-56; 1:37	0:18	3-3, 39 yds.
12/12/04	N.Y. JETS	3-3	17-6	Tuman 10-yd. pass from Bettis	8-80; 2:09	12:51	2-2, 47 yds.
12/18/04	at N.Y. Giants	26-30	33-30	Bettis 1-yd. run	7-67; 3:20	4:57	4-4, 69 yds.
10/10/05	at San Diego	21-22	24-22	Reed 40-yd. FG	11-40; 4:36	0:06	3-3, 19 yds.
10/31/05	BALTIMORE	17-19	20-19	Reed 37-yd. FG	8-60; 1:45	1:36	2-2, 37 yds.
11/12/06	NEW ORLEANS	24-24	38-31	Parker 3-yd. run	6-78; 3:34	14:55	0-0, 0 yds.
11/19/06	at Cleveland	10-20	24-20	Parker 4-yd. pass from Roethlisberger	11-77; 2:34	0:32	6-9, 72 yds.
12/31/06	at Cincinnati	14-17	23-17(OT)	Holmes 67-yd. pass from Roethlisberger	3-78; 1:33	13:27	1-1, 67 yds.
11/11/07	CLEVELAND	21-16	31-28	Roethlisberger 30-yd. run	7-66; 3:15	11:32	2-4, 34 yds.
11/26/07	MIAMI	0-0	3-0	Reed 24-yd. FG	9-36; 3:56	0:17	4-5, 44 yds.
9/29/08	BALTIMORE	20-20	23-20 (OT)	Reed 46-yd. FG	7-29; 3:56	8:55	2-3, 31 yds.
10/5/08	at Jacksonville	20-21	26-21	Ward 8-yd. pass from Roethlisberger	11-80; 4:40	1:53	6-8, 61 yds.
11/16/08	SAN DIEGO	8-10	11-10	Reed 32-yd. FG	13-73; 6:30	0:11	6-6, 61 yds.
12/14/08	BALTIMORE	6-9	13-9	Holmes 4-yd. pass from Roethlisberger	12-92; 2:53	0:43	7-11, 89 yds.
9/10/09	TENNESSEE	10-10	13-10 (OT)	Reed 33-yd. FG	10-63;4:32	0:00	5-7, 60 yds.
12/20/09	<b>GREEN BAY</b>	30-36	37-36	Wallace 19-yd. pass from Roethlisberger	11-86;2:06	0:00	6-11, 90 yds.
12/27/09	BALTIMORE	20-20	23-20	Reed 38-yd. FG	8-44;3:38	5:25	5-7, 44 yds.
10/24/10	at Miami	20-22	23-22	Reed 18-yd. FG	8-47; 2:51	2:26	2-2, 31 yds.
11/28/10	at Buffalo	16-16	19-16 (OT)	Suisham 41-yd. FG	13-58; 7:06	0:00	1-3, 17 yds.
12/5/10	at Baltimore	6-10	13-1Ó	Redman 9-yd. pass from Roethlisberger	3-9; 0:22	2:51	1-3, 9 yds.
9/25/11	at Indianapolis	20-20	23-20	Suisham 38-yd. FG	10-60; 2:05	0:04	3-4, 39 yds.
10/7/12	PHILADELPHIA	13-14	16-14	Suisham 34-yd. FG	14-64; 6:33	0:00	4-5, 50 yds.
10/21/12	at Cincinnati	17-17	24-17	Rainey 11-yd. run	8-67; 4:42	14:16	5-5, 54 yds.
11/4/12	at N.Y. Giants	17-20	24-20	Redman 1-yd. run	9-51; 4:53	4:02	2-4, 26 yds.
10/20/13	BALTIMORE	16-16	19-16	Suisham 42-yd. FG	7-39; 1:58	0:00	3-4, 31 yds.
11/17/13	DETROIT	23-27	37-27	W. Johnson 1-yd. pass from Roethlisberger	16-97; 8:03	4:46	7-10, 82 yds.
12/22/13	at Green Bay	31-31	38-31	Bell 1-yd. run	5-17; 0:26	1:25	1-2, 5 yds.
9/7/14	CLEVELAND	27-27	30-27	Suisham 41 yd. FG	5-33; 0:47	0:00	3-4, 33 yds.
11/17/14	at Tennessee	13-24	27-24	Brown 12 yd. pass from Roethlisberger	8-65; 4:02	9:01	4-5, 45 yds.
12/7/14	at Cincinnati	20-21	42-21	Bell 13 yd. run	4-24; 1:18	11:27	1-2, 8 yds.
12/20/15	DENVER	27-27	34-27	Brown 23 yd. pass from Roethlisberger	3-37; 0:56	3:24	2-2, 32 yds.
12/18/16	at Cincinnati	20-18	24-20	Rogers 24 yd. pass from Roethlisberger	5-69; 3:22	7:29	2-2, 34 yds.
12/25/16	BALTIMORE	20-10	31-27	Brown 4 yd. pass from Roethlisberger	10-75; 1:09	0:09	8-10, 75 yds.
11/12/17	at Indianapolis	17-9	20-17	Boswell 33-yd. FG	10-70; 3:10	0:00	4-4, 66 yds.
11/26/17	GREEN BAY	28-28	31-28	Boswell 53-yd. FG	4-35; 0:17	0:00	3-3, 35 yds.
12/4/17	at Cincinnati	20-20	23-20	Boswell 38-yd. FG	8-39; 2:42	0:00	3-3, 26 yds.
12/10/17	BALTIMORE	38-36	39-38	Boswell 46 yd. FG	10-55; 1:45	0:42	4-7, 62 y.ds
POSTSE/	ASON – 4						
1/15/05	N.Y. JETS		20-17 (OT)	Reed 33-yd. FG	14-72; 8:19	3:56	3-4, 32 yds.
2/1/09	vs. Arizona	20-23	27-23	Holmes 6-yd. pass from Roethlisberger	8-78; 2:02	0:35	5-7, 84 yds.
1/15/11	vs. Baltimore	24-24	31-24	Mendenhall 1-yd. run	11-65; 2:21	1:31	2-6, 70 yds.
1/9/16	at Cincinnati	15-16	18-16	Boswell 35 yd. FG	9-74; 1:09	0:14	5-7, 40 yds.

#### **ROETHLISBERGER'S 3+ TOUCHDOWN GAMES (46)**

REGULA	R SEASON - 44 (3	1-12 as a	starter)	NOL IIILIO	BERGER	30. 100	on Bount	o, uneo (	40)	
Date	Opponent	Att	Comp	Yds	Pct	TD	Int	LG	Rating	Result
12/4/05	CINCINNATI	41	29	386	70.7	3	3	41	94.2	L, 38-31
10/22/06	at Atlanta	22	16	238	72.7	3	0	36	147.3	L, 41-38 (OT)
11/12/06	NEW ORLEANS	28	17	264	60.7	3	0	46	127.7	W, 38-31
9/9/07	at Cleveland	23	12	161	52.2	4	0	40	114.3	W, 34-7
10/21/07	at Denver	35	24	290	68.6	4	2	40	108.0	L, 31-28
11/5/07	BALTIMORE	16	13	209	81.3	5	0	45	158.3	W, 38-7
12/16/07	JACKSONVILLE	32	15	142	46.9	3	0	30	90.9	L, 29-22
12/20/07	at St. Louis	20	16	261	80.0	3	0	83	158.3	W, 41-24
10/5/08	at Jacksonville	41	26	309	63.4	3	1	48	100.6	W, 26-21
10/11/09	at Detroit	30	23	277	76.6	3	1	47t	123.9	W, 28-20
11/9/09	at Denver	29	21	233	72.4	3	1	35	116.0	W, 28-10
11/22/09	at Kansas City	42	32	398	76.2	3	2	41	109.0	L, 27-24
12/20/09	GREEN BAY	46	29	503	63.0	3	0	60t	121.9	W, 37-36
1/3/10	at Miami	27	18	220	66.6	3	0	54t	128.6	W, 30-24
10/17/10	CLEVELAND	27	16	257	59.3	3	1	50	112.7	W, 28-10
11/14/10	NEW ENGLAND	49	30	387	61.2	3	1	33t	97.9	L, 39-26
11/21/10	OAKLAND	29	18	275	62.1	3	0	52t	127.8	W, 35-3
10/9/11	TENNESSEE	34	24	228	70.6	5	1	40t	116.2	W, 38-17
10/23/11	at Arizona	39	26	361	66.7	3	0	95t	121.8	W, 32-20
9/23/12	at Oakland	49	36	384	73.5	4	0	22	123.2	L, 34-31
10/28/12	WASHINGTON	33	24	222	72.7	3	0	27	121.0	W, 27-12
12/9/12	SAN DIEGO	42	22	285	52.4	3	1	40t	87.9	L, 34-24
12/30/12	CLEVELAND	23	15	134	65.2	3	0	16	120.3	W, 24-10
11/3/13	at New England	48	28	400	58.3	4	2	42	95.8	L, 55-31
11/17/13	DETROIT	45	29	367	64.4	4	0	47t	119.4	W, 37-27
12/8/13	MIAMI	39	23	349	58.9	3	0	67	114.2	L, 34-28
9/28/14	TAMPA BAY	40	29	314	72.5	3	0	31	120.2	L, 27-24
10/26/14	INDIANAPOLIS	49	40	522	81.6	6	0	52	150.6	W, 51-34
11/2/14	BALTIMORE	37	25	340	67.6	6	0	54t	136.3	W, 43-23
12/7/14	at Cincinnati	39	25	350	64.1	3	0	94t	118.5	W, 42-21
9/20/15	SAN FRANCISCO	27	21	369	77.8	3	0	59	155.8	W, 43-18
*11/15/15	CLEVELAND	33	22	379	66.7	3	1	64	123.2	W, 30-9
12/6/15	INDIANAPOLIS	39	24	364	61.5	4	0	68t	126.4	W, 45-10
12/20/15	DENVER	55	40	380	72.7	3	2	23t	94.5	W, 34-27
1/3/16	at Cleveland	36	24	349	66.7	3	2	66	102.7	W, 28-12
9/12/16	at Washington	37	27	300	73.0	3	1	42	112.4	W, 38-16
9/18/16	CINCINNATI	37	19	259	51.4	3	2	53	78.5	W, 24-16
10/2/16	KANSAS CITY	27	22	300	81.5	5	0	47	152.5	W, 43-14
10/9/16	N.Y. JETS	47	34	380	72.3	4	0	72t	124.4	W, 31-13
11/13/16	DALLAS	46	37	408	80.4	3	0	44	125.4	L, 35-30
11/24/16	at Indianapolis	20	14	221	70.0	3	0	35	146.0	W, 28-7
12/25/16	BALTIMORE	33	24	279	72.7	3	2	39	103.0	W, 31-27
11/16/17	TENNESSEE	45	30	299	66.7	4	0	41T	115.0	W, 40-17
11/26/17	GREEN BAY	45	33	351	73.3	4	2	39	106.8	W, 31-28
*Did not s	start vs. Cleveland									
	ASON - 2 (1-1)									
1/8/06	at Cincinnati	19	14	208	73.7	3	0	54	148.7	W, 31-17
1/14/18	JACKSONVILLE	58	37	469	63.8	5	1	43t	110.5	L, 45-42

#### **ROETHLISBERGER'S 100+ PASSER RATING GAMES (86)**

Date	REGULA	R SEASON - 82 (7	'2-9 as a		LIULIODE	RUER 3 I	UUT PAS	SEK KATIN	IG GAIVIE	.5 (00)	
11/507   BALTIMORE   16											
9/11/105   TENNESSEE   11   9   218   81.8   2   0   631   158.3   M, 34-71   12/509   41.56xsonville   17   14   221   82.5   2   0   371   158.8   M, 43-18   10/509   6x.0xsonville   17   14   221   82.5   2   0   371   158.8   M, 43-18   10/509   6x.0xsonville   17   19   16   238   84.2   2   0   50   156.8   M, 43-18   10/509   6x.0xsonville   17   19   16   238   84.2   2   0   50   156.8   M, 43-18   10/509   6x.0xsonville   19   16   238   84.2   2   0   50   156.8   M, 43-14   10/5206   4x.0xsonville   44   40   52.2   81.6   6   0   52   150.6   M, 53-14   10/5206   4x.0xsonville   44   40   52.2   81.6   6   0   52   150.6   M, 53-14   10/5206   4x.0xsonville   4x.0x											
12/500											
9/2015 SAN FRANCISCO 27 21 369 77.8 3 0 59 155.6 W,43-18 10/1506 KANSAS CITY 27 22 300 81.5 5 0 47 152.5 W,43-14 10/2026 TK ANSAS CITY 27 22 300 81.5 5 0 47 152.5 W,43-14 10/2026 TK ANSAS CITY 27 22 300 81.5 5 0 47 152.5 W,43-14 10/2026 TK ANSAS CITY 27 22 300 81.5 5 0 47 152.5 W,43-14 10/2026 TK ANSAS CITY 27 22 300 81.5 5 0 47 152.5 W,43-14 10/2026 TK ANSAS CITY 27 22 300 81.5 5 0 47 152.5 W,43-14 10/2026 TK ANSAS CITY 27 22 300 81.5 5 0 47 152.5 W,43-14 10/2026 TK ANSAS CITY 27 12 11 11/24 AI TK ANSAS CITY 27 14 13 13 17 92.9 2 0 29 144.7 0 W,34-17 11/24/16 at Indianapolis 20 14 221 70.0 3 0 35 146.0 W,28-7 11/24/16 at Indianapolis 20 14 221 70.0 3 0 35 146.0 W,28-7 11/24/16 at Indianapolis 20 14 221 70.0 3 0 561 141.3 W,41-3 11/24/16 AI TK ANSAS CITY 27 19 302 70.4 2 0 531 132.0 W,23-2 11/24/10 AI Milmin 27 19 302 70.4 2 0 531 132.0 W,23-2 11/24/11 CLEVELAND 21 16 20 76.2 1 77.4 13.8 W,32-3 11/24/10 AI Milmin 27 19 302 70.4 2 0 531 132.0 W,23-2 11/24/11 AI MILMIN 27 18 220 76.2 2 1 77.9 12.9 6 W,13-2 11/24/11 AI MILMIN 27 18 220 76.2 2 1 77.9 12.9 6 W,13-2 11/24/11 AI MILMIN 27 18 220 76.2 2 1 77.9 12.9 6 W,13-2 11/24/11 AI MILMIN 27 18 220 76.2 2 1 77.9 12.9 6 W,13-2 11/24/11 AI MILMIN 27 18 220 76.2 2 1 77.9 12.9 6 W,13-2 11/24/11 AI MILMIN 27 18 220 76.2 2 1 77.9 12.9 6 W,13-2 11/24/11 AI MILMIN 27 18 220 76.6 8 3 0 541 126.6 W,32-2 11/24/11 AI MILMIN 27 18 220 76.6 8 3 0 541 126.6 W,32-2 11/24/11 AI MILMIN 27 18 220 76.6 8 3 0 541 126.6 W,32-2 11/24/11 AI MILMIN 27 18 12.0 W,13-2 11/24/11 AI MIL											
1001506   KANSAS CITY   19   16   238   84.2   2   0   50   153.8   W, 45-7   1002614   NDIANAPOLIS   49   40   522   81.6   6   0   62   150.6   W, 51.34   1002614   NDIANAPOLIS   49   40   522   81.6   6   0   62   150.6   W, 51.34   1002604   NDIANAPOLIS   40   0   522   81.6   6   0   62   150.6   W, 51.34   1002606   W, 51.34   W, 51.											
10/21/16											
10/26/14   NDIANAPOLIS   49   40   522   81.6   6   0   52   150.6   W.51.34							2				
10/22/06   al Aldanta											
9/7/180 HOUSTON 14 13 1377 92.9 2 0 2.9 147.0 W, 38-17 11/24/16 att Indianapolis 20 14 221 70.0 3 0 35 147.0 W, 28-7 11/21/11 att Indianapolis 20 14 221 70.0 3 0 35 147.0 W, 28-7 11/21/11 att Indianapolis 20 14 221 70.0 3 0 35 147.0 W, 28-7 11/21/21 att Indianapolis 20 14 221 70.0 3 0 35 147.0 W, 28-7 11/21/21 BALTIMORE 37 25 340 67.6 6 0 541 136.3 W, 41-9 11/21/21 BALTIMORE 37 25 340 67.6 6 0 541 136.3 W, 42-9 12/28/21 CLEVELAND 21 16 280 76.2 2 1 791 120.6 W, 43-3 12/28/21 CLEVELAND 21 16 280 76.2 2 1 791 120.6 W, 43-3 12/28/21 CLEVELAND 21 16 280 76.2 2 0 35 122.9 W, 38-38 12/28/21 CLEVELAND 21 18 275 62.1 3 0 541 123.6 W, 43-3 11/21/210 AKMAPOLIS 39 24 364 61.5 4 0 68t 126.4 W, 45-10 11/21/210 NEW ORLEANS 28 17 264 60.7 3 0 56t 126.4 W, 45-10 10/31/20 NEW ORLEANS 28 17 264 60.7 3 0 68t 126.4 W, 45-10 10/31/20 NEW ORLEANS 28 17 264 60.7 3 0 56t 126.4 W, 45-10 10/31/20 Att Ballas 25 21 193 84.0 2 0 32 125.5 W, 24-20 10/31/20 Att Ballas 25 21 193 8											
11/24/11   at Indianapolis   20											
1/2/11   at Cleveland   22   15   280   68.2   2   0   56t   141.3   3   W, 41-92   1/2/14   BALTIMORE   37   25   340   67.6   6   0   54t   136.3   W, 42-93   10/24/10   at Miami   27   19   302   70.4   2   0   53t   132.0   W, 42-32   12/28/11   CLEVELAND   21   16   280   70.4   2   0   53t   132.0   W, 42-32   12/28/11   CLEVELAND   21   16   280   70.4   2   0   35t   128.9   W, 38-28   13/310   at Miami   27   18   220   66.6   3   0   54t   136.3   W, 48-93   11/21/10   OAKLAND   29   18   275   62.1   3   0   52t   127.8   W, 38-31   11/21/10   OAKLAND   29   18   275   62.1   3   0   52t   127.8   W, 38-31   12/261   SINDIANAPOLIS   39   24   364   61.5   4   0   68t   126.4   W, 45-10   10/31/04   at Delias   25   21   193   84.0   2   0   32   125.5   W, 24-20   10/31/04   at Delias   25   21   193   84.0   2   0   32   125.5   W, 24-20   10/31/04   at Delias   25   21   193   84.0   2   0   32   125.5   W, 24-20   10/31/04   BALTIMORE   91   42   275   77.4   2   0   37t   125.1   W, 27-10   10/31/05   BALTIMORE   91   42   21   73.7   2   1   36t   124   W, 31-13   10/11/10   at Delias   32   23   379   66.7   3   1   47t   123.9   W, 25-20   11/27/10   12/2600   GAKLAND   24   18   276   75.0   2   1   57   13.3   1   25.1   W, 27-10   12/2600   GAKLAND   24   18   276   75.0   2   1   57   123.3   1   27-24   11/27/15   CLEVELAND   23   277   76.6   3   1   47t   123.9   W, 25-20   11/27/17   12/2600   GREEN BAY   46   29   503   63.0   3   0   60t   121.9   W, 37-36   12/24/10   47t   12/34   47t											
9/18/05 at Houston 21 14 254 66.7 2 0 5 54 139.8 W, 22.7 11/21/4 BLTIMORE 37 25 340 67.6 6 0 541 139.6 3 W, 22.2 11/21/410 at Mismi 27 19 302 70.4 2 0 551 132.0 W, 23.23 10/24/10 at Mismi 27 18 220 66.6 3 0 541 122.8 W, 24.23 10/40/9 SAN DIEGO 33 26 333 78.0 2 0 35 122.9 W, 24.23 11/21/10 At Mismi 27 18 220 66.6 3 0 541 122.6 W, 30.24 11/21/10 AKLAND 29 18 275 62.1 3 0 521 122.6 W, 30.24 11/21/10 AKLAND 39 12 275 62.1 3 0 521 122.6 W, 30.24 11/21/10 AKLAND 39 24 364 61.5 4 0 68t 127.7 W, 38.31 11/21/20 AKLAND 24 18 196 75.0 2 0 47t 126.4 W, 34.20 11/31/316 DALLAS 46 37 408 80.4 3 0 44 125.4 W, 34.20 11/31/316 DALLAS 46 37 408 80.4 3 0 44 125.4 W, 34.20 11/31/316 DALLAS 46 37 408 80.4 3 0 44 125.4 W, 34.20 11/31/316 DALLAS 47 34 380 72.3 4 0 72t 124.4 W, 31.13 122.6 W, 37.4 U1/10/916 N.Y. JETS 47 34 380 72.3 4 0 72t 14.4 W, 31.13 12.10/10/10/916 N.Y. JETS 47 34 380 72.3 4 0 72t 124.4 W, 31.13 12.10/10/916 N.Y. JETS 47 34 380 72.3 4 0 72t 124.4 W, 31.13 12.10/10/916 N.Y. JETS 47 34 380 72.3 4 0 72t 124.4 W, 31.13 12.10/10/916 N.Y. JETS 47 34 380 72.3 4 0 72t 124.4 W, 31.13 12.10/10/916 N.Y. JETS 47 34 380 72.3 4 0 72t 124.4 W, 31.13 12.10/10/916 N.Y. JETS 47 34 380 72.3 4 0 72t 124.4 W, 31.13 12.10/10/916 N.Y. JETS 47 34 380 72.3 4 0 72t 124.4 W, 31.13 12.10/90/916 N.Y. JETS 47 34 380 72.3 4 0 72t 124.4 W, 31.13 12.10/90/916 N.Y. JETS 47 34 380 72.3 4 0 72t 124.4 W, 31.13 12.10/90/916 N.Y. JETS 47 34 380 72.3 4 0 72t 124.4 W, 31.13 12.10/90/916 N.Y. JETS 47 34 380 72.3 7 66 3 1 47t 123.9 W, 32.20 12.2 W, 32.3 12.2 W		•									
11/21/4							2				
10/24/10											
12/80/11   CLEVELAND   21   16   280   76.2   2   1   791   129.6   W, 14.3											
10/409   SAN DIEGO   33   26   333   79.0   2   0   35   128.9   W, 39-24   11/21/10   OAKLAND   29   18   275   62.1   3   0   521   127.8   W, 35-24   11/21/10   OAKLAND   29   18   275   62.1   3   0   521   127.8   W, 35-31   11/21/20   NEW ORLEANS   28   17   264   60.7   3   0   46   127.7   W, 36-31   11/21/20   NEW ORLEANS   28   17   264   60.7   3   0   46   127.7   W, 36-31   11/21/20   NEW ENGLAND   24   18   196   75.0   2   0   471   126.4   W, 45-10   10/31/20   NEW ENGLAND   24   18   196   75.0   2   0   471   126.4   W, 34-20   11/131/6   DALLAS   46   37   408   80.4   3   0   44   125.4   W, 32-10   11/131/6   DALLAS   46   37   408   80.4   3   0   44   125.4   W, 27-10   12/26/04   BALTIMORE   19   14   221   73.7   2   1   361   125.1   W, 27-10   12/26/04   DALLAS   47   380   72.3   4   0   72.1   12/26/04   ALLAND   24   18   278   77.4   2   0   371   12/23   W, 28-20   12/26/09   OAKLAND   24   18   278   73.0   2   1   57   12/23   W, 28-20   12/26/09   OAKLAND   24   18   278   73.0   2   1   57   12/23   W, 28-20   12/26/09   OAKLAND   24   18   278   73.0   2   1   57   12/23   W, 28-20   12/26/09   GREEN BAY   46   29   503   63.0   3   60   12/19   3   4   4   4   4   4   4   4   4   4							2				
1/3/10											
11/21/10							3				
11/12/100 NEW ORLEANS   28   17   264   60.7   3   0   46   127.7   W. 38-31											
12/6/15   NIDIAMAPOLIS   39											
10/31/104   NEW ENGLAND											
10/17/04   at Dallas   25   21   1933   84 0   2   0   32   125.5   W, 24-20											
11/13/16 DALLAS 46 37 408 80.4 3 0 44 125.4 L, 35-30 9/16/12 N.Y. JETS 31 24 275 77.4 2 0 37t 125.1 W, 27-10 12/26/04 BALTIMORE 19 14 221 73.7 2 1 36t 125.1 W, 20-7 10/9/16 N.Y. JETS 47 34 380 72.3 4 0 72t 124.4 W, 31-13 10/11/109 at Detroit 30 23 277 76.6 3 1 47t 123.9 W, 28-20 12/60/9 OAKLAND 24 18 278 75.0 2 1 57 123.3 L, 27-24 11/15/15 CLEVELAND 33 22 379 66.7 3 1 64 123.2 W, 30-9 723/12 at Clasificated 49 36 384 73.5 4 0 22 123.2 L, 34-31 12/20/09 GREEN BAY 46 29 503 63.0 3 0 60t 121.9 W, 37-36 12/23/12 at Clasificated 49 36 384 73.5 4 0 22 123.2 L, 34-31 12/20/09 GREEN BAY 46 29 503 63.0 3 0 60t 121.9 W, 37-36 12/23/12 AT ALICAS 20 20 20/28/12 WASHINGTON 33 24 222 72.7 3 0 27 121.0 W, 27-12 12/30/12 CLEVELAND 23 15 134 65.2 3 0 16 120.3 W, 24-10 9/28/14 TAMPA BAY 40 29 314 72.5 3 0 31 120.2 L, 27-24 12/24/05 at Cleveland 20 13 226 65.0 1 0 46 120.0 W, 41-11 11/17/13 DETROIT 45 29 367 64.4 4 0 47t 119.4 W, 37-27 12/27/14 at Cincinnati 39 25 350 64.1 3 0 94t 118.5 W, 42-21 12/27/14 at Cincinnati 39 25 350 64.1 3 0 94t 118.5 W, 42-21 12/27/14 at Cincinnati 39 25 350 64.1 3 0 94t 118.5 W, 42-21 12/27/14 at Cincinnati 39 25 350 64.1 3 0 94t 118.5 W, 42-21 12/27/14 at Cincinnati 39 25 350 64.1 3 0 94t 118.5 W, 42-21 12/27/14 at Cincinnati 39 25 350 64.1 3 0 94t 118.5 W, 42-21 12/27/14 at Cincinnati 39 25 350 65.0 1 0 42 117.4 W, 29-14 12/27/14 at Cincinnati 39 25 350 64.1 3 0 94t 118.5 W, 42-21 12/27/14 at Cincinnati 39 25 350 66.0 1 0 42 117.4 W, 29-14 12/27/14 at Cincinnati 39 25 350 66.0 1 0 42 117.4 W, 29-14 12/27/14 at Cincinnati 39 25 350 66.8 0 1 0 42 117.4 W, 29-14 12/27/14 at Cincinnati 39 25 350 66.8 0 1 0 42 117.4 W, 29-14 12/27/14 at Cincinnati 39 25 350 66.8 0 1 0 42 117.4 W, 29-14 12/27/14 at Cincinnati 39 25 350 66.8 0 1 0 42 117.4 W, 29-14 12/27/14 at Cincinnati 39 25 350 66.8 0 1 0 42 117.4 W, 29-14 12/27/14 at Cincinnati 39 25 350 66.0 1 0 44 109.2 W, 47-20 12/27/14 at Cincinnati 39 25 350 66.0 1 0 42 14 14 22 W, 38-10 91/47/47 at Cincinnati 39 25 350 66.0 1 0 44 14 12.1 W, 20-12 12/27/14 at C							2	0			
9/16/12 N.Y. JETS 31 24 275 77.4 2 0 37t 125.1 W, 27-10 10/91/6 N.Y. JETS 47 34 380 72.3 4 0 72t 124.4 W, 31-13 10/11/109 at Detroit 30 23 277 76.6 3 1 47t 123.9 W, 28-20 0 AKLAND 24 18 278 75.0 2 1 57 123.3 1, 27-24 11/16/15 CLEVELAND 33 22 379 66.7 3 1 64 123.2 W, 30-9 9/23/12 at Oakland 49 36 384 73.5 4 0 22 123.2 L, 34-31 12/20/09 GREEN BAY 46 29 503 63.0 3 0 60t 121.9 W, 37-36 10/23/11 at Arizona 39 26 361 66.7 3 0 95t 121.8 W, 32-20 10/23/11 at Arizona 39 26 361 66.7 3 0 95t 121.8 W, 32-20 10/28/12 WASHINGTON 33 24 222 72.7 3 0 27 121.0 W, 27-12 10/7/07 SEATTLE 22 18 206 81.8 1 0 25 120.8 W, 21-0 12/20/012 CLEVELAND 23 15 134 65.2 3 0 16 120.3 W, 24-10 12/20/012 CLEVELAND 23 15 134 65.2 3 0 16 120.3 W, 24-10 11/17/13 DETROIT 45 29 367 64.4 4 0 47t 119.4 W, 37-27 12/27/14 at Clincinnati 39 25 360 64.1 3 0 94t 118.5 W, 32-20 11/17/14 at Clincinnati 39 25 360 64.1 3 0 94t 118.5 W, 32-21 10/22/17 CINCINNATI 24 14 224 55.3 2 0 42 117.4 W, 27-12 10/22/17 CINCINNATI 24 14 224 55.3 2 0 42 117.4 W, 29-14 11/24/411 CINCINNATI 23 15 176 65.2 2 0 45 117.3 W, 35-7 10/9/11 TENNESSEE 34 24 228 70.6 5 1 4 40t 116.2 W, 38-17 11/9/109 at Denver 29 21 233 72-4 3 1 35 116.0 W, 28-10 10/23/11 At Arizona 39 25 360 64.1 3 0 94t 118.5 W, 32-20 10/13/13 at N, V, Jets 30 23 265 69.7 2 0 45 117.3 W, 35-7 10/9/11 TENNESSEE 34 24 228 70.6 5 1 40t 116.2 W, 38-17 11/9/109 at Denver 29 21 233 72-4 3 1 35 116.0 W, 28-10 10/13/13 at N, V, Jets 30 23 265 69.7 2 0 45 113.8 W, 30-23 10/13/13 at N, V, Jets 30 23 265 69.7 2 0 45 113.8 W, 30-23 11/13/10 At Arizona 39 23 265 69.7 2 0 44 111.5 W, 29-14 10/22/114 at Clancinnati 39 23 399 56.9 3 3 1 50 112.6 W, 37-19 11/13/10 CLEVELAND 35 23 177 66.0 1 0 44 111.1 W, 29-14 11/13/10 CLEVELAND 35 23 177 66.0 1 0 44 111.1 W, 29-14 11/13/10 CLEVELAND 35 23 177 66.0 1 0 44 111.1 W, 29-14 11/13/10 CLEVELAND 35 23 177 66.0 1 0 44 111.1 W, 29-14 11/13/10 CLEVELAND 35 23 177 66.0 1 0 44 111.1 W, 29-14 11/13/10 CLEVELAND 35 23 177 66.0 1 0 44 111.1 W, 29-14 11/13/10 CLEVELAND 35 23 177 66.0 1 0 44 111.1 W, 29											
10/91/16							2		37t		
10/11/10/9   at Detroit   30   23   277   76.6   3   1   47t   123.9   W. 28-20   12/6/09   OAKLAND   24   18   278   75.0   2   1   57   123.3   L. 27-24   11/15/15   CLEVELAND   33   22   379   66.7   3   1   64   123.2   W. 30-9   9/23/12   at Oakland   49   36   384   73.5   4   0   22   123.2   L. 34-31   12/20/09   GREEN BAY   46   29   503   63.0   3   0   60t   121.9   W. 37-36   10/23/11   at Arizona   39   26   361   66.7   3   0   95t   121.8   W. 32-20   10/28/12   WASHINGTON   33   24   222   72.7   3   0   27   121.0   W. 27-12   10/7/07   SEATTLE   22   18   206   81   8   1   0   25   120.8   W. 21-0   12/24/05   at Cleveland   20   13   246   65.2   3   0   16   120.3   W. 24-10   9/28/14   TAMPA BAY   40   29   314   72.5   3   0   31   120.2   L. 27-24   12/24/05   at Cleveland   20   13   226   65.0   1   0   46   120.0   W. 41-0   11/17/13   DETROIT   45   29   367   64.4   4   0   47t   119.4   W. 37-27   12/71/4   at Cincinnati   39   25   350   64.1   3   0   94t   111.5   W. 42-21   12/41/11   CINCINNATI   24   14   224   58.3   2   0   42   117.4   W. 29-14   12/41/11   CINCINNATI   23   15   176   65.2   2   0   45   117.3   W. 35-7   10/9/11   SEATTLE   30   22   298   73.3   1   0   53   115.0   W. 24-10   9/18/11   SEATTLE   30   22   298   73.3   1   0   53   115.7   W. 24-0   9/18/13   MIAMI   39   23   349   58.9   3   0   62   114.2   L. 34-28   10/20/14   HOUSTON   33   23   265   69.7   2   0   43   113.8   W. 30-23   10/13/13   3t N. Y. Jets   30   23   265   69.7   2   0   43   113.8   W. 30-23   10/13/13   3t N. Y. Jets   30   23   265   69.7   2   0   43   113.8   W. 30-23   10/13/13   3t N. Y. Jets   30   23   265   69.7   2   0   43   113.8   W. 30-23   10/13/13   3t N. Y. Jets   30   23   265   69.7   2   0   43   113.8   W. 30-23   10/13/13   3t N. Y. Jets   30   23   265   69.7   2   0   43   113.8   W. 30-23   10/13/13   3t N. Y. Jets   30   23   265   69.7   2   0   43   113.8   W. 30-23   113.6   W. 28-10   113.6   W. 28-10   113.8   W. 30-23   113.6   W. 28-10	12/26/04	BALTIMORE	19	14	221	73.7	2	1	36t	125.1	W, 20-7
12/60/9	10/9/16	N.Y. JETS	47	34	380	72.3	4	0	72t	124.4	W, 31-13
**11/15/15         CLEVELAND         33         22         379         66.7         3         1         64         123.2         W, 30-9           9/23/12         at Oakland         49         36         384         73.5         4         0         22         123.2         L, 34-31           1/2/20/9         GREEN BAY         46         29         503         63.0         3         0         601         121.9         W, 37-36           10/23/11         at Arizona         39         26         361         66.7         3         0         95t         121.8         W, 21-0           10/28/12         WASHINGTON         33         24         222         72.7         3         0         27         121.0         W, 27-12           10/70/7         SEATTLE         22         18         206         81.8         1         0         25         120.8         W, 21-10           9/28/14         TAMPA BAY         40         29         314         72.5         3         0         31         120.2         L, 27-24           12/24/05         at Cleveland         20         13         226         65.0         1         0         46	10/11/09	at Detroit	30	23	277	76.6		1	47t	123.9	
9/23/12 at Oakland 49 36 384 73.5 4 0 22 123.2 L,34-31 12/20/09 GREEN BAY 46 29 503 63.0 3 0 60t 121.9 W,37-36 10/23/11 at Arizona 39 26 361 66.7 3 0 95t 121.8 W,32-20 10/28/12 WASHINGTON 33 24 222 72.7 3 0 27 121.0 W,27-12 10/7/07 SEATILE 22 18 206 81.8 1 0 25 120.8 W,21-0 12/30/12 CLEVELAND 23 15 134 65.2 3 0 16 120.3 W,24-10 9/28/14 TAMPA BAY 40 29 314 72.5 3 0 31 120.2 L,27-24 12/24/05 at Cleveland 20 13 226 65.0 1 0 46 120.0 W,41-0 11/17/13 DETROIT 45 29 367 64.4 4 0 47t 119.4 W,37-27 12/7/14 at Cincinnati 39 25 350 64.1 3 0 94t 118.5 W,22-1 10/22/17 CINCINNATI 24 14 224 58.3 2 0 42 117.4 W,29-14 12/4/11 CINCINNATI 23 15 176 65.2 2 0 45 117.3 W,35-7 10/9/11 TENNESSEE 34 24 228 70.6 5 1 40t 116.2 W,38-17 11/9/09 at Denver 29 21 233 72.4 3 1 35 116.0 W,28-10 9/18/11 SEATILE 30 22 298 73.3 1 0 53 115.7 W,24-0 9/9/07 at Cleveland 23 12 161 52.2 4 0 40 114.3 W,34-7 12/8/13 MIAMI 39 23 349 58.9 3 0 62 114.2 L,34-28 10/22/14 At Cleveland 23 12 161 52.2 4 0 40 141.3 W,34-7 12/8/13 MIAMI 39 23 349 58.9 3 0 62 114.2 L,34-28 10/20/14 At OUSTON 35 23 265 69.7 2 0 43 113.8 W,30-23 10/13/13 at NY. Jets 30 23 264 76.7 1 0 55t 113.8 W,30-23 10/13/13 at NY. Jets 30 23 264 76.7 1 0 55t 113.8 W,30-23 10/13/13 at NY. Jets 30 23 264 76.7 1 0 55t 113.8 W,30-23 10/13/13 at NY. Jets 30 22 298 73.3 1 0 55t 113.8 W,30-23 10/13/13 at NY. Jets 30 22 298 73.3 1 0 55t 113.8 W,30-23 10/13/13 at NY. Jets 30 23 264 76.7 1 0 55t 113.6 W,28-10 9/21/14 at Carolina 30 22 196 73.3 2 0 30 112.6 W,37-19 9/12/16 at Washington 37 27 300 73.0 3 1 42 112.4 W,38-16 10/18/09 CLEVELAND 27 16 257 59.3 3 1 50 112.7 W,28-10 9/12/16 at Washington 37 27 300 73.0 3 1 42 112.4 W,38-16 10/18/09 at Cleveland 20 13 179 65.0 1 0 48 110.2 W,10-6 11/22/11/4 At Atlanta 35 27 360 77.1 0 0 44 112.1 W,20-12 12/23/10 CAROLINA 32 22 320 68.8 1 0 43t 111.5 W,27-3 11/21/41 at Carolina 35 27 360 77.1 0 0 44 112.1 W,20-12 12/23/10 CAROLINA 32 22 320 68.8 1 0 43t 111.5 W,27-3 11/21/41 at Atlanta 35 27 360 77.1 0 0 44 109.2 W,27-20 11/22/209 at Kansas City 42 32 398 76.2 3 2 4	12/6/09	OAKLAND									
12/20/09 GREEN BAY 46 29 503 63.0 3 0 60t 121.9 W,37-36 10/23/11 at Arizona 39 26 361 66.7 3 0 95t 121.8 W,32-20 10/28/12 WASHINGTON 33 24 222 72.7 3 0 27 121.0 W,27-12 10/7/07 SEATTLE 22 18 206 81.8 1 0 25 120.8 W,21-0 12/30/12 CLEVELAND 23 15 134 65.2 3 0 16 120.3 W,24-10 12/30/12 CLEVELAND 23 15 134 65.2 3 0 16 120.3 W,24-10 11/17/13 DETROIT 45 29 367 64.4 4 0 47t 119.4 W,37-27 12/7/14 at Clincinnati 39 25 350 64.1 3 0 94t 118.5 W,42-21 10/22/17 CINCINNATI 24 14 224 58.3 2 0 42 117.4 W,29-14 12/4/11 CINCINNATI 23 15 176 65.2 2 0 45 117.3 W,35-7 10/9/11 TENNESSEE 34 24 228 70.6 5 1 40t 116.2 W,38-17 11/9/09 at Denver 29 21 233 72.4 3 1 35 116.0 W,28-10 9/9/07 at Cleveland 23 12 161 52.2 4 0 40 114.3 W,34-7 12/8/13 MIAMI 39 23 349 58.9 3 0 62 114.2 L,34-28 10/13/13 at N.Y. Jets 30 23 264 76.7 1 0 55t 113.8 W,19-6 10/13/13 at N.Y. Jets 30 23 264 76.7 1 0 55t 113.8 W,19-6 10/13/13 at N.Y. Jets 30 22 196 73.3 1 50 112.7 W,28-10 9/12/14 at Carolina 30 22 196 73.3 2 0 30 112.6 W,38-17 10/18/09 CLEVELAND 27 16 257 593 3 1 50 12.7 W,28-10 9/12/14 at Carolina 30 22 196 73.3 2 0 30 112.6 W,38-17 10/18/09 CLEVELAND 35 23 417 65.7 2 1 55t 113.6 W,28-10 9/12/14 at Carolina 30 22 196 73.3 2 0 30 112.6 W,38-11 10/18/09 CLEVELAND 35 23 417 65.7 2 1 55t 113.6 W,28-10 9/12/14 at Carolina 30 22 196 73.3 2 0 30 112.6 W,37-19 9/12/16 at Washington 37 27 300 73.0 3 1 42 112.4 W,38-16 12/21/14 KANSAS CITY 25 18 220 72.0 1 0 44 112.1 W,20-12 12/23/10 CAROLINA 32 22 300 68.8 1 0 43t 111.5 W,27-20 12/11/10 CLEVELAND 35 24 30 73.1 2 1 42 109.5 W,27-10 11/12/20 at Kansas City 42 32 398 76.2 3 2 41 109.0 U,27-24 11/12/20 at Kansas City 42 32 398 76.2 3 2 41 109.0 U,27-24 11/12/20 at Kansas City 42 32 398 76.2 3 2 41 109.0 U,27-24 11/12/20 at Kansas City 42 32 398 76.2 3 2 41 109.0 U,27-24 11/12/20 at Kansas City 42 32 398 76.2 3 2 41 109.0 U,27-24 11/12/20 at Kansas City 42 32 398 76.2 3 2 41 109.0 U,27-24 11/12/20 at Kansas City 42 32 398 76.2 3 2 41 109.0 U,27-24 11/12/20 at Kansas City 42 32 398 76.2 3 2 41 109.0 U,27-24 11/12/20 at K		CLEVELAND									
10/22/11											
10/28/12   WASHINGTON   33   24   222   72.7   3   0   27   121.0   W.27-12   10/707   SEATTLE   22   18   206   81.8   1   0   25   120.8   W.21-10   12/30/12   CLEVELAND   23   15   134   65.2   3   0   16   120.3   W.24-10   12/30/12   CLEVELAND   23   15   134   65.2   3   0   31   120.2   L.27-24   12/24/05   at Cleveland   20   13   226   65.0   1   0   46   120.0   W.41-0   11/17/13   DETROIT   45   29   367   64.4   4   0   471   119.4   W.37-27   12/7/14   at Cincinnati   39   25   350   64.1   3   0   941   118.5   W.42-21   10/22/17   CINCINNATI   24   14   224   58.3   2   0   42   117.4   W.29-14   12/4/11   CINCINNATI   23   15   176   65.2   2   0   45   117.3   W.35-7   10/9/11   TENNESSE   34   24   228   70.6   5   1   401   116.2   W.38-17   11/9/09   at Denver   29   21   233   72.4   3   1   35   116.0   W.28-10   9/18/11   SEATTLE   30   22   298   73.3   1   0   53   115.7   W.24-0   9/9/07   at Cleveland   23   12   161   52.2   4   0   40   114.3   W.34-7   12/813   MIAMI   39   23   349   58.9   3   0   62   114.2   L.34-28   10/20/14   HOUSTON   33   23   265   69.7   2   0   43   113.8   W.30-23   10/13/13   at N.Y. Jets   30   23   264   76.7   1   0   55t   113.6   W.28-14   10/17/10   CLEVELAND   27   16   257   59.3   3   1   50   112.7   W.28-16   12/21/14   at Carolina   30   22   30   73.0   3   1   50   112.7   W.28-16   12/21/14   at Carolina   30   22   30   68.8   1   0   44   112.1   W.20-12   11/2/20/9   at Kansas City   42   32   398   76.2   3   2   1   42   109.5   W.27-19   11/2/09   at Kansas City   42   32   398   76.2   3   2   41   109.0   W.21-19   11/2/107   at Denver   35   24   290   68.6   4   2   40   108.0   L.37-28   10/20/13   BALTIMORE   23   17   160   73.9   1   0   49   107.2   W.79-16   10/20/13   BALTIMORE   23   17   160   73.9   1   0   19   107.2   W.79-16   10/20/13   BALTIMORE   23   17   160   65.0   1   0   9   106.2   W.79-16   10/20/13   BALTIMORE   23   17   160   65.0   1   0   9   106.2   W.77-16   10/20/13   BALTIMORE   23   17   160											
10/7/07   SEATTLE   22   18   206   81.8   1   0   25   120.8   W, 21-0   12/30/12   CLEVELAND   23   15   134   66.2   3   0   16   120.3   W, 24-10   12/30/12   TAMPA BAY   40   29   314   72.5   3   0   31   120.2   L, 27-24   12/24/05   at Cleveland   20   13   226   66.0   1   0   46   120.0   W, 41-0   11/17/13   DETROIT   45   29   367   64.4   4   0   47t   119.4   W, 37-27   12/7/14   at Cincinnati   39   25   350   64.1   3   0   94t   118.5   W, 42-21   10/22/17   CINCINNATI   24   14   224   58.3   2   0   42   117.4   W, 29-14   12/4/11   CINCINNATI   23   15   176   66.2   2   0   45   117.3   W, 35-7   10/9/11   TENNESSEE   34   24   228   70.6   5   1   40t   116.2   W, 38-17   11/9/09   at Denver   29   21   233   72.4   3   1   35   116.0   W, 28-10   9/18/11   SEATTLE   30   22   298   73.3   1   0   53   115.7   W, 24-0   9/9/07   at Cleveland   23   12   161   52.2   4   0   40   114.3   W, 34-7   12/8/13   MIAMI   39   23   349   58.9   3   0   62   114.2   L, 34-28   10/13/13   at N.Y. Jets   30   23   264   76.7   1   0   55t   113.8   W, 19-6   10/13/13   at N.Y. Jets   30   23   264   76.7   1   0   55t   113.6   W, 28-10   9/21/14   at Carolina   30   22   196   73.3   2   0   30   112.6   W, 37-19   9/12/16   at Washington   37   27   300   73.0   3   1   42   112.4   W, 38-16   12/21/14   At Carolina   30   22   196   73.3   2   0   30   112.6   W, 37-19   9/12/16   at Washington   37   27   300   73.0   3   1   42   112.4   W, 38-16   12/21/14   At Atlanta   35   27   360   77.1   0   44   112.1   W, 20-12   11/10/05   CHICAGO   20   13   179   65.0   1   0   44   112.1   W, 20-12   11/10/05   CHICAGO   20   13   173   65.0   1   0   45   109.0   W, 27-3   12/14/14   At Atlanta   35   27   360   77.1   0   0   44   112.1   W, 20-12   11/10/05   CHICAGO   20   13   173   65.0   1   0   45   109.0   W, 27-3   12/14/14   At Atlanta   35   27   360   77.1   0   0   44   112.1   W, 20-12   11/10/05   CHICAGO   20   13   173   65.0   1   0   45   109.0   W, 27-3   12/14/14   At Atlanta											
12/30/12   CLEVELAND   23   15   134   65.2   3   0   16   120.3   W, 24-10   9/28/14   TAMPA BAY   40   29   314   72.5   3   0   31   120.2   L, 27-24   12/24/05   at Cleveland   20   13   226   65.0   1   0   46   120.0   W, 41-0   11/17/13   DETROIT   45   29   367   64.4   4   0   47t   119.4   W, 37-27   12/7/14   at Cincinnati   39   25   350   64.1   3   0   94t   118.5   W, 42-21   10/22/17   CINCINNATI   24   14   224   58.3   2   0   42   117.4   W, 29-14   12/4/11   CINCINNATI   23   15   176   65.2   2   0   45   117.3   W, 35-7   10/9/11   TENNESSEE   34   24   228   70.6   5   1   40t   116.2   W, 38-17   11/9/09   at Denver   29   21   233   72.4   3   1   35   116.0   W, 28-10   9/18/11   SEATTLE   30   22   298   73.3   1   0   53   115.7   W, 24-0   9/18/13   MIAMI   39   23   349   58.9   3   0   62   114.2   L, 34-28   10/20/14   HOUSTON   33   23   265   69.7   2   0   43   113.8   W, 30-23   10/13/13   at N.Y. Jets   30   23   264   76.7   1   0   55t   113.8   W, 19-6   10/18/109   CLEVELAND   27   16   257   59.3   3   1   50   112.7   W, 28-10   9/12/114   at Carolina   30   22   196   73.3   2   0   30   112.6   W, 37-19   9/12/16   at Washington   37   27   300   73.0   3   1   42   112.4   W, 38-16   12/21/14   AKANSAS CITY   25   18   220   72.0   1   0   44   111.5   W, 27-3   11/7/10   CAROLINA   32   22   320   68.8   1   0   43t   111.5   W, 27-3   11/7/10   CHICAGO   20   13   179   65.0   1   0   44   110.2   W, 28-10   11/7/10   CHICAGO   20   13   179   65.0   1   0   44   109.2   W, 27-20   12/14/14   at Atlanta   35   27   360   77.1   0   0   44   109.2   W, 27-3   12/14/14   at Atlanta   35   27   360   77.1   0   0   44   109.2   W, 27-3   12/14/14   at Atlanta   35   27   360   77.1   0   0   44   109.2   W, 27-3   12/14/14   at Atlanta   35   27   360   77.1   0   0   44   109.0   L, 27-24   10/19/08   at Cincinnati   28   17   216   60.7   2   0   50t   108.6   W, 38-16   10/20/13   BALTIMORE   23   17   160   65.0   1   0   29   106.2   W, 37-16   10/23/07   SAN											
9/28/14 TAMPA BAY 40 29 314 72.5 3 0 31 120.2 L,27-24 12/24/05 at Cleveland 20 13 226 65.0 1 0 46 120.0 W, 41-0 11/17/13 DETROIT 45 29 367 64.4 4 0 47t 119.4 W,37-27 12/7/14 at Cincinnati 39 25 350 64.1 3 0 94t 118.5 W, 42-21 10/22/17 CINCINNATI 24 14 224 58.3 2 0 42 117.4 W,29-14 12/4/11 CINCINNATI 23 15 176 65.2 2 0 45 117.3 W,35-7 10/9/11 TENNESSEE 34 24 228 70.6 5 1 40t 116.2 W,38-17 11/9/09 at Denver 29 21 233 72.4 3 1 35 116.0 W,28-10 9/18/11 SEATTLE 30 22 298 73.3 1 0 53 115.7 W,24-0 9/9/07 at Cleveland 23 12 161 52.2 4 0 40 114.3 W,34-7 12/8/13 MIAMI 39 23 349 58.9 3 0 62 114.2 L,34-28 10/20/14 HOUSTON 33 23 265 69.7 2 0 43 113.8 W,30-23 10/13/13 at N.Y. Jets 30 23 264 76.7 1 0 55t 113.8 W,19-6 10/18/09 CLEVELAND 35 23 417 65.7 2 1 52t 113.6 W,28-14 10/17/10 CLEVELAND 27 16 257 59.3 3 1 50 112.7 W,28-10 9/12/14 at Carolina 30 22 196 73.3 2 0 30 112.6 W,38-16 12/21/14 KANSAS CITY 25 18 220 72.0 44 111.5 W,20-12 12/21/14 KANSAS CITY 25 18 220 72.0 44 111.5 W,20-12 12/21/14 KANSAS CITY 25 18 220 72.0 43 113.6 W,38-16 12/21/14 KANSAS CITY 25 18 220 72.0 44 111.5 W,20-12 12/21/14 KANSAS CITY 25 18 220 72.0 44 111.5 W,20-12 12/21/14 KANSAS CITY 25 18 220 72.0 44 111.5 W,20-12 12/21/14 KANSAS CITY 25 18 220 72.0 44 111.5 W,20-12 12/21/14 KANSAS CITY 25 18 220 72.0 44 111.5 W,20-12 12/21/14 KANSAS CITY 25 18 220 72.0 44 111.5 W,20-12 12/21/14 KANSAS CITY 25 18 220 72.0 44 111.5 W,20-12 12/21/14 KANSAS CITY 25 18 220 72.0 44 110.0 44 110.2 W,10-6 10/28/07 at Cincinnati 26 19 230 73.1 2 1 42 109.5 W,24-13 11/7/00 CAROLINA 32 22 300 68.8 1 0 43t 111.5 W,27-3 11/7/00 PHILADELPHIA 18 11 183 61.1 2 1 47 109.3 W,27-3 12/14/14 at Atlanta 35 27 360 77.1 0 0 44 10.9 W,27-2 12/14/14 at Atlanta 35 27 360 77.1 0 0 44 10.9 W,27-2 12/14/14 at Atlanta 35 27 360 77.1 0 0 44 10.9 W,27-2 12/14/14 at Atlanta 35 27 360 77.1 0 0 44 10.9 W,27-2 12/14/14 at Atlanta 35 27 360 77.1 0 0 50 50t 10.8 6 W,38-10 10/20/13 BALTIMORE 23 17 160 73.9 1 0 19 107.2 W,19-16 10/20/07 SAN FRANCISCO 20 13 160 65.0 1 0 92 106.2 W,37-16											
12/24/05         at Cleveland         20         13         226         65.0         1         0         46         120.0         W, 41-0           11/17/13         DETROIT         45         29         367         64.4         4         0         47t         119.4         W, 37-27           12/17/14         at Cincinnati         39         25         350         64.1         3         0         94t         118.5         W, 42-21           10/22/17         CINCINNATI         24         14         224         58.3         2         0         42         117.4         W, 29-14           11/2/11         CINCINNATI         23         15         176         65.2         2         0         45         117.3         W, 35-7           10/9/11         TENNESSEE         34         24         228         70.6         5         1         40t         116.2         W, 38-17           11/9/09         at Denver         29         21         233         72.4         3         1         35         116.0         W, 28-10           9/8/13         MIAMI         39         23         349         58.9         3         0         62											
11/17/13 DETROIT 45 29 367 64.4 4 0 47t 119.4 W, 37-27 12/7/14 at Cincinnati 39 25 350 64.1 3 0 94t 118.5 W, 42-21 10/22/17 CINCINNATI 24 14 224 58.3 2 0 42 117.4 W, 29-14 12/4/11 CINCINNATI 23 15 176 65.2 2 0 45 117.3 W, 35-7 10/9/11 TENNESSEE 34 24 228 70.6 5 1 40t 116.2 W, 38-17 11/9/09 at Denver 29 21 233 72.4 3 1 35 116.0 W, 28-10 9/18/11 SEATTLE 30 22 298 73.3 1 0 53 115.7 W, 24-0 9/9/07 at Cleveland 23 12 161 52.2 4 0 40 114.3 W, 34-7 12/8/13 MIAMI 39 23 349 58.9 3 0 62 114.2 L, 34-28 10/20/14 HOUSTON 33 23 265 69.7 2 0 43 113.8 W, 30-23 10/13/13 at N.Y. Jets 30 23 264 76.7 1 0 55t 113.8 W, 19-6 10/18/09 CLEVELAND 35 23 417 65.7 2 1 52t 113.6 W, 28-10 9/21/14 at Carolina 30 22 196 73.3 2 0 30 112.6 W, 37-19 9/12/16 at Washington 37 27 300 73.0 3 1 50 44 112.1 W, 20-12 12/23/10 CAROLINA 32 22 320 68.8 1 0 44 112.1 W, 20-12 12/23/10 CAROLINA 32 22 30 68.8 1 0 43t 111.5 W, 27-3 9/14/08 at Cleveland 20 13 179 65.0 1 0 44 112.1 W, 20-12 12/23/10 CAROLINA 32 22 30 68.8 1 0 43t 111.5 W, 27-3 9/14/08 at Cleveland 20 13 179 65.0 1 0 44 112.1 W, 20-12 12/23/10 CAROLINA 32 22 320 68.8 1 0 43t 111.5 W, 27-3 9/14/08 at Cleveland 20 13 179 65.0 1 0 44 112.1 W, 20-12 12/23/10 CAROLINA 32 22 398 66.2 3 2 41 47 109.3 W, 27-3 12/14/14 at Atlanta 35 27 360 77.1 0 44 109.2 W, 27-3 12/14/14 at Atlanta 35 27 360 77.1 0 44 109.2 W, 27-3 12/14/14 at Atlanta 35 27 360 77.1 0 44 109.2 W, 27-3 12/14/14 at Atlanta 35 27 360 77.1 0 44 109.2 W, 27-3 12/14/14 at Atlanta 35 27 360 77.1 0 44 109.2 W, 27-3 12/14/14 at Atlanta 35 27 360 77.1 0 44 109.2 W, 27-3 12/14/14 at Atlanta 35 27 360 77.1 0 0 44 109.2 W, 27-3 12/14/14 at Atlanta 35 27 360 77.1 0 0 44 109.2 W, 27-3 12/14/14 at Atlanta 35 27 360 77.1 0 0 44 109.2 W, 27-3 12/14/14 at Atlanta 35 27 360 77.1 0 0 44 109.2 W, 27-3 12/14/14 at Atlanta 35 27 360 77.1 0 0 44 109.2 W, 27-3 12/14/14 at Atlanta 35 27 360 77.1 0 0 44 109.2 W, 27-3 12/14/14 at Atlanta 35 27 360 77.1 0 0 44 109.2 W, 27-3 12/14/14 at Atlanta 35 27 360 77.1 0 0 9 40 108.0 L, 27-24 10/19/08 at Cincinnati 28 17 216 60.											
12/7/14 at Cincinnati 39 25 350 64.1 3 0 94t 118.5 W, 42-21 10/22/17 CINCINNATI 24 14 224 58.3 2 0 42 117.4 W, 29-14 12/4/11 CINCINNATI 23 15 176 65.2 2 0 45 117.3 W, 35-7 10/9/11 TENNESSEE 34 24 228 70.6 5 1 40t 116.2 W, 38-17 11/9/09 at Denver 29 21 233 72.4 3 1 35 116.0 W, 28-10 9/18/11 SEATTLE 30 22 298 73.3 1 0 53 115.7 W, 24-0 9/9/07 at Cleveland 23 12 161 52.2 4 0 40 114.3 W, 34-7 12/8/13 MIAMI 39 23 349 58.9 3 0 62 114.2 L, 34-28 10/20/14 HOUSTON 33 23 265 69.7 2 0 43 113.8 W, 30-23 10/13/13 at N.Y. Jets 30 23 264 76.7 1 0 55t 113.8 W, 19-6 10/18/09 CLEVELAND 35 23 417 65.7 2 1 52t 113.6 W, 28-14 10/17/10 CLEVELAND 27 16 257 59.3 3 1 50 112.7 W, 28-14 10/17/10 CLEVELAND 37 27 300 73.0 3 1 42 112.4 W, 38-16 12/21/14 KANSAS CITY 25 18 220 72.0 1 0 44 112.1 W, 20-12 12/23/10 CAROLINA 32 22 300 68.8 1 0 43t 111.5 W, 27-3 9/14/08 at Cleveland 20 13 179 65.0 1 0 48 110.2 W, 10-6 10/28/07 at Cincinnati 26 19 230 73.1 2 1 42 109.5 W, 24-13 11/7/04 PHILADELPHIA 18 11 183 61.1 2 1 47 109.3 W, 27-3 12/14/14 at Atlanta 35 27 360 77.1 0 44 110.2 W, 10-6 10/28/07 at Cincinnati 28 17 216 60.7 2 0 50t 108.6 W, 38-10 10/20/107 at Denver 35 24 290 68.6 4 2 40 108.0 L, 37-24 10/21/17 at Denver 35 24 290 68.6 4 2 40 108.0 L, 37-28 10/20/13 BALTIMORE 23 17 160 73.9 1 0 19 107.2 W, 19-16 10/23/07 SAN FRANCISCO 20 13 160 65.0 1 0 29 106.2 W, 37-16 19/23/07 SAN FRANCISCO 20 13 160 65.0 1 0 29 106.2 W, 37-16											
10/22/17         CINCINNATI         24         14         224         58.3         2         0         42         117.4         W, 29-14           12/4/11         CINCINNATI         23         15         176         65.2         2         0         45         117.3         W, 35-7           10/9/11         TENNESSEE         34         24         228         70.6         5         1         40t         116.2         W, 38-17           11/9/09         at Denver         29         21         233         72.4         3         1         35         116.0         W, 28-10           9/9/07         at Cleveland         23         12         161         52.2         4         0         40         114.3         W, 34-7           12/8/13         MIAMI         39         23         349         58.9         3         0         62         114.2         L, 34-28           10/20/14         HOUSTON         33         23         265         69.7         2         0         43         113.8         W, 30-23           10/13/13         at N.Y. Jets         30         23         264         76.7         1         0         55t <td< td=""><td></td><td></td><td></td><td></td><td></td><td></td><td></td><td></td><td></td><td></td><td>,</td></td<>											,
12/4/11         CINCINNATI         23         15         176         65.2         2         0         45         117.3         W, 35-7           10/9/11         TENNESSEE         34         24         228         70.6         5         1         40t         116.2         W, 38-17           11/9/09         at Denver         29         21         233         72.4         3         1         35         116.0         W, 28-10           9/9/07         at Cleveland         23         12         161         52.2         4         0         40         114.3         W, 28-7           12/8/13         MIAMI         39         23         349         58.9         3         0         62         114.2         L, 34-28           10/20/14         HOUSTON         33         23         265         69.7         2         0         43         113.8         W, 30-23           10/18/09         CLEVELAND         35         23         417         65.7         2         1         52t         113.6         W, 28-14           10/17/10         CLEVELAND         27         16         257         59.3         3         1         50         112											
10/9/11   TENNESSEE   34   24   228   70.6   5   1   40t   116.2   W, 38-17   11/9/09   at Denver   29   21   233   72.4   3   1   35   116.0   W, 28-10   9/18/11   SEATTLE   30   22   298   73.3   1   0   53   115.7   W, 24-0   9/9/07   at Cleveland   23   12   161   52.2   4   0   40   114.3   W, 34-7   12/8/13   MIAMI   39   23   349   58.9   3   0   62   114.2   L, 34-28   10/20/14   HOUSTON   33   23   265   69.7   2   0   43   113.8   W, 30-23   10/13/13   at N.Y. Jets   30   23   264   76.7   1   0   55t   113.8   W, 19-6   10/18/09   CLEVELAND   35   23   417   65.7   2   1   52t   113.6   W, 28-14   10/17/10   CLEVELAND   27   16   257   59.3   3   1   50   112.7   W, 28-10   9/21/14   at Carolina   30   22   196   73.3   2   0   30   112.6   W, 37-19   9/12/16   at Washington   37   27   300   73.0   3   1   42   112.4   W, 38-16   12/21/14   KANSAS CITY   25   18   220   72.0   1   0   44   112.1   W, 20-12   12/23/10   CAROLINA   32   22   320   68.8   1   0   43t   111.5   W, 27-3   9/14/08   at Cleveland   20   13   179   65.0   1   0   48   110.2   W, 10-6   10/28/07   at Cincinnati   26   19   230   73.1   2   1   42   109.5   W, 24-13   11/7/04   PHILADELPHIA   18   11   183   61.1   2   1   47   109.3   W, 27-3   12/14/14   at Atlanta   35   27   360   77.1   0   0   44   109.2   W, 27-20   11/22/09   at Kansas City   42   32   398   76.2   3   2   41   109.0   L, 27-24   10/19/08   at Cincinnati   28   17   216   60.7   2   0   50t   108.6   W, 38-10   10/21/07   at Denver   35   24   290   68.6   4   2   40   108.0   L, 31-28   10/20/13   BALTIMORE   23   17   160   73.9   1   0   19   107.2   W, 19-16   10/23/07   SAN FRANCISCO   20   13   160   65.0   1   0   29   106.2   W, 37-16   10/23/07   SAN FRANCISCO   20   13   160   65.0   1   0   29   106.2   W, 37-16   10/23/07   20   10								-			
11/9/09         at Denver         29         21         233         72.4         3         1         35         116.0         W, 28-10           9/8/11         SEATTLE         30         22         298         73.3         1         0         53         115.7         W, 24-0           9/9/07         at Cleveland         23         12         161         52.2         4         0         40         114.3         W, 24-0           10/20/14         MOUSTON         33         23         265         69.7         2         0         43         113.8         W, 30-23           10/13/13         at N.Y. Jets         30         23         264         76.7         1         0         55t         113.8         W, 19-6           10/18/09         CLEVELAND         35         23         417         65.7         2         1         52t         113.6         W, 28-14           10/17/10         CLEVELAND         27         16         257         59.3         3         1         50         112.7         W, 28-10           9/21/14         at Carolina         30         22         196         73.3         2         0         30 <t< td=""><td></td><td></td><td></td><td></td><td></td><td></td><td></td><td></td><td></td><td></td><td></td></t<>											
9/18/11 SEATTLE 30 22 298 73.3 1 0 53 115.7 W, 24-0 9/9/07 at Cleveland 23 12 161 52.2 4 0 40 114.3 W, 34-7 12/8/13 MIAMI 39 23 349 58.9 3 0 62 114.2 L, 34-28 10/20/14 HOUSTON 33 23 265 69.7 2 0 43 113.8 W, 30-23 10/13/13 at N.Y. Jets 30 23 264 76.7 1 0 55t 113.8 W, 19-6 10/18/09 CLEVELAND 35 23 417 65.7 2 1 52t 113.6 W, 28-14 10/17/10 CLEVELAND 27 16 257 59.3 3 1 50 112.7 W, 28-10 9/21/14 at Carolina 30 22 196 73.3 2 0 30 112.6 W, 37-19 9/12/16 at Washington 37 27 300 73.0 3 1 42 112.4 W, 38-16 12/21/14 KANSAS CITY 25 18 220 72.0 1 0 44 112.1 W, 20-12 12/23/10 CAROLINA 32 22 320 68.8 1 0 43t 111.5 W, 27-3 9/14/08 at Cleveland 20 13 179 65.0 1 0 48 110.2 W, 10-6 10/28/07 at Cincinnati 26 19 230 73.1 2 1 42 109.5 W, 24-13 11/7/04 PHILADELPHIA 18 11 183 61.1 2 1 47 109.3 W, 27-3 12/14/14 at Atlanta 35 27 360 77.1 0 0 44 109.2 W, 27-3 11/2/209 at Kansas City 42 32 398 76.2 3 2 41 109.0 W, 21-9 11/2/209 at Kansas City 42 32 398 76.2 3 2 41 109.0 W, 21-9 11/2/209 at Kansas City 42 32 398 76.2 3 2 41 109.0 W, 21-9 11/2/209 at Cincinnati 28 17 216 60.7 2 0 50t 108.6 W, 38-10 10/21/07 at Denver 35 24 290 68.6 4 2 40 108.0 L, 31-24 10/19/08 at Cleveland 21 16 231 76.2 1 1 48 107.4 W, 34-23 10/20/13 BALTIMORE 23 17 160 73.9 1 0 19 107.2 W, 19-16 9/23/07 SAN FRANCISCO 20 13 160 65.0 1 0 29 106.2 W, 37-16											
9/9/07 at Cleveland 23 12 161 52.2 4 0 40 114.3 W, 34-7 12/8/13 MIAMI 39 23 349 58.9 3 0 62 114.2 L, 34-28 10/20/14 HOUSTON 33 23 265 69.7 2 0 43 113.8 W, 30-23 10/13/13 at N.Y. Jets 30 23 264 76.7 1 0 55t 113.8 W, 19-6 10/18/09 CLEVELAND 35 23 417 65.7 2 1 52t 113.6 W, 28-14 10/17/10 CLEVELAND 27 16 257 59.3 3 1 50 112.7 W, 28-10 9/21/14 at Carolina 30 22 196 73.3 2 0 30 112.6 W, 37-19 9/12/16 at Washington 37 27 300 73.0 3 1 42 112.4 W, 38-16 12/21/14 KANSAS CITY 25 18 220 72.0 1 0 44 112.1 W, 20-12 12/23/10 CAROLINA 32 22 320 68.8 1 0 43t 111.5 W, 27-3 9/14/08 at Cleveland 20 13 179 65.0 1 0 48 110.2 W, 10-6 10/28/07 at Cincinnati 26 19 230 73.1 2 1 42 109.5 W, 24-13 11/7/04 PHILADELPHIA 18 11 183 61.1 2 1 47 109.3 W, 27-3 12/14/14 at Atlanta 35 27 360 77.1 0 0 44 109.2 W, 27-20 12/11/05 CHICAGO 20 13 173 65.0 1 0 45 109.0 W, 21-9 11/22/09 at Kansas City 42 32 398 76.2 3 2 41 109.0 W, 21-9 11/22/09 at Cincinnati 28 17 216 60.7 2 0 50t 108.6 W, 38-10 10/21/07 at Denver 35 24 290 68.6 4 2 40 108.0 L, 31-28 10/10/04 CLEVELAND 21 16 231 76.2 1 1 48 107.4 W, 34-23 10/20/13 BALTIMORE 23 17 160 73.9 1 0 19 107.2 W, 19-16 9/23/07 SAN FRANCISCO 20 13 160 65.0 1 0 29 106.2 W, 37-16											
12/8/13         MIAMI         39         23         349         58.9         3         0         62         114.2         L, 34-28           10/20/14         HOUSTON         33         23         265         69.7         2         0         43         113.8         W, 30-23           10/13/13         at N.Y. Jets         30         23         264         76.7         1         0         55t         113.8         W, 19-6           10/18/09         CLEVELAND         35         23         417         65.7         2         1         52t         113.6         W, 28-14           10/17/10         CLEVELAND         27         16         257         59.3         3         1         50         112.7         W, 28-10           9/21/14         at Carolina         30         22         196         73.3         2         0         30         112.6         W, 37-19           9/12/16         at Washington         37         27         300         73.0         3         1         42         112.4         W, 38-16           12/21/14         KANSAS CITY         25         18         220         72.0         1         0         44		-									
10/20/14         HOUSTON         33         23         265         69.7         2         0         43         113.8         W, 30-23           10/13/13         at N.Y. Jets         30         23         264         76.7         1         0         55t         113.8         W, 19-6           10/18/09         CLEVELAND         35         23         417         65.7         2         1         52t         113.6         W, 28-14           10/17/10         CLEVELAND         27         16         257         59.3         3         1         50         112.7         W, 28-10           9/21/14         at Carolina         30         22         196         73.3         2         0         30         112.6         W, 37-19           9/12/16         at Washington         37         27         300         73.0         3         1         42         112.4         W, 38-16           12/21/14         KANSAS CITY         25         18         220         72.0         1         0         44         112.1         W, 20-12           12/21/14         KANSAS CITY         25         18         220         72.0         1         0         44 <td></td>											
10/13/13         at N.Y. Jets         30         23         264         76.7         1         0         55t         113.8         W, 19-6           10/18/09         CLEVELAND         35         23         417         65.7         2         1         52t         113.6         W, 28-14           10/17/10         CLEVELAND         27         16         257         59.3         3         1         50         112.7         W, 28-10           9/21/14         at Carolina         30         22         196         73.3         2         0         30         112.6         W, 37-19           9/12/16         at Washington         37         27         300         73.0         3         1         42         112.4         W, 38-16           12/21/14         KANSAS CITY         25         18         220         72.0         1         0         44         112.1         W, 20-12           12/23/10         CAROLINA         32         22         320         68.8         1         0         48         110.2         W, 10-6           10/28/07         at Cincinnati         26         19         230         73.1         2         1         42<											
10/18/09         CLEVELAND         35         23         417         65.7         2         1         52t         113.6         W, 28-14           10/17/10         CLEVELAND         27         16         257         59.3         3         1         50         112.7         W, 28-10           9/21/14         at Carolina         30         22         196         73.3         2         0         30         112.6         W, 37-19           9/12/16         at Washington         37         27         300         73.0         3         1         42         112.4         W, 38-16           12/21/14         KANSAS CITY         25         18         220         72.0         1         0         44         112.1         W, 20-12           12/23/10         CAROLINA         32         22         320         68.8         1         0         43t         111.5         W, 27-3           9/14/08         at Cleveland         20         13         179         65.0         1         0         48         110.2         W, 10-6           10/28/07         at Cincinnati         26         19         230         73.1         2         1         47 </td <td></td> <td>W. 19-6</td>											W. 19-6
10/17/10         CLEVELAND         27         16         257         59.3         3         1         50         112.7         W, 28-10           9/21/14         at Carolina         30         22         196         73.3         2         0         30         112.6         W, 37-19           9/12/16         at Washington         37         27         300         73.0         3         1         42         112.4         W, 38-16           12/21/14         KANSAS CITY         25         18         220         72.0         1         0         44         112.1         W, 20-12           12/23/10         CAROLINA         32         22         320         68.8         1         0         43t         111.5         W, 27-3           9/14/08         at Cleveland         20         13         179         65.0         1         0         48         110.2         W, 10-6           10/28/07         at Cincinnati         26         19         230         73.1         2         1         42         109.5         W, 24-13           11/7/04         PHILADELPHIA         18         11         183         61.1         2         1         47<											
9/21/14 at Carolina 30 22 196 73.3 2 0 30 112.6 W, 37-19 9/12/16 at Washington 37 27 300 73.0 3 1 42 112.4 W, 38-16 12/21/14 KANSAS CITY 25 18 220 72.0 1 0 44 112.1 W, 20-12 12/23/10 CAROLINA 32 22 320 68.8 1 0 43t 111.5 W, 27-3 9/14/08 at Cleveland 20 13 179 65.0 1 0 48 110.2 W, 10-6 10/28/07 at Cincinnati 26 19 230 73.1 2 1 42 109.5 W, 24-13 11/7/04 PHILADELPHIA 18 11 183 61.1 2 1 47 109.3 W, 27-3 12/14/14 at Atlanta 35 27 360 77.1 0 0 44 109.2 W, 27-20 12/11/05 CHICAGO 20 13 173 65.0 1 0 45 109.0 W, 21-9 11/22/09 at Kansas City 42 32 398 76.2 3 2 41 109.0 W, 21-9 11/22/09 at Cincinnati 28 17 216 60.7 2 0 50t 108.6 W, 38-10 10/21/07 at Denver 35 24 290 68.6 4 2 40 108.0 L, 31-28 10/10/04 CLEVELAND 21 16 231 76.2 1 1 48 107.4 W, 34-23 10/20/13 BALTIMORE 23 17 160 73.9 1 0 19 107.2 W, 19-16 9/23/07 SAN FRANCISCO 20 13 160 65.0 1 0 29 106.2 W, 37-16											
9/12/16 at Washington 37 27 300 73.0 3 1 42 112.4 W, 38-16 12/21/14 KANSAS CITY 25 18 220 72.0 1 0 44 112.1 W, 20-12 12/23/10 CAROLINA 32 22 320 68.8 1 0 43t 111.5 W, 27-3 9/14/08 at Cleveland 20 13 179 65.0 1 0 48 110.2 W, 10-6 10/28/07 at Cincinnati 26 19 230 73.1 2 1 42 109.5 W, 24-13 11/7/04 PHILADELPHIA 18 11 183 61.1 2 1 47 109.3 W, 27-3 12/14/14 at Atlanta 35 27 360 77.1 0 0 44 109.2 W, 27-20 12/11/05 CHICAGO 20 13 173 65.0 1 0 45 109.0 W, 21-9 11/22/09 at Kansas City 42 32 398 76.2 3 2 41 109.0 L, 27-24 10/19/08 at Cincinnati 28 17 216 60.7 2 0 50t 108.6 W, 38-10 10/21/07 at Denver 35 24 290 68.6 4 2 40 108.0 L, 31-28 10/10/04 CLEVELAND 21 16 231 76.2 1 1 48 107.4 W, 34-23 10/20/13 BALTIMORE 23 17 160 73.9 1 0 19 107.2 W, 19-16 9/23/07 SAN FRANCISCO 20 13 160 65.0 1 0 29 106.2 W, 37-16											
12/21/14         KANSAS ČITY         25         18         220         72.0         1         0         44         112.1         W, 20-12           12/23/10         CAROLINA         32         22         320         68.8         1         0         43t         111.5         W, 27-3           9/14/08         at Cleveland         20         13         179         65.0         1         0         48         110.2         W, 10-6           10/28/07         at Cincinnati         26         19         230         73.1         2         1         42         109.5         W, 24-13           11/7/04         PHILADELPHIA         18         11         183         61.1         2         1         47         109.3         W, 27-3           12/14/14         at Atlanta         35         27         360         77.1         0         0         44         109.2         W, 27-20           12/11/05         CHICAGO         20         13         173         65.0         1         0         45         109.0         W, 27-9           11/22/09         at Kansas City         42         32         398         76.2         3         2         41 <td></td>											
12/23/10         CAROLINA         32         22         320         68.8         1         0         43t         111.5         W, 27-3           9/14/08         at Cleveland         20         13         179         65.0         1         0         48         110.2         W, 10-6           10/28/07         at Cincinnati         26         19         230         73.1         2         1         42         109.5         W, 24-13           11/7/04         PHILADELPHIA         18         11         183         61.1         2         1         47         109.3         W, 27-3           12/14/14         at Atlanta         35         27         360         77.1         0         0         44         109.2         W, 27-20           12/11/05         CHICAGO         20         13         173         65.0         1         0         45         109.0         W, 27-9           11/22/09         at Kansas City         42         32         398         76.2         3         2         41         109.0         L, 27-24           10/19/08         at Cincinnati         28         17         216         60.7         2         0         50t								0			
9/14/08 at Cleveland 20 13 179 65.0 1 0 48 110.2 W, 10-6 10/28/07 at Cincinnati 26 19 230 73.1 2 1 42 109.5 W, 24-13 11/7/04 PHILADELPHIA 18 11 183 61.1 2 1 47 109.3 W, 27-3 12/14/14 at Atlanta 35 27 360 77.1 0 0 44 109.2 W, 27-20 12/11/05 CHICAGO 20 13 173 65.0 1 0 45 109.0 W, 21-9 11/22/09 at Kansas City 42 32 398 76.2 3 2 41 109.0 L, 27-24 10/19/08 at Cincinnati 28 17 216 60.7 2 0 50t 108.6 W, 38-10 10/21/07 at Denver 35 24 290 68.6 4 2 40 108.0 L, 31-28 10/10/04 CLEVELAND 21 16 231 76.2 1 1 48 107.4 W, 34-23 10/20/13 BALTIMORE 23 17 160 73.9 1 0 19 107.2 W, 19-16 9/23/07 SAN FRANCISCO 20 13 160 65.0 1 0 29 106.2 W, 37-16							1				
11/7/04         PHILADELPHIA         18         11         183         61.1         2         1         47         109.3         W, 27-3           12/14/14         at Atlanta         35         27         360         77.1         0         0         44         109.2         W, 27-20           12/11/05         CHICAGO         20         13         173         65.0         1         0         45         109.0         W, 21-9           11/22/09         at Kansas City         42         32         398         76.2         3         2         41         109.0         L, 27-24           10/19/08         at Cincinnati         28         17         216         60.7         2         0         50t         108.6         W, 38-10           10/21/07         at Denver         35         24         290         68.6         4         2         40         108.0         L, 31-28           10/10/04         CLEVELAND         21         16         231         76.2         1         1         48         107.4         W, 34-23           10/20/13         BALTIMORE         23         17         160         73.9         1         0         19 <td>9/14/08</td> <td>at Cleveland</td> <td></td> <td>13</td> <td>179</td> <td>65.0</td> <td>1</td> <td>0</td> <td>48</td> <td></td> <td></td>	9/14/08	at Cleveland		13	179	65.0	1	0	48		
12/14/14       at Atlanta       35       27       360       77.1       0       0       44       109.2       W, 27-20         12/11/05       CHICAGO       20       13       173       65.0       1       0       45       109.0       W, 21-9         11/22/09       at Kansas City       42       32       398       76.2       3       2       41       109.0       L, 27-24         10/19/08       at Cincinnati       28       17       216       60.7       2       0       50t       108.6       W, 38-10         10/21/07       at Denver       35       24       290       68.6       4       2       40       108.0       L, 31-28         10/10/04       CLEVELAND       21       16       231       76.2       1       1       48       107.4       W, 34-23         10/20/13       BALTIMORE       23       17       160       73.9       1       0       19       107.2       W, 19-16         9/23/07       SAN FRANCISCO       20       13       160       65.0       1       0       29       106.2       W, 37-16	10/28/07	at Cincinnati	26	19	230	73.1	2	1	42	109.5	W, 24-13
12/14/14       at Atlanta       35       27       360       77.1       0       0       44       109.2       W, 27-20         12/11/05       CHICAGO       20       13       173       65.0       1       0       45       109.0       W, 21-9         11/22/09       at Kansas City       42       32       398       76.2       3       2       41       109.0       L, 27-24         10/19/08       at Cincinnati       28       17       216       60.7       2       0       50t       108.6       W, 38-10         10/21/07       at Denver       35       24       290       68.6       4       2       40       108.0       L, 31-28         10/10/04       CLEVELAND       21       16       231       76.2       1       1       48       107.4       W, 34-23         10/20/13       BALTIMORE       23       17       160       73.9       1       0       19       107.2       W, 19-16         9/23/07       SAN FRANCISCO       20       13       160       65.0       1       0       29       106.2       W, 37-16	11/7/04		18	11				1	47	109.3	
11/22/09     at Kansas City     42     32     398     76.2     3     2     41     109.0     L, 27-24       10/19/08     at Cincinnati     28     17     216     60.7     2     0     50t     108.6     W, 38-10       10/21/07     at Denver     35     24     290     68.6     4     2     40     108.0     L, 31-28       10/10/04     CLEVELAND     21     16     231     76.2     1     1     48     107.4     W, 34-23       10/20/13     BALTIMORE     23     17     160     73.9     1     0     19     107.2     W, 19-16       9/23/07     SAN FRANCISCO     20     13     160     65.0     1     0     29     106.2     W, 37-16		at Atlanta	35	27	360	77.1		0	44	109.2	W, 27-20
10/19/08     at Cincinnati     28     17     216     60.7     2     0     50t     108.6     W, 38-10       10/21/07     at Denver     35     24     290     68.6     4     2     40     108.0     L, 31-28       10/10/04     CLEVELAND     21     16     231     76.2     1     1     48     107.4     W, 34-23       10/20/13     BALTIMORE     23     17     160     73.9     1     0     19     107.2     W, 19-16       9/23/07     SAN FRANCISCO     20     13     160     65.0     1     0     29     106.2     W, 37-16											
10/21/07       at Denver       35       24       290       68.6       4       2       40       108.0       L, 31-28         10/10/04       CLEVELAND       21       16       231       76.2       1       1       48       107.4       W, 34-23         10/20/13       BALTIMORE       23       17       160       73.9       1       0       19       107.2       W, 19-16         9/23/07       SAN FRANCISCO       20       13       160       65.0       1       0       29       106.2       W, 37-16											
10/10/04     CLEVELAND     21     16     231     76.2     1     1     48     107.4     W, 34-23       10/20/13     BALTIMORE     23     17     160     73.9     1     0     19     107.2     W, 19-16       9/23/07     SAN FRANCISCO     20     13     160     65.0     1     0     29     106.2     W, 37-16											
10/20/13     BALTIMORE     23     17     160     73.9     1     0     19     107.2     W, 19-16       9/23/07     SAN FRANCISCO     20     13     160     65.0     1     0     29     106.2     W, 37-16											
9/23/07 SAN FRANCISCO 20 13 160 65.0 1 0 29 106.2 W, 37-16											
12///06 CLEVELAND 21 11 225 52.0 1 0 49t 106.2 W, 27-7											
	12///06	CLEVELAND	21	11	225	52.0	1	U	49t	106.2	vv, 2/-/

# ROETHLISBERGER'S 100+ PASSER RATING GAMES (85) (CON'TD) REGULAR SEASON – 81 (72-9 as a starter)

_	AR SEASON - 81 (72			Vda	Det	TD	la4	1.0	Datina	Daguill
Date	Opponent	Att	Comp	Yds	Pct	TD	Int	LG	Rating	Result
10/2/05	at San Diego	26	17	225	65.4	1	0	33	105.4	W, 24-22
11/21/04		21	15	138	71.4	1	0	26	104.9	W, 19-14
9/17/17	MINNESOTA	35	23	243	65.7	2	0	51	104.8	W, 26-9
10/5/14	at Jacksonville	36	26	273	72.2	1	0	30	103.1	W, 17-9
12/25/16	BALTIMORE	33	24	279	72.7	3	2	39	103.0	W, 31-27
1/3/16	at Cleveland	36	24	349	66.7	3	2	66	102.7	W, 28-12
11/24/13	at Cleveland	34	22	217	64.7	2	0	41t	102.2	W, 27-11
12/17/06	at Carolina	17	10	125	58.8	1	0	21	101.3	W, 37-3
10/3/04	CINCINNATI	25	17	174	68.0	1	0	30	101.1	W, 28-17
9/7/14	CLEVELAND	34	23	365	67.6	1	1	41	100.7	W, 30-27
10/5/08	at Jacksonville	41	26	309	63.4	3	1	48t	100.6	W, 26-21
11/16/17	TENNESSEE	45	30	299	66.7	4	0	41t	115.0	W, 40-17
11/26/17	GREEN BAY	45	33	351	73.3	4	2	39	106.8	W, 31-28
12/17/17	NEW ENGLAND	30	22	281	73.3	2	1	69	110.6	L, 27-24
12/25/17	at Houston	29	20	226	69.0	2	0	49	115.0	W, 34-6
*Did not	start vs. Cleveland									, -
POSTSE	ASON - 5 (4-1)									
1/8/06	at Cincinnati	19	14	208	73.7	3	0	54	148.7	W, 31-17
1/22/06	at Denver	29	21	275	72.4	2	0	30	124.9	W, 34-17
1/8/17	MIAMI	18	13	197	72.2	2	2	62t	105.3	W, 30-12
1/15/11	BALTIMORE	32	19	226	59.4	2	0	58	101.8	W, 31-24
1/14/18	JACKSONVILLE	58	37	469	63.8	5	1	43t	110.5	L, 45-42
			•			•	•			,

#### ROETHLISBERGER IN CLOSE GAMES (INCLUDING POSTSEASON)

Date	Opponent	Score	Result	Margin
10/17/04	at Dallas	24-20	W	+4
11/21/04	at Cincinnati	19-14	W	+5
12/5/04	at Jacksonville	17-16	W	+1
12/18/05	at N.Y. Giants	33-30	W	+3
1/15/05	N.Y. JETS * #	20-17	W	+3
9/25/05	NEW ENGLAND	23-20	L	-3
10/10/05	at San Diego	24-22	W	+2
10/31/05	BALTIMORE	20-19	W	+1
1/15/06	at Indianapolis #	21-18	W	+3
10/22/06	at Atlanta	41-38 (OT)	L	-3
11/19/06	at Cleveland	24-20	W	+4
12/31/06	at Cincinnati	23-17 (OT)	W	+6
10/21/07	at Denver	31-28	L	-3
11/11/07	CLEVELAND	31-28	W	+3
11/18/07	at N.Y. Jets	19-16 (OT)	L	-3
11/26/07	MIAMI	3-0	W	+3
1/5/08	JACKSONVILLE#	31-29	L	-2
9/14/08	at Cleveland	10-6	W	+4
9/29/08	BALTIMORE *	23-20 (OT)	W	+3
10/5/08	at Jacksonville	26-21	W	+5
11/9/08	INDIANAPOLIS	24-20	L	-4
11/16/08	SAN DIEGO	11-10	W	+1
12/14/08	at Baltimore	13-9	W	+4
2/1/08	vs. Arizona #	27-23	W	+4
9/10/09	TENNESSEE	13-10 (OT)	W	+3
9/20/09	at Chicago	17-14	L	-3 -3
9/27/09	at Cincinnati	23-20	L	-3
11/22/09	at Kansas City	27-24	L	-3
12/6/09	OAKLAND	27-24	L	-3
12/20/09	GREEN BAY	27-26	W	+1
12/27/09	BALTIMORE	23-20	W	+3
10/24/10	at Miami	23-22	W	+1
11/8/10	at Cincinnati	27-21	W	+6
11/28/10	at Buffalo *	19-16 (OT)	W	+3
12/5/10	at Baltimore	13-10	W	+3
12/19/10	N.Y. JETS	22-17	L	-5
1/23/11	N.Y. JETS#	24-19	W	+5
2/5/11	vs. Green Bay#	31-25	L	-6
9/25/11	at Indianapolis	23-20	W	+3
10/16/11	JACKSONVILLE	17-13	W	+4
11/6/11	BALTIMORE	23-20	L	-3

#### ROETHLISBERGER IN CLOSE GAMES (INCLUDING POSTSEASON) (CONT'D)

_		ROE I HLISBERGER IN CLUSE G		, ,
Date	Opponent	Score	Result	Margin
11/27/11	at Kansas City	13-9	W	+4
1/1/12	at Cleveland	13-9	W	+4
1/8/12	at Denver#	29-23 (OT)	L	-6
9/23/12	at Oakland	34-31	L	-3
10/7/12	PHILADELPHIA	16-14	W	+2
10/11/12	at Tennessee	26-23	L	-3
11/4/12	at N.Y. Giants	24-20	W	+4
11/12/12	KANSAS CITY*	16-13 (OT)	W	+3
12/16/12	at Dallas*	27-24 (OT)	L	-3
12/23/12	CINCINNATI	13-10	L	-3
10/20/13	BALTIMORE	19-16	W	+3
10/27/13	at Oakland	21-18	L	-3
11/28/13	at Baltimore	22-20	L	-2
12/8/13	MIAMI	34-28	L	-6
9/7/14	CLEVELAND	30-27	W	+3
9/28/14	TAMPA BAY	27-24	L	-3
11/17/14	at Tennessee	27-24	W	+3
11/30/14	NEW ORLEANS	35-32	L	-3
9/27/15	at St. Louis	12-6	W	+6
11/1/15	CINCINNATI	16-10	L	-6
11/8/15	OAKLAND	38-35	W	+3
12/27/15	at Baltimore	20-17	L	-3
1/9/16	at Cincinnati#	18-16	W	+2
11/13/16	DALLAS	35-30	L	-5
12/18/16	at Cincinnati	24-20	W	+4
12/25/16	BALTIMORE	31-27	W	+4
1/15/17	at Kansas City#	18-16	W	+2
9/10/17	at Cleveland	21-18	W	+3
9/24/17	at Chicago*	23-17 (OT)	L	-6
10/15/17	at Kansas City	19-13	W	+6
10/29/17	at Detroit	20-15	W	+5
11/12/17	at Indianapolis	20-17	W	+3
11/26/17	GREEN BAY	31-28	W	+3
12/417	at Cincinnati	23-20	W	+3
12/10/17	BALTIMORE	39-38	W	+1
12/17/17	<b>NEW ENGLAND</b>	27-24	L	-3
1/14/18	<b>JACKSONVILLE</b>	45-42	L	-3
*Overtime	#Postseason			
Overell De		By Six Bointo or Loop, 40, 20		

Overall Record in Games Decided By Six Points or Less: 49-29

#### ROETHLISBERGER'S MISCELLANEOUS CAREER STATISTICS

Roethlisberger's Career Touchdown Passes (By Target): (359 Total) REGULAR SEASON - 329

Antonio Brown (59); Heath Miller (41); Hines Ward (40); Mike Wallace (29); Santonio Holmes (18); Martavis Bryant (14); Jerricho Cotchery (12); Emmanuel Sanders (11); Nate Washington (11); Le'Veon Bell (7); Jesse James (7); Matt Spaeth (7); Markus Wheaton (7); Plaxico Burress (6); JuJu Smith-Schuster (6); Mewelde Moore (4); Willie Parker (4); Eli Rogers (4); Jerame Tuman (4); Najeh Davenport (3); Xavier Grimble (3); Antwaan Randle El (3); Sammie Coates (2); Darrius Heyward-Bey (2); Will Johnson (2); Rashard Mendenhall (2); Leonard Pope (2); Isaac Redman (2); Jay Riemersma (2); Ladarius Green (1); Cobi Hamilton (1); Verron Haynes (1); Justin Hunter (1); David Johnson (1); Dan Kreider (1); Vance McDonald (1); Lance Moore (1); Quincy Morgan (1); Derek Moye (1); Roosevelt Nix (1); Michael Palmer (1); Weslye Saunders (1); DeAngelo Williams (1); Cedrick Wilson (1).

#### POSTSEASON - 30

Hines Ward (6); Antonio Brown (4); Heath Miller (4); Martavis Bryant (3); Santonio Holmes (3); Cedrick Wilson (2); Le'Veon Bell (1); Plaxico Burress (1); Jerricho Cotchery (1); Cobi Hamilton (1); Willie Parker (1); Antwaan Randle El (1); JuJu Smith-Schuster (1); Mike Wallace (1).

#### Roethlisberger's Career Rushing Touchdowns: (19 Total)

Roethlisberg	ger's Career Rushing Touc FASON – 16	hdowns: (19 Total)						
Date	Opponent	Play	Result					
10/10/04	CLEVELAND	Roethlisberger 6-yd. run	W, 34-23					
10/10/05	at San Diego	Roethlisberger 7-yd. run	W, 24-22					
12/18/05	at Minnesota	Roethlisberger 3-yd. run	W, 18-3					
1/1/06	DETROIT	Roethlisberger 7-yd. run	W, 35-21					
12/7/06	CLEVELAND	Roethlisberger 2-yd. run	W, 27-7					
12/17/06	at Carolina	Roethlisberger 1-yd. run	W, 37-3					
11/11/07	CLEVELAND	Roethlisberger 30-yd. run	W, 31-28					
12/2/07	CINCINNATI	Roethlisberger 6-yd. run	W, 24-10					
11/3/08	at Washington	Roethlisberger 1-yd. run	W, 23-6					
11/20/08	CINCINNATI	Roethlisberger 8-yd. run	W, 27-10					
9/20/09	at Chicago	Roethlisberger 2-yd. run	L, 17-14					
9/27/09	at Cincinnati	Roethlisberger 1-yd. run	L, 23-20					
11/21/10	OAKLAND	Roethlisberger 16-yd. run	W, 35-3					
12/23/10	CAROLINA	Roethlisberger 1-yd. run	W, 27-3					
12/22/13	at Green Bay	Roethlisberger 13-yd. run	W, 38-31					
11/6/16	at Baltimore	Roethlisberger 4-yd. run	L, 21-14					
POSTSEASO	ON – 3							
Date	Opponent	Play	Result					
1/2/06	at Denver	Roethlisberger 4-yd. run	W, 34-17					
2/5/06	vs. Seattle	Roethlisberger 1-yd. run	W, 21-10					
1/23/11	N.Y. JETS	Roethlisberger 2-yd. run	W, 24-19					
RB LE	RB LE'VEON BELL							
400 VADD 0.4450 (DU014100) D								

100-YARD GAM	ES (RUSHING) – Regular Seas	on (18)				
Date	Opponent	Att	Yds	Avg	TDs	Result
12/22/13	at Green Bay	26	124	4.8	1	W
9/7/14	CLEVELAND	21	109	5.2	1	W
9/21/14	at Carolina	21	147	7.0	0	W
11/17/14	at Tennessee	33	204	6.2	1	W
12/7/14	at Cincinnati	26	185	7.1	2	W
10/1/15	BALTIMORE	22	129	5.9	1	L
10/12/15	at San Diego	21	111	5.3	1	W
10/25/15	at Kansas City	17	121	7.1	0	L
10/2/16	KANSAS CITY	18	144	8.0	0	W
11/20/16	at Cleveland	28	146	5.2	1	W
11/24/16	at Indianapolis	23	120	5.2	1	W
12/4/16	N.Y. GIANTS	29	118	4.1	0	W
12/11/16	at Buffalo	38	236	6.2	3	W
12/25/16	BALTIMORE	20	122	6.1	1	W
10/1/17	at Baltimore	35	144	4.1	2	W
10/15/17	at Kansas City	32	179	5.6	1	W
10/22/17	CINCINNATI	35	134	3.8	0	W
12/17/17	NEW ENGLAND	24	117	4.9	18	L
100-YARD GAM	ES (RUSHING) – Postseason (	2)				
Date	Opponent	Att	Yds	Avg	TDs	Result
1/8/17	MIAMI	29	167	5.8	2	W
1/15/17	at Kansas City	30	170	5.7	0	W
MULTI-TOUCHD	OOWN GAMES – Regular Seas	on (8)				
Date	Opponent	Att	Yds	Avg	TDs	Result
9/29/13	at Minnesota (London)	16	57	3.6	2	L
12/7/14	at Cincinnati	26	185	7.1	3 (one receiving)	W
12/14/14	at Atlanta	20	47	2.4	2	W
11/13/16	DALLAS	17	57	3.4	2 (one receiving)	L
12/11/16	at Buffalo	38	236	6.2	3	W
12/25/16	BALTIMORE	20	122	6.1	2 (one receiving)	W
10/1/17	at Baltimore	35	144	4.1	2	W
12/10/17	BALTIMORE	13	48	3.7	3 (one receiving)	W

MULTI-TOUC	CHDOWN GAMES – Postsea	ason (2)						
Date	Opponent	Att		Yds	Avg	TDs		Result
1/8/17	MIAMI	29		167	5.8	2		W
1/14/18	JACKSONVILLE	16		67	4.2	2 (1 Rushing / 1	Receiving)	L
	AMES (RECEVING) – Regui	, ,	_				<b>D</b> 14	
<b>Date</b>	Opponent	Yds	Rec	Avg	Lg 40	TD	Result	
11/30/14	NEW ORLEANS	159	8	19.9	48	0	L	
12/4/17	at Cincinnati	106	5	21.2	35t	1	W	
SEVEN OR M	IORE RECEPTIONS - Regu	ılar Season (14	1)					
Date	Opponent	Rec	Yds	Avg	Lg	TD	Result	
11/28/13	at Baltimore	7	63	9.0	29	0	L	
10/20/14	HOUSTON	8	88	11.0	43	1	W	
11/9/14	at N.Y. Jets	8	33	4.1	10	0	L	
11/30/14	NEW ORLEANS	8	159	19.9	48	0	L	
9/27/15	at St. Louis	7	70	10.0	20	0	W	
10/1/15	BALTIMORE	7	21	3.0	9	0	L	
10/9/16	N.Y. JETS	9	88	9.8	16	0	W	
10/23/16	NEW ENGLAND	10	68	6.8	22	0	L	
11/13/16	DALLAS	9	77	8.6	23	1	L	
11/20/16	at Cleveland	8	55	6.9	19	0	W	
10/8/17	JACKSONVILLE	10	46	4.6	9	0	L	
11/16/17	TENNESSEE	9	57	6.3	14	0	W	
11/26/17	GREEN BAY	12	88	7.3	15	0	W	
12/10/17	BALTIMORE	9	77	8.6	20t	1	W	
SEVEN OR N	IORE RECEPTIONS – Post	season (1)						
Date	Opponent	Rec	Yds	Avg	Lg	TD	Result	
1/14/18	JACKSONVILLE	9	88	9.8	22	1	L	
.,, .	0.10.100.11.222	•		0.0		·	_	
40+ YARD RI	ECEPTIONS – Regular Seas	son (5)						
Date	Opponent	Lg		Result				
11/30/14	<b>NEW ORLEANS</b>	48		L				
12/14/14	at Atlanta	44		W				
10/20/14	HOUSTON	43		W				
11/17/13	DETROIT	43		W				
10/22/17	CINCINNATI	42		W				
RR ST	EVAN RIDLE	Y						
1/D 01	LAMIA INIDEL	<u>.                                    </u>						
100-YARD G	AMES (RUSHING) – Regula	r Season (7)						
Date	Opponent	Att		Yds	Avg	TDs		Result
9/9/12	at Tennessee	21		125	6.0	1		W
9/30/12	at Buffalo	22		106	4.8	2		W
10/7/12	DENVER	28		151	5.4	1		W
10/28/12	at St. Louis	15		127	8.5	1		W
11/3/13	PITTSBURGH	26		115	4.4	2		W
9/14/14	at Minnesota	25		101	4.0	1		W
10/5/14	CINCINNATI	27		113	4.2	1		W
MIII TI-TOUC	CHDOWN GAMES – Regular	r Season (9)						
Date	Opponent	Att		Yds	Avg	TDs		Result
9/30/12	at Buffalo	22		106	4.8	2		W
12/30/12	MIAMI	20		74	3.7	2		W
10/13/13	NEW ORLEANS	20		96	4.8	2		W
11/3/13	PITTSBURGH	26		115	4.4	2		W
, 5, 10		20				_		••
MULTI-TOUC	CHDOWN GAMES - Postsea	ason (1)						
Date	Opponent	Att		Yds	Avg	TDs		Result
1/11/14	INDIANAPOLIS	14		52	3.7	2		W

## **WR ANTONIO BROWN**

10/26/14

**INDIANAPOLIS** 

100-YARD (	SAMES – Regular Season	(37)					
Date	Opponent	Yds	Rec	Avg	Lg	TD	Result
10/23/11	at Arizona	102	7	14.6	20	0	W
11/6/11	BALTIMORE	109	5	21.8	32	0	L
12/8/11	CLEVELAND	151	5	30.2	79t	1	W
9/22/13	CHICAGO	196	9	21.8	45	2	L
11/10/13	BUFFALO	104	6	17.3	40	0	W
11/17/13	DETROIT	147	7	21.0	47t	2	W
12/8/13	MIAMI	137	5	27.4	56	1	L
12/22/13	at Green Bay	105	6	17.5	36	0	W
9/7/14	CLEVELANĎ	116	5	23.2	41	1	W
9/28/14	TAMPA BAY	131	7	18.7	27t	2	L
10/12/14	at Cleveland	118	7	16.9	23	0	L
10/26/14	INDIANAPOLIS	133	10	13.3	47t	2	W
11/2/14	BALTIMORE	144	11	13.1	54t	1	W
12/7/14	at Cincinnati	117	9	13.0	32	0	W
12/14/14	at Atlanta	123	10	12.3	28	0	W
12/28/14	CINCINNATI	128	7	18.3	63t	1	W
9/10/15	at New England	133	9	14.8	43	1	L
9/20/15	SAN FRANCISCO	195	9	21.7	59	1	W
9/27/15	at St. Louis	108	11	9.8	19	Ô	W
10/25/15	at Kansas City	124	6	20.7	41	Ö	Ë
11/8/15	OAKLAND	284	17	16.7	59	Ö	W
11/15/15	CLEVELAND	139	10	13.9	56t	2	W
12/6/15	INDIANAPOLIS	118	8	14.8	48	2	W
12/20/15	DENVER	189	16	11.8	23t	2	W
1/3/16	at Cleveland	187	13	14.4	27	1	W
9/12/16	at Washington	126	8	15.8	29t	2	W
9/25/16	at Philadelphia	140	12	11.7	20	0	Ë
10/23/16	NEW ENGLAND	106	7	15.1	51	Ö	Ĺ
11/13/16	DALLAS	154	14	11.0	44	1	Ĺ
9/10/17	at Cleveland	182	11	16.5	50	Ô	W
9/24/17	at Chicago	110	10	11.0	23	1	Ë
10/8/17	JACKSONVILLE	157	10	15.7	49	Ô	Ĺ
10/15/17	at Kansas City	155	8	19.4	51t	1	W
11/16/17	TENNESSEE	144	13	14.4	41t	3	W
11/26/17	GREEN BAY	169	10	16.9	39	2	W
12/4/17	at Cincinnati	101	8	12.6	24	1	W
12/10/17	BALTIMORE	213	11	19.4	57	0	W
400 VADD 6	NAMEO D4 (5)						
	GAMES – Postseason (5)	Vda	Daa	A	1	TD	Deculé
Date	Opponent	Yds	Rec	Avg	Lg	TD	Result
1/3/15	BALTIMORE	117	9	13.0	44	0	L
1/9/16	at Cincinnati	119	7	17.0	60	0	W
1/8/17	MIAMI	124	5	24.8	62t	2	W
1/15/17	at Kansas City	108	6	18.0	52	0	W
1/14/18	JACKSONVILLE	132	7	18.9	43t	2	L
40+ YARD F	RECEPTIONS – Regular Se	eason (32)					
Date	Opponent	Ĺg	Result				
12/8/11	CLEVELAND	79t	W				
12/28/14	CINCINNATI	63t	W				
12/23/12	CINCINNATI	60	Ĺ				
11/8/15	OAKLAND	59	W				
9/20/15	SAN FRANCISCO	59	W				
12/10/17	BALTIMORE	57	W				
11/8/15	OAKLAND	57	W				
11/15/15	CLEVELAND	56t	W				
9/20/15	SAN FRANCISCO	56	W				
12/8/13	MIAMI	56	Ë				
11/2/14	BALTIMORE	54t	W				
10/15/17	at Kansas City	51t	W				
10/23/16	NEW ENGLAND	51	Ľ				
9/10/17	at Cleveland	50	W				
10/8/17	JACKSONVILLE	49	Ľ				
12/6/15	INDIANAPOLIS	48	W				
10/26/14		47t	۱۸/				

W

47t

	OWN 40+ YARD RECEPTI	ONS (CONT'D)	– Regular Seas	son (32)			
Date	Opponent	Lg	Result	(,			
11/17/13	DETROIT	-9 47t	W				
9/22/13	CHICAGO	45	Ľ				
			W				
12/4/11	CINCINNATI	45					
11/13/16	DALLAS	44	L				
12/10/17	BALTIMORE	43	W				
12/8/13	MIAMI	43t	L				
11/8/15	OAKLAND	41	W				
10/25/15	at Kansas City	41	L				
9/7/14	CLEVELAND	41	W				
11/16/17	TENNESSEE	41t	W				
	at Cleveland		W				
11/24/13		41t					
10/29/17	at Detroit	40	W				
12/11/16	at Buffalo	40	W				
11/11/13	BUFFALO	40	W				
1/1/12	at Cleveland	40	W				
40 - V4 DD DE		( <del>-</del> )					
40+ YARD RE Date	ECEPTIONS – Postseason	` '	Result				
	Opponent MIAMI	Lg	W				
1/8/17		62t					
1/9/16	at Cincinnati	60	W				
1/15/11	BALTIMORE	58	W				
1/15/17	at Kansas City	52	W				
1/8/17	MIAMI	50t	W				
1/3/15	BALTIMORE	44	L				
1/14/18	JACKSONVILLE	43t	Ĺ				
.,, .0	0/10/10/01/11/22	101	_				
	RECEPTIONS – Regular S			_	_		
Date	Opponent	Rec	Yds	Avg	Lg	TD	Result
9/29/13	at Minnesota (London)	12	88	7.3	15	0	L
9/21/14	at Carolina	10	90	9.0	30	2	W
10/26/14	INDIANAPOLIS	10	133	13.3	47t	2	W
11/2/14	BALTIMORE	11	144	13.1	54t	1	W
12/14/14	at Atlanta	10	123	12.3	28	0	W
9/27/15	at St. Louis	11	108	9.8	19	Ö	W
11/8/15	OAKLAND	17	284	16.7	59	0	W
						2	
11/15/15	CLEVELAND	10	139	13.9	56t	,	W
	DEN (ED	40					
12/20/15	DENVER	16	189	11.8	23t	2	W
1/3/16	at Cleveland	13	189 187	11.8 14.4	23t 27	2 1	W W
			189	11.8 14.4 11.7	23t	2	
1/3/16	at Cleveland	13	189 187	11.8 14.4	23t 27	2 1	W
1/3/16 9/25/16 11/13/16	at Cleveland at Philadelphia DALLAS	13 12 14	189 187 140 154	11.8 14.4 11.7 11.0	23t 27 20 44	2 1 0 1	W L L
1/3/16 9/25/16 11/13/16 12/25/16	at Cleveland at Philadelphia DALLAS BALTIMORE	13 12 14 10	189 187 140 154 96	11.8 14.4 11.7 11.0 9.6	23t 27 20 44 26	2 1 0 1 1	W L L W
1/3/16 9/25/16 11/13/16 12/25/16 9/10/17	at Cleveland at Philadelphia DALLAS BALTIMORE at Cleveland	13 12 14 10 11	189 187 140 154 96 182	11.8 14.4 11.7 11.0 9.6 16.5	23t 27 20 44 26 50	2 1 0 1 1	W L L W
1/3/16 9/25/16 11/13/16 12/25/16 9/10/17 9/24/17	at Cleveland at Philadelphia DALLAS BALTIMORE at Cleveland at Chicago	13 12 14 10 11	189 187 140 154 96 182 110	11.8 14.4 11.7 11.0 9.6 16.5 11.0	23t 27 20 44 26 50 23	2 1 0 1 1 0	W L L W W L
1/3/16 9/25/16 11/13/16 12/25/16 9/10/17 9/24/17 10/8/17	at Cleveland at Philadelphia DALLAS BALTIMORE at Cleveland at Chicago JACKSONVILLE	13 12 14 10 11 10	189 187 140 154 96 182 110 157	11.8 14.4 11.7 11.0 9.6 16.5 11.0 15.7	23t 27 20 44 26 50 23 49	2 1 0 1 1 0 1	W L L W W L
1/3/16 9/25/16 11/13/16 12/25/16 9/10/17 9/24/17 10/8/17 11/16/17	at Cleveland at Philadelphia DALLAS BALTIMORE at Cleveland at Chicago JACKSONVILLE TENNESSEE	13 12 14 10 11 10 10	189 187 140 154 96 182 110 157	11.8 14.4 11.7 11.0 9.6 16.5 11.0 15.7 14.4	23t 27 20 44 26 50 23 49 41t	2 1 0 1 1 0 1 0 3	W L W W L L
1/3/16 9/25/16 11/13/16 12/25/16 9/10/17 9/24/17 10/8/17 11/16/17 11/26/17	at Cleveland at Philadelphia DALLAS BALTIMORE at Cleveland at Chicago JACKSONVILLE TENNESSEE GREEN BAY	13 12 14 10 11 10 10 10	189 187 140 154 96 182 110 157 144	11.8 14.4 11.7 11.0 9.6 16.5 11.0 15.7 14.4 16.9	23t 27 20 44 26 50 23 49 41t 39	2 1 0 1 1 0 1 0 3 2	W L L W W L L W
1/3/16 9/25/16 11/13/16 12/25/16 9/10/17 9/24/17 10/8/17 11/16/17	at Cleveland at Philadelphia DALLAS BALTIMORE at Cleveland at Chicago JACKSONVILLE TENNESSEE	13 12 14 10 11 10 10	189 187 140 154 96 182 110 157	11.8 14.4 11.7 11.0 9.6 16.5 11.0 15.7 14.4	23t 27 20 44 26 50 23 49 41t	2 1 0 1 1 0 1 0 3	W L W W L L
1/3/16 9/25/16 11/13/16 12/25/16 9/10/17 9/24/17 10/8/17 11/16/17 11/26/17 12/10/17	at Cleveland at Philadelphia DALLAS BALTIMORE at Cleveland at Chicago JACKSONVILLE TENNESSEE GREEN BAY BALTIMORE	13 12 14 10 11 10 10 10 10	189 187 140 154 96 182 110 157 144	11.8 14.4 11.7 11.0 9.6 16.5 11.0 15.7 14.4 16.9	23t 27 20 44 26 50 23 49 41t 39	2 1 0 1 1 0 1 0 3 2	W L L W W L L W
1/3/16 9/25/16 11/13/16 12/25/16 9/10/17 9/24/17 10/8/17 11/16/17 11/26/17 12/10/17	at Cleveland at Philadelphia DALLAS BALTIMORE at Cleveland at Chicago JACKSONVILLE TENNESSEE GREEN BAY BALTIMORE	13 12 14 10 11 10 10 10 10	189 187 140 154 96 182 110 157 144 169 213	11.8 14.4 11.7 11.0 9.6 16.5 11.0 15.7 14.4 16.9 19.4	23t 27 20 44 26 50 23 49 41t 39 57	2 1 0 1 1 0 1 0 3 2	W L L W W L L W
1/3/16 9/25/16 11/13/16 12/25/16 9/10/17 9/24/17 10/8/17 11/16/17 11/26/17 12/10/17 MULTI-TOUC Date	at Cleveland at Philadelphia DALLAS BALTIMORE at Cleveland at Chicago JACKSONVILLE TENNESSEE GREEN BAY BALTIMORE  HDOWN GAMES – Regula Opponent	13 12 14 10 11 10 10 10 10 11 r Season (14) Rec	189 187 140 154 96 182 110 157 144 169 213	11.8 14.4 11.7 11.0 9.6 16.5 11.0 15.7 14.4 16.9 19.4	23t 27 20 44 26 50 23 49 41t 39 57	2 1 0 1 1 0 1 0 3 2 0	W L L W W L L W W Result
1/3/16 9/25/16 11/13/16 12/25/16 9/10/17 9/24/17 10/8/17 11/16/17 11/26/17 12/10/17 MULTI-TOUC Date 9/22/13	at Cleveland at Philadelphia DALLAS BALTIMORE at Cleveland at Chicago JACKSONVILLE TENNESSEE GREEN BAY BALTIMORE  HDOWN GAMES – Regula Opponent CHICAGO	13 12 14 10 11 10 10 10 10 11 r Season (14) Rec	189 187 140 154 96 182 110 157 144 169 213	11.8 14.4 11.7 11.0 9.6 16.5 11.0 15.7 14.4 16.9 19.4	23t 27 20 44 26 50 23 49 41t 39 57	2 1 0 1 1 0 1 0 3 2 0	W L L W W L W W Result
1/3/16 9/25/16 11/13/16 12/25/16 9/10/17 9/24/17 10/8/17 11/16/17 11/26/17 12/10/17 MULTI-TOUC Date 9/22/13 11/17/13	at Cleveland at Philadelphia DALLAS BALTIMORE at Cleveland at Chicago JACKSONVILLE TENNESSEE GREEN BAY BALTIMORE  HDOWN GAMES – Regula Opponent CHICAGO DETROIT	13 12 14 10 11 10 10 10 10 11 r Season (14) Rec 9 7	189 187 140 154 96 182 110 157 144 169 213	11.8 14.4 11.7 11.0 9.6 16.5 11.0 15.7 14.4 16.9 19.4 <b>Avg</b> 21.8 21.0	23t 27 20 44 26 50 23 49 41t 39 57	2 1 0 1 1 0 1 0 3 2 0	W L W W L L W W W W W
1/3/16 9/25/16 11/13/16 12/25/16 9/10/17 9/24/17 10/8/17 11/16/17 11/26/17 12/10/17 MULTI-TOUC Date 9/22/13 11/17/13 9/21/14	at Cleveland at Philadelphia DALLAS BALTIMORE at Cleveland at Chicago JACKSONVILLE TENNESSEE GREEN BAY BALTIMORE  HDOWN GAMES – Regula Opponent CHICAGO DETROIT at Carolina	13 12 14 10 11 10 10 10 10 11 r Season (14) Rec 9 7	189 187 140 154 96 182 110 157 144 169 213  Yds 196 147 90	11.8 14.4 11.7 11.0 9.6 16.5 11.0 15.7 14.4 16.9 19.4 <b>Avg</b> 21.8 21.0 9.0	23t 27 20 44 26 50 23 49 41t 39 57 <b>Lg</b> 45 47t 30	2 1 0 1 1 0 1 0 3 2 0	W L L W W L L W W W W
1/3/16 9/25/16 11/13/16 12/25/16 9/10/17 9/24/17 10/8/17 11/16/17 11/26/17 12/10/17 MULTI-TOUC Date 9/22/13 11/17/13 9/21/14 9/28/14	at Cleveland at Philadelphia DALLAS BALTIMORE at Cleveland at Chicago JACKSONVILLE TENNESSEE GREEN BAY BALTIMORE  HDOWN GAMES – Regula Opponent CHICAGO DETROIT at Carolina TAMPA BAY	13 12 14 10 11 10 10 10 10 11 r Season (14) Rec 9 7 10 7	189 187 140 154 96 182 110 157 144 169 213  Yds 196 147 90 131	11.8 14.4 11.7 11.0 9.6 16.5 11.0 15.7 14.4 16.9 19.4 <b>Avg</b> 21.8 21.0 9.0 18.7	23t 27 20 44 26 50 23 49 41t 39 57 <b>Lg</b> 45 47t 30 27t	2 1 0 1 1 0 1 0 3 2 0	W L W W L L W W W W W L L L L L W W L
1/3/16 9/25/16 11/13/16 12/25/16 9/10/17 9/24/17 10/8/17 11/16/17 11/26/17 12/10/17 MULTI-TOUC Date 9/22/13 11/17/13 9/21/14 9/28/14 10/26/14	at Cleveland at Philadelphia DALLAS BALTIMORE at Cleveland at Chicago JACKSONVILLE TENNESSEE GREEN BAY BALTIMORE  HDOWN GAMES – Regula Opponent CHICAGO DETROIT at Carolina TAMPA BAY INDIANAPOLIS	13 12 14 10 11 10 10 10 10 11  r Season (14)  Rec 9 7 10 7	189 187 140 154 96 182 110 157 144 169 213  Yds 196 147 90 131 133	11.8 14.4 11.7 11.0 9.6 16.5 11.0 15.7 14.4 16.9 19.4 <b>Avg</b> 21.8 21.0 9.0 18.7 13.3	23t 27 20 44 26 50 23 49 41t 39 57 <b>Lg</b> 45 47t 30 27t 47t	2 1 0 1 1 0 1 0 3 2 0	W L L W W W W W W W  Result L W W W
1/3/16 9/25/16 11/13/16 12/25/16 9/10/17 9/24/17 10/8/17 11/16/17 11/26/17 12/10/17 MULTI-TOUC Date 9/22/13 11/17/13 9/21/14 9/28/14 10/26/14 11/30/14	at Cleveland at Philadelphia DALLAS BALTIMORE at Cleveland at Chicago JACKSONVILLE TENNESSEE GREEN BAY BALTIMORE  HDOWN GAMES – Regula Opponent CHICAGO DETROIT at Carolina TAMPA BAY INDIANAPOLIS NEW ORLEANS	13 12 14 10 11 10 10 10 10 11  r Season (14) Rec 9 7 10 7 10 9	189 187 140 154 96 182 110 157 144 169 213  Yds 196 147 90 131 133 87	11.8 14.4 11.7 11.0 9.6 16.5 11.0 15.7 14.4 16.9 19.4  Avg 21.8 21.0 9.0 18.7 13.3 12.1	23t 27 20 44 26 50 23 49 41t 39 57 <b>Lg</b> 45 47t 30 27t 47t 21	2 1 0 1 1 0 1 0 3 2 0 <b>TD</b> 2 2 2 2 2 2 2	W L W W W W W W W W W W W L L W W W L L W W L L W L W L L W L W L L W L W L L W L
1/3/16 9/25/16 11/13/16 12/25/16 9/10/17 9/24/17 10/8/17 11/16/17 11/26/17 12/10/17 MULTI-TOUC Date 9/22/13 11/17/13 9/21/14 9/28/14 10/26/14 11/30/14 11/15/15	at Cleveland at Philadelphia DALLAS BALTIMORE at Cleveland at Chicago JACKSONVILLE TENNESSEE GREEN BAY BALTIMORE  HDOWN GAMES – Regula Opponent CHICAGO DETROIT at Carolina TAMPA BAY INDIANAPOLIS NEW ORLEANS CLEVELAND	13 12 14 10 11 10 10 10 10 11  r Season (14)  Rec 9 7 10 7 10 9 10	189 187 140 154 96 182 110 157 144 169 213  Yds 196 147 90 131 133 87 139	11.8 14.4 11.7 11.0 9.6 16.5 11.0 15.7 14.4 16.9 19.4  Avg 21.8 21.0 9.0 18.7 13.3 12.1 13.9	23t 27 20 44 26 50 23 49 41t 39 57 <b>Lg</b> 45 47t 30 27t 47t 21 56t	2 1 0 1 1 0 1 0 3 2 0 7 <b>TD</b> 2 2 2 2 2 2 2 2 2	W L W W W W W W W W W W W W W W W W W W
1/3/16 9/25/16 11/13/16 12/25/16 9/10/17 9/24/17 10/8/17 11/16/17 11/26/17 12/10/17 MULTI-TOUC Date 9/22/13 11/17/13 9/21/14 9/28/14 10/26/14 11/30/14	at Cleveland at Philadelphia DALLAS BALTIMORE at Cleveland at Chicago JACKSONVILLE TENNESSEE GREEN BAY BALTIMORE  HDOWN GAMES – Regula Opponent CHICAGO DETROIT at Carolina TAMPA BAY INDIANAPOLIS NEW ORLEANS CLEVELAND INDIANAPOLIS	13 12 14 10 11 10 10 10 10 11 <b>r Season (14) Rec</b> 9 7 10 7 10 9 10 8	189 187 140 154 96 182 110 157 144 169 213  Yds 196 147 90 131 133 87 139 118	11.8 14.4 11.7 11.0 9.6 16.5 11.0 15.7 14.4 16.9 19.4  Avg 21.8 21.0 9.0 18.7 13.3 12.1 13.9 14.8	23t 27 20 44 26 50 23 49 41t 39 57 <b>Lg</b> 45 47t 30 27t 47t 21 56t 48	2 1 0 1 1 0 1 0 3 2 0 0 <b>TD</b> 2 2 2 2 2 2 2 2 2 2	W L W W W L L W W W W W W C C C C C C C
1/3/16 9/25/16 11/13/16 12/25/16 9/10/17 9/24/17 10/8/17 11/16/17 11/26/17 12/10/17 MULTI-TOUC Date 9/22/13 11/17/13 9/21/14 9/28/14 10/26/14 11/30/14 11/15/15	at Cleveland at Philadelphia DALLAS BALTIMORE at Cleveland at Chicago JACKSONVILLE TENNESSEE GREEN BAY BALTIMORE  HDOWN GAMES – Regula Opponent CHICAGO DETROIT at Carolina TAMPA BAY INDIANAPOLIS NEW ORLEANS CLEVELAND	13 12 14 10 11 10 10 10 10 11  r Season (14)  Rec 9 7 10 7 10 9 10	189 187 140 154 96 182 110 157 144 169 213  Yds 196 147 90 131 133 87 139	11.8 14.4 11.7 11.0 9.6 16.5 11.0 15.7 14.4 16.9 19.4  Avg 21.8 21.0 9.0 18.7 13.3 12.1 13.9	23t 27 20 44 26 50 23 49 41t 39 57 <b>Lg</b> 45 47t 30 27t 47t 21 56t	2 1 0 1 1 0 1 0 3 2 0 7 <b>TD</b> 2 2 2 2 2 2 2 2 2	W L W W W W W W W W W W W W W W W W W W
1/3/16 9/25/16 11/13/16 12/25/16 9/10/17 9/24/17 10/8/17 11/16/17 11/26/17 12/10/17 MULTI-TOUC Date 9/22/13 11/17/13 9/21/14 9/28/14 10/26/14 11/30/14 11/15/15 12/6/15	at Cleveland at Philadelphia DALLAS BALTIMORE at Cleveland at Chicago JACKSONVILLE TENNESSEE GREEN BAY BALTIMORE  HDOWN GAMES – Regula Opponent CHICAGO DETROIT at Carolina TAMPA BAY INDIANAPOLIS NEW ORLEANS CLEVELAND INDIANAPOLIS DENVER	13 12 14 10 11 10 10 10 10 11 <b>r Season (14) Rec</b> 9 7 10 7 10 9 10 8	189 187 140 154 96 182 110 157 144 169 213   Yds 196 147 90 131 133 87 139 118 189	11.8 14.4 11.7 11.0 9.6 16.5 11.0 15.7 14.4 16.9 19.4  Avg 21.8 21.0 9.0 18.7 13.3 12.1 13.9 14.8 11.8	23t 27 20 44 26 50 23 49 41t 39 57 <b>Lg</b> 45 47t 30 27t 47t 21 56t 48 23t	2 1 0 1 1 0 1 0 3 2 0 7 <b>TD</b> 2 2 2 2 2 2 2 2 2 2 2 2	W L W W W W W W W W W W W W W W W W W W
1/3/16 9/25/16 11/13/16 12/25/16 9/10/17 9/24/17 10/8/17 11/16/17 11/26/17 12/10/17 MULTI-TOUC Date 9/22/13 11/17/13 9/21/14 9/28/14 10/26/14 11/30/14 11/15/15 12/6/15 12/20/15 9/12/16	at Cleveland at Philadelphia DALLAS BALTIMORE at Cleveland at Chicago JACKSONVILLE TENNESSEE GREEN BAY BALTIMORE  HDOWN GAMES - Regula Opponent CHICAGO DETROIT at Carolina TAMPA BAY INDIANAPOLIS NEW ORLEANS CLEVELAND INDIANAPOLIS DENVER at Washington	13 12 14 10 11 10 10 10 10 11  r Season (14)  Rec 9 7 10 7 10 9 10 8 16 8	189 187 140 154 96 182 110 157 144 169 213   Yds 196 147 90 131 133 87 139 118 189 126	11.8 14.4 11.7 11.0 9.6 16.5 11.0 15.7 14.4 16.9 19.4  Avg 21.8 21.0 9.0 18.7 13.3 12.1 13.9 14.8 11.8 15.8	23t 27 20 44 26 50 23 49 41t 39 57 <b>Lg</b> 45 47t 30 27t 47t 21 56t 48 23t 29t	2 1 0 1 1 0 1 0 3 2 0 7 <b>TD</b> 2 2 2 2 2 2 2 2 2 2 2 2 2 2	W L W W W W W W W W W W W W W W W W W W
1/3/16 9/25/16 11/13/16 12/25/16 9/10/17 9/24/17 10/8/17 11/16/17 11/26/17 12/10/17 MULTI-TOUC Date 9/22/13 11/17/13 9/21/14 9/28/14 10/26/14 11/30/14 11/15/15 12/6/15 12/20/15 9/12/16	at Cleveland at Philadelphia DALLAS BALTIMORE at Cleveland at Chicago JACKSONVILLE TENNESSEE GREEN BAY BALTIMORE  HDOWN GAMES - Regula Opponent CHICAGO DETROIT at Carolina TAMPA BAY INDIANAPOLIS NEW ORLEANS CLEVELAND INDIANAPOLIS DENVER at Washington KANSAS CITY	13 12 14 10 11 10 10 10 10 11  r Season (14) Rec 9 7 10 7 10 9 10 8 16 8 4	189 187 140 154 96 182 110 157 144 169 213   Yds 196 147 90 131 133 87 139 118 189 126 64	11.8 14.4 11.7 11.0 9.6 16.5 11.0 15.7 14.4 16.9 19.4  Avg 21.8 21.0 9.0 18.7 13.3 12.1 13.9 14.8 11.8 15.8 16.0	23t 27 20 44 26 50 23 49 41t 39 57 <b>Lg</b> 45 47t 30 27t 47t 21 56t 48 23t 29t 38t	2 1 0 1 1 0 1 0 3 2 0 7 <b>TD</b> 2 2 2 2 2 2 2 2 2 2 2 2 2 2 2 2 2	W L W W W W W L W W W W W W W W W W W W
1/3/16 9/25/16 11/13/16 12/25/16 9/10/17 9/24/17 10/8/17 11/16/17 11/26/17 12/10/17 MULTI-TOUC Date 9/22/13 11/17/13 9/21/14 9/28/14 10/26/14 11/30/14 11/15/15 12/6/15 12/20/15 9/12/16 10/2/16 11/24/16	at Cleveland at Philadelphia DALLAS BALTIMORE at Cleveland at Chicago JACKSONVILLE TENNESSEE GREEN BAY BALTIMORE  HDOWN GAMES - Regula Opponent CHICAGO DETROIT at Carolina TAMPA BAY INDIANAPOLIS NEW ORLEANS CLEVELAND INDIANAPOLIS DENVER at Washington KANSAS CITY at Indianapolis	13 12 14 10 11 10 10 10 10 11 <b>r Season (14) Rec</b> 9 7 10 7 10 9 10 8 16 8 4	189 187 140 154 96 182 110 157 144 169 213   Yds 196 147 90 131 133 87 139 118 189 126 64 91	11.8 14.4 11.7 11.0 9.6 16.5 11.0 15.7 14.4 16.9 19.4  Avg 21.8 21.0 9.0 18.7 13.3 12.1 13.9 14.8 11.8 15.8 16.0 18.2	23t 27 20 44 26 50 23 49 41t 39 57 <b>Lg</b> 45 47t 30 27t 47t 21 56t 48 23t 29t 38t 35	2 1 0 1 1 0 3 2 0 <b>TD</b> 2 2 2 2 2 2 2 2 2 2 2 2 2 2 2 2 2 2 3	W L W W W W W L W W W W W W W W W W W W
1/3/16 9/25/16 11/13/16 12/25/16 9/10/17 9/24/17 10/8/17 11/16/17 11/26/17 12/10/17 MULTI-TOUC Date 9/22/13 11/17/13 9/21/14 9/28/14 10/26/14 11/30/14 11/15/15 12/6/15 12/20/15 9/12/16	at Cleveland at Philadelphia DALLAS BALTIMORE at Cleveland at Chicago JACKSONVILLE TENNESSEE GREEN BAY BALTIMORE  HDOWN GAMES - Regula Opponent CHICAGO DETROIT at Carolina TAMPA BAY INDIANAPOLIS NEW ORLEANS CLEVELAND INDIANAPOLIS DENVER at Washington KANSAS CITY	13 12 14 10 11 10 10 10 10 11  r Season (14) Rec 9 7 10 7 10 9 10 8 16 8 4	189 187 140 154 96 182 110 157 144 169 213   Yds 196 147 90 131 133 87 139 118 189 126 64	11.8 14.4 11.7 11.0 9.6 16.5 11.0 15.7 14.4 16.9 19.4  Avg 21.8 21.0 9.0 18.7 13.3 12.1 13.9 14.8 11.8 15.8 16.0	23t 27 20 44 26 50 23 49 41t 39 57 <b>Lg</b> 45 47t 30 27t 47t 21 56t 48 23t 29t 38t	2 1 0 1 1 0 1 0 3 2 0 7 <b>TD</b> 2 2 2 2 2 2 2 2 2 2 2 2 2 2 2 2 2	W L W W W W W L W W W W W W W W W W W W

MOLITIC	DOCHDOWN GAMES - POSISE	asuii (Z)					
Date	Opponent	Rec	Yds	Avg	Lg	TD	Result
1/8/17	MIAMI	5	124	24.8	62t	2	W
1/14/18	JACKSONVILLE	7	132	18.9	43t	2	Ë
1/ 1-7/ 10	JACKOCIVILLE	,	102	10.5	701	2	L .
KICKOLL	DETUDNE OF 201 VADDE (4)	41					
	RETURNS OF 30+ YARDS (1					- "	
Date	Opponent		'ards	Yard Line R			nsuing Drive
9/19/10	at Tennessee		89t			Touchdown	
10/9/11	TENNESSEE		52	PIT	50	Touchdown	(10-50; 5:17)
9/11/11	at Baltimore		41	PIT	32	Touchdown	(10-68; 6:26)
12/19/11	at San Francisco		36	PIT		Interception	
10/31/11	NEW ENGLAND		34	PIT			(11-68; 5:52)
10/16/11	JACKSONVILLE		34	PIT		Punt	(11 00, 0.02)
	TENNESSEE		31				
10/9/11				PIT		Punt	
9/11/11	at Baltimore		31	PIT		Punt	
9/11/11	at Baltimore		31	PIT		Fumble	
12/24/11	ST. LOUIS		30	PIT			-yd. FG (9-42; 5:41)
10/23/11	at Arizona		30	PIT	25	Suisham 41	-yd. FG (8-52; 1:20)
PUNT RE	TURNS OF 20+ YARDS (23)						
Date	Opponent	Y	ards	Yard Line R	eturned to	Result of F	nsuing Drive
12/6/15	INDIANAPOLIS		71t			Return Touc	
					-	Return Touc	
12/28/14	CINCINNATI		71t		-		
12/15/13	CINCINNATI		67t			Return Touc	
12/4/11	CINCINNATI		60t			Return Touc	
11/10/13	BUFFALO		50	BUF			-yd. FG (4-6; 1:36)
10/27/13	at Oakland		44	PIT 2	25	Interception	
12/22/13	at Green Bay		41	GB 4	18	Punt	
9/18/11	SEATTLE		41	PIT 4	<b>1</b> 7	Touchdown	(6-53; 2:40)
9/16/13	at Cincinnati		40	CIN:			-yd. FG (4-8; 1:26)
9/25/11	at Indianapolis		37	IND :		Punt	, (,,
9/7/14	CLEVELAND		36	CLV		Touchdown	(2-50· 0·48)
10/9/16	N.Y. JETS		33	NYJ			yd. FG (4-2; 0:58)
			33				yu. FG (4-2, 0.30)
10/2/11	at Houston			HOU		Downs	
12/14/14	at Atlanta		31	PIT 4		Punt	
10/23/11	at Arizona		31	ARZ		Suisham 39	-yd. FG (7-19; 4:10)
10/1/15	BALTIMORE		29	PIT 4	<del>1</del> 1	Downs	
12/16/12	at Dallas		29	DAL	50	(Fumble o	n return)
9/25/11	at Indianapolis		25	PIT 3	35	Punt	
11/3/13	at New England		24	NE 4	-6	Touchdown	(5-46; 2:18)
11/10/13	BUFFALO		24	PIT 4		Touchdown	
11/13/16	DALLAS		22	PIT 3		Touchdown	,
9/19/10	at Tennessee		21	TEN		Punt	(0-40, 0.00)
3/13/10	at refinessee		21	ILIN	40	Full	
WR I	DARRIUS HEY	WARD-	<b>BEY</b>				
100-YARI	D GAMES – Regular Season (4		_				
Date	Opponent	Yds	Rec	Avg	Lg	TD	Result
10/31/10	SEATTLE	105	5	21.0	69t	1	W
10/2/11	NEW ENGLAND	115	4	28.8	58	0	L
12/18/11	DETROIT	155	8	19.4	43t	1	L
1/1/12	SAN DIEGO	130	9	14.4	39	1	Ĺ
	D RECEPTIONS – Regular Sea		3	17.7	55	'	L .
			Danult				
Date	Opponent	Lg	Result				
10/31/10	SEATTLE	69t	W				
1/3/16	at Cleveland	66	W				
10/21/12	JACKSONVILLE	59	W				
10/2/11	NEW ENGLAND	58	L				
12/6/12	DENVER	56t	L				
11/11/12	at Baltimore	55t	L				
12/24/11	at Kansas City	53	W				
1/1/17	CLEVELAND	46	W				
11/4/12	TAMPA BAY	46	v v I				
1117111		TU	L				

46

43

43t

41 44

58

L

L

L

W

W

L

MULTI-TOUCHDOWN GAMES - Postseason (2)

11/4/12

9/10/15

12/18/11

9/20/15

10/22/17

1/17/16

TAMPA BAY

CINCINNATI

at Denver

at New England DETROIT

SAN FRANCISCO

# **WR MARTAVIS BRYANT**

100-YARD G	AMES – Regular Season	(5)					
Date	Opponent	Yds	Rec	Avg	Lg	TD	Result
11/9/14	at N.Y. Jets	143	4	35.8	80t	1	L
12/7/14	at Cincinnati	109	4	27.3	94t	1	W
	ARIZONA		6	27.3		2	
10/18/15		137			88t		W
11/15/15	CLEVELAND	178	6	29.7	64	1	W
12/6/15	INDIANAPOLIS	114	4	28.5	68t	1	W
100-YARD G	AMES – Postseason (1)						
Date	Opponent	Yds	Rec	Avg	Lg	TD	Result
1/17/16	at Denver	154	9	17. <b>1</b>	5 <b>2</b>	0	L
MULTI-TOUC	HDOWN GAMES - Regu	ılar Season (2)					
Date	Opponent	Rec	Yds	Avg	Lg	TD	Result
10/26/14	INDIANAPOLIS	5	83	16.6	52	2	W
11/2/14	BALTIMORE	3	44	14.7	19t	2	W
	IORE RECEPTIONS - Re		V 1			TD	<b>.</b>
Date	Opponent	Rec	Yds	Avg	Lg	TD	Result
12/13/15	at Cincinnati	7	49	7.0	18	0	W
12/20/15	DENVER	10	87	8.7	15	0	W
SEVEN OD M	IODE DECEDIONS DA	otoooon (4)					
Date Date	IORE RECEPTIONS – Po Opponent	Rec	Yds	Ava	La	TD	Result
1/17/16	at Denver	9	154	<b>Avg</b> 17.1	<b>Lg</b> 52	0	L
1/1//10	at Delivei	9	104	17.1	32	U	L
40+ YARD RI	ECEPTIONS - Regular S	eason (11)					
Date	Opponent	Lg	Result				
12/7/14	at Cincinnati	94t	W				
10/18/15	ARIZONA	88t	W				
11/9/14	at N.Y. Jets	80t	Ë				
12/6/15	INDIANAPOLIS	68t	W				
11/15/15	CLEVELAND	64	W				
10/26/14	INDIANAPOLIS	52	W				
9/17/17	MINNESOTA	51	W				
11/9/14	at N.Y. Jets	45	Ľ				
11/15/15	CLEVELAND	44	W				
12/21/14	KANSAS CITY	44	W				
11/29/15	at Seattle	40	L				
11/29/13	at Seattle	40	L				
40+ YARD RI	ECEPTIONS - Postseaso	on (2)					
Date	Opponent	Lg	Result				
1/17/16	at Denver	52	L				
1/14/18	JACKSONVILLE	42	Ĺ				
WR EL	<u> I ROGERS</u>						
100-YARD G	AMES – Regular Season	(1)					
Date	Opponent	Yds	Rec	Avg	Lg	TD	Result
11/6/16	at Baltimore	103	6	17.2	30	0	L
WD II	JJU SMITH-S	CHIICTE	<b>-</b> D				
WIN 3C	JOO SIVILLITI-C		<u> -1X</u>				
100-YARD G	AMES – Regular Season	(3)					
Date	Opponent	Yds	Rec	Avg	Lg	TD	Result
10/29/17	at Detroit	193	7	27.6	97t	1	W
12/17/17	NEW ENGLAND	114	6	19.0	69	Ö	ï
12/31/17	CLEVELAND	143	9	15.9	46	1	W
	· · · · ·		-	•		•	••
SEVEN OR N	IORE RECEPTIONS - Re	gular Season (2)					
Date	Opponent	Rec	Yds	Avg	Lg	TD	Result
10/29/17	at Datus it	7	193	27.6	97t	1	W
	at Detroit	,	100		011		V V
12/31/17	at Detroit CLEVELAND	9	143	15.9	46	1	W

40		(0)					
	CEPTIONS – Regular Seas		<b>.</b> .				
Date	Opponent	Lg	Result				
10/29/17	at Detroit	97t	W				
12/17/17	NEW ENGLAND	69	L				
10/29/17	at Detroit	41	W				
11/12/17	at Indianapolis	44	W				
12/25/17	at Houston	49	W				
12/31/17	CLEVELAND	46	W				
MULTI-TOUC	HDOWN GAMES – Regular	Season (1)					
Date	Opponent	Rec	Yds	Avg	Lg	TD	Result
12/31/17	CLEVELAND	9	143	15.9		Receiving/1 Ki	ckoff Return) W
	TURNS OF 30+ YARDS (1)	v	1 -	V	N-4	D K C F	Sanada a Baba
Date	Opponent		ards	Yard Line F			insuing Drive
12/31/17	CLEVELAND	,	96t		<del></del>	Touchdown	1 (0-0; 0:12)
TF IF	SSE JAMES						
IL JL	JOE JAIVIEG						
	RECEPTIONS – Regular Sea	` '		_	_		
Date	Opponent	Rec	Yds	Avg	Lg	TD	Result
9/12/16	at Washington	5	31	6.2	8	0	W
10/9/16	at N.Y. Jets	6	43	7.2	14	1	L
9/10/17	at Cleveland	6	41	6.8	19	2	W
11/16/17	TENNESSEE	5	21	4.2	11	1	W
12/10/17	BALTIMORE	10	97	9.7	18	0	W
,,	2/12/11/10/12	. •	•	•	.0	•	
		• "					
	HDOWN GAMES – Regular						<b>-</b> "
Date	Opponent	Rec	Yds	Avg	Lg	TD	Result
9/10/17	at Cleveland	6	41	6.8	19	2	W
TE VA	NCE MCDONA	VI D					
ILVA	NCL MICDON	<u> </u>					
5 OR MORE F	RECEPTIONS – Regular Sea	son (2)					
Date	Opponent	Rec	Yds	Avg	Lg	TD	Result
11/29/15	ARIZONA	6	71	11.8	20	1	L
12/27/15	at Detroit	5	61	12.2	26	1	L
5 OD MODE	RECEPTIONS – Postseason	(1)					
Date	Opponent	Rec	Yds	Avg	Lg	TD	Result
1/14/18	JACKSONVILLE	10	112	11.2	22	0	L
1/14/10	JAOROONVILLE	10	112	11.2	22	0	<u> </u>
DE CA	<u>MERON HEY\</u>	NARD					
1.5 SACKS O	R MORE – Regular Season	(6)					
Date	Opponent		Sacks		Yds. Lost	F	Result
12/21/14	KANSAS CITY		1.5		10.0		W
10/2/16	KANSAS CITY		3.0		16.0		W
10/1/17	at Baltimore		2.0		14.0		W
11/16/17	TENNESSEE		2.0		23.0		W
11/26/17	GREEN BAY		2.0		7.0		W
12/25/17	at Houston		2.0		3.0		W
14140111	at i loustoil		۷.۷		0.0		**
10 OR MORE	TACKLES - Regular Seaso	n (1)					
Date	Opponent	Tackle	es	U	Α	F	Result
12/8/13	MIAMI	12		8	4		L

# **DE STEPHON TUITT**

1.5 SACKS OR MOR	RE – Regular Season (3)					
Date	Opponent		Sacks		Yds. Lost	Result
9/20/15	SAN FRANCISCO		1.5		7.0	W
1/3/16 11/20/16	at Cleveland at Cleveland		2.0 2.0		16.0 14.0	W W
11/20/10	at Gleveland		2.0		14.0	VV
	LES – Regular Season (1)				_	
<b>Date</b> 10/1/15	Opponent BALTIMORE	Tackles 10		<b>U</b> 10	<b>A</b> 0	Result
10/1/13	BALTIMORE	10		10	U	L
DE TYSO	N ALUALU					
1.5 SACKS OR MOR	RE – Regular Season (1)					
Date	Opponent		Sacks		Yds. Lost	Result
12/31/17	CLEVELAND		2.0		15	W
NT JAVO	N HARGRAVE	<u> </u>				
	LES – Regular Season (1)				_	
<b>Date</b> 10/8/17	Opponent BALTIMORE	Tackles 10		<b>U</b> 4	<b>A</b> 6	Result L
10/0/17	DALTIMORE	10		4	0	L
LB RYAN	SHAZIER					
10 OD MODE TACK	LES – Regular Season (8)					
Date	Opponent	Tackles		U	Α	Result
9/11/14	at Baltimore	11		8	3	L
9/20/15	SAN FRANCISCO	15		11	4	W
12/27/15 9/18/16	at Baltimore CINCINNATI	13 11		5	8	L W
12/25/16	BALTIMORE	10		5 5	6 5	W
9/24/17	at Chicago	11		11	Ö	Ľ
10/1/17	at Baltimore	11		10	1	W
11/16/17	TENNESSEE	10		5	5	W
10 OR MORE TACK	LES – Postseason (1)					
Date	Opponent	Tackles		U	Α	Result
1/9/16	at Cincinnati	13		9	4	W
LB BUD D	UPREE					
	RE – Regular Season (1)		Sacks		Yds. Lost	Deculé
<b>Date</b> 12/11/16	Opponent at Buffalo		2.5		11.0	Result W
12/11/10	at Banaio		2.0		11.0	**
LB VINCE	WILLIAMS					
10 OR MORE TACK	LES – Regular Season (2)					
Date	Opponent	Tackles		U	Α	Result
9/29/13	vs. Minnesota (London)	10		6	4	L
10/2/16	KANSAS CITY	15		13	2	W
10 OR MORE TACK	LES – Postseason (1)					
Date	Opponent	Tackles		U	Α	Result
1/14/18	JACKSONVILLE	10		6	4	L
1.5 SACKS OR MOR	RE – Regular Season (1)					
Date	Opponent		Sacks		Yds. Lost	Result
10/15/17	at Kansas City		2.0		15.0	W

# **LB ARTHUR MOATS**

1.5 SACKS OR MO Date 12/7/14 11/20/16	RE – Regular Season (2) Opponent at Cincinnati at Cleveland		<b>Sacks</b> 2.0 2.0		<b>Yds. Lost</b> 3.0 16.0	Result W W
LB ANTH	ONY CHICKIL	<u>LO</u>				
1.5 SACKS OR MO Date 9/10/17	RE – Regular Season (1) Opponent at Cleveland		Sacks 2.0		<b>Yds. Lost</b> 15	Result W
LB T.J. W	/ATT					
<b>1.5 SACKS OR MO Date</b> 9/10/17	RE – Regular Season (1) Opponent at Cleveland		Sacks 2.0		Yds. Lost 11	<b>Result</b> W
CB WILLI	IAM GAY					
10 OR MORE TACK Date 9/20/09 10/25/09 11/29/09 11/10/13	CLES – Regular Season (4) Opponent at Chicago MINNESOTA at Baltimore BUFFALO	<b>Tackles</b> 10 11 12 10		<b>U</b> 10 11 12 10	<b>A</b> 0 0 0 0	Result L W L W
CB JOE H	HADEN					
•	HADEN  KLES – Regular Season (2) Opponent NEW ORLEANS HOUSTON	<b>Tackles</b> 10 13		<b>U</b> 6 10	<b>A</b> 4 3	<b>Result</b> W L
10 OR MORE TACK Date 9/14/14 11/16/14	KLES – Regular Season (2) Opponent NEW ORLEANS	10 13	INTs 2 2	6	4	W
10 OR MORE TACK Date 9/14/14 11/16/14 MULTIPLE INTERODate 11/17/13 9/18/16	CLES – Regular Season (2) Opponent NEW ORLEANS HOUSTON CEPTIONS – Regular Seasor Opponent at Cincinnati BALTIMORE	10 13	2	6	4 3 <b>Yds</b> . 44	W L Result L
10 OR MORE TACK Date 9/14/14 11/16/14 MULTIPLE INTERCO Date 11/17/13 9/18/16 CB MIKE 1.5 SACKS OR MO Date 12/25/17	CLES – Regular Season (2) Opponent NEW ORLEANS HOUSTON CEPTIONS – Regular Seasor Opponent at Cincinnati BALTIMORE  HILTON RE – Regular Season (1) Opponent	10 13	2 2 2 Sacks	6	4 3 <b>Yds.</b> 44 9	W L Result L L
10 OR MORE TACK Date 9/14/14 11/16/14 MULTIPLE INTERCO Date 11/17/13 9/18/16 CB MIKE 1.5 SACKS OR MO Date 12/25/17	CLES – Regular Season (2) Opponent NEW ORLEANS HOUSTON CEPTIONS – Regular Seasor Opponent at Cincinnati BALTIMORE  HILTON RE – Regular Season (1) Opponent at Houston	10 13	2 2 2 Sacks	6	4 3 <b>Yds.</b> 44 9	W L Result L L

# **S SEAN DAVIS**

4٨	ΛD	MODE	TACKI	EQ_	Regular	Sassan	(2)
IU	UK	NUR	IALINI	<b>FO</b> =	Redular	Season	1/1

Date	Opponent	Tackles	U	Α	Result
12/10/17	BALTIMORE	12	8	4	W
12/17/17	NEW ENGLAND	10	7	3	L

#### 10 OR MORE TACKLES – Postseason (1)

Date	Opponent	Tackles	U	Α	Result
1/14/18	JACKSONVILLE	12	9	3	L

### **K CHRIS BOSWELL**

#### 50+YARD FIELD GOALS - Regular Season (6)

Date	Opponent	Length	Results
10/18/15	ARIZONA	51	W
12/6/15	INDIANAPOLIS	51	W
11/16/17	TENNESSEE	50	W
11/26/17	GREEN BAY	53	W
12/10/17	BALTIMORE	52	W
12/17/17	NEW ENGLAND	51	L

#### GAME-WINNING FIELD GOALS (Field Goals Within One Minute of Regulation or Overtime) – Regular Season (5)

Date	Opponent `	Length	Clock at e
11/18/15	OAKLAND	18	0:02
11/12/17	at Indianapolis	33	0:00
11/26/17	GREEN BAY	53	0:00
12/4/17	at Cincinnati	38	0:00
12/10/17	BALTIMORE	46	0:42

#### GAME-WINNING FIELD GOALS (Field Goals Within One Minute of Regulation or Overtime) - Postseason (1)

Date	Opponent	Length	Clock at end
1/9/16	at Cincinnati	35	0:14

# **MISCELLANEOUS DEFENSE**

### **QUARTERBACK SACKS (56-393)**

9/10	at Cleveland	(7-42)	Watt (2-11), Chickillo (2-15), Haden (1-3), Hargrave (1-9), Heyward (1-4)
9/17	MINNESOTA	(2-21)	Williams (1-11), Dupree (1-10)
9/24	at Chicago	(2-17)	Hargrave (1-7), Chickillo (1-10)
10/1	at Baltimore	(4-29)	Heyward (2-14), Hilton (1-6), Dupree (1-9)
10/8	JACKSONVILLE	(2-13)	Williams (1-10), Watt (1-3)
10/15	at Kansas City	(3-23)	Williams (2-15), Harrison (1-8)
10/22	CINCINATTI	(4-32)	Watt (1-7), Heyward (1-1), Alualu (1-11), Dupree (1-13)
10/29	at Detroit	(2-12)	Heyward (1-11), Alualu (1-1)
11/12	at Indianapolis	(3-26)	Williams (1-4), Dupree (1-13), Tuitt (1-9)
11/16	TENNESSEE	(5-42)	Heyward (2-23), Williams (1-9), Tuitt (1-6), Walton (1-4)
11/26	GREEN BAY	(4-18)	Heyward (2-7), Walton (1-5), Watt (1-6)
12/4	at Cincinnati	(2-11)	Williams (1-8), Dupree (1-3)
12/10	BALTIMORE	(1-8)	Watt (1-8)
12/17	NEW ENGLAND	(2-15)	Heyward (1-8), Dupree (1-7)
12/25	at Houston	(7-42)	Hilton (3-28), Heyward (2-3), Spence (1-4), Tuitt (1-7)
12/31	CLEVELAND	(6-42)	Alualu (2-15), Watt (1-1), Williams (1-7), Davis (1-12), Fort (1-7)

#### **Individual Totals**

Player	Total
Cameron Heyward	12.0
Vince Williams	8.0
T.J. Watt	7.0
Bud Dupree	6.0
Mike Hilton	4.0
Tyson Alualu	4.0
Anthony Chickillo	3.0
Stephon Tuitt	3.0
Javon Hargrave	2.0
L.T. Walton	2.0
Sean Spence	1.0
L.J. Fort	1.0
Sean Davis	1.0
Joe Haden	1.0
James Harrison	<u>1.0</u>
Total	56

### **QUARTERBACK HURRIES/PRESSURES (103)**

9/10	at Cleveland	(8)	Watt (2), Chickillo (2), Shazier (1), Haden (1), Hargrave (1), Heyward (1)
9/17	MINNESOTA	(7)	Heyward (2), Hilton (1), Williams (1), Chickillo (1), Alualu (1), Dupree (1)
9/24	at Chicago	(3)	Dupree (1), Hargrave (1). Chickillo (1)
10/1	at Baltimore	(6)	Heyward (2), Tuitt (1), Dupree (1), Hilton (1)
10/8	JACKSONVILLE	(5)	Williams (2), Watt (1), Davis (1), Heyward (1)
10/15	at Kansas City	(9)	Williams (2), Harrison (2), Tuitt (2), Mitchell (1), Hilton (1), Heyward (1)
10/15	CINCINNATI	(6)	Watt (3), Heyward (1), Alualu (1), Dupree (1)
10/29	at Detroit	(5)	Heyward (2), Alualu (1), Haden (1), Matakevich (1)
11/12	at Indianapolis	(9)	Tuitt (4), Heyward (2), Hilton (1), Dupree (1), Williams (1)
11/16	TENNESSEE	(9)	Williams (3), Heyward (3), Tuitt (2), Walton (1)
11/26	GREEN BAY	(4)	Heyward (2), Watt (1), Walton (1)
12/4	at Cincinnati	(3)	Williams (2), Dupree (1)
12/10	BALTIMORE	(6)	Watt (3), Tuitt (2), Williams (1)
12/17	NEW ENGLAND	(6)	Heyward (2), Dupree (1), Hargrave (1), Tuitt (1), Alualu (1)
12/25	at Houston	(6)	Hilton (3), Heyward (2), Spence (1)
12/31	CLEVELAND	(10)	Alualu (2), Watt (2), Williams (2), Spence (1), Davis (1), Burns (1), Fort (1)

#### **Individual Totals**

Player	Total
Cameron Heyward	22
Vince Williams	14
Stephon Tuitt	12
T.J. Watt	12
Mike Hilton	7
Bud Dupree	7
Tyson Alualu	5
Anthony Chickillo	4
Javon Hargrave	3
Joe Haden	2
James Harrison	2
Sean Davis	2
Sean Spence	2
Mike Mitchell	1
Tyson Alualu	1
L.T. Walton	1
Artie Burns	1
L.J. Fort	1
Ryan Shazier	1
L.T. Walton	1
Tyler Matakevich	1
Total	103

# PASSES DEFENSED (81)

9/10	at Cleveland	(3)	Watt (1), Haden (1), Gay (1)
9/17	MINNESOTA	(6)	Shazier (1), Burns (1), Dupree (1), Watt (1), Mitchell (1), Matakevich (1)
9/24	at Chicago	(5)	Mitchell (1), Wilcox (1), Burns (1), Gay (1), Haden (1)
10/1	at Baltimore	(8)	Shazier (4), Davis (1), Watt (1), Burns (1), Hilton (1),
10/8	JACKSONVILLE	(1)	Shazier (1)
10/15	at Kansas City	(6)	Burns (2), Tuitt (1), Haden (1), Davis (1), Shazier (1)
10/15	CINCINNATI	(4)	Davis (1), Haden (1), Chickillo (1), Gay (1)
10/29	at Detroit	(9)	Davis (2), Shazier (1), Burns (1), Alualu (1), Haden (1), Golden (1), Watt (1),
			Walton (1)
11/12	at Indianapolis	(4)	Shazier (2), Sensabaugh (1), Hargrave (1)
11/16	TENNESSEE	(6)	Burns (1), Golden (1), Hilton (1), Davis (1), Sensabuagh (1), Watt (1)
11/26	GREEN BAY	(2)	Watt (1), Shazier (1)
12/4	at Cincinnati	(7)	Burns (2), Sensabaugh (1), Hilton (1), Heyward (1), Fort (1), Sutton (1)
12/10	BALTIMORE	(5)	Davis (1), Burns (1), Tuitt (1), Heyward (1), Fort (1)
12/17	NEW ENGLAND	(5)	Hilton (2), Burns (1), Williams (1), Heyward (1)
12/25	at Houston	(4)	Haden (1), Burns (1), Watt (1), Fort (1)
12/31	CLEVELAND	(6)	Watt (1), Fort (1), Hilton (1), Davis (1), Burns (1), Haden (1)

#### **Individual Totals**

Player	<u>Total</u>
Artie Burns	13
Ryan Shazier	11
Sean Davis	8
T.J. Watt	8
Joe Haden	7
Mike Hilton	6
L.J. Fort	4
Cameron Heyward	3
William Gay	3
Coty Sensabaugh	3
Mike Mitchell	2
Robert Golden	2
Stephon Tuitt	2
Bud Dupree	1
Vince Williams	1
L.T. Walton	1
J.J. Wilcox	1
Anthony Chickillo	1
Cameron Sutton	1
Javon Hargrave	1
Tyson Alualu	1
Tyler Matakevich	<u>1</u>
Total	81

### **BLOCKED PUNTS by Pittsburgh (1)**

9/10 at Cleveland Matakevich (1)

### **DEFLECTED PUNTS by Pittsburgh (1)**

12/31 CLEVELAND Matakevich (1)

### **BLOCKED KICKS by Pittsburgh (1)**

11/16 TENNESSEE Watt (1)

### **BLOCKED KICKS by Opponent (2)**

9/24 at Chicago Mitchell (1) 11/12 at Indianapolis Hunt (1)

# **FORCED TURNOVERS & RESULTS**

### **STEELERS GIVEAWAYS (20)**

9/10	at Cleveland	(1)	INT (Roethlisberger) – Punt (Colquitt)
9/17	MINNESOTA	(0)	
9/24	at Chicago	(2)	FUM (Roethlisberger) – Missed FG (Barth), FUM (Rogers) – Rushing TD (Howard)
10/1	at Baltimore	(1)	INT (Roethlisberger) – FG (Tucker)
10/8	JACKSONVILLE	(5)	INT (Roethlisberger) – Rushing TD (Fournette), INT (Roethlisberger) – Pun (Nortman), INT (Roethlisberger) – Rushing TD (Fournette), INT (Roethlisberger) – INT TD (Smith), INT (Roethlisberger) – INT TD (Church)
10/15	at Kansas City	(1)	INT (Roethlisberger) – Punt (Colquitt)
10/22	CINCINNATI	(0)	
10/29	at Detroit	(2)	INT (Roethlisberger) – Field goal (Prater), FUM (Bell) – Punt (Martin)
11/12	at Indianapolis	(1)	INT (Roethlisberger) – Punt (Sanchez)
11/16	TENNESSEE	(0)	
11/26	GREEN BAY	(3)	INT (Roethlisberger) - Passing TD (Hundley to Williams),
			INT (Roethlisberger) – Missed FG (Crosby), FUM (Bell) – Punt (Vogel)
12/4	at Cincinnati	(1)	INT (Roethlisberger) – Field goal (Bullock)
12/10	BALTIMORE	(0)	
12/17	NEW ENGLAND	(1)	INT (Roethlisberger) – (Harmon) – End of Game
12/25	at Houston	(0)	
12/31	CLEVELAND	(2)	INT (Jones) - Punt (Colquitt), FUM (Jones) - Punt (Colquitt)

### **STEELERS TAKEAWAYS (22)**

9/10	at Cleveland	(1)	INT (Watt) – INT (Kindred)
9/17	MINNESOTA	(1)	FF (Gay) – Recovery (Burns) – End of Game
9/24	at Chicago	(2)	INT (Wilcox) - FG (Boswell), FF (Shazier) - FR (Shazier) - Rushing TD (Bell)
10/1	at Baltimore	(3)	FF (Heyward) - FR (Heyward) - Rushing TD (Bell), INT (Shazier) - Punt (Berry),
			INT (Hilton) – Rushing TD (Bell)
10/8	JACKSONVILLE	(1)	INT (Shazier) – FG (Boswell)
10/15	at Kansas City	(0)	
10/22	CINCINNATI	(2)	INT (Haden) – FG (Boswell), INT (Gay) – Downs
10/29	at Detroit	(1)	FUM (Tate) – Recovery (Burns) – Punt (Berry)
11/12	at Indianapolis	(1)	INT (Shazier) – Touchdown (Roethlisberger to McDonald)
11/16	TENNESSEE	(4)	INT (Hilton) - FG (Boswell), INT (Sensabaugh) - FG (Boswell), INT
			(Golden) - FG (Boswell), INT (Davis) - downs
11/26	GREEN BAY	(0)	
12/4	at Cincinnati	(0)	
12/10	BALTIMORE	(1)	INT (Davis) – TD (Roethlisberger to Bell)
12/17	NEW ENGLAND	(1)	INT (Williams) – Rushing TD (Bell)
12/17	at Houston	(2)	INT (Burns) – Halftime, FF (Heyward) – Recovery (Dupree) – FG (Boswell)
12/31	CLEVELAND	(2)	INT (Davis) - Punt (Berry), (FF) Gay - Recovery (Mitchell) - Punt (Berry)

# **TURNOVER CHART**

		Ol	FFENSI	E	DEFENSE		ı M	ISC.					
		Gi	veaway	S	Takeaways			Fum/	Game	Season	AFC	NFL	
		Fum	Int	Tot	Fum	Int	Tot		Rec	Net	Cumulative	Rank	Rank
9/10	at Cleveland	0	1	1	0	1	1		0/0	0	0	6t	10t
9/17	MINNESOTA	0	0	0	1	0	1		1/1	+1	+1	5t	8t
9/24	at Chicago	1	0	1	1	1	2		1/0	+1	+2	7t	10t
10/1	at Baltimore	0	1	1	1	2	3		1/1	+2	+4	5	7
10/8	JACKSONVILL	E 0	5	5	0	1	1		0/0	-4	0	6t	15t
10/15	at Kansas City	0	1	1	0	0	0		1/0	-1	-1	9t	20t
10/22	CINCINNATI	0	0	0	0	2	2		0/0	+2	1	9t	15t
10/29	at Detroit	1	1	2	1	0	1		0/0	-1	0	9t	18t
11/12	at Indianapolis	0	1	1	0	1	1		0/1	0	0	10	19t
11/12	TENNESSEE	0	0	0	0	4	4		1/0	+4	4	7	12
11/26	GREEN BAY	1	2	3	0	0	0		0/0	-3	1	8t	16t
12/4	at Cincinnati	0	1	1	0	0	0		0/0	-1	0	9	18t
12/10	BALTIMORE	0	0	0	0	1	1		0/0	1	1	8	17
12/17	NEW ENGLAN	D 0	1	1	0	1	1		0/0	0	1	8	17t
12/25	at Houston	0	0	0	1	1	2		0/0	2	3	8	17t
12/31	CLEVELAND	1	1	2	1	1	2		0/0	0	2	8	14

t = Tied for Position

# **WEEK-BY-WEEK RANKINGS**

OFFENSE									DEFENSE						
		Α	FC Ranl	kings	NF	NFL Rankings			AFC Rankings N				L Rankings		
		Rush	Pass	Tot.	Rush	Pass	Tot.	Rush	Pass	Tot.	Rush	Pass	Tot.		
Week	1	15	2t	7	29t	11t	17	3	6	4	6	11	8		
Week	2	15	4	7	29	12	17	5	3	2	8	5	3		
Week	3	16	5	8	29t	16	22	11	2	1	22	2	2		
Week	4	10	4	9	21	16	21	10	2	2	2	23	2		
Week	5	12	4	6	24	12	17	13	1*	3	28	1*	4		
Week	6	7	4	4	16	11	13	11	1*	3	23	1*	3		
Week	7	8	4	4	16	10	11	8	1*	2	15	1*	2		
Week	8	9	3	4	16	7	11	7	2	2	16	2	4		
BYE Wee	ek 9														
Week	10	10	3	4	18	10	10	6	2	1	12	2	2		
Week	11	9	2	4	19t	8	11	5	3	3	8	3	4		
Week	12	10	3	2	19	5	7	3	3	3	6	3	4		
Week	13	11	3	3	20	4	7	4	2	2	8	2	4		
Week	14	12	2	2	23	2	4	4	4	3	9	4	6		
Week	15	11	2	2	21	2	4	4	4	3	8	5	4		
Week	16	11	2	2	20	2	4	4	4	3	8	5	4		
Week	17	11	3	2	20	3	3	4	4	3	10	5	5		

t = Tied for Position
\* = League Leader

# **OPPOSING QUARTERBACKS VS. STEELERS**

											Yds.	
Date	Opponent	Quarterback	Att.	Comp.	Pct.	Yds.	Yds./Att	TD	Int	Sk	Lst	Rtg.
9/10	at Cleveland	DeShone Kizer	30	20	66.7	222	7.4	1	1	7	42	85.7
9/17	MINNESOTA	Case Keenum	37	20	52.6	167	4.6	0	0	2	21	65.9
		Ryan Quigley	1	0	0	0	0/0	0	0	0	0	39.6
9/24	at Chicago	Mike Glennon	22	15	68.1	101	4.6	1	1	2	17	74.2
9/24	at Baltimore	Joe Flacco	49	31	63.2	235	4.8	1	2	4	29	64.6
10/8	JACKSONVILLE	Blake Bortles	14	8	57.0	95	6.7	0	1	2	13	48.2
10/15	at Kansas City	Alex Smith	34	19	55.8	246	7.2	1	0	3	23	88.6
10/22	CINCINNATI	Andy Dalton	30	17	56.6	140	4.6	2	2	4	32	63.2
10/29	at Detroit	Matthew Stafford	45	27	60	423	9.4	0	0	2	11	91.2
11/12	at Indianapolis	Jacoby Brissett	24	14	58	222	9.2	2	1	3	26	99.7
11/16	TENNESSEE	Marcus Maritoa	33	22	66.6	306	9.2	1	4	5	42	66.8
11/26	GREEN BAY	Brett Hundley	26	17	65.3	245	9.4	4	0	4	18	134.3
12/4	at Cincinnati	Andy Dalton	36	21	58.3	234	6.5	2	0	2	11	96.3
12/10	BALTIMORE	Joe Flacco	35	20	57.1	269	7.6	2	1	1	8	88.9
12/17	NEW ENGLAND	Tom Brady	35	22	62.8	298	13.5	1	1	2	15	87.6
12/25	at Houston	T.J. Yates	16	7	43.7	83	5.1	1	1	7	42	54.9
12/25	at Houston	Taylor Heinicke	1	1	100	10	10.0	0	1	1	16	108.3
12/31	CLEVELAND	DeShone Kizer	30	16	53.3	314	10.4	2	1	6	42	98.5



# **2017 Final Postseason**

Statistics

- Statistics (Off./Def./Spec. Teams)
- **♦ Starting Lineups, Player Participation**
- Individual Highs
- → Drive Engineering, Scoring Drives
- Third/Fourth Down Conversions



#### Pittsburgh Steelers / Week 2 / Through Sunday, January 14, 2018 / Postseason

Rushing

**Opponents** 

Receiving

V.McDonald

B.Roethlisberger

L.Bell

Team

L.Bell

A.Brown

E.Rogers

M.Bryant

J.James

X.Grimble

**Opponents** 

Interceptions

**Opponents** 

**Opponents** 

**Punt Returns** 

**Kickoff Returns** 

J.Smith-Schuster

F.Toussaint

Opponents

**Field Goals** 

Opponents

C.Sutton

Team

Team

E.Rogers

Team

**Punting** 

J.Berry

Team

Team

J.Smith-Schuster

D.Heyward-Bey

No.

16

2

18

35

No.

10

9

7

5

3

2

1

0

0

37

14

No.

Avg

39.5

39.5

32.8

FC

1

1

No Yds

4 131

79

Ret

0

0

No.

2

1

1

4

3

20-29

0/0

0/0

2 79

2

Yds

67

16

83

164

Yds

112

88

132

42

5

78

12

0

0

469

214

Yds

Net

29.5

29.5

32.8

Yds

Yds

59

23

22

104

47

30-39

0/0

0/0

0

0

0

TB

1

1

Avg Long

Avg Long

21

15

21

18t

22

22

43t

13

4t

42

12

0

0

43t

Lg

40

4.2

8.0

4.6

4.7

11.2

9.8

18.9

8.4

1.7

39.0

12.0

0

12.7

15.3

0.0

0

Avg Long

In

0

0 40

3

Avg Long

Avg Long

34

23

22

34

23

0

0

29.5

23.0

22.0

26.0

15.7

40-49

0/0

1/1

TD

1

0

1

4

TD

0

1

2

0

1

1

0

0

0

5

1

TD

0

В

0

0

0

TD

0

0

TD

0

0

0

0

0

50+

0/0

0/0

.,												
1/14/2018	Jackson	rville Jaguars										
					Pittsb	urgh	Opponen					
Total First Do	wns					28		22				
Rushing						4	9					
Passing						23		12				
Penalty	-1 - / Δ					1		1				
3rd Down: Ma					4	7/16	E-	8/14				
3rd Down Pct. 4th Down: Ma					4.	3.8% 4/6	Э	7.1% 1/1				
4th Down Pct.	ue/All				6	4/0 6.7%	10	0.0%				
Possession A	Δvα					31:10	-	8: <b>50</b>				
Total Net Yar	•					545	_	378				
Avg. Per Gam					5	545.0	3	378.0				
Total Plays						78		61				
Avg. Per Play						7.0		6.2				
Net Yards Ru	shing					83		164				
Avg. Per Gam	е					83.0	1	64.0				
Total Rushes						18		35				
Net Yards Pa	_					462	214					
Avg. Per Gam					4	162.0	214.0					
Sacked/Yards	Lost					2/7		0/0				
Gross Yards	nlotiono				_	469 58/37	214 26/14					
Attempts/Com Completion Po	•	•				3.8%	53.8%					
Had Intercept					U.	3.0 / <sub>0</sub>	٥.	0.0				
Punts/Averag					2	/39.5	4	/32.8				
Net Punting A					_	29.5	-	32.8				
Penalties/Yar	_					4/25		3/40				
Fumbles/Ball	Lost					1/1		1/0				
Touchdowns						6		6				
Rushing						1		4				
Passing						5		1				
Returns						0		1				
Score By Per	iods		Q1	Q2	Q3	Q4	ОТ	Pts				
Team			0	14	7	21	0	42				
Opponents		_	14	14	0	17	0	45				
Scoring	TD	Ru	Pa	Rt	PAT	FG	2Pt	Pts				
A.Brown L.Bell	2 2	0 1	2 1	0	0/0 0/0	0/0 0/0	0	12 12				
C.Boswell	0	0	0	0	6/6	0/0	0	6				
M.Bryant	1	0	1	0	0/0	0/0	0	6				
J.Smith-	=	_	-	-			_					
Schuster	1	0	1	0	0/0	0/0	0	6				
Team	6	1	5	0	6/6	0/0	0	42				
Opponents	6	4	1	1	6/6	1/1	0	45				
2-Pt. Convers	ons: Te	am 0/	0, Opp	onent	s: 0/ 0							
Caalsa Onstant		^										

Won 0, Lost 1

Sacks Opponents: 2.0

Fumbles Lost: B.Roethlisberger 1 **Total: 1** Opponent Fumble Recoveries

1-19

0/0

0/0

Passing	Att	Cmp	Yds	Cmp%	Yds/Att	TD	TD%	Int	Int%	Long	Sack	Lost	Rating
B.Roethlisberger	58	37	469	63.8%	8.1	5	8.6%	1	1.7%	43t	2/	7	110.5
Team	58	37	469	63.8%	8.1	5	8.6%	1	1.7%	43t	2/	7	110.5
Opponents	26	14	214	53.8%	8.2	1	3.8%	0	0.0%	45	0/	0	94.1

# 2017 PITTSBURGH STEELERS POSTSEASON DEFENSIVE/SPECIAL TEAMS STATISTICS

SPECIAL TEAMS STATISTICS

Player	U	Α	Tot	Sacks/Yds.	QP	Int./Yards	PD	FF	FR	U	Α	Tot	FF	FR	BL
Davis	9	3	12	0/0	0	0/0	0	0	0	0	0	0	0	0	0
Williams	6	4	10	0/0	0	0/0	0	0	0	0	0	0	0	0	0
Mitchell	4	1	5	0/0	0	0/0	0	0	0	0	0	0	0	0	0
Spence	3	2	5	0/0	1	0/0	0	0	0	0	0	0	0	0	0
Dupree	3	1	4	0/0	0	0/0	0	0	0	0	0	0	0	0	0
Haden	4	0	4	0/0	0	0/0	1	0	0	0	0	0	0	0	0
Burns	2	1	3	0/0	0	0/0	2	0	0	0	0	0	0	0	0
Tuitt	2	1	3	0/0	1	0/0	0	0	0	0	0	0	0	0	0
Watt	1	1	2	0/0	2	0/0	1	0	0	0	0	0	0	0	0
Golden	0	2	2	0/0	0	0/0	0	0	0	0	0	0	0	0	0
Heyward	1	0	1	0/0	0	0/0	0	0	0	0	0	0	0	0	0
Alualu	1	0	1	0/0	0	0/0	0	0	0	0	0	0	0	0	0
Hargrave	1	0	1	0/0	0	0/0	0	0	0	0	0	0	0	0	0
Walton	0	1	1	0/0	0	0/0	0	0	0	0	0	0	0	0	0
Fort	1	0	1	0/0	0	0/0	1	0	0	0	0	0	0	0	0
Hilton	0	0	0	0/0	0	0/0	0	0	0	1	1	2	0	0	0
Chickillo	0	0	0	0/0	0	0/0	0	0	0	1	0	1	0	0	0
Toussaint	0	0	0	0/0	0	0/0	0	0	0	1	0	1	0	0	0
TOTALS	38	17	55	0/0	4	0/0	5	0	0	3	1	4	0	0	0
OPPONENTS	45	14	59	2/7	7	1/0	8	1	1	4	1	5	0	0	0

# **2017 Postseason Starting Lineups**

<u>C</u> WR RG <u>TE</u> WR Date **Opponent** LT LG RT QB RB <u>FB</u> 14-Jan JAC Villanueva Foster Pouncey DeCastro Gilbert McDonald Smith-Shuster Roethlisberger Bell Brown Grimble (TE)

<u>LE</u> NT LOLB **ROLB** LCB RCB <u>FS</u> Date Opponent RE **LILB RILB** <u>SS</u> 14-Jan JAC Heyward Hargrave Tuitt Dupree Spence Williams Watt Haden Burns Davis Mitchell

### **2017 POSTSEASON PLAYER PARTICIPATION**

Games	1				
	Jan				
	14				
				017 Injury	2017
	JAC	Career	Consec.	Games	Games/
		G/S	G/S	Missed	Starts
Namaa					
Names Adams, Keion	IR	0/0	0/0	1	0/0
Allen, Brian	P	1/0	1/0	0	1/0
Alualu, Tyson	P	1/0	1/0	0	1/0
Bell, Le'Veon	RB	4/4	4/4	0	1/0
Berry, Jordan	P	6/0	6/0	0	1/0
Boswell, Chris	P	6/0	6/0	0	1/0
Brown, Antonio	WR	10/6	4/4	0	1/1
Bryant, Martavis	P	4/3	4/0	0	1/0
Burns, Artie	RCB	4/4	4/4	0	1/1
Canaday, Kameron	P	1/0	1/0	0	1/0
Chickillo, Anthony	P	4/0	1/0	0	1/0
Conner, James	IR	0/0	0/0	1	0/0
Crawford, Antonio	IR	0/0	0/0	1	0/0
Davis, Sean	SS	4/4	4/4	0	1/1
DeCastro, David	RG	7/7	7/7	0	1/1
Dobbs, Joshua	SI	0/0	0/0	0	0/0
Dupree, Bud	LOLB	6/6	6/6	0	1/1
Feiler, Matt	SI	0/0	0/0	0	0/0
Finney, B.J.	P	1/0	1/0	0	1/0
Fort, L.J.	P	4/0	1/0	0	1/0
Foster, Ramon	LG	11/11	11/11	0	1/1
Friend, Kyle	PS	0/0	0/0	0	0/0
Gay, William	P	15/7	15/0	0	1/0
Gilbert, Marcus	RT	8/8	8/8	0	1/1
Golden, Robert	P	6/0	3/0	0	1/0
Grimble, Xavier	P	4/1	4/0	0	1/0
Haden, Joe	LCB	1/1	1/1	0	1/1
Hargrave, Javon	NT	4/4	4/4	0	1/1
Hawkins, Jerald	SI	0/0	0/0	0	0/0
Heyward, Cameron	LDE	5/4	1/1	0	1/1
Heyward-Bey, Darrius	P	8/2	8/0	0	1/0
Hilton, Mike	P	1/0	1/0	0	1/0
Hooks, Lavon	PS	0/0	0/0	0	0/0
Hubbard, Chris	P	6/0	6/0	0	1/0
Huguenin, Farrington	PS	0/0	0/0	0	0/0
Hunter, Justin	SI	0/0	0/0	0	0/0
James, Jesse	P	6/3	6/0	0	1/0
Jones, Landry	DNP	1/0	0/0	0	0/0
Matakevich, Tyler	P	4/0	4/0	0	1/0
Matthews, Mike	IR	1/0	1/0	1	1/0
Bold denotes starter and p P — Played					
P — Played DNP — Did No	t Play				
SI — Sunda	y Inactive				
PS — Practic	e Squad				
	re/PUP List re/Suspended				
	e/Injured List				
DFR — Reserv	re/Injured; Designated For Return				
RS – Reserv	re/Suspended By Commissioner				

### 2017 POSTSEASON PLAYER PARTICIPATION

Games	1			
	Jan			
	14			
			2017 Injury	
	JAC	Career Cons		Games/
		G/S 0	/S Missed	Starts
Names				- 1-
McCullers, Daniel	SI		0/0	
McDonald, Vance	TE		/1 0	
McGee, Jake	PS		0/0 0	
Mitchell, Mike	FS		0/8	1/1
Moats, Arthur	Р		//0 0	1/0
Nix, Roosevelt	Р		-/0 0	1/0
Phillips, Dashaun	PS		0/0	0/0
Pouncey, Maurkice	С		-/4 0	1/1
Ridley, Stevan	Р		/0 0	1/0
Roethlisberger, Ben	QB	21/21 21/		1/1
Rogers, Eli	Р		/0 0	1/0
Sensabaugh, Coty	SI		0/0	0/0
Shazier, Ryan	IR		)/0 1	0/0
Smith-Schuster, JuJu	WR		/1 0	
Spence, Sean	LILB		-/1 0	1/1
Sutton, Cameron	Р		/0 0	1/0
Thomas, Justin	PS		0/0	
Toussaint, Fitzgerald	Р		7/0 0	
Tucker, Marcus	PS		0/0	
Tuitt, Stephon	RDE		7/6 0	1/1
Villanueva, Al	LT		/6 0	1/1
Watson, Terrell	PS		0/0	0/0
Walton, L.T.	Р		/0 0	1/0
Watt, T.J.	ROLB		/1 0	1/1
Willcox, J.J.	SI		0/0	
Williams, Vince	RILB	7/1	//1 0	1/1

#### Bold denotes starter and position

P — Played
DNP — Did Not Play
SI — Sunday Inactive
PS — Practice Squad
PUP — Reserve/PUP List
SUS — Reserve/Suspended
IR — Reserve/Injured List

DFR — Reserve/Injured; Designated For Return RS — Reserve/Suspended By Commissioner

### 2017 POSTSEASON INDIVIDUAL HIGHS

OP	PONENTS			STEELERS				
			RUSHING					
JAC (1/14)	Leonard Fournette	25	Rushes	16	Le'Veon Bell	JAC (1/14)		
JAC (1/14)	Leonard Fournette	109	Yards	67	Le'Veon Bell	JAC (1/14)		
JAC (1/14)	Leonard Fournette	18	Long	21	Le'Veon Bell	JAC (1/14)		
JAC (1/14)	Leonard Fournette	3	TDs	1	Le'Veon Bell	JAC (1/14)		
			RECEIVING					
JAC (1/14)	T.J. Yeldon	3	Receptions	10	Vance McDonald	JAC (1/14)		
JAC (1/14)	Marqise Lee	3	•			` ,		
JAC (1/14)	T.J. Yeldon	57	Yards	132	Antonio Brown	JAC (1/14)		
JAC (1/14)	Keelan Cole	45	Long	43	Antonio Brown	JAC (1/14)		
JAC (1/14)	Tommy Bohanon	1	TDs	2	Antonio Brown	JAC (1/14)		
			PASSING					
JAC (1/14)	Blake Bortles	26	Attempts	58	Ben Roethlisberger	JAC (1/14)		
JAC (1/14)	Blake Bortles	14	Completions	37	Ben Roethlisberger	JAC (1/14)		
JAC (1/14)	Blake Bortles	214	Yards	469	Ben Roethlisberger	JAC (1/14)		
JAC (1/14)	Blake Bortles	45	Long	43	Ben Roethlisberger	JAC (1/14)		
JAC (1/14)	Blake Bortles	1	TDs	5	Ben Roethlisberger	JAC (1/14)		
-	-	-	INTs	1	Ben Roethlisberger	JAC (1/14)		
			PUNT RETURNS					
-	-	_	Returns	_	<u>-</u>	_		
_	=	_	Yards	_	_	_		
-	_	_	Long	_	<del>-</del>	_		
-	-	-	TDs	-	-	-		
			KICKOFF RETURNS					
JAC (1/14)	Corey Grant	2	Returns	2	Fitzgerald Toussaint	JAC (1/14)		
JAC (1/14)	Corey Grant	44	Yards	59	Fitzgerald Toussaint	JAC (1/14)		
JAC (1/14)	Corey Grant	23	Long	34	Fitzgerald Toussaint	JAC (1/14)		
-	-	-	TDs	-	-	-		
100 (4/44)	Brad Nortman	4	<u>PUNTS</u> Punts	2	Jordon Dorm	100 (4/44)		
JAC (1/14) JAC (1/14)	Brad Nortman Brad Nortman	4 131	Yards	2 79	Jordan Berry Jordan Berry	JAC (1/14) JAC (1/14)		
JAC (1/14) JAC (1/14)	Brad Nortman	32.8	Avg.	79 39.5	Jordan Berry	JAC (1/14) JAC (1/14)		
JAC (1/14) JAC (1/14)	Brad Nortman	32.6 32.8	Avg. Net	39.5 29.5	Jordan Berry	JAC (1/14) JAC (1/14)		
JAC (1/14) JAC (1/14)	Brad Nortman	32.6 46	Long	29.5 40	Jordan Berry	JAC (1/14) JAC (1/14)		
JAC (1/14)	Brad Nortman	3	In 20	0	Jordan Berry	JAC (1/14) JAC (1/14)		
3AC (1/14)	Diau Noitillali	3	111 20	U	Joidan Beny	JAC (1/14)		

### **2017 POSTSEASON INDIVIDUAL HIGHS**

OP	PONENTS			STEELERS				
			INTERCEPTIONS					
JAC (1/14)	Myles Jack	1	Interceptions	-	-	-		
-	-	-	Long Return	-	-	-		
-	-	-	TDs	-	-	-		
			TA 01/1 F0					
			<u>TACKLES</u>					
JAC (1/14)	Telvin Smith	16	Total	12	Sean Davis	JAC (1/14)		
JAC (1/14)	Telvin Smith	14	Solo	9	Sean Davis	JAC (1/14)		
JAC (1/14)	Telvin Smith	2	Assisted	4	Vince Williams	JAC (1/14)		
JAC (1/14)	Barry Church	2				, ,		
JAC (1/14)	Malik Jackson	2						
JAC (1/14)	Yannick Ngakoue	1	Sacks	-	-	-		
JAC (1/14)	Marcell Dareus	1						

### **2017 POSTSEASON DRIVE ENGINEERING**

### <u>Steelers</u>

### **REGULAR SEASON**

	No.		M	issed	Blkd		Blkd					5	Scoring	1st
<b>STEELERS</b>	<b>Drives</b>	<u>TD</u>	FG	FG	FG	<u>Punt</u>	<u>Punt</u>	<b>Downs</b>	Fum.	<u>Int.</u>	Safety Time	<u>Pts</u>	Effic.	<b>Drive</b>
Jan. 14 JAC	12	6	0	0	0	2	0	28	1	1	0 31:10	42	50%	Pun <b>t</b>

### **Opponents**

### **REGULAR SEASON**

	No.		M	issed	Blkd		Blkd					9	Scoring	1st
<b>OPPONENTS</b>	<b>Drives</b>	<u>TD</u>	FG	FG	FG	<u>Punt</u>	<u>Punt</u>	<b>Downs</b>	Fum.	<u>Int.</u>	Safety Time	<u>Pts</u>	Effic.	<b>Drive</b>
Jan. 14 JAC	12	5	1	0	0	4	0	22	0	0	0 28:50	45	50%	Touchdown

#### 2017 STEELERS POSTSEASON SCORING DRIVES

#### **REGULAR SEASON**

					Drive	Score		Time
Opponent	Obtained	Scoring Play	Plays	Yards	Time	Pit-Opp	Qtr	Remain
Jacksonville	Kickoff	Brown 23 yd. pass from Roethlisberger	6	64	3:11	7-21	2	8:20
Jacksonville	Kickoff	Bryant 36 yd. pass from Roethlisberger	7	51	1:55	14-28	2	0:25
Jacksonville	Kickoff	Bell 19 yd. run	10	77	5:51	21-28	3	9:09
Jacksonville	Kickoff	Brown 43 yd. pass from Roethlisberger	5	75	1:29	28-35	4	9:05
Jacksonville	Kickoff	Bell 8 yd. run	12	75	2:01	35-42	4	2:18
Jacksonville	Kickoff	Smith-Schuster 4 yd. pass from Roethlisberge	r 10	75	1:44	42-45	4	0:01

### **2017 POSTSEASON OPPONENTS SCORING DRIVES**

#### **REGULAR SEASON**

					Drive	Score		Time
Opponent	Obtained	Scoring Play	Plays	Yards	Time	Pit-Opp	Qtr	Remain
Jacksonville	Kickoff	Fournette 1 yd. run	8	66	4:20	0-7	1	10:40
Jacksonville	Interception	Fournette 18 yd. run	1	18	0:05	0-14	1	5:26
Jacksonville	Downs	Yeldon 4 yd. run	11	75	4:36	0-21	2	11:31
Jacksonville	-	Smith 50 yd. fumble return run	-	-	-	7-28	2	2:20
Jacksonville	Downs	Fournette 3 yd. run	5	61	2:10	21-35	4	10:34
Jacksonville	Kickoff	Bohanon 14 yd. pass from Bortles	8	75	4:46	28-42	4	4:19
<u>Jacksonville</u>	Kickoff	Lambo 45 yd. field goal	4	9	0:33	35-45	4	1:45

### POSTSEASON THIRD/FOURTH DOWN CONVERSIONS

#### **POST SEASON**

		THIR	D DOWN		FOURTH DOWN				
<u>Date</u>	<b>Opponent</b>	<u>Made</u>	Att.	Pct.	<u>Made</u>	Att.	Pct.		
1/14/18	STEELERS Jacksonville	<b>7</b> 8	<b>16</b> 14	<b>43.8%</b> 57.1%	4	<b>6</b>	<b>66.7%</b> 100%		
	STEELERS	7	16	43.8%	4	6	66.7%		
	OPPONENTS	8	14	43.6% 57.1%	1	1	100%		



# **2017 Final Postseason**

# Miscellaneous Statistics

- ♦ Steelers/Opponents Long Plays
- **♦** Game-by-Game Off./Def./Spec. Teams
- → Top Individual Performances
- Opening Drives By-The-Half
- ↑ Individual Statistics By-The-Half
- ↑ Quarterback Sacks/Hurries/Pressures
- Passes Defensed/Blocked Kicks
- ★ Forced Turnovers-Results/Game-By-Game
- ♦ Opposing Quarterbacks vs. Steelers



### STEELERS POSTSEASON LONG PLAYS

### Min. passing/kickoff returns 25 yards; runs/punt returns 15 yards

#### STEELERS (8)

Runs (	(2)
--------	-----

21 yards	Le'Veon Bell	JACKSONVILLE (1/14)
20 yards	Le'Veon Bell	JACKSONVILLE (1/14)

#### Passes (4)

43 yards	Ben Roethlisberger to Antonio Brown*	JACKSONVILLE (1/14)
42 yards	Ben Roethlisberger to Martavis Bryant	JACKSONVILLE (1/14)
36 yards	Ben Roethlisberger to Martavis Bryant*	JACKSONVILLE (1/14)
27 yards	Ben Roethlisberger to Antonio Brown	JACKSONVILLE (1/14)

#### Punt Returns (0)

#### Kickoff Returns (2)

34 yards Fitzgerald Toussaint JACKSONVILLE (1/14)
25 yards Fitzgerald Toussaint JACKSONVILLE (1/14)

### OPPONENT POSTSEASON LONG PLAYS

Min. passing/kickoff returns 25 yards; runs/punt returns 15 yards

#### **OPPONENTS (5)**

#### Runs (3)

18 yards	Leonard Fournette*	JACKSONVILLE (1/14)
16 yards	Blake Bortles	JACKSONVILLE (1/14)
16 yards	Leonard Fournette	JACKSONVILLE (1/14)

#### Passes (2)

45 yards	Blake Bortles to Keelan Cole	JACKSONVILLE (1/14)
40 yards	Blake Bortles to T.J. Yeldon	JACKSONVILLE (1/14)

#### Punt Returns (0)

#### Kickoff Returns (0)

<sup>\*</sup>Touchdown

<sup>\*</sup>Touchdown

### 2017 POSTSEASON GAME-BY-GAME OFFENSE

Games	Jan
	Jan 14
	17
	JAC
Points	21
1st Quarter	0
2nd Quarter	14
3rd Quarter	7
4th Quarter	21
Overtime	0
First Downs	28
Rushing	4
Passing	23
Penalty	1
3rd Down Eff.	7-16
Percentage	44%
4th Down Eff.	4-6
Percentage	67%
Total Net Yards	545
Plays	78 7.0
Avg./Play	7.0
Net Yards Rush	83
Plays	18 4.6
Avg./Play Net Yards Pass.	
Sack/loss	<b>462</b> 2/7
Gross Yards	469
Att./Comp.	58/37
Int.	1
Avg./Play	7.7
Punts/Avg.	2/39.5
Blocked	0
Punt Ret./Yds.	0/0
Kickoff Ret./Yds.	4/104
Int. Ret./Yds.	1/0
Penalties/Yds.	4/25
Fumbles/Lost	1/1
Touchdowns	6
Rushing	1
Passing	5
Returns	0
Fumbles	1
Interceptions	1
Safeties Allowed	0
PAT/Att.	6/6
FG/Att.	0/0
2PT/Att.	0/0
Time of Poss.	31:10
Give/Take Rat.	2/0
Avg. Drive Start	Pit 28

### 2017 POSTSEASON GAME-BY-GAME DEFENSE

Games	1
	Jan
	14
	JAC
Points Allowed	45
1st Quarter	14
2nd Quarter	14
3rd Quarter	0
4th Quarter	17
Overtime	0
First Downs	22
	9
Rushing	12
Passing	
Penalty	1
3rd Down Eff.	8/14
Percentage	57%
4th Down Eff.	1/1
Percentage	100%
Total Net Yards	378
Plays	61
Avg./Play	6.2
Net Yards Rush	164
Plays	35
Avg./Play	4.7
Net Yards Pass.	241
Sack/loss	0/0
Gross Yards	214
Att./Comp.	26/14
Int.	0
Avg./Play	8.8
Punts/Avg.	4/32.8
Blocked	0
Punt Ret./Yds.	0/0
Kickoff Ret./Yds.	3/47
Int. Ret./Yds.	0/0
Penalties/Yds.	3/40
FF/FR	0/0
TD's Allowed	5
Rushing	4
Passing	1
Returns	0
Defense	1
Safeties	0
PAT/Att.	6/6
FG/Att.	1/1
2PT/Att.	0/0
Time of Poss.	28:50
Take/Give Rat.	0/2
Avg. Drive Start	JAK 35

### 2017 POSTSEASON GAME-BY-GAME SPECIAL TEAMS

Games	1 Jan 14
PUNTS Punts/Avg. Yards Long Blocked Touchback Fair Catch	JAC 2 2/39.5 79 40 0 1
50+ 120  KICKS  PAT/Att. 2-PT/Att. Safeties Points  FIELD GOALS  Made/Att. Long	2 0 6 6/6 0/0 0 6 0 0/0
Blocked Points RETURNS Punt Ret./Yds. Long Kickoff Ret./Yds Long	0 0 4 0/0 0 3.4/104 34

# POSTSEASON TOP INDIVIDUAL PERFORMANCES

#### **TOP STEELERS PERFORMANCES IN 2017**

Rushing Yards (100 Player	or More) Opponent	Date	No.	Yds.	Avg.	LG	TD	
Receiving Yards (10	0 or More)							
Player	Opponent	Date	No.	Yds.	Avg.	LG	TD	
Antonio Brown	JACKSONVILLE	1/14	7	132	18.9	43	2	
Vance McDonald	JACKSONVILLE	1/14	10	112	11.2	22	0	
Passing Yards (300	or More)							
Player Ben Roethlisberger	Opponent JACKSONVILLE	<b>Date</b> 1/14	<b>Att.</b> 58	<b>Comp.</b> 37	<b>Yds.</b> 469	<b>TD</b> 5	<b>Int.</b> 1	<b>Rtg.</b> 110.5

### **TOP OPPONENT INDIVIDUAL PERFORMANCES IN 2017**

Rushing Yards (100 o	r More)							
Player	Opponent	Date	No.	Yds.	Avg.	LG	TD	
Leonard Fournette	JACKSONVILLE	1/14	25	109	4.4	18	3	
Receiving Yards (100	or More)							
Player	Opponent	Date	No.	Yds.	Avg.	LG	TD	
Passing Yards (300 or	· More)							
Player	Opponent	Date	Att.	Comp.	Yds.	TD	Int.	Rtg.

# 2017 POSTSEASON OPENING DRIVES (STEELERS)

1<sup>st</sup> HALF 2<sup>nd</sup> HALF

<u>STEELERS</u>	<u>POINTS</u>	1 <sup>ST</sup> DOWNS	<u>YDS</u>	<u>POINTS</u>	1 <sup>ST</sup> DOWNS	<u>YDS</u>
Jan. 14 JAC	0	0	8	0	1	19

# 2017 OPENING DRIVES (Opponents)

1<sup>st</sup> HALF 2<sup>nd</sup> HALF

<u>OPPONENTS</u>	<u>POINTS</u>	1 <sup>ST</sup> DOWNS	<u>YDS</u>	<u>POINTS</u>	1 <sup>ST</sup> DOWNS	<u>YDS</u>
Jan. 14 JAC	7	4	66	0	1	19

# **POSTSEASON BY THE HALF**

### LE'VEON BELL...BY THE HALF

		FIF	RST HAL	.F				SE	CONDI	HALF	
Date Opponent 1/14/18 JAC	Att 8	Yds 46	<b>Avg</b> 5.8	<b>Lg</b> 21	TD 0		Att 8	Yds 21	<b>Avg</b> 2.6	Lg 8	TD 1
RECEIVING											
RESERVING		FIF	RST HAL					SE	CONDI	HALF	
Date Opponent 1/14/18 JAC	Rec 3	Yds 23	<b>Avg</b> 7.7	<b>Lg</b> 17	TD 0		Rec 6	Yds 65	<b>Avg</b> 10.8	Lg 22t	TD 1
			JAN	MES C	CONNER	BY THE	HAL	F			
		FIE	RST HAL	F				SE	CONDI	HΔI F	
Date Opponent 1/14/18 JAC	Att 0	Yds 0	Avg 0	<b>Lg</b> 0	TD 0		Att 0	Yds 0	Avg 0	Lg 0	<b>TD</b> 0
RECEIVING											
Data Opponent	Doo		RST HAL		TD		Doo		COND I		TD
Date Opponent 1/14/18 JAC	Rec 0	Yds 0	<b>Avg</b> 0	<b>Lg</b> 0	0		Rec 0	Yds 0	<b>Avg</b> 0	Lg 0	TD 0
		тг			TCON F						
		16	RREL	L WA	120NF	BY THE HA	<b>AL</b> F				
					ISONE	BY THE HA	ALF	SE	COND I	HALF	
Date Opponent	Att	FII Yds	RST HAL Avg	.F Lg	TD	BY THE HA	Att	Yds	COND I	Lg	TD
Date Opponent 1/14/18 JAC	Att 0	FIF	RST HAL	.F		3Y THE HÆ					TD 0
1/14/18 JÄC		FII Yds	RST HAL Avg	.F Lg	TD	BY THE HA	Att	Yds	Avg	Lg	
1/14/18 JÄC RECEIVING	0	FIF Yds 0	RST HAL Avg 0 RST HAL	.F Lg 0	TD 0	BY THE HA	Att 0	Yds 0	Avg 0	Lg 0 HALF	0
1/14/18 JÄC		FIF Yds 0	RST HAL Avg 0	F Lg 0	TD	BY THE HA	Att	Yds 0	Avg 0	Lg 0	
1/14/18 JAC  RECEIVING  Date Opponent	0 Rec	FIF Yds 0 FIF Yds	RST HAL Avg 0 RST HAL Avg	.F Lg 0	TD 0	BY THE HA	Att 0	Yds 0 SE Yds	Avg 0 ECOND I Avg	Lg 0 HALF Lg	0 TD
1/14/18 JAC  RECEIVING  Date Opponent	0 Rec	FII Yds 0 FII Yds 0	RST HAL Avg 0 RST HAL Avg 0	F F Lg 0	TD 0	Y THE HA	Att 0	Yds 0 SE Yds	Avg 0 ECOND I Avg	Lg 0 HALF Lg	0 TD
1/14/18 JAC  RECEIVING  Date Opponent	0 Rec	FII Yds 0 FII Yds 0	RST HAL Avg 0 RST HAL Avg 0	F F Lg 0	TD 0		Att 0	Yds 0 SE Yds	Avg 0 ECOND I Avg	Lg 0 HALF Lg	0 TD
1/14/18 JAC  RECEIVING  Date Opponent 1/14/18 JAC	Rec 0	FIIF Yds 0 FIIF Yds 0	RST HAL Avg 0 RST HAL Avg 0	F Lg 0 F Lg 0	TD 0		Att 0	Yds 0 SE Yds 0	Avg 0 CCOND I Avg 0	Lg 0 HALF Lg 0	0 TD 0
1/14/18 JAC  RECEIVING  Date Opponent	0 Rec	FII Yds 0 FII Yds 0	RST HAL Avg 0 RST HAL Avg 0	F Lg 0 F Lg 0	TD 0		Att 0	Yds 0 SE Yds 0	Avg 0 ECOND I Avg 0	Lg 0 HALF Lg 0	0 TD
1/14/18 JAC  RECEIVING  Date Opponent 1/14/18 JAC  Date Opponent	Rec 0	FIIF Yds 0 FIIF Yds 0	RST HAL Avg 0 RST HAL Avg 0	F Lg 0 F Lg 0 <b>VELT</b> F Lg	TD 0  TD 0		Att 0  Rec 0	Yds 0 SE Yds 0	Avg 0 CCOND I Avg 0	Lg 0 HALF Lg 0	TD 0
1/14/18 JAC  RECEIVING  Date Opponent 1/14/18 JAC  Date Opponent	Rec 0	FIIF Yds 0 FIIF Yds 0 R FIIF Yds 0	RST HAL Avg 0 RST HAL Avg 0 RST HAL Avg 0	F Lg O F Lg O VELT	TD 0  TD 0		Att 0  Rec 0	Yds 0 SE Yds 0	Avg 0 CCOND I Avg 0	Lg 0 HALF Lg 0 HALF Lg 0	TD 0
1/14/18 JAC  RECEIVING  Date Opponent 1/14/18 JAC  Date Opponent 1/14/18 JAC	Rec 0	FIIF Yds 0 FIIF Yds 0 R FIIF Yds 0	RST HAL Avg 0 RST HAL Avg 0	F Lg O F Lg O VELT	TD 0  TD 0		Att 0  Rec 0	Yds 0 SE Yds 0	Avg 0 CCOND I Avg 0	Lg 0 HALF Lg 0 HALF Lg 0	TD 0
1/14/18 JAC  RECEIVING  Date Opponent 1/14/18 JAC  Date Opponent 1/14/18 JAC  RECEIVING	Rec 0	FIII Yds 0 FIII Yds 0	RST HAL Avg 0 RST HAL Avg 0 RST HAL Avg 0	F Lg O  VELT F Lg O	TD 0  TD 0  NIXB		Att 0  Rec 0  LF  Att 0	Yds 0 SE Yds 0	Avg 0 CCOND I Avg 0 CCOND I Avg 0	Lg 0 HALF Lg 0 HALF Lg 0	0 TD 0

### ANTONIO BROWN...BY THE HALF

		FII	RST HAL	F				SE	COND I	HALF		
Date Opponent 1/14/17 JAC	Rec 4	<b>Yds</b> 51	<b>Avg</b> 12.8	<b>Lg</b> 23	TD 1		Rec 3	Yds 81	<b>Avg</b> 27.0	Lg 43t	TD 0	
RUSHING												
Date Opponent	Att	FII Yds	RST HAL	F Lg	TD		Att	SE Yds	ECOND I Avg	HALF Lg	TD	
1/14/17 JAC	0	0	Ö	Ő	0		0	0	Ő	Ő	0	
MARTAVIS BRYANTBY THE HALF												
		FI	RST HAL	F				SE	COND I	HALF		
Date Opponent 1/14/18 JAC	Rec	Yds 36	<b>Avg</b> 36.0	Lg	TD		Rec	Yds 42	Avg	Lg	TD	
1/14/18 JAC	1	30	30.0	36	1		1	42	42.0	42	0	
RUSHING		Eu	DCT HALL	-				6.5	- OOND			
Date Opponent	Att	Yds	RST HAL Avg	F Lg	TD		Att	Yds	ECOND I Avg	HALF Lg	TD	
1/14/18 JAC	0	0	Ö	Ö	0		0	0	Ö	Ö	0	
								_				
DARRIUS HEYWARD-BEYBY THE HALF												
		FII	RST HAL	F				SE	ECOND I	HALF		
Date Opponent 1/14/17 JAC	Rec 0	Yds 0	Avg 0	Lg 0	TD 0		Rec 0	Yds 0	Avg 0	Lg 0	TD 0	
	Ü	Ü	Ü	O	Ü		Ü	Ü	Ü	Ü	Ü	
RUSHING		FI	RST HAL	F				SE	ECOND I	HALF		
Date Opponent 1/14/17 JAC	Att 0	Yds ()	Avg ()	Lg 0	TD 0		Att 0	Yds 0	Avg ()	Lg ()	TD 0	
1/14/1/ JAC	U	U	U	U	U		U	U	U	U	U	
		JUJL	J SMITI	H-SCI	HUSTE	RBY THE	E HAL	F				
		FII	DCT IIAII	_				CI	COND			
Date Opponent	Rec	Yds	RST HAL Avg	F Lg	TD		Rec	Yds	ECOND I Avg	HALF Lg	TD	
1/14/18 JAC	2	1	0.5	2	0		1	4	4.0	4t	1	
RUSHING		FI	RST HAL	F				SE	COND I	HALF		
Date Opponent 1/14/18 JAC	Att 0	Yds 0	Avg 0	Lg ()	TD 0		Att 0	Yds 0	Avg 0	Lg 0	TD 0	
1/14/18 JAC	U	U	U	U	U		U	U	U	U	U	
ELI ROGERSBY THE HALF												
		FII	RST HAL	_				cr	ECOND I	אור ב		
Date Opponent	Rec	Yds	Avg	Lg	TD		Rec	Yds	Avg		TD	
1/14/18 JAC	4	36	9.0	13	0		1	6	6.0	6	0	
RUSHING												
			RST HAL						CONDI			
Date Opponent 1/14/18 JAC	<b>Att</b> 0	Yds 0	Avg 0	Lg 0	<b>TD</b> 0		<b>Att</b> 0	Yds 0	<b>Avg</b> 0	Lg 0	TD 0	

### JUSTIN HUNTER...BY THE HALF

		F	IRST HA	LF					SE	COND	HALF	
Date Opponent	Rec	Yds	Avg	Lg	TD			Rec	Yds	Avg	Lg	TD
1/14/18 JAC	0	0	0	0	0			0	0	0	0	0
			JESS	E JAN	IESE	3Y TH	E HA	LF				
Data Onnanant	Daa		IRST HA		TD			Daa		COND		TD
Date Opponent 1/14/18 JAC	Rec 0	Yds 0	Avg 0	Lg 0	TD 0			Rec 1	Yds 12	<b>Avg</b> 12.0	<b>Lg</b> 12	TD 0
VANCE MCDONALDBY THE HALF												
Data Opponent	Doo		IRST HA		TD			Doo		COND		TD
Date Opponent 1/14/18 JAC	Rec 1	Yds 11	<b>Avg</b> 11.0	Lg 11	TD 0			Rec 9	Yds 101	Avg 11.2	<b>Lg</b> 22	TD 0
			۷۸۱	IIED C	DIMBI	C D	V TLI	E HAL	_			
			ΛAV	ILK G	KIIVIDI	LLD	1 111	LIIAL	1			
		F	IRST HA	l F					SE	COND	HAI F	
Date Opponent	Rec	Yds	Avg		TD			Rec	Yds	Avg	Lg	TD
1/14/18 JAC	0	0	0	0	0			0	0	0	0	0
		551			.=.				_			
FIDOT HALF		BEN	I ROET	THLISE	BERGE	ERB	Y TH	E HAL	.F			
FIRST HALF Date Opponent	Α <del></del>								F			
FIRST HALF Date Opponent 1/14/18 JAC	<b>Att</b> 21	Cmp	Pct 71.4%	THLISE Yds 158	BERGE TD 2	ERB Int 1	Lg	E HAL Rtg 104.9	F			
Date Opponent		Cmp	Pct	Yds	TD	Int	Lg	Rtg	F			
Date Opponent		Cmp	Pct	Yds	TD	Int	Lg	Rtg	F			
Date Opponent 1/14/18 JAC SECOND HALF Date Opponent	21 Att	Cmp 15	Pct 71.4% Pct	Yds 158 Yds	TD 2	Int 1	Lg 36 Lg	Rtg 104.9	F			
Date Opponent 1/14/18 JAC SECOND HALF	21	Cmp 15	Pct 71.4%	<b>Yds</b> 158	TD 2	Int 1	Lg 36 Lg	<b>Rtg</b> 104.9	F			
Date Opponent 1/14/18 JAC SECOND HALF Date Opponent	21 Att	Cmp 15	Pct 71.4% Pct	Yds 158 Yds	TD 2	Int 1	Lg 36 Lg	Rtg 104.9	F			
Date Opponent 1/14/18 JAC SECOND HALF Date Opponent	21 Att	Cmp 15 Cmp 22	Pct 71.4% Pct 59.4%	Yds 158 Yds 311	TD 2	Int 1	Lg 36 Lg	Rtg 104.9				
Date Opponent 1/14/18 JAC  SECOND HALF Date Opponent 1/14/18 JAC  RUSHING	21 Att 37	Cmp 15 Cmp 22	Pct 71.4% Pct 59.4%	Yds 158 Yds 311	TD 2	Int 1	Lg 36 Lg	Rtg 104.9 Rtg 113.7	SE	ECOND		TD
Date Opponent 1/14/18 JAC SECOND HALF Date Opponent 1/14/18 JAC	21 Att	Cmp 15 Cmp 22	Pct 71.4% Pct 59.4%	Yds 158 Yds 311	TD 2	Int 1	Lg 36 Lg	Rtg 104.9		ECOND Avg 8.0	HALF Lg 15	TD 0
Date Opponent 1/14/18 JAC  SECOND HALF Date Opponent 1/14/18 JAC  RUSHING  Date Opponent	21 Att 37	Cmp 15 Cmp 22 F Yds	Pct 71.4% Pct 59.4% IRST HA Avg	Yds 158 Yds 311	TD 2 TD 3	Int 1	Lg 36 Lg	Rtg 104.9 Rtg 113.7	SE Yds	Avg	Lg	
Date Opponent 1/14/18 JAC  SECOND HALF Date Opponent 1/14/18 JAC  RUSHING  Date Opponent	21 Att 37	Cmp 15 Cmp 22 F Yds	Pct 71.4% Pct 59.4% IRST HA Avg	Yds 158 Yds 311	TD 2 TD 3	Int 1	Lg 36 Lg	Rtg 104.9 Rtg 113.7	SE Yds	Avg	Lg	
Date Opponent 1/14/18 JAC  SECOND HALF Date Opponent 1/14/18 JAC  RUSHING  Date Opponent	21 Att 37	Cmp 15 Cmp 22 F Yds 0	Pct 71.4% Pct 59.4% IRST HA Avg	Yds 158 Yds 311 LF Lg 0	TD 2  TD 3	Int 1 Int 0	Lg 36 Lg 43t	Rtg 104.9 Rtg 113.7	SE Yds	Avg	Lg	
Date Opponent 1/14/18 JAC  SECOND HALF Date Opponent 1/14/18 JAC  RUSHING  Date Opponent	21 Att 37	Cmp 15 Cmp 22 F Yds 0	Pct 71.4% Pct 59.4% IRST HA Avg 0	Yds 158 Yds 311 LF Lg 0	TD 2  TD 3	Int 1 Int 0	Lg 36 Lg 43t	Rtg 104.9 Rtg 113.7	SE Yds	Avg	Lg	
Date Opponent 1/14/18 JAC  SECOND HALF Date Opponent 1/14/18 JAC  RUSHING  Date Opponent 1/14/18 JAC  FIRST HALF	21 Att 37 Att 0	Cmp 15 Cmp 22 F Yds 0	Pct 71.4% Pct 59.4% IRST HA Avg 0	Yds 158 Yds 311 LF Lg 0	TD 2  TD 3	Int 1 Int 0	Lg 36 Lg 43t	Rtg 104.9 Rtg 113.7 Att 2	SE Yds	Avg	Lg	
Date Opponent 1/14/18 JAC  SECOND HALF Date Opponent 1/14/18 JAC  RUSHING  Date Opponent 1/14/18 JAC  FIRST HALF Date Opponent	Att 37  Att 0	Cmp 15 Cmp 22 F Yds 0	Pct 71.4% Pct 59.4% IRST HA Avg 0	Yds 158 Yds 311 LF Lg 0	TD 2  TD 3  TD 0	Int 1 Int 0	Lg 36 Lg 43t	Rtg 104.9 Rtg 113.7 Att 2	SE Yds	Avg	Lg	
Date Opponent 1/14/18 JAC  SECOND HALF Date Opponent 1/14/18 JAC  RUSHING  Date Opponent 1/14/18 JAC  FIRST HALF	21 Att 37 Att 0	Cmp 15 Cmp 22 F Yds 0	Pct 71.4% Pct 59.4% IRST HA Avg 0	Yds 158 Yds 311 LF Lg 0	TD 2  TD 3	Int 1 Int 0	Lg 36 Lg 43t	Rtg 104.9 Rtg 113.7 Att 2	SE Yds	Avg	Lg	
Date Opponent 1/14/18 JAC  SECOND HALF Date Opponent 1/14/18 JAC  RUSHING  Date Opponent 1/14/18 JAC  FIRST HALF Date Opponent 1/14/18 JAC	Att 37  Att 0	Cmp 15 Cmp 22 F Yds 0	Pct 71.4% Pct 59.4% IRST HA Avg 0	Yds 158 Yds 311 LF Lg 0	TD 2  TD 3  TD 0	Int 1 Int 0	Lg 36 Lg 43t	Rtg 104.9 Rtg 113.7 Att 2	SE Yds	Avg	Lg	
Date Opponent 1/14/18 JAC  SECOND HALF Date Opponent 1/14/18 JAC  RUSHING  Date Opponent 1/14/18 JAC  FIRST HALF Date Opponent 1/14/18 JAC  SECOND HALF	21 Att 37 Att 0	Cmp 15 Cmp 22 F Yds 0	Pct 71.4% Pct 59.4% IRST HA Avg 0	Yds 158 Yds 311 LF Lg 0 RY JO	TD 2  TD 3  TD 0	Int 0	Lg 36 Lg 43t Lg 0	Rtg 104.9 Rtg 113.7 Att 2 <b>ALF</b>	SE Yds	Avg	Lg	
Date Opponent 1/14/18 JAC  SECOND HALF Date Opponent 1/14/18 JAC  RUSHING  Date Opponent 1/14/18 JAC  FIRST HALF Date Opponent 1/14/18 JAC	Att 37  Att 0	Cmp 15 Cmp 22 F Yds 0	Pct 71.4% Pct 59.4% IRST HA Avg 0	Yds 158 Yds 311 LF Lg 0	TD 2  TD 3  TD 0	Int 1 Int 0	Lg 36 Lg 43t	Rtg 104.9 Rtg 113.7 Att 2	SE Yds	Avg	Lg	

RUSHIN	١G		
	_		

FIRST HALF								SECOND HALF						
Date	Opponent	Att	Yds	Avg	Lg	TD		Att	Yds	Avg	Lg	TD		
1/14/18	JAC	0	0	0	0	0		0	0	0	0	0		

### JOSHUA DOBBS...BY THE HALF

FIRST HALF Date Opponent 1/14/18 JAC	Att 0	Cmp 0	Pct 0	Yds 0	<b>TD</b> 0	Int 0	Lg 0	Rtg 0
SECOND HALF Date Opponent 1/14/18 JAC	Att 0	Cmp 0	Pct 0	Yds 0	TD 0	Int 0	Lg 0	Rtg 0

RUSHING

FIRST HALF							SECOND HALF						
Date	Opponent	Att	Yds	Avg	Lg	TD	Att	Yds	Avg	Lg	TD		
1/14/18	JAC	0	0	0	0	0	0	0	0	0	0		

## **POSTSEASON MISCELLANEOUS DEFENSE**

## **QUARTERBACK SACKS (0-0)**

1/14 JACKSONVILLE (0)

#### **Individual Totals**

Player	Total
Total	0

## **QUARTERBACK HURRIES/PRESSURES (4)**

1/14 JACKSONVILLE (4) Watt (2), Spence (1), Tuitt (1)

#### **Individual Totals**

<u>Player</u>	<u>Total</u>
T.J. Watt	2
Sean Spence	1
Stephon Tuitt	<u>1</u>
Total	4

## **PASSES DEFENSED (5)**

1/14 JACKSONVILLE (5) Burns (2), Haden (1), Watt (1), Fort (1)

#### **Individual Totals**

Player	Total
Artie Burns	2
Joe Haden	1
T.J. Watt	1
L.J. Fort	<u>1</u>
Total	5

## **DEFLECTED PUNTS by Pittsburgh (1)**

1/14 JACKSONVILLE Golden (1)

**BLOCKED PUNTS by Pittsburgh (0)** 

**BLOCKED KICKS by Pittsburgh (0)** 

**BLOCKED KICKS by Opponent (0)** 

## **POSTSEASON FORCED TURNOVERS & RESULTS**

## **STEELERS GIVEAWAYS (2)**

1/14 JACKSONVILLE

(2) INT (Roethlisberger) – (Jack) – Rushing TD (Fournette), FUM (Roethlisberger) – FR TD (Smith)

## **STEELERS TAKEAWAYS (0)**

1/8 JACKSONVILLE

(0)

## **POSTSEASON TURNOVER CHART**

		OFFENSE Giveaways				FENSE keaways		MISC. Fum/	Game	Season	AFC	NFL
		Fum	Int	Tot	Fum	Int	Tot	Rec	Net	Cumulative	Rank	Rank
1/14	JACKSONVILLE	1	1	2	0	0	0	0/0	0	-2	4t	7t

t = Tied for Position

## **POSTSEASON WEEK-BY-WEEK RANKINGS**

			OFFENSE							DEI	FENSE			
		AF	AFC Rankings			NFL Rankings			AFC Rankings			NFL Rankings		
		Rush	Pass	Tot.	Rush	Pass	Tot.	Rush	Pass	Tot.	Rush	Pass	Tot.	
Week	1	5	1*	1*	10	1*	1*	5	4	3	11	6	7	

t = Tied for Position

<sup>\* =</sup> League Leader

## POSTSEASON OPPOSING QUARTERBACKS VS. STEELERS

Yds. Opponent Date Quarterback Att. Comp. Pct. Yds. Yds./Att TD Int Sk Rtg. Lst 1/14 JACKSONVILLE Blake Bortles 26 214 8.2 1 0 94.1 14 53.8 0 0



# **2017 Steelers**

# Postseason History

- **♦ Steelers In the Postseason**
- **♦ Steelers Postseason Experience**
- **♦ Steelers Postseason Records**
- ★ Steelers Postseason Game Summaries



## PITTSBURGH STEELERS IN THE POSTSEASON

(36-26)

			(-)	· ,				
Year	Record	Game	Date	Opponent	Att.	Steelers	Орр.	Result
1947	8-4	Eastern Division Playoff	12/21/47	Philadelphia	35,729	0	21	L
1962	9-5	Playoff Bowl	1/6/63	Detroit	36,284	10	17	L
1972*	11-3	AFC Divisional Playoff	12/23/72	Oakland	50,327	13	7	W
		AFC Championship	12/31/72	Miami	50,845	17	21	Ĺ
1973	10-4	AFC Divisional Playoff	12/22/73	at Oakland	52,646	14	33	Ĺ
1974*+	10-3-1	AFC Divisional Playoff	12/22/74	Buffalo	49,841	32	14	w
1374	10-5-1	AFC Championship	12/29/74	at Oakland	53,800	24	13	w
		Super Bowl IX	1/12/75	Minnesota	80,997	16	6	w
1975*+	12-2	•	12/27/75	Baltimore		28	10	w
1975 +	12-2	AFC Champional Playoff			49,557			
		AFC Championship	1/4/76	Oakland	50,609	16	10	W
4070*	40.4	Super Bowl X	1/18/76	Dallas	80,187	21	17	W
1976*	10-4	AFC Divisional Playoff	12/19/76	at Baltimore	59,296	40	14	W
		AFC Championship	12/26/76	at Oakland	53,821	7	24	L
1977*	9-5	AFC Divisional Playoff	12/24/77	at Denver	75,059	21	34	L
1978*+	14-2	AFC Divisional Playoff	12/30/78	Denver	50,230	33	10	W
		AFC Championship	1/7/79	Houston	50,725	34	5	W
		Super Bowl XIII	1/21/79	Dallas	79,484	35	31	W
1979*+	12-4	AFC Divisional Playoff	12/30/79	Miami	50,214	34	14	W
		AFC Championship	1/6/80	Houston	50,475	27	13	W
		Super Bowl XIV	1/20/80	L.A. Rams	103,985	31	19	W
1982	6-3	AFC Wild Card	1/9/83	San Diego	53,546	28	31	L
1983*	10-6	AFC Divisional Playoff	1/1/84	at L.A. Raiders	90,380	10	38	L
1984*	9-7	AFC Divisional Playoff	12/30/84	at Denver	74,981	24	17	w
	• .	AFC Championship	1/6/85	at Miami	76,029	28	45	Ĺ
1989	9-7	AFC Wild Card Game	12/31/89	at Houston	58,306	26	23	OT W
1000	• • • • • • • • • • • • • • • • • • • •	AFC Divisional Playoff	1/7/90	at Denver	75,868	23	24	L
1992*	11-5	AFC Divisional Playoff	1/9/93	Buffalo	60,407	3	24	Ĺ
1993	9-7	AFC Wild Card Game	1/8/94	at Kansas City	75,868	24	27	OT L
				,		29		W
1994*	12-4	AFC Champional Playoff	1/7/95	Cleveland	58,185		9	
4005*	44.5	AFC Championship	1/15/95	San Diego	61,545	13	17	L
1995*+	11-5	AFC Divisional Playoff	1/6/96	Buffalo	50,072	40	21	W
		AFC Championship	1/14/96	Indianapolis	61,062	20	16	W
		Super Bowl XXX	1/28/96	Dallas	76,347	17	27	L
1996*	10-6	AFC Wild Card Game	12/29/96	Indianapolis	58,078	42	14	W
		AFC Divisional Playoff	1/5/97	at New England	60,188	3	28	L
1997*	11-5	AFC Divisional Playoff	1/3/98	New England	61,228	7	6	W
		AFC Championship	1/11/98	Denver	61,382	21	24	L
2001*	13-3	AFC Divisional Playoff	1/20/02	Baltimore	63,976	27	10	W
		AFC Championship	1/27/02	New England	64,704	17	24	L
2002#	10-5-1	AFC Wild Card Game	1/5/03	Cleveland	62,595	36	33	W
		AFC Divisional Playoff	1/11/03	at Tennessee	68,809	31	34	OT L
2004#	15-1	AFC Divisional Playoff	1/15/05	N.Y. Jets	64,915	20	17	OT W
		AFC Championship	1/23/05	New England	65,242	27	41	L
2005+	11-5	AFC Wild Card Game	1/8/06	at Cincinnati	65,870	31	17	w
2000		AFC Divisional Playoff	1/15/06	at Indianapolis	57,449	21	18	w
		AFC Championship Game	1/22/06	at Denver	76,174	34	17	w
		Super Bowl XL	2/5/06	Seattle	68,206	21	10	w
2007#	10-6	150111110 10	4.15.100		00.000			
		AFC Wild Card Game	1/5/08	Jacksonville	63,629	29	31	L
2008#+	12-4	AFC Divisional Playoff	1/11/09	San Diego	63,899	35	24	W
		AFC Championship Game	1/18/09	Baltimore	65,350	23	14	W
		Super Bowl XLIII	2/1/09	Arizona	70,774	27	23	W
2010#	12-4	AFC Divisional Playoff	1/15/11	Baltimore	64,879	31	24	W
		AFC Championship Game	1/23/11	New York Jets	66,662	24	19	W
		Super Bowl XLV	2/6/11	Green Bay	103,219	25	31	L
2011	12-4	AFC Wild Card Game	1/8/12	at Denver	75,970	23	29	OT L
2014#	11-5	AFC Wild Card Game	1/3/15	Baltimore	62,780	17	30	L
2015	10-6	AFC Wild Card Game	1/9/16	at Cincinnati	63,257	18	16	W
		AFC Divisional Playoff	1/17/16	at Denver	79,956	23	16	Ĺ
2016#	11-5	AFC Wild Card Game	1/8/17	Miami	66,726	30	12	w
		AFC Divisional Playoff	1/15/17	at Kansas City	75,678	18	16	w
		AFC Championship Game	1/22/17	at New England	66,829	36	17	L
2017#	13-3	AFC Divisional Playoff	1/14/18	Jacksonville	64,524	42	45	Ĺ
2011#	10-0	AI O DIVISIONAL FLAYON	1/14/10	Jackson Mille	04,324	44	43	L

Bold = Win \*AFC Central Champion

#AFC North Champion

+AFC Champion

#### PLAYOFF BERTHS SINCE 1970 MERGER

1970 MERGER	
PITTSBURGH	28 27 24 24 23
DIVISION TITLES SINCE MERGER	1970
MERGER PITTSBURGH	23
MERGER  PITTSBURGH  Dallas	<b>23</b>
MERGER  PITTSBURGH  Dallas  New England	<b>23</b> 19
MERGER  PITTSBURGH Dallas New England San Francisco	<b>23</b> 19 19
MERGER  PITTSBURGH  Dallas  New England	23 19 19 19

#### POSTSEASON WINS SINCE 1970 MERGER

 Green Bay
 14

 Miami
 14

 Oakland
 13

PITTSBURGH	36
Dallas	33
New England	32
San Francisco	30
Denver	23
Green Bay	22
Oakland	22
Miami	20
N.Y. Giants	20
Washington	20

### STEELERS POSTSEASON EXPERIENCE

#### STEELERS WITH POSTSEASON EXPERIENCE AS STEELERS (47)

SILLLLING		<u>r U</u>	STOLAGON EXPERIENCE AS STELLERS (47)
21 games	(1)	-	QB Ben Roethlisberger
15 games	(1)	-	CB William Gay
11 games	(1)	-	G Ramon Foster
10 games	(1)	-	WR Antonio Brown
8 games	(1)	-	OT Marcus Gilbert
7 games	(7)	-	G David DeCastro, WR Darrius Heyward-Bey, S Mike Mitchell, LB Arthur Moats,
			C Maurkice Pouncey, DE Stephon Tuitt, LB Vince Williams
6 games	(8)	-	P Jordan Berry, K Chris Boswell, LB Bud Dupree, S Robert Golden,
			C/G Chris Hubbard, DT Daniel McCullers, TE Jesse James,
			OT Alejandro Villanueva
5 games	(2)	-	DE Cameron Heyward, RB Fitzgerald Toussaint
4 games	(13)	-	RB Le'Veon Bell, CB Artie Burns, WR Martavis Bryant, LB Anthony Chickillo,
			S Sean Davis, LB L.J. Fort, TE Xavier Grimble, DT Javon Hargrave,
			LB Tyler Matakevich, FB Roosevelt Nix, WR Eli Rogers, LB Sean Spence,
			DE L.T. Walton
1 game	(12)	-	CB Brian Allen, DE Tyson Alualu, LS Kameron Canaday, C/G B.J. Finney,
J	` ,		CB Joe Haden, CB Mike Hilton, QB Landry Jones, TE Vance McDonald,
			RB Stevan Ridley, WR JuJu Smith-Schuster, CB Cameron Sutton, LB T.J. Watt

#### STEELERS WITH POSTSEASON EXPERIENCE ON OTHER NFL TEAMS (7):

5 games	(1)	-	RB Stevan Ridley (New England)
- 3	( - /		

3 games (2) - TE Vance McDonald (San Francisco), S J.J. Wilcox (Dallas)

2 games (1) - RB Fitzgerald Toussaint (Baltimore)

1 game (3) - WR Darrius Heyward-Bey (Indianapolis), S Mike Mitchell (Carolina),

CB Coty Sensabaugh (N.Y. Giants)

#### **STEELERS WITH NO POSTSEASON EXPERIENCE (5):**

QB Joshua Dobbs, T Matt Feiler, T Jerald Hawkins, CB Mike Hilton, WR Justin Hunter,

#### **STEELERS WITH SUPER BOWL EXPERIENCE (4):**

3 games (1) - QB Ben Roethlisberger

2 games (1) - CB William Gay

1 game (2) - WR Antonio Brown, G Ramon Foster

#### **NOTES:**

- **C Maurkice Pouncey** (ankle) missed Super Bowl XLV and the 2011 AFC Wild Card Game, and he was on the team's Reserve/Injured List for the 2015 postseason (leg).
- **RB Le'Veon Bell** (knee) missed the 2014 AFC Wild Card Game and was on the team's Reserve/Injured List for the 2015 postseason (knee).
- WR Antonio Brown (concussion) missed the 2015 AFC Divisional Playoff.
- FB Roosevelt Nix (foot) was on the team's Reserve/Injured List for the 2015 postseason.
- WR Eli Rogers (foot) was on the team's Reserve/Injured List for the 2015 postseason.
- WR Martavis Bryant was on the team's Reserve/Suspended by Commissioner List for the 2016 postseason.
- **OT Jerald Hawkins** (shoulder) was on the team's Reserve/Injured List for the 2016 postseason.
- DE Cameron Heyward (pectoral) was on the team's Reserve/Injured List for the 2016 postseason.
- **S Robert Golden** (ankle) missed the 2016 AFC Wild Card Game.
- LB Anthony Chickillo (ankle) missed the 2016 Wild Card Game and 2016 AFC Divisional Playoff.
- RB Fitzgerald Toussaint (concussion) missed the 2016 AFC Divisional Playoff.

## INDIVIDUAL RECORDS

#### 

### **SCORING**

	SCORING
MOST TOTAL P	OINTS
CAREER	
102	Franco Harris (1972-83)
85	Jeff Reed (2003-10)
81	Roy Gerela (1972-78)
72	John Stallworth (1974-84)
68	Gary Anderson (1982-94)
GAME	
18	2 times, last time by Chris Boswell (1-15-17 at Kansas City)
16	Norm Johnson (1-6-96 vs. Buffalo)
14	Gary Anderson (12-31-89 at Houston)

#### **MOST TOUCHDOWNS**

17 Franco Harris (1972-83)
 12 John Stallworth (1974-84)
 10 Hines Ward (2001-11)
 9 Lynn Swann (1974-82)
 Jerome Bettis (1996-05)

#### **GAME**

3 Franco Harris (12-22-74 vs. Buffalo)

2 20 times, last time by Le'Veon Bell and Antonio Brown (1-14-18 vs. Jacksonville)

#### **MOST FIELD GOALS**

#### **CAREER**

Jeff Reed (2003-10)
 Roy Gerela (1972-78)
 Gary Anderson (1982-94)
 Chris Boswell (2015-17)

#### **GAME**

\*6 Chris Boswell (1-15-17 at Kansas City)

4 3 times, last time by Chris Boswell (1-9-16 at Cincinnati)

3 6 times, last time by Chris Boswell (1-17-16 at Denver)

#### MOST CONSECUTIVE FIELD GOALS MADE

### **CAREER**

15 Chris Boswell (1-9-16 at Cincinnati through 1-15-17 at Kansas City)

#### **LONGEST FIELD GOAL**

Gary Anderson (12-31-89 at Houston)
Norm Johnson (12-29-96 vs. Indianapolis)
Gary Anderson (12-31-89 at Houston)
Jeff Reed (1-22-06 at Denver)
Shaun Suisham (1-3-15 vs. Baltimore)
Chris Boswell (1-17-16 at Denver)
Norm Johnson (1-28-96 vs. Dallas)
Kris Brown (1-20-02 vs. Baltimore)
Jeff Reed (1-18-09 vs. Baltimore)

#### **MOST FIELD GOAL ATTEMPTS**

#### CAREER

26 Roy Gerela (1972-78)
19 Gary Anderson (1982-94)
18 Jeff Reed (2002-10)
15 Chris Boswell (2015-16)

#### **GAME**

6 Chris Boswell (1-15-17 at Kansas City)
4 7 times, last time by Chris Boswell (1-9-16 at Cincinnati)
3 10 times, last time by Chris Boswell (1-17-16

3 10 times, last time by Chris Boswell (1-17-16 at Denver)

#### **MOST EXTRA POINTS MADE**

#### **CAREER**

37 Jeff Reed (2003-10)36 Roy Gerela (1972-78)

#### **GAME**

6 Chris Boswell (1-14-18 vs. Jacksonville)

Roy Gerela (1-21-79 vs. Dallas)
 Jeff Reed (1-11-09 vs. San Diego)
 11 times, last time by Shaun Suisham (1-15-11 vs. Baltimore)

#### **MOST EXTRA POINT ATTEMPTS**

#### CAREER

42 Roy Gerela (1971-78)
 37 Jeff Reed (2002-2010)
 23 Gary Anderson (1982-94)

#### **GAME**

6 Chris Boswell (1-14-18 vs. Jacksonville)

Roy Gerela (1-21-79 vs. Dallas)
 Matt Bahr (12-30-79 vs. Miami)
 Jeff Reed (1-11-09 vs. San Diego)
 14 times, last time by Chris Boswell

(1-8-17 vs. Miami)

	RUSHING		
MOST YARDS	RUSHING	HIGHEST AVER	RAGE PER RUSH (Min. 20 Attempts)
CAREER		CAREER	• '
1,556	Franco Harris (1972-83)	7.1	Isaac Redman (2010-2011)
	,		
674	Jerome Bettis (1996-05)	6.3	Merril Hoge (1989-93)
480	Rocky Bleier (1972-79)	5.3	Terry Bradshaw (1972-82)
471	Willie Parker (2005-08)	5.2	Le'Veon Bell (2016-17)
424	Le'Veon Bell (2016-17)	5.2	Kordell Stewart (1995-2001)
		5.1	Frank Pollard (1982-84)
GAME		0.1	1 Tall (1002 01)
	Lellion Dell (4 45 47 et Kennes City)	LONGECT DUN	IC FROM CORIMMACE
170	Le'Veon Bell (1-15-17 at Kansas City)		IS FROM SCRIMMAGE
167	Le'Veon Bell (1-8-17 vs. Miami)	75	Willie Parker (2-5-06 vs. Seattle)
158	Franco Harris (1-12-75 vs. Minnesota)	50	Franco Harris (12-19-76 at Baltimore)
153	Franco Harris (12-27-75 vs. Baltimore)	49	Merril Hoge (12-31-89 at Houston)
146	Willie Parker (1-11-09 vs. San Diego)	45	Merril Hoge (1-7-90 at Denver)
133	Barry Foster (1-7-95 vs. Cleveland)	44	Martavis Bryant (1-9-16 at Cincinnati)
132	Franco Harris (12-19-76 at Baltimore)	40	2 times, last time by Martavis Bryant (1-17-16 at Denve
121	Rashard Mendenhall (1-23-11 vs. N.Y. Jets)		
	Isaac Redman (1-8-12 at Denver)		PASSING
120	Merril Hoge (1-7-90 at Denver)		PAGGING
	,	<b>MOST YARDS I</b>	PASSING
MOST RUSHIN	G ATTEMPTS	CAREER	
CAREER	O / II / E IIII   I O	5,256	Ben Roethlisberger (2004-17)
	France Harris (4070, 02)		
400	Franco Harris (1972-83)	3,833	Terry Bradshaw (1972-82)
199	Jerome Bettis (1996-05)	1,690	Neil O'Donnell (1992-95)
141	Rocky Bleier (1972-79)		
127	Willie Parker (2005-08)	GAME	
81	Le'Veon Bell (2016-17)	469	Ben Roethlisberger (1-14-18 vs. Jacksonville)
•		367	Tommy Maddox (1-5-03 vs. Cleveland)
GAME			
	5 11 1 (4 40 75 14)	349	Neil O'Donnell (1-15-95 vs. San Diego)
34	Franco Harris (1-12-75 vs. Minnesota)	339	Ben Roethlisberger (1-17-16 at Denver)
30	Le'Veon Bell (1-15-17 at Kansas City)	337	Ben Roethlisberger (1-5-08 vs. Jacksonville)
29	2 times, last time by Le'Veon Bell (1-8-17 vs.	334	Ben Roethlisberger (1-3-15 vs. Baltimore)
	Miami)	325	Terry Bradshaw (1-9-83 vs. San Diego)
28	Franco Harris (12-24-77 at Denver)	318	Terry Bradshaw (1-21-79 vs. Dallas)
27	6 times, last time by Rashard Mendenhall (1-23-11 vs.	314	Ben Roethlisberger (1-22-17 at New England)
21			
0.5	N.Y. Jets)	312	Mark Malone (1-6-85 at Miami)
25	4 times, last time by Jerome Bettis (1-3-98 vs. New		
	England)	MOST PASSING	G ATTEMPTS
		CAREER	
MOST RUSHIN	G TOUCHDOWNS	676	Ben Roethlisberger (2004-17)
CAREER		456	Terry Bradshaw (1972-82)
16	Franco Harris (1972-83)	273	Neil O'Donnell (1992-95)
	,	142	,
9	Jerome Bettis (1996-05)		Kordell Stewart (1995-2001)
4	Rocky Bleier (1972-79)	89	Tommy Maddox (2002)
	Bam Morris (1994-95)		
	Kordell Stewart (1995-2001)	GAME	
	Amos Zereoue (2001-02)	58	Ben Roethlisberger (1-14-18 vs. Jacksonville)
	Rashard Mendenhall (2010)	54	Neil O'Donnell (1-15-95 vs. San Diego)
	radiara Monadiman (2010)	49	Neil O'Donnell (1-28-96 vs. Dallas)
04145			
GAME		48	Tommy Maddox (1-5-03 vs. Cleveland)
3	Franco Harris (12-22-74 vs. Buffalo)	47	Ben Roethlisberger (1-22-17 at New England)
2	12 times, last time by Le'Veon Bell (1-8-17 vs.	45	Ben Roethlisberger (1-3-15 vs. Baltimore)
	Miami) (	42	3 times, last time by Ben Roethlisberger (1-5-08 vs.
	,		Jacksonville)
		41	2 times, last time by Tommy Maddox (1-11-03 at
			Tennessee)
			1011103366)

#### **MOST PASSES COMPLETED** CAREER 422 Ben Roethlisberger (2004-17) 261 Terry Bradshaw (1972-82) 158 Neil O'Donnell (1992-95) 69 Kordell Stewart (1995-2001) 51 Tommy Maddox (2002) **GAME** 29 Ben Roethlisberger (1-14-18 vs. Jacksonville) Neil O'Donnell (1-15-95 vs. San Diego) 32 2 times, last time by Ben Roethlisberger (1-22-17 31 at New England) 30 Tommy Maddox (1-5-03 vs. Cleveland) 29 Ben Roethlisberger (1-5-08 vs. Jacksonville) 28 2 times, last time by Neil O'Donnell (1-28-96 vs. Dallas) 25 2 times, last time by Ben Roethlisberger (2-6-11 vs. Green Bay)

#### MOST CONSECUTIVE PASSES COMPLETED

- 14 2 times, last time by Ben Roethlisberger (1-14-18 vs. Jacksonville)
- 13 Ben Roethlisberger (1-22-17 at New England)

#### **LONGEST PASS COMPLETIONS**

76t	Terry Bradshaw to Frank Lewis (12-19-76 at Baltimore)
75t	Terry Bradshaw to John Stallworth (1-21-79 vs.
	Dallas)
73t	Terry Bradshaw to John Stallworth (1-20-80 vs. L.A. Rams)
65t	Ben Roethlisberger to Santonio Holmes (1-18-09 vs.
	Baltimore)
64t	Terry Bradshaw to Lynn Swann (1-18-76 vs. Dallas)
62t	Ben Roethlisberger to Antonio Brown (1-8-17 vs. Miami)

#### **HIGHEST COMPLETION PERCENTAGE**

CAREER (M	in. 50 Pass Attempts)
62.4%	Ben Roethlisberger (422-676, 2004-17)
58.0%	Mike Tomczak (29-50, 1994-97)
57.9%	Neil O'Donnell (133-232, 1992-95)
57.3%	Tommy Maddox (51-89, 2002)
57.2%	Terry Bradshaw (261-456, 1972-82)
`	15 Pass Attempts)

77.8%	Terry Bradshaw (14-18, 12-19-76 at Baltimore)
73.7%	Ben Roethlisberger (14-19, 1-8-06 at Cincinnati)
72.4%	Ben Roethlisberger (21-29, 1-22-06 at Denver)
72.2%	Ben Roethlisberger (13-18, 1-8-17 vs. Miami)
71.8%	Terry Bradshaw (28-39, 1-9-83 vs. San Diego)

MOST TOUCHDO	JWN PASSES
CAREER	
30	Ben Roethlisberger (2004-17)
	Terry Bradshaw (1972-82)
9	Neil O'Donnell (1992-95)
GAME	
5	Ben Roethlisberger (1-14-18 vs. Jacksonville)
4	Terry Bradshaw (1-21-79 vs. Dallas)
3	Terry Bradshaw (12-19-76 at Baltimore)
	Mark Malone (1-6-85 at Miami)
	Neil O'Donnell (1-8-94 at Kansas City)
	Tommy Maddox (1-5-03 vs. Cleveland)

### MOST PASSES HAD INTERCEPTED

24	Ben Roethlisberger (2004-16)
GAME 3	10 times, last time by Ben Roethlisberger (1-5-08 v

Terry Bradshaw (1972-82)

Ben Roethlisberger (1-8-06 at Cincinnati)

#### **RECEIVING**

### **MOST RECEPTIONS**

**CAREER** 

26

CAREER	
88	Hines Ward (2001-11)
57	John Stallworth (1974-84)
51	Antonio Brown (2010-17)
	Franco Harris (1972-83)
49	Heath Miller (2005-15)
48	Lynn Swann (1974-82)
43	Ernie Mills (1992-96)
	, ,

Jacksonville)

#### **GAME**

11	Franco Harris (1-9-83 vs.San Diego)
	Hines Ward (1-5-03 vs. Cleveland)
10	Vance McDonald (1-14-18 vs. Jacksonville)
	John Stallworth (12-30-78 vs. Denver)
	Andre Hastings (1-28-96 vs. Dallas)
	Hines Ward (1-15-05 vs. N.Y. Jets)
	Hines Ward (1-5-08 vs. Jacksonville)
9	Le'Veon Bell (1-14-18 vs. Jacksonville)
	Santonio Holmes (2-1-09 vs. Arizona)
	Miles Melloss (O.C. 11 vs. Cross Davi

Mike Wallace (2-6-11 vs. Green Bay)
Antonio Brown (1-3-15 vs. Baltimore)
Martavis Bryant (1-17-16 at Denver)

MOST YARDS	RECEIVING		SPECIAL TEAMS
CAREER			
1,181	Hines Ward (2001-11)	MOST PUNTS	
1,054	John Stallworth (1974-84)	CAREER	
907	Lynn Swann (1974-82)	49	Bobby Walden (1972-76)
837	Antonio Brown (2010-17)	36	Josh Miller (1996-2001)
587	Heath Miller (2005-15)	26	Craig Colquitt (1978-84)
	Ernie Mills (1992-96)		Chris Gardocki (2004-05)
504	Franco Harris (1972-83)	22	Jordan Berry (2015-17)
378	Plaxico Burress (2001-04)		
		GAME	
GAME		9	2 times, last time by Josh Miller (1-3-98 vs. New England)
161	Lynn Swann (1-18-76 vs. Dallas)	8	Craig Colquitt (1-1-84 at Los Angeles Raiders)
156	John Stallworth (12-30-78 vs. Denver)	7	Jordan Berry (1-9-16 at Cincinnati)
154	Martavis Bryant (1-17-16 at Denver)		Mitch Berger (1-18-09 vs. Baltimore)
135	Hines Ward (1-5-08 vs. Jacksonville)		Bobby Walden (12-26-76 at Oakland)
132	Antonio Brown (1-14-18 vs. Jacksonville)		Bobby Walden (1-12-75 vs. Minnesota)
131	Santonio Holmes (2-1-09 vs. Arizona)	6	Mark Royals (1-8-94 at Kansas City)
124	Antonio Brown (1-8-17 vs. Miami)		Bobby Walden (12-23-72 vs. Oakland)
	Lynn Swann (1-21-79 vs. Dallas)		Josh Miller (1-20-02 vs. Baltimore)
123	Hines Ward (2-5-06 vs. Seattle)		Josh Miller (1-27-02 vs. New England)
121	John Stallworth (1-20-80 vs. Los Angeles Rams)		Tom Rouen (1-11-03 at Tennessee)
119	Antonio Brown (1-9-16 at Cincinnati)		Jordan Berry (1-17-16 at Denver)
117	Ernie Mills (1-7-95 vs. Cleveland)		,
	Antonio Brown (1-3-15 vs. Baltimore)	<b>HIGHEST PUNT</b>	ING AVERAGE
	,	CAREER (	Min. 10 Punts)
MOST TOUCHE	DOWNS RECEIVING	47.4	Jeremy Kapinos (2010-11)
CAREER		42.9	Chris Gardocki (2004-05)
12	John Stallworth (1974-84)	42.5	Mitch Berger (2008)
10	Hines Ward (2001-11)	42.1	Craig Colquitt (1978-84)
9	Lynn Swann (1974-82)	42.0	Josh Miller (1996)
4	Antonio Brown (2010-17)		,
	Heath Miller (2005-15)	GAME (Min	n. 3 Punts)
3	Martavis Bryant (2014-15, '17)	51.3 `	Bobby Walden (12-31-72 vs. Miami)
	Santonio Holmes (2007-08)	51.0	2 times, last time by Jeremy Kapinos (2-6-11 vs. Green
	Plaxico Burress (2001-2004)		Bay)
	,	40.7	01.0 1 1.0 5 00 0 11.1

#### **GAME**

2 6 times, last time by Antonio Brown (1-14-18 vs. Jacksonville)

### MOST CONSECUTIVE GAMES WITH A RECEPTION

John Stallworth (12-29-74 at Oakland to 1-6-85 at Miami)
 Hines Ward (1-20-02 vs. Baltimore – 2-6-11 vs. Green Bay)
 Lynn Swann (12-27-75 vs. Baltimore to 1-9-83 vs. San Diego)

# 48.2 B

48.7

48.6

66	Craig Colquitt (1-6-80 vs. Houston)
62	Jeremy Kapinos (1-8-12 at Denver)
61	Bobby Walden (12-23-72 vs. Oakland)
60	2 times, last time by Chris Gardocki (2-5-06 vs. Seattle)
59	2 times, last time by Josh Miller (12-29-96 vs. Indianapolis)
56	Jeremy Kapinos (2-6-11 vs. Green Bay)
55	4 times, last time by Jeremy Kapinos (1-15-11 vs. Baltimore)

Chris Gardocki (2-5-06 vs. Seattle)

Jeremy Kapinos (1-15-11 vs. Baltimore)

Bobby Walden (12-23-72 vs. Oakland)

#### **MOST PUNT RETURNS LONGEST PUNT RETURNS CARER** 67t Santonio Holmes (1-11-09 vs. San Diego) Antwaan Randle El (1-5-03 vs. Cleveland) 26 Antwaan Randle El (2002-10) 66t 23 Theo Bell (1976-79) 58 Will Blackwell (1-3-98 vs. New England) 14 Glen Edwards (1972-77) 35 Troy Edwards (1-20-02 vs. Baltimore) 12 Lynn Swann (1974-82) 33 Andre Hastings (1-14-96 vs. Indianapolis) Antonio Brown (2010-16) 31 Jahine Arnold (12-29-96 vs. Indianapolis) 30 Theo Bell (1-7-79 vs. Houston) **GAME** Theo Bell (1-7-79 vs. Houston) MOST KICKOFF RETURNS 5 4 times, last time by Antwaan Randle El (1-15-06 at CAREER Indianapolis) Ernie Mills (1992-96) 17 4 8 times, last time by Markus Wheaton (1-17-16 at 16 Larry Anderson (1978-79) 13 Antonio Brown (2010-16) Denver) Ike Taylor (2004-2014) 11 MOST YARDS PUNT RETURNS 10 Rod Woodson (1989-96) **CAREER** Antwaan Randle El (2002-10) 288 Antwaan Randle El (2002-10) 195 Theo Bell (1976-79) **GAME** 133 Glen Edwards (1972-77) 5 times, last time by Najeh Davenport (1-5-08 vs. 5 111 Jahine Arnold (1996) Jacksonville) 103 Santonio Holmes (2007-08) 4 13 times, last by Antonio Brown (2-6-11 vs. Green **GAME MOST KICKOFF RETURN YARDS** 91 Theo Bell (1-7-79 vs. Houston) 78 Will Blackwell (1-3-98 vs. New England) **CAREER** 77 2 times, last time by Antwaan Randle El (1-5-03 vs. 387 Larry Anderson (1978-79) 354 Cleveland) Ernie Mills (1992-96) 73 Santonio Holmes (1-11-09 vs. San Diego) 257 Antonio Brown (2010-16) 65 Troy Edwards (1-20-02 vs. Baltimore) 53 Andre Hastings (1-14-96 vs. Indianapolis) **GAME** 50 Antwaan Randle El (1-15-06 at Indianapolis) 162 Larry Anderson (1-20-80 vs. Los Angeles Rams) 106 Rich Erenberg (1-6-85 at Miami) MOST TOUCHDOWNS PUNT RETURNS 99 Ernie Mills (1-5-97 at New England) 96 Ernie Mills (1-14-96 vs. Indianapolis) **CAREER** Antwaan Randle El (2002-10) 88 Antonio Brown (2-6-11 vs. Green Bay) Santonio Holmes (2007-08) 86 2 times, last time by Lee Mays (1-11-03 at Tennessee) 85 Antonio Brown (1-15-11 vs. Baltimore) **GAME** MOST TOUCHDOWNS / KICKOFF RETURNS Antwaan Randle El (1-5-03 vs. Cleveland) **CAREER** Santonio Holmes (1-11-09 vs. San Diego) 0 HIGHEST PUNT RETURN AVERAGE **CAREER (Min. 10 Punt Returns) GAME** 11.1 Jahine Arnold (1996) Antwaan Randle El (2002-10) HIGHEST AVERAGE PER KICKOFF RETURN 9.5 Glen Edwards (1972-77) Theo Bell (1976-79) 8.5 CAREER (Min. 10 Kickoff Returns) 7.7 Lynn Swann (1974-82) 24.2 Larry Anderson (1978-79) 6.2 Rod Woodson (1989-96) 20.8 Ernie Mills (1992-96) 19.8 Antonio Brown (2010-16) **GAME (Min. 3 Punt Returns)** 18.3 Antwaan Randle-El (2002-10) 19.5 Will Blackwell (1-3-98 vs. New England) 18.0 Ike Taylor (2004-14) 19.3 Antwaan Randle-El (1-5-03 vs. Cleveland) 17.7 Andre Hastings (1-14-96 vs. Indianapolis) GAME (Min. 3 Kickoff Returns) 16.3 Troy Edwards (1-20-02 vs. Baltimore) 32.4 Larry Anderson (1-20-80 vs. Los Angeles Rams) 15.4 Jahine Arnold (12-29-96 vs. Indianapolis) 27.0 Lee Mays (1-11-03 at Tennessee) 25.7 Steve Davis (12-22-03 at Oakland) 25.3 Steve Davis (12-29-74 at Oakland)

#### LONGEST KICKOFF RETURNS

- 45 Larry Anderson (1-20-80 vs. Los Angeles Rams)
- 38 Antonio Brown (2-6-11 vs. Green Bay)
- 36 Ernie Mills (1-5-97 at New England) Ike Taylor (1-8-06 at Cincinnati)

#### INTERCEPTIONS

#### **MOST INTERCEPTIONS**

#### **CAREER**

3

- 5 Jack Ham (1972-82)
  - Mike Wagner (1972-78)
- 4 Mel Blount (1972-83)
  - Levon Kirkland (1992-97)
  - Glen Edwards (1972-77)
    - Chad Scott (1997-2004) Troy Polamalu (2004-14)
    - Ike Taylor (2004-14)

**GAME** 

- 2 Jack Ham (12-29-74 at Oakland)
  - Mike Wagner (1-4-76 vs. Oakland)
  - Brent Alexander (1-20-02 vs. Baltimore)

#### **MOST INTERCEPTION RETURN YARDS**

#### **CAREER**

- 100 James Harrison (2002, 2004-12, 2014-16)
- 91 Mike Wagner (1972-78)
- 89 Glen Edwards (1972-77)
- 72 J.T. Thomas (1973-79)
- 59 Mel Blount (1972-83)
- 58 Troy Polamalu (2004-14)
- 56 lke Taylor (2004-14)

#### **GAME**

- 100 James Harrison (2-1-09 vs. Arizona)
- 40 Troy Polamalu (1-18-09 vs. Baltimore)
- 37 J.T. Thomas (12-29-74 at Oakland)
- 35 Antwon Blake (1-9-16 at Cincinnati)
- Glen Edwards (1-18-76 vs. Dallas)
  - Mike Wagner (1-4-76 vs. Oakland)
  - J.T. Thomas (1-18-76 vs. Dallas)
- 32 Brent Alexander (1-20-02 vs. Baltimore)
- 31 lke Taylor (1-5-08 vs. Jacksonville)
- 28 Eric Williams (12-30-84 at Denver)
  - Glen Edwards (12-31-72 vs. Miami)

### **MOST TOUCHDOWNS / INTERCEPTION RETURNS**

#### **CAREER**

- 1 James Harrison (2002, 2004-12, 2014-16)
  - Troy Polamalu (2004-14)

#### **GAME**

- 1 James Harrison (2-1-09 vs. Arizona)
  - Troy Polamalu (1-18-09 vs. Baltimore)

#### LONGEST INTERCEPTION RETURNS

- 100t James Harrison (2-1-09 vs. Arizona)
- 40t Troy Polamalu (1-18-09 vs. Baltimore)
- 37 J.T. Thomas (12-29-74 at Oakland)
- 35 3 times, last time by Antwon Blake (1-9-16 at
  - Cincinnati)
- 32 Brent Alexander (1-20-02 vs. Baltimore)
- 31 lke Taylor (1-5-08 vs. Jacksonville)

## **TEAM RECORDS**

### **SCORING**

#### MOST POINTS SCORED

- 42 2 times, last time vs. Jacksonville (1-14-18)
- 40 2 times, last time vs. Buffalo (1-6-96)
- 36 vs. Cleveland (1-5-03)
- 35 2 times, last time vs. San Diego (1-11-09)
- 34 3 times, last time at Denver (1-22-06)

#### MOST POINTS SCORED BY OPPONENT

- 45 2 times, last time vs. Jacksonville (1-14-18)
- 41 vs. New England (1-23-05)
- 38 at Los Angeles Raiders (1-1-84)
- 36 at New England (1-22-17)
- 34 2 times, last time at Tennessee (1-11-03)
- 2 times, last time vs. Cleveland (1-5-03)

#### **FEWEST POINTS SCORED**

- 3 2 times, last time at New England (1-5-97)
- 7 2 times, last time vs. New England (1-3-98)
- 10 at Los Angeles Raiders (1-1-84)
- 13 2 times, last time vs. San Diego (1-15-95)
- 14 at Oakland (12-22-73)

#### **FEWEST POINTS SCORED BY OPPONENT**

- 5 vs. Houston (1-7-79)
- 6 2 times, last time vs. New England (1-3-98)
- 7 vs. Oakland (12-23-72)
- 9 vs. Cleveland (1-7-95)
- 10 5 times, last time vs. Seattle (2-5-06)

#### MOST POINTS SCORED BY BOTH TEAMS

- 87 vs. Jacksonville (1-14-18, Jax. 45, Pitt. 42)
- 73 at Miami (1-6-85, Mia. 45, Pitt. 28)
- 69 vs. Cleveland (1-5-03, Pitt. 36, Cle. 33)
- 68 vs. New England (1-23-05, N.E. 41, Pitt. 27)
- 66 vs. Dallas (1-21-79, Pitt. 35, Dal. 31)

## FEWEST POINTS SCORED BY BOTH TEAMS

- 13 vs. New England (1-3-98, Pitt. 7, NE 6)
- 20 at Oakland (12-23-72, Pitt. 13, Oak. 7)
- 22 vs. Minnesota (1-12-75, Pitt. 16, Minn. 6)
- 26 vs. Oakland (1-4-76, Pitt. 16, Oak. 10)
- 27 vs. Buffalo (1-9-93, Buff. 24, Pitt. 3)

#### MOST TOUCHDOWNS SCORED

- 6 vs. Jacksonville (1-4-18)
- 5 6 times, last time vs. San Diego (1-11-09)
- 4 13 times, last time vs. Miami (1-8-17)
- 3 15 times, last time vs. Green Bay (2-6-11)

#### MOST TOUCHDOWNS SCORED BY OPPONENT

- 6 2 times, last time vs. Jacksonville (1-14-18)
- 5 2 times, last time vs. New England (1-23-05)
- 4 9 times, last time at New England (1-22-17)
- 3 13 times, last time vs. Baltimore (1-3-15)

#### MOST TOUCHDOWNS RUSHING

- 5 vs. Indianapolis (12-29-96)
- 3 5 times, last time vs. San Diego (1-11-09)
- 2 17 times, last time vs. Miami (1-8-17)

#### MOST TOUCHDOWNS RUSHING BY OPPONENT

- 4 2 times, last time vs. Jacksonville (1-14-18)
- 3 at New England (1-5-97)
- 2 10 times, last time vs. Baltimore (1-18-09)

#### MOST TOUCHDOWNS PASSING

- 5 vs. Jacksonville (1-14-18)
- 4 vs. Dallas (1-21-79)
- 3 5 times, last time at Cincinnati (1-8-06)
- 2 17 times, last time vs. Miami (1-8-17)

#### MOST TOUCHDOWNS PASSING BY OPPONENT

- 4 at Miami (1-6-85)
- 3 7 times, last time at New England (1-22-17)
- 2 16 times, last time vs. Baltimore (1-3-15)

#### MOST DEFENSIVE TOUCHDOWNS

1 6 times, last time vs. N.Y. Jets (1-23-11)

#### MOST DEFENSIVE TOUCHDOWNS BY OPPONENT

1 11 times, last time vs. Green Bay (2-6-11)

#### MOST PATS/ATTEMPTS

- 6/6 vs. Jacksonville (1-14-18)
- 5/5 4 times, last time vs. San Diego (1-11-09)
- 4/4 14 times, last time vs. Miami (1-8-17)

#### **MOST PATS/ATTEMPTS BY OPPONENT**

- 6/6 2 times, last time vs. Jacksonville (1-14-18)
- 5/5 2 times, last time vs. New England (1-23-05)
- 4/4 7 times, last time vs. Green Bay (2-6-11)

#### **MOST FIELD GOALS MADE**

- 6 at Kansas City (1-15-17)
- 4 4 times, last time at Cincinnati (1-9-16)
- 3 5 times, last time at Denver (1-17-16)

#### MOST FIELD GOALS MADE BY OPPONENT

- 5 at Denver (1-17-16)
- 4 at Oakland (12-22-73)
- 3 4 times, last time vs. Baltimore (1-3-15)

### **FIRST DOWNS**

#### **MOST FIRST DOWNS**

- 30 vs. Cleveland (1-5-03)
- 29 2 times, last time at Baltimore (12-19-76)
- 28 vs. Jacksonville (1-14-18)
- 27 vs. Miami (12-30-79)
- 26 vs. San Diego (1-9-83)
- 25 2 times, last time vs. Dallas (1-28-96)

#### MOST FIRST DOWNS BY OPPONENT

- 29 2 times, last time at Tennessee (1-11-03)
- 28 2 times, last time at Kansas City (OT) (1-8-94)
- 26 at New England (1-22-17)
- 24 2 times, last time at L.A. Raiders (1-1-84)
- 23 2 times, last time vs. Arizona (2-1-09)
- 22 2 times, last time vs. Jacksonville (1-14-18)

#### MOST FIRST DOWNS BY BOTH TEAMS

- 55 vs. San Diego (1-9-83, S.D. 29, Pitt. 26)
- 51 vs. Cleveland (1-5-03, Pitt. 30, Clev. 21)
- 3 times, last time vs. Jacksonville

(1-14-18, Pitt. 28, Jax. 22)

- 49 at Kansas City (OT) (1-8-94, K.C. 28, Pitt. 21)
- 48 at New England (1-22-17, N.E. 26, Pitt. 22)
- 46 vs. Denver (1-11-98, Den. 23, Pitt. 23)
- 45 at Baltimore (12-19-76, Pitt. 26, Balt. 19)

#### **FEWEST FIRST DOWNS**

- 11 vs. Baltimore (1-18-09)
- 12 at New England (1-5-97)
- 4 times, last time at Oakland (12-26-76)
- 14 vs. Seattle (2-5-06)
- 15 at Oakland (12-22-73)

#### **FEWEST FIRST DOWNS BY OPPONENT**

- 7 vs. Baltimore (1-20-02)
- 8 vs. Indianapolis (12-29-96)
- 9 vs. Minnesota (1-12-75)
- 10 3 times, last time vs. Cleveland (1-7-95)
- 11 vs. Houston (1-6-80)

#### MOST FIRST DOWNS RUSHING

- 18 vs. Buffalo (12-22-74)
- 16 vs. Indianapolis (12-29-96)
- 14 vs. Miami (12-30-79), vs. Cleveland (1-7-95)
- 13 vs. Baltimore (12-27-75)

#### MOST FIRST DOWNS RUSHING BY OPPONENT

- 14 at Oakland (12-22-73)
- 13 at Los Angeles Raiders (1-1-84)
- 11 vs. Miami (12-31-72)
- 10 2 times, last time at Tennessee (1-11-03)

### FEWEST FIRST DOWNS RUSHING

- 1 vs. Baltimore (1-18-09)
- 2 vs. Dallas (1-21-79)
- 3 3 times, last time at New England (1-22-17)
- 4 6 times, last time vs. Jacksonville (1-14-18)

#### FEWEST FIRST DOWNS RUSHING BY OPPONENT

- 0 3 times, last time vs. Baltimore (1-20-02)
- 1 3 times, last time vs. Miami (1-8-17)
- 2 7 times, last time vs. N.Y. Jets (1-23-11)
- 3 3 times, last time vs. Cleveland (1-7-95)

#### MOST FIRST DOWNS PASSING

- 24 vs. Cleveland (1-5-03)
- 23 vs. Jacksonville (1-14-18)
- 19 vs. San Diego (1-9-83)
- 18 at New England (1-22-17)
- 17 2 times, last time vs. Jacksonville (1-5-08)

### MOST FIRST DOWNS PASSING BY OPPONENT

- 20 vs. Arizona (2-1-09)
- 19 2 times, last time at Kansas City (OT) (1-8-94)
- 4 times, last at Tennessee (1-11-03)
- 17 at New England (1-22-17)
- 16 vs. Miami (1-8-17)

#### **FEWEST FIRST DOWNS PASSING**

- 3 vs. Baltimore (12-27-75)
- 4 vs. Minnesota (1-12-75)
- 6 3 times, last time vs. Dallas (1-18-76)

#### FEWEST FIRST DOWNS PASSING BY OPPONENT

- 3 vs. Houston (1-7-79)
- 4 3 times, last time vs. Baltimore (12-27-75)
- 5 2 times, last time vs. Jacksonville (1-5-08)

#### MOST FIRST DOWNS BY PENALTY (BENEFITING STEELERS)

- 5 3 times, last time at Cincinnati (1-9-16)
- 4 3 times, last time vs. N.Y. Jets (1-23-11)
- 3 6 times, last time vs. Miami (1-8-17)

#### MOST FIRST DOWNS BY PENALTY (BENEFITING OPPONENT)

- 4 2 times, last time vs. San Diego (1-9-83)
- 3 7 times, last time at Kansas City (1-15-17)
- 2 18 times, last time vs. Baltimore (1-15-11)

## **NET YARDS**

#### **MOST NET YARDS GAINED**

- 545 vs. Jacksonville (1-14-18)
- 526 at Baltimore (12-19-76)
- 455 at Miami (1-6-85)
- 438 vs. Buffalo (12-22-74)
- 432 vs. Cleveland (1-5-03)

### **MOST NET YARDS GAINED BY OPPONENT**

- 569 at Miami (1-6-85)
- 479 vs. San Diego (1-9-83)
- 447 2 times, last time at Denver (1-8-12)
- 431 at New England (1-22-17)
- 430 at Tennessee (1-11-03)

### **FEWEST NET YARDS GAINED**

- 213 at New England (1-5-97)
- 223 at Oakland (12-22-73)
- 237 at Oakland (12-26-76)
- 240 vs. Buffalo (1-9-93)
- 250 vs. Miami (12-31-72)

#### **FEWEST NET YARDS GAINED BY OPPONENT**

- 119 vs. Minnesota (1-12-75)
- 126 vs. Baltimore (1-15-11)
- 142 vs. Houston (1-7-79)
- 146 vs. Indianapolis (12-29-96)
- 150 vs. Baltimore (1-20-02)

### **TOTAL PLAYS**

#### **MOST TOTAL PLAYS**

- 84 vs. Dallas (1-28-96)
- 80 2 times, last time vs. San Diego (1-15-95)
- 78 2 times, last vs. Jacksonville (1-14-18)
- 76 at Denver (12-24-77)
- 74 3 times, last vs. Jacksonville (1-5-08)

#### MOST TOTAL PLAYS BY OPPONENT

- 82 at Tennessee (OT) (1-11-03)
- 81 at Kansas City (OT) (1-8-94)
- 77 vs. Seattle (2-5-06)
- 76 vs. Oakland (1-4-76)
- 74 at Oakland (12-22-73)

#### **FEWEST TOTAL PLAYS**

- at Oakland (12-22-73)
- 48 vs. Miami (12-31-72)
- 54 vs. Miami (1-8-17)
- 56 2 times, last time vs. Seattle (2-5-06)
- 58 3 times, last time vs. Arizona (2-1-09)

### **FEWEST TOTAL PLAYS BY OPPONENT**

- 47 3 times, last time vs. San Diego (1-15-95)
- 49 at Kansas City (1-15-17)
- 3 times, last time vs. San Diego (1-11-09)
- 51 vs. Baltimore (1-20-02)
- 52 3 times, last time vs. Indianapolis (12-29-96)

## **RUSHING**

### MOST YARDS GAINED RUSHING

- 249 vs. Minnesota (1-12-75)
- 238 vs. Cleveland (1-7-95)
- 235 vs. Buffalo (12-22-74)
- 231 vs. Indianapolis (12-29-96)
- 225 at Baltimore (12-19-76)

#### MOST YARDS GAINED RUSHING BY OPPONENT

- 232 at Oakland (12-22-73)
- 194 at New England (1-5-97)
- 193 vs. Miami (12-31-72)
- 188 at Los Angeles Raiders (1-1-84)
- 169 vs. Buffalo (1-9-93)

#### **FEWEST YARDS GAINED RUSHING**

- 43 vs. Jacksonville (1-5-08)
- 52 vs. Baltimore (1-18-09)
- 54 at New England (1-22-17)
- 58 2 times, last time vs. Arizona (2-1-09)
- 65 at Oakland (12-22-73)

#### FEWEST YARDS GAINED RUSHING BY OPPONENT

- 15 vs. San Diego (1-11-09)
- 17 vs. Minnesota (1-12-75)
- 22 vs. Baltimore (1-20-02)
- 24 vs. Houston (1-6-80)
- 25 vs. Miami (12-30-79)
- 29 at Oakland (12-29-74)

#### MOST RUSHING ATTEMPTS

- 57 vs. Minnesota (1-12-75)
- 3 times, last time vs. Cleveland (1-7-95)
- 50 at Oakland (12-29-74)
- 49 vs. Baltimore (1-20-02)
- 47 vs. Houston (1-7-79)

#### MOST RUSHING ATTEMPTS BY OPPONENT

- 55 at Oakland (12-22-73)
- 51 at Oakland (12-26-76)
- 49 vs. Miami (12-31-72)
- 41 vs. Baltimore (12-27-75)
- 39 vs. Buffalo (1-9-93)

#### **FEWEST RUSHING ATTEMPTS**

- 18 vs. Jacksonville (1-14-18)
- 19 2 times, last time vs. Denver (1-17-06)
- 4 times, last time at New England (1-22-17)
- 21 at Oakland (12-26-76)
- 22 vs. New England (1-27-02)

#### **FEWEST RUSHING ATTEMPTS BY OPPONENT**

- 11 2 times, last time vs. San Diego (1-11-09)
- 12 vs. Arizona (2-1-09)
- 13 vs. Green Bay (2-6-11)
- 14 2 times, last time at Kanas City (1-15-17)

### **PASSING**

#### MOST NET YARDS GAINED PASSING

- 462 vs. Jacksonville (1-14-18)
- 349 vs. San Diego (1-15-95)
- 343 vs. Cleveland (1-5-03)
- 325 vs. San Diego (1-9-83)
- 319 vs. Baltimore (1-3-15)

#### MOST NET YARDS GAINED PASSING BY OPPONENT

- 435 at Miami (1-6-85)
- 409 vs. Cleveland (1-5-03)
- 2 times, last time at New England (1-22-17)
- 333 vs. San Diego (1-9-83)
- 331 at Tennessee (1-11-03)

#### **FEWEST NET YARDS GAINED PASSING**

- 43 vs. Philadelphia (12-21-47)
- 76 vs. Baltimore (12-27-75)
- 84 vs. Minnesota (1-12-75)
- 90 at New England (1-5-97)
- 95 at Oakland (12-29-74)

#### FEWEST NET YARDS GAINED PASSING BY OPPONENT

- 63 at Oakland (12-26-76)
- 70 vs. Houston (1-7-79)
- 72 vs. Baltimore (12-27-75)
- 78 vs. Oakland (12-23 72)
- 91 vs. Baltimore (1-15-11)

#### **MOST PASS ATTEMPTS**

- vs. Jacksonville (1-14-18)
- 54 vs. San Diego (1-15-95)
- 49 vs. Dallas (1-28-96)
- 48 2 times, last time vs. Baltimore (1-3-15)
- 47 at New England (1-22-17)

#### MOST PASS ATTEMPTS BY OPPONENT

- 49 vs. Seattle (2-5-06)
- 48 at Houston (OT) (12-31-89)
- 45 at Tennessee (1-11-03)
- 44 2 times, last time vs. New England (1-3-98)
- 43 2 times, last time vs. Arizona (2-1-09)

#### **FEWEST PASS ATTEMPTS**

- 13 vs. Baltimore (12-27-75)
- 14 vs. Minnesota (1-12-75)
- 17 at Oakland (12-29-74)
- 18 2 times, last time vs. Miami (1-8-17)
- 19 3 times, last time vs. N.Y. Jets (1-23-11)

#### **FEWEST PASS ATTEMPTS BY OPPONENT**

- 16 2 times, last time at Oakland (12-26-76)
- 17 at Oakland (12-22-73)
- 18 vs. Philadelphia (12-21-47)
- 20 at Denver (1-7-90)
- 21 2 times, last time at Denver (1-8-12)

#### **MOST PASS COMPLETIONS**

- 37 vs. Jacksonville (1-14-18)
- 33 vs. Baltimore (1-3-15)
- 32 vs. San Diego (1-15-95)
- 31 at New England (1-22-17)
- 30 vs. Cleveland (1-5-03)
- 29 vs. Jacksonville (1-5-08)

#### MOST PASS COMPLETIONS BY OPPONENT

- 32 at New England (1-22-17)
- 31 vs. Arizona (2-1-09)
- 29 3 times, last time vs. Miami (1-8-17)
- 27 2 times, last time at Tennessee (OT) (1-11-03)
- 26 2 times, last time vs. Seattle (2-5-06)

#### **FEWEST PASS COMPLETIONS**

- 4 vs. Philadelphia (12-21-47)
- 8 2 times, last time vs. Baltimore (12-27-75)
- 9 2 times, last time vs. Dallas (1-18-76)
- 10 3 times, last time vs. N.Y. Jets (1-23-11)
- 11 2 times, last time vs. Houston (1-7-79)

#### **FEWEST PASS COMPLETIONS BY OPPONENT**

- 8 vs. Baltimore (12-27-75)
- 9 vs. Jacksonville (1-5-08)
- 10 3 times, last time at Denver (1-8-12)
- 11 6 times, last time vs. San Diego (1-15-95)
- 4 times, last time at Denver (1-7-90)

#### MOST PASSES ATTEMPTED BY BOTH TEAMS

- 91 vs. Cleveland (1-5-03)
- 89 at New England (1-22-17)
- 87 at Tennessee (OT) (1-11-03)
- 86 at Kansas City (OT) (1-8-94)
- 84 vs. Jacksonville (1-14-18)
- 3 times, last time vs. New England (1-27-02)

#### **MOST PASSES HAD INTERCEPTED (STEELERS)**

- 3 10 times, last time vs. Jacksonville (1-5-08)
- 2 15 times, last time vs. Miami (1-8-17)

#### MOST PASSES HAD INTERCEPTED (OPPONENT)

- 5 vs. Houston (1-7-79)
- 3 6 times, last time vs. Baltimore (1-18-09)
- 2 13 times, last time vs. Jacksonville (1-5-08)

#### **MOST QB SACKS ALLOWED (Since 1982)**

- 7.0 vs. Buffalo (1-9-93)
- 6.0 2 times, last time vs. Baltimore (1-15-11)
- 5.0 3 times, last time vs. Baltimore (1-3-15)

#### **MOST QB SACKS ON OPPONENT (Since 1982)**

- 5.0 3 times, last time vs. Miami (1-8-17)
- 4.0 7 times, last time vs. Jacksonville (1-5-08)
- 3.0 8 times, last time at Cincinnati (1-9-16)

### **PUNTING**

#### **MOST PUNTS**

- 9 2 times, last time vs. New England (1-3-98)
- 8 at Los Angeles Raiders (1-1-84)
- 7 6 times, last time at Cincinnati (1-9-16)

#### **MOST PUNTS BY OPPONENT**

- 9 vs. Baltimore (12-27-75)
- 8 3 times, last time vs. Baltimore (1-20-02)
- 7 times, last time vs. Baltimore (1-18-09)

#### **FEWEST PUNTS**

- 1 4 times, last time at Kansas City (1-15-17)
- 2 8 times, last time vs. Jacksonville (1-14-18)
- 3 11 times, last time vs. Baltimore (1-3-15)

#### **FEWEST PUNTS BY OPPONENT**

- 1 vs. San Diego (1-9-83)
- 2 6 times, last time at New England (1-22-17)
- 3 at Cincinnati (1-8-06)

## **HIGHEST PUNTING AVERAGE (Min. 3 Punts)**

- 51.3 vs. Miami (12-31-72)
- 51.0 2 times, last time vs. Green Bay (2-6-11)
- 48.7 vs. Seattle (2-5-06)
- 48.5 vs. Baltimore (1-15-11)
- 48.2 vs. Oakland (12-23-72)

#### **HIGHEST PUNTING AVERAGE BY OPPONENT (Min. 3 Punts)**

- 53.8 vs. Baltimore (1-15-11)
- 50.2 vs. Seattle (2-5-06)
- 50.0 2 times, last time vs. Jacksonville (1-5-08)
- 47.2 vs. San Diego (1-11-09)
- 47.0 at Denver (1-17-06)

## **PENALTIES**

#### **MOST PENALTIES**

- 12 at Baltimore (12-19-76)
- 11 vs. Denver (12-30-78)
- 10 2 times, last time at Cincinnati (1-9-16)

#### MOST PENALTIES BY OPPONENT

- 12 vs. New England (1-27-02)
- 11 vs. Arizona (2-1-09)
- 9 5 times, last time at Indianapolis (1-15-06)

#### **MOST YARDS PENALIZED**

- 142 at Cincinnati (1-9-16)
- 122 vs. Minnesota (1-12-75)
- 114 vs. Baltimore (1-3-15)

#### MOST YARDS PENALIZED BY OPPONENT

- 106 vs. Arizona (2-1-09)
- 104 2 times, last time vs. San Diego (1-11-09)
- 92 at Tennessee (1-11-03)

## **TURNOVERS/FUMBLES**

#### MOST TURNOVERS

- 7 vs. Oakland (1-4-76)
- 5 2 times, last time vs. Houston (1-7-79)
- 4 6 times, last time vs. Jacksonville (1-5-08)

### MOST TURNOVERS BY OPPONENT

- 9 vs. Houston (1-7-79)
- 5 2 times, last time vs. Oakland (1-4-76)
- 4 8 times, last time at Cincinnati (1-9-16)

#### MOST FUMBLES LOST

- 4 vs. Oakland (1-4-76)
- 3 3 times, last time vs. Miami (12-30-79)
- 2 7 times, last time vs. Baltimore (1-15-11)

## MOST FUMBLES LOST BY OPPONENT

- 4 vs. Houston (1-7-79)
- 3 2 times, last time at Cincinnati (1-9-16)
- 2 13 times, last time vs. Miami (1-8-17)

**STEELERS** 

Oakland

### 1947 NFL Divisional Game Philadelphia 21, Pittsburgh 0 December 21, 1947

**PHILADELPHIA** — The Eagles of coach Earle (Greasy) Neale were on the rise, destined to play the next three NFL title games, whereas Jock Sutherland's Steelers—the last of the Single-Wing offenses to make the playoffs—would have only one winning season in the next decade and that is how each played.

The Eagles capitalized early on a Pittsburgh error. Pete Pihos blocked a punt by Bob Cifers, and the Eagles gained possession at the Steelers' 14. Two plays later, Tommy Thompson threw a 15-yard touchdown pass to Steve Van Buren. The next period, Thompson went to the air again and found Jack Ferrante for 28 yards and a score that made it 14-0.

In the third quarter, the punting game again got the Steelers into trouble. Cifers outkicked his coverage and Bosh Pritchard wound his way through the Pittsburgh defense, going 79 yards for the final score.

Going into the game the Steelers were torn by controversy. The players demanded an extra paycheck for the playoff. Although they got their money, they outraged their coach Jock Sutherland, who proceeded to hold his pre-game practices outdoors in the snow and ice.

#### **GAME SUMMARY**

STEELERS Eagles		0 7	0 7	0 7	0	0 21
TEAM	Q	PLAY				SCORE
PHI	1	Van Buren 15 pass from Thompson (Patton kick)			0-7	
PHI	2	Ferrante 28 pass from 7	hompson (Pat	ton kick)		0-14
PHI	3	Pritchard 79 punt return	(Patton kick)			0-21

#### 1962 Playoff Bowl Detroit 17, Pittsburgh 10 January 6, 1963

**MIAMI** — The Steelers and Lions met in the third game of what was known as the Playoff Bowl. From 1960-66, the Playoff Bowl was played in Miami, Fla., consisting of the runners-up in each division. Detroit won its third consecutive Playoff Bowl, a 17-10 victory over the Steelers.

In what was a very physical game, the Steelers lost three key starters throughout the game. Halfback Willie Daniel sustained a concussion and a broken jaw, eventual Hall-of-Fame fullback John Henry Johnson left the game with a concussion, and tackle Dan James fractured his leg.

The Lions had the only scoring opportunity of the first quarter, however, a Wayne Walker 27-yard field goal attempt was wide left. He had a second chance in the second quarter and connected to give the Lions a 3-0 lead. The Steelers answered with a five-yard touchdown run by Dick Hoak, giving them a 7-3 lead. Detroit scored on their following drive thanks to a 20-yard pass from Milt Plum to Ken Webb, to give the Lions a 10-7 lead at halftime.

The Steelers tied the game halfway through the third quarter when Lou Michaels kicked a 40-yard field goal.

Detroit clinched the game with an 80-yard, four-play drive. Plum hit Dan Lewis for a gain of 73 yards. Then Ken Webb clinched the victory for the Lions with a three-yard touchdown run.

Bobby Layne replaced Ed Brown at quarterback with 7:46 remaining in the game and almost completed a Steelers' comeback. However, his effort fell short. Layne did complete 4-of-8 passes for 69 yards and one interception.

# GAME SUMMARY 0 7 3

10

Lions		0 10	7	0	17
TEAM	Q	PLAY			SCORE
DET	2	Walker 27 FG			0-3
PIT	2	Hoak 5 run (Michaels kick)			7-3
DET	2	Webb 20 pass from Plum (Walker kie	ck)		7-10
PIT	3	Michaels 40 FG	•		10-10

## 1972 AFC Divisional Playoff

Pittsburgh 13, Oakland 7 December 23, 1972 (50,350)

**PITTSBURGH** — Two unusual plays, one perhaps the oddest—and certainly the most controversial—in the long history of professional football, provided most of the offense in the final two minutes of what had been a tension-filled defensive struggle.

Field goals of 18 and 20 yards by Roy Gerela had given Pittsburgh a 6-0 lead. QB Ken Stabler erased it as he scrambled 30 yards on a broken play to put Oakland in front with one minute and 13 seconds remaining.

Down to their last play, the Steelers were 60 yards from the Oakland goal when rookie Franco Harris made an incredible shoetop catch off a ricocheted pass and ran 42 yards for the TD.

The dispute on the game-winning play centered on whether the flight of the ball was altered by the contact of Oakland's Jack Tatum or the Steelers' John "Frenchy" Fugua.

#### **GAME SUMMARY**

STEEL		Ö	0	3 10	13
TEAM	Q	PLAY		DRIVE	SCORE
PIT	3	Gerela 18 FG		12-78, 5:08	3-0
PIT	4	Gerela 29 FG		5-13, 2:15	6-0
OAK	4	Stabler 30 run (Blanda kick)		12-80, 2:29	6-7
PIT	4	Harris 60 pass from Bradsha	aw (Gerela kick	() 6-80, 1:13	13-7

#### **TEAM STATISTICS**

Raiders	Steelers
13 (9-4-0)	13 (7-6-0)
5-16 (31%)	6-18 (33%)
216	252
65-3.5	64-4.0
138	108
31-4.5	36-3.0
78	144
4-24	3-31
. 30-12-2	25-11-1
7-45.1	7-48.2
2-15	1-5
3-2	0-0
	13 (9-4-0) 5-16 (31%) 216 65-3.5 138 31-4.5 78 4-24 30-12-2 7-45.1 2-15

#### INDIVIDUAL STATISTICS

**RUSHING: Pit.** – Harris 18-64; Fuqua 16-25; Bradshaw 2-19. **Oak.** – Hubbard 14-44; Smith 14-57; Davis 2-7; Stabler 1-30, 1 TD.

**PASSING:** Pit. – Bradshaw 25-11-1, 175 1 TD. **Oak.** – Lamonica 18-6-2, 45; Stabler 12-6-0, 57

RECEIVING: Pit. – Shanklin 3-55; Harris 5-96, 1 TD; McMakin 1-9; Young 1-4; Fuqua 1-11. Oak. – Hubbard 1-2; Biletnikoff 3-28; Smith 2-8; Chester 3-40; Otto 1-5; Banaszak 1-12: Siani 1-7.

## 1972 AFC Championship

Miami 21, Pittsburgh 17 December 31, 1972 (50,350)

**PITTSBURGH** — The Steelers stumbled on the last step to a Super Bowl berth when QB Bob Griese rallied the unbeaten Miami Dolphins.

Actually, the outcome may have been determined on a trick play. With the Steelers leading 7-0 by virtue of a TD the first time they had the ball, Larry Seiple ran 37 yards on a fake punt deep into Pittsburgh territory.

The play took away the Steelers' early momentum and led to the Dolphins tying score. After a field goal early in the third quarter gave Pittsburgh its last lead, Griese took over from Earl Morrall and drove his team 80 yards for the go-ahead TD.

A blocked field goal attempt paved the way for Miami's third TD. Terry Bradshaw made it necessary as he returned to the game after suffering a first quarter head injury. He completed four straight passes for 71 yards to pull his team within four points, but two interceptions ended Pittsburgh's Cinderella season.

#### **GAME SUMMARY**

Dolphins STEELERS		0	7 0	7 3	7 7	21 17	
SIEEI		(3	,	U	3	,	17
TEAM	Q	PLAY				DRIVE	SCORE
PIT	1	Mullins recovered E	Mullins recovered Bradshaw fumble in end zone (Gerela kick)			11-48, 6:44	7-0
MIA	2	Csonka 9 pass fro	Csonka 9 pass from Morrall (Yepremian kick)			6-54, 3:03	7-7
PIT	3	Gerela 14 FG				9-73, 4:00	10-7
MIA	3	Kiick 2 run (Yepre	mian kick)			12-80, 6:29	10-14
MIA	4	Kiick 3 run (Yepre	mian kick)			11-49, 5:22	10-21
PIT	4	Young 12 pass fro	m Bradshav	w (Gerela kick)		4-71, 2:04	17-21

#### **TEAM STATISTICS**

	Dolphins	Steelers
First Downs	19 (11-6-2)	13 (6-6-1)
Third Downs	9-20 (45%)	5-12 (42%)
Total Net Yards	314	250
Plays-Avg.	65-4.8	46-5.4
Rushing Yards	193	128
AttAvg.	49-3.9	26-4.9
Passing Yards	121	122
PassAttComp	. 16-10-1	20-10-2
Punts-Avg.	4-35.5	4-51.3
Penalties-Yds.	2-19	4-30
Fumbles-Lost	0-0	2-0

#### **INDIVIDUAL STATISTICS**

**RUSHING: Mia.** - Morris 16-76; Csonka 24-68; Seiple 1-37; Kiick 8-12, 2 TD. **Pit.** - Harris 16-76; Fuqua 8-47; Bradshaw 2-5.

**PASSING: Mia.** - Morrall 11-7-1, 51, 1 TD; Griese 5-3-0, 70. **Pit.** - Bradshaw 10-5-2, 80, 1 TD; Hanratty 10-5-0, 57.

RECEIVING: Mia. - Fleming 5-50; Warfield 2-63; Csonka 1-9, 1 TD; Mandich 1-5; Morris 1-(-6). Pit. - Young 4-54, 1 TD; Shanklin 2-49; Harris 2-3; McMakin 1-22; Brown 1-9.

### 1973 AFC Wild Card Game

Oakland 33, Pittsburgh 14 December 22, 1973 (51,110)

**OAKLAND**, **Calif.** — The Raiders got a full measure of revenge for three straight losses to the Steelers, including one on the opening round of the AFC playoffs in 1972.

Oakland drove 80 yards for a touchdown the first time they had the ball and quarterback Ken Stabler mixed a strong inside running game with accurate short passes, a pattern he was to follow all afternoon.

A Steelers' touchdown late in the second quarter narrowed the halftime score to 10-7.

The Raiders added field goals on their first two third-quarter possessions. Two plays after the second one Willie Brown picked off a Terry Bradshaw pass in the flat and returned it 54 yards to put the game out of reach.

A fourth George Blanda field goal preceded Bradshaw's second touchdown pass—a 26-yarder to Frank Lewis.

#### **GAME SUMMARY**

13

TEAM	Q	PLAY	SCORE
OAK	1	Hubbard 1 run (Blanda kick)	0-7
OAK	2	Blanda 25 FG	0-10
PIT	2	Pearson 4 pass from Bradshaw (Gerela kick)	7-10
OAK	3	Blanda 31 FG	7-13
OAK	3	Blanda 22 FG	7-16
OAK	3	Brown 54 Interception return (Blanda kick)	7-23
OAK	4	Blanda 10 FG	7-26
PIT	4	Lewis 26 pass from Bradshaw (Gerela kick)	14-26

#### **TEAM STATISTICS**

4 Hubbard 1 run (Blanda kick)

**STEELERS** 

Raiders

OAK

	Steelers	Raiders
First Downs	15 (2-10-3)	24 (14-8-2)
Third Downs	5-11 (45%)	10-17 (59%)
Total Net Yards	223	361
Plays-Avg.	46-4.8	74-4.8
Rushing Yards	65	232
AttAvg.	20-3.2	55-4.2
Passing Yards	158	129
PassAttComp	. 25-12-3	17-14-0
Punts-Avg.	5-41.6	2-39.0
Penalties-Yds.	4-60	9-75

#### **INDIVIDUAL STATISTICS**

14-33

10

14

33

**RUSHING:** Pit. – Harris 10-29; Pearson 4-14; Fuqua 3-13; Bradshaw 3-9. **Oak**. – Hubbard 20-91, 2 TD; Smith 17-73; Davis 12-48; Banaszak 5-17; Moore 1-3.

**PASSING: Pit.** – Bradshaw 12-25-3, 167, 2 TD. **Oak.** – Stabler 14-17-0, 142.

RECEIVING: Pit. – Lewis 4-70, 1 TD, Fuqua 4-52; B. Pearson 2-7 1 TD; P. Pearson 1-24; Williams 1-14. Oak. – Siani 5-68; Moore 3-26; Smith 2-10; Hubbard 1-17; Biletnikoff 1-8; Branch 1-8; Banaszak 1-5.

## 1974 AFC Divisional Playoff

Pittsburgh 32, Buffalo 14 December 22, 1974 (48,321)

**PITTSBURGH** — The Steelers' offense took the pressure off their defensive teammates early by exploding for four second-quarter touchdowns as Terry Bradshaw played one of the finest games of his pro career.

Trailing 7-3 after young Joe Ferguson led the Bills on a well-executed 56-yard drive, the Steelers went ahead for good when Bradshaw connected with Rocky Bleier for a 27-yard scoring toss. Before the halftime intermission, Franco Harris ripped off three touchdown runs in less than five minutes to tie an NFL record and put the game out of Buffalo's reach.

Harris' middle score was set up by Lynn Swann's sensational diving catch on the Buffalo four-yard line that was the game's biggest play and probably the turning point.

The game's most crucial turnover, a Jim Braxton fumble after he had run 30 yards into Steelers' territory, preceded that Pittsburgh series.

The big halftime margin forced the Bills out of their normal ball-control offense and Ferguson was greatly handicapped as he threw 15 times in the second half against a stacked defense. While Buffalo played catch-up, the Steelers were content to run the ball. Bradshaw threw just five times in the final half.

#### **GAME SUMMARY**

SIEEL	LER	3 26 0	3
TEAM	Q	PLAY	SCORE
PIT	1	Gerela 21 FG	0-3
BUF	1	Seymour 22 pass from Ferguson (Leypoldt kick)	7-3
PIT	2	Bleier 27 pass from Bradshaw (kick failed)	7-9
PIT	2	Harris 1 run (Gerela kick)	7-16
PIT	2	Harris 4 run (kick failed)	7-22
PIT	2	Harris 1 run (Gerela kick)	7-29
BUF	3	Simpson 3 pass from Ferguson (Leypoldt kick)	14-29
DIT	1	Gerela 22 FG	1/1-32

#### **TEAM STATISTICS**

Bills

CTEEL EDC

	Bills	Steelers
First Downs	15 (5-10-0)	29 (18-9-2)
Third Downs	3-11 (27%)	7-14 (50%)
Total Net Yards	264	438
Plays-Avg.	47-5.6	72-6.1
Rushing Yards	100	235
AttAvg.	21-4.8	51-4.6
Passing Yards	164	203
PassAttComp	. 26-11-0	21-12-0
Punts-Avg.	5-39.4	3-38.7
Penalties-Yds.	3-15	2-10

#### **INDIVIDUAL STATISTICS**

RUSHING: Buf. - Simpson 15-49; Braxton 5-48; Ferguson 1-3. Pit. - Harris 24-74, 2 TD; Bradshaw 5-48; Bleier 14-45; Davis 5-32; Swann 2-24; Gilliam 1-12.

**PASSING: Buf.** - Ferguson 26-11-0, 164, 2 TD. **Pit.** - Bradshaw 19-12-0 203, 1 TD; Gilliam 2-0-0.

**RECEIVING: Buf.** - Hill 4-59; Simpson 3-37; Seymour 2-35; Rasha 1-25; Braxton 1-8. **Pit.** - Swann 3-60; Bleier 3-54, 1 TD; Lewis 2-18; Brown 1-29; McMakin 1-22; Shanklin 1-15; Harris 1-5.

## 1974 AFC Championship

Pittsburgh 24, Oakland 13 December 29, 1974 (53,513)

**OAKLAND, Calif.** — The Steelers combined the power running of Franco Harris and Rocky Bleier with a defense that held the Raiders to an incredible 29 yards rushing and intercepted three Ken Stabler passes en route to a 24-13 victory.

The Steelers took command of the game after Stabler combined with Cliff Branch on a 38-yard touchdown pass to give the Raiders a 10-3 lead in the third quarter.

The teams had traded first half field goals. Taking the kickoff following Branch's score, the Steelers grinded out 61 yards in nine plays with Harris blasting up the middle for eight yards and the touchdown on the first play of the fourth quarter. Jack Ham's second interception of the day paved the way to the Steelers' winning score. He returned it 24 yards to the Oakland nine.

Terry Bradshaw, who played another outstanding game, hit Lynn Swann in the end zone for the touchdown. The Raiders added a second field goal but it was the end of the line for them as the Steeler defense totally dominated the line of scrimmage.

J.T. Thomas' interception with just over a minute to play ended any Oakland comeback hopes. Harris followed with a 21-yard touchdown run.

#### **GAME SUMMARY**

Raiders		3 0 7			3	13	
TEAM	Q	PLAY			DRIVE	SCORE	
OAK	1	Blanda 40 FG			7-41, 2:45	0-3	
PIT	2	Gerela 23 FG			9-50, 5:12	3-3	
OAK	3	Branch 38 pass from Stable	er (Blanda kick	()	8-80, 4:10	3-10	
PIT	4	Harris 8 run (Gerela kick)			9-61, 4:59	10-10	
PIT	4	Swann 6 pass from Bradsh	aw (Gerela kic	:k)	4-9, 1:23	17-10	
OAK	4	Blanda 24 FG			9-85, 4:00	17-13	
PIT	4	Harris 21 run (Gerela kick)			2-24, 0:13	24-13	

#### **TEAM STATISTICS**

CTEEL EDG

14

32

	Steelers	Raiders
First Downs	20 (11-7-2)	15 (0-13-2)
Third Downs	9-16 (56%)	4-13 (31%)
Total Net Yards	305	278
Plays-Avg.	67-4.6	57-4.8
Rushing Yards	224	29
AttAvg.	50-4.5	21-1.4
Passing Yards	81	249
PassAttComp.	17-8-1	36-19-3
Punts-Avg.	4-41.0	5-43.4
Penalties-Yds.	4-30	5-60
Fumbles-Lost	3-2	0-0

#### INDIVIDUAL STATISTICS

**RUSHING: Pit.** - Harris 29-111, 2 TD; Bleier 18-98; Bradshaw 3-15. **Oak**. - Davis 10-16; Banaszak 3-7; Hubbard 7-6; Stabler 1-0

**PASSING: Pit.** - Bradshaw 17-8-1, 95, 1 TD. **Oak.** - Stabler 36-19-3 271, 1 TD.

RECEIVING: Pit. - Brown 2-37; Bleier 2-25; Swann 2-17, 1 TD; Stallworth. Oak. - Branch 9-186, 1 TD; Moore 4-32; Biletnikoff 3-45; Davis 2-8: Banaszak 1-0.

## 1975 AFC Divisional Playoff

Pittsburgh 28, Baltimore 10 December 27, 1975 (49,053)

**PITTSBURGH** — Franco Harris ran for an AFC playoff record 153 yards but it was Mel Blount's interception late in the third quarter that provided the Steelers with the impetus to overcome a 10-7 Baltimore lead, propelling the Steelers to a 28-10 victory.

Following Jack Ham's interception, the Steelers put together a 61-yard, four-play drive, highlighted by Frank Lewis' sensational one-handed 34-yard catch, to take a 7-0 lead late in the first quarter.

Playing without regular quarterback Bert Jones, the Colts used a Lloyd Mumphord interception to tie the game on Marty Domres' pass to Glenn Doughty.

Another turnover, one of four by the Steelers, a fumble by Harris at his own 19, gave the Colts a field goal and their only lead of the game. Three minutes later Blount made his steal and Bleier scored standing up on the first play.

The Pittsburgh defense stiffened, holding the Colts without a first down on their next three possessions. The Steelers put it out of reach with Terry Bradshaw's gutty two-yard touchdown run which capped a 39-yard drive.

Then Andy Russell scored on a record 93-yard fumble return following a Ham sacking of Jones who had returned at the start of the final quarter.

### **GAME SUMMARY**

STEEL	.ER	RS 7	0	7	14	28
TEAM	Q	PLAY			DRIVE	SCORE
PIT	1	Harris 8 run (Gerela kick)			4-61, 1:30	7-0
BAL	1	Doughty 5 pass from Domres (Linhar	t kick)		5-19, 2:33	7-7
BAL	3	Linhart 24 FG			7-15, 2:54	7-10
PIT	3	Bleier 7 run (Gerela kick)			1-7, 0:05	14-10
PIT	4	Bradshaw 2 run (Gerela kick)			7-39, 2:21	21-10
PIT	4	Russell 93 fumble return (Gerela kick	()		_	28-10

#### **TEAM STATISTICS**

Colte

	Colts	Steelers
First Downs	10 (4-4-2)	16 (13-3-0)
Third Downs	6-21 (28%)	4-12 (33%)
Total Net Yards	154	287
Plays-Avg.	68-2.3	59-4.9
Rushing Yards	82	211
AttAvg.	41-2.3	43-4.9
Passing Yards	72	76
PassAttComp	. 22-8-2	13-8-2
Punts-Avg.	9-40.1	4-39.8
Fumbles-Lost	2-1	3-3
Penalties-Yds.	6-53	5-45

#### INDIVIDUAL STATISTICS

10

Paidore

**RUSHING: Bal.** - Mitchell 26-63; Domres 4-17; Jones 2-6; Olds 5-6; McCauley 3-3; Carr 1-(-13). **Pit.** - Harris 27-153, 1 TD; Bleier 12-28, 1 TD; Bradshaw 3-22; Collier 1-8.

**PASSING: Bal.** - Jones 11-6-0, 91; Domres 11-2-2, 9, 1 TD. **Pit.** - Bradshaw 13-8-2, 103.

RECEIVING: Bal. - Mitchell 4-20; Doughty 2-63; McCauley 1-9; Kennedy 1-8. Pit. - Lewis 3-65; Swann 2-15; Bleier 2-14; Brown 1-9.

## 1975 AFC Championship

Pittsburgh 16, Oakland 10 January 4, 1976 (49,103)

**PITTSBURGH** — In a game that was not decided until the final play, the Steelers overcame eight turnovers, including a lost onside kick, which gave the Raiders a final opportunity to win, for a 16-10 victory.

The game was played on an icy field with temperatures in the teens and strong, gusty winds.

Oakland intercepted two passes in the first quarter but the best they could get out of them was a missed 38-yard field goal. The Steelers took advantage of the initial Raider turnover, the first of Mike Wagner's two interceptions and a 20-yard return, to get on the board with a field goal.

The Steelers missed two field-goal attempts, 44- and 48-yard tries, in a third quarter in which the Raiders committed three turnovers to the Steelers' one.

Franco Harris completed a 70-yard drive when he found the middle jammed and swung around his left side for 25 yards scoring the game's first TD on the second play of the final quarter.

Ken Stabler responded with a 60-yard, six-pass drive to reduce the Steeler lead to three again.

Another Oakland fumble, which Jack Lambert grabbed for his third recovery of the game on the Oakland 25, set up the final Steelers score. While the Steelers were running out the clock, Harris fumbled and the Raiders quickly moved into position for a 41-yard field goal. The Steelers committed their third fumble in the final five minutes of the game on the ensuing onside kickoff but time ran out on the Raiders.

## GAME SUMMARY

STEEL		RS	0	3	0	13	16	
TEAM	Q	PLAY				DRIVE	SCORE	
PIT	2	Gerela 36 FG				5-31, 2:29	3-0	
PIT	4	Harris 25 run (Gerela	kick)			5-70, 2:15	10-0	
OAK	4	Siani 14 pass from Stabler (Blanda kick)				6-60, 1:45	10-7	
PIT	4	Stallworth 20 pass fro	m Brads	haw (snap fum	bled)	3-25, 1:18	16-7	
OAK	4	Blanda 41 FG				6-41, 1:14	16-10	

#### **TEAM STATISTICS**

	_	_
	Raiders	Steelers
First Downs	18 (3-13-2)	16 (5-10-1)
Third Downs	7-18 (39%)	5-13 (38%)
Total Net Yards	321	332
Plays-Avg.	76-4.2	64-5.2
Rushing Yards	93	117
AttAvg.	32-2.9	39-3.0
Passing Yards	228	215
PassAttComp	. 42-18-2	25-15-3
Punts-Avg.	8-37.8	4-38.5
Fumbles-Lost	4-3	5-5
Penalties-Yds.	4-40	3-32

#### **INDIVIDUAL STATISTICS**

4٨

**RUSHING: Oak.** - Banaszak 8-33; Hubbard 10-30; C. Davis 13-29; J. Phillips 1-1. **Pit.** - Harris 27-79; Bradshaw 2-22; Bleier 10-16.

**PASSING: Oak. -** Stabler 42-18-2, 246, 1 TD. **Pit.** - Bradshaw 25-15-3, 215, 1 TD.

**RECEIVING: Oak.** - Siani 5-80, 1 TD; Casper 5-67; Branch 2-56; Banaszak 2-12; Moore 2-12; Hart 1-16; C. Davis 1-3. **Pit.** - Harris 5-58; Grossman 4-36; Swann 2-45; Stallworth 2-30, 1 TD; Lewis 1-33; Brown 1-13.

## 1976 AFC Divisional Playoff

Pittsburgh 40, Baltimore 14

December 19, 1976

(60,020)

**PITTSBURGH** — The Steelers struck quick with a 76-yard touchdown pass from Terry Bradshaw to Frank Lewis on the game's third play en route to setting league marks for total yardage and a then-team postseason record for points, with a 40-14 win.

Terry Bradshaw played the finest game of his career, setting then-personal highs by completing 78 percent of his passes for three touchdowns.

The Steelers scored five of the first six times they had the ball and their 17-point second quarter sealed the victory.

First-half interceptions by Mike Wagner and Glen Edwards and five quarterback sacks, two by Andy Russell on successive plays, paced the defense.

However, the victory was a very costly one, which would take its toll one week later.

Both Franco Harris and Rocky Bleier suffered injuries which sidelined them for the AFC title game. Harris was hurt early in the third quarter after rushing for 132 yards. Frenchy Fuqua and Reggie Harrison picked up the slack, making large contributions rushing and receiving.

### **GAME SUMMARY**

STEELERS		9	17	0	14	40
Colts		7	0	0	7	14
TEAM	Q	PLAY			DRIVE	SCORE
PIT	1	Lewis 76 pass from B	Bradshaw (kick	failed)	3-78, 1:28	6-0
PIT	1	Gerela 45 FG			8-50, 4:06	9-0
BAL	1	Carr 17 pass from Jo	nes (Linhart kid	ck)	9-69, 5:04	9-7
PIT	2	Harrison 1 run (Gerel	a kick)		6-32, 3:00	16-7
PIT	2	Swann 29 pass from	Bradshaw (Ge	rela kick)	5-54, 1:45	23-7
PIT	2	Gerela 25 FG			5-39, 0:36	26-7
PIT	4	Swann 11 pass from	Bradshaw (Gei	ela kick)	9-68, 4:34	33-7
BAL	4	Leaks 1 run (Linhart I	kick)		9-65, 3:17	33-14
PIT	4	Harrison 10 run (Man	sfield kick)		5-50, 3:04	40-14

#### **TEAM STATISTICS**

	Steelers	Colts
First Downs	29 (12-15-2)	16 (4-8-4)
Third Downs	9-10 (90%)	4-9 (44%)
Total Net Yards	526	170
Plays-Avg.	65-8.1	53-3.2
Rushing Yards	225	71
AttAvg.	40-5.6	23-3.1
Passing Yards	301	99
PassAttComp	o. 24-19-0	25-11-2
Punts-Avg.	1-33	4-40.5
Fumbles-Lost	2-1	0-0
Penalties-Yds.	12-8	7-59

#### **INDIVIDUAL STATISTICS**

**RUSHING: Pit.** - Harris 18-132; Fuqua 11-54; Harrison 10-40, 2 TD; Bleier 1-(-1). **Bal.** - Mitchell 16-55; Leaks 4-12, 1 TD; McCauley 1-1; Jones 2-3.

**PASSING: Pit.** - Bradshaw 18-14-0, 264, 3 TD; Kruczek 6-5-0, 44. **Bal.** - Jones 25-11-2, 144, 1 TD.

**RECEIVING:** Pit. - Swann 5-77, 2 TDs; Harrison 4-37; Harris 3-24; Lewis 2-103, 1 TD; Fuqua 2-34; Bell 2-25; Stallworth 1-8. **Bal.** - Mitchell 5-42, Chester 3-42; Carr 2-35; Doughty 1-25.

## 1976 AFC Championship

Oakland 24, Pittsburgh 7 December 26, 1976 (53,739)

**OAKLAND, Calif.** — The Steelers and Raiders met for a fifth straight year in the playoffs and third season in a row for the AFC title.

The Raiders ended the Steelers seven-game postseason winning streak with a surprisingly strong running game and the timely passing of Ken Stabler, which they parlayed with a tenacious defense onto a 24-7 victory.

Oakland grabbed a 10-point lead on a pair of Steelers' errors. A partially blocked punt led to a field goal and an interception on a deflection that was returned to the one yard-line set up a touchdown.

Forced to throw because of injuries to Franco Harris and Rocky Bleier, neither of whom played, the Steelers fought back and on their next possession and went 75 yards with all but 16 coming through the air. However, the Raiders matched it by storming 69 yards to score with 23 seconds left in the half.

After their 63-yard scoring drive in the third quarter, the Raiders were content to play conservatively while the desperate Steelers were forced to play catch-up, something they were unable to do this day.

#### **GAME SUMMARY**

Raiders		3 14	0	7 24	
TEAM	Q	PLAY		DRIVE	SCORE
OAK	1	Mann 39 FG		7-38, 3:20	0-3
OAK	2	Davis 1 run (Mann kick)		3-1, 5:30	0-10
PIT	2	Harrison 3 run (Mansfield kick	k)	8-75, 5:00	7-10
OAK	2	Bankston 4 pass from Stable	r (Mann kick)	14-69, 4:04	7-17
OAK	3	Banaszak 5 pass from Stable	r (Mann kick)	12-63, 6:47	7-24

#### **TEAM STATISTICS**

	Steelers	Raiders
First Downs	13 (3-8-2)	15 (7-7-1)
Third Downs	4-14 (28%)	7-18 (39%)
Total Net Yards	237	220
Plays-Avg.	59-4.0	68-3.3
Rushing Yards	72	157
AttAvg.	21-3.4	51-3.1
Passing Yards	165	63
PassAttComp	. 35-14-1	16-10-0
Punts-Avg.	7-37.3	7-44
Fumbles-Lost	1-0	2-0
Penalties-Yds.	5-29	7-34

#### **INDIVIDUAL STATISTICS**

RUSHING: Pit. - Harrison 11-44, 1 TD; Fuqua 8-24; Bradshaw 1-4; Cunningham 1-0. Oak. - Van Eeghen 22-66; Davis 11-54, 1 TD; Banaszak 15-46; Garrett 2-4; Casper 1-(-13).

**PASSING: Pit.** - Bradshaw 35-14-1, 176. **Oak.** - Stabler 16-10-0, 88, 2 TD; Rae 0-0-0, 0.

RECEIVING: Pit. - Cunningham 4-36; Swann 3-58; Fuqua 2-11; Harrison 2-10; Brown 1-32; Stallworth 1-18; Lewis 1-11. Oak. - Branch 3-46; Bankston 2-11, 1 TD; Davis 2-7; Van Eeghen 1-14; Banaszak 1-5, 1 TD; Casper 1-5.

## 1977 AFC Divisional Playoff

Denver 34, Pittsburgh 21 December 24, 1977 (75,011)

**DENVER** — Making the same mistakes that typified their play during the regular season, the Steelers were eliminated in the opening round of the playoffs for the first time since 1973, losing to Denver 34-21.

Pittsburgh lost the football on four turnovers plus a blocked punt, which accounted for 24 of Denver's points. The blocked punt and a Franco Harris fumble set up short scoring drives of 17 and 10 yards which kept the Broncos in the game in the first half when the Steelers held a 183-44 edge in offensive yardage. Both Steelers touchdowns came on long, time-consuming drives in the second quarter as Harris ran for 82 yards in the first half with 60 of them coming during the two scoring efforts.

In the second half, the Steelers deserted their productive running game and rushed the ball just nine times with Harris getting it five times after carrying on 23 occasions in the initial 30 minutes. They were outgained by Denver, 214-121.

After stopping the Broncos four times from inside the two-yard line in the third quarter, the Steelers could not get out of the hole that led to Denver's third score, a first down pass for 30 yards.

The Steelers had one more comeback attempt left as they came from behind for the third time to even the score on a 60-yard, four-play march with all but one of the yards coming through the air.

After that, Pittsburgh got just one first down on its final three possessions and turned the ball over twice on interceptions to set up Denver's last 10 points.

The lone positive note for the Steelers was Harris becoming the first pro player to gain 1,000 yards in postseason play, pushing his total to 1,050.

### **GAME SUMMARY**

STEELERS Broncos		RS 0 7	14 7	0 7	7 13	21 34
TEAM	Q	PLAY			DRIVE	SCORE
DEN	1	Lytle 7 run (Turner kick)			4-17, 1:18	0-7
PIT	2	Bradshaw 1 run (Gerela kick)	Bradshaw 1 run (Gerela kick) Armstrong 10 run (Turner kick)		11-56, 5:10	7-7
DEN	2	Armstrong 10 run (Turner kick			1-10, 0:43	7-14
PIT	2	Harris 1 run (Gerela kick)	Harris 1 run (Gerela kick)		9-65, 2:23	14-14
DEN	3	Odoms 30 pass from Morton (	Turner kick)		4-41, 0:51	14-21
PIT	4	Brown 1 pass from Bradshaw	(Gerela kick)		4-61, 1:42	21-21
DEN	4	Turner 44 FG			7-39, 2:29	21-24
DEN	4	Turner 35 FG			4-2, 0:36	21-27
DEN	4	Dolbin 34 pass from Morton (7	Turner kick)		2-33, 0:13	21-34

#### **TEAM STATISTICS**

	Steelers	Broncos
First Downs	18 (10-8-0)	15 (5-9-1)
Third Downs	11-22 (50%)	4-13 (31%)
Total Net Yards	304	258
Plays-Avg.	76-4.0	61-4.2
Rushing Yards	127	103
AttAvg.	39-3.3	37-2.8
Passing Yards	177	155
PassAttCom	p. 37-19-3	23-11-0
Punts-Avg.	6-34.0	5-37.6
Fumbles-Lost	2-1	3-1
Penalties-Yds.	10-67	3-20

#### INDIVIDUAL STATISTICS

RUSHING: Pit. - Harris 28-92, 1 TD; Bleier 7-14; Bradshaw 4-21, 1 TD. Den. - Lytle 12-26, 1 TD; Keyworth 5-20; Jensen 4-13; Armstrong 11-44, 1 TD; Morton 5-0.

**PASSING: Pit.** - Bradshaw 37-19-3, 177, 1 TD. **Den**. - Morton 23-11-0, 164, 1 TD.

RECEIVING: Pit. - Harris 4-20; Cunningham 3-42; Swann 1-6; Stallworth 4-80; Bleier 2-10; Brown 1-1, 1 TD; Maxson 3-11; Grossman 1-7. Den. - Jensen 2-33; Odoms 5-43, 1 TD; Moses 2-45; Armstrong 1-9; Dolbin 1-34, 1 TD.

## 1978 AFC Divisional Playoff

Pittsburgh 33, Denver 10 December 30, 1978 (48,921)

**PITTSBURGH** — Playing their first playoff game at home in three years, the Steelers advanced to the AFC Championship game for the fourth time in six years with one of their best overall performances ever in postseason play, defeating Denver, 33-10.

After falling behind 3-0, the Steelers scored touchdowns on backto-back possessions to assume a commanding lead and were never seriously threatened thereafter.

The offense gained 425 yards, while Terry Bradshaw had a postseason career-high of 272 yards passing and was aided by the great touchdown receptions of John Stallworth and Lynn Swann, both of whom took balls away from Denver defenders in the end zone. Stallworth set a then-NFL Divisional Playoff record with his 10 catches. Franco Harris added to four NFL postseason records he already held. He increased his totals to 1,155 yards, 282 rushing attempts, five 100-yard games and 12 touchdowns.

The Pittsburgh defense was no less than devastating, completely shutting down the Broncos' running game and marking the sixth straight game in which it did not allow 100 yards rushing. This forced Denver to go to a passing game and resulted in six quarterback sacks

Joe Greene took away the Broncos early second-half momentum when he blocked a field goal attempt. Then Stallworth and Swann settled the issue with two big catches in a 32-second span of the fourth quarter. Sandwiched between those two plays was Rick Upchurch's fumble on the kickoff following Stallworth's big play, which Dennis Winston recovered.

#### **GAME SUMMARY**

Bronc STEEL		3 7 RS 6 13	0	0 14	10 33
TEAM	Q	PLAY		DRIVE	SCORE
DEN	1	Turner 37 FG		5-6, 3:41	0-3
PIT	1	Harris 1 run (kick failed)		8-66, 3:14	6-3
PIT	2	Harris 18 run (Gerela kick)		4-43, 2:05	13-3
PIT	2	Gerela 24 FG		8-38, 2:20	16-3
DEN	2	Preston 3 run (Turner kick)		4-49, 1:00	16-10
PIT	2	Gerela 27 FG		7-45, 1:42	19-10
PIT	4	Stallworth 48 pass from Bradshaw (Gerela kick)		4-71, 2:14	26-10
PIT	4	Swann 38 pass from Bradshaw (Gerela kick)		2-29, 0:39	33-10

#### **TEAM STATISTICS**

	Broncos	Steelers
First Downs	15 (5-8-2)	24 (9-11-4)
Third Downs	3-14 (21%)	6-14 (43%)
Total Net Yards	218	425
Plays-Avg.	55-3.9	69-6.1
Rushing Yards	87	153
AttAvg.	27-3.2	40-3.8
Passing Yards	131	272
PassAttComp	. 22-12-0	29-16-1
Punts-Avg.	6-34	2-36
Fumbles-Lost	2-2	4-1
Penalties-Yds.	8-104	11-88

#### **INDIVIDUAL STATISTICS**

RUSHING: Den. - Keyworth 6-12; Lytle 5-6; Canada 1-3; Perrin 6-6; Preston 4-14, 1 TD; Weese 4-43; Armstrong 1-3. Pit. – Harris 24-105, 2 TD; Bleier 8-26; Bradshaw 2-4; Thornton 2-4; Moser 2-6; Smith 1-4; Deloplaine 1-4.

**PASSING: Den.** - Morton 5-3-0, 34; Weese 16-8-0, 118; Dilts 1-1-0, 16. **Pit.** - Bradshaw 29-16-1, 272, 2 TD.

**RECEIVING: Den.** - Moses 2-33; Dolbin 4-77; Lytle 1-(-1); Perrin 2-16; Odoms 1-24; Preston 2-19. **Pit.** - Stallworth 10-156, 1 TD; Grossman 4-64; Swann 2-52, 1 TD.

### 1978 AFC Championship Pittsburgh 34, Houston 5 January 7, 1979

(49,417)

PITTSBURGH — The Steelers won their third AFC Championship in five years with an awesome offensive and defensive display, defeating the Houston Oilers. 34-5.

The game was played in a cold, steady rain which contributed to an NFL postseason record of 12 fumbles.

The Steelers built a 14-3 lead on touchdown runs by Franco Harris (seven yards) and Rocky Bleier (17 yards). They broke the game open with a 17-point burst in the last 52 seconds of the first half by capitalizing on three Houston fumbles. Both touchdowns in this span came on Terry Bradshaw passes to John Stallworth and Lynn Swann.

The Steelers quarterback was spectacular in completing 11-of-19 attempts for 200 yards while Dan Pastorini, his counterpart, was harassed by the Pittsburgh defense and the weather. He was intercepted five times and sacked on four occasions, and the tremendous Steelers pass rush forced him to throw most of the time under severe pressure.

Rookie Earl Campbell, the NFL's leading rusher, was limited to 26 yards on 15 carries in the first half and finished the game with just 62 yards on 22 attempts.

The Steelers' dominance was best exhibited by the first half yardage totals of 287 to 54. All-Pro linebacker Jack Ham was a standout with an interception, two fumble recoveries and a sack. The Steelers enjoyed great field position most of the game that was aided by 90 yards in interception returns and 91 yards on Theo Bell's six punt returns.

#### **GAME SUMMARY**

Oilers STEELERS		0 3 14 17	2 3	0 0	5 34	
TEAM	Q	PLAY		DRIVE	SCORE	
PIT	1	Harris 7 run (Gerela kick)		5-57, 1:14	7-0	
PIT	1	Bleier 17 run (Gerela kick)		2-17, 0:38	14-0	
HOU	2	Fritsch 19 FG		5-16, 1:18	14-3	
PIT	2	Swann 29 pass from Bradshaw (Gerela kick)		4-69, 0:25	21-3	
PIT	2	Stallworth 17 pass from Bradsh	Stallworth 17 pass from Bradshaw (Gerela kick)		28-3	
PIT	2	Gerela 37 FG		3-5, 0:14	31-3	
PIT	3	Gerela 22 FG		6-9, 2:32	34-3	
HOU	3	Washington tackled Bleier for s	safety	_	34-5	

#### **TEAM STATISTICS**

	Oilers	Steelers
First Downs	10 (5-3-2)	21 (8-11-2)
Third Downs	1-11 (9%)	1-9 (11%)
Total Net Yards	142	379
Plays-Avg.	56-3.0	66-5.7
Rushing Yards	72	179
AttAvg.	26-2.8	47-3.8
Passing Yards	70	200
PassAttComp.	26-12-5	19-11-2
Punts-Avg.	6-39.5	1-53
Fumbles-Lost	6-4	6-3
Penalties-Yds.	5-48	4-32

#### **INDIVIDUAL STATISTICS**

RUSHING: Hou. - Campbell 22-62; Woods 1-9; Coleman 1-(-5); Wilson 2-6. Pit. - Harris 20-51, 1 TD; Bleier 10-45, 1 TD; Bradshaw 7-29; Deloplaine 3-28; Thornton 3-22; Moser 3-7; Kruczek 1-(-3).

PASSING: Hou. - Pastorini 26-12-5. 96. Pit. -Bradshaw 19-11-2, 200, 2 TD; Kruczek 0-0-0, 0.

RECEIVING: Hou. - Caster 5-44; Wilson 5-33; Coleman 1-15; Campbell 1-4. Pit. - Swann 4-98, 1 TD; Grossman 2-43; Bleier 4-42; Stallworth 1-17, 1 TD.

## 1979 AFC Divisional Playoff

Pittsburgh 34, Miami 14 **December 30, 1979** (50,214)

**PITTSBURGH** — The Steelers were flawless in the first quarter, controlling the football for more than 13 minutes and scoring touchdowns the first three times they had the ball en route to a 34-14 victory. Miami was able to run just seven plays for a net of two yards.

Pittsburgh converted four of four third-down plays in the opening period and was successful on 11-of-14 the entire game. In directing the three early drives, Terry Bradshaw completed 7-of-9 passes.

With a big cushion, the defense never gave Miami a chance, stopping the Dolphins without a score twice in the second guarter when they had first downs inside the Pittsburgh 10-yard line. Dennis Winston's interception ended one drive and a great goal-line stand

At halftime the Steelers held a 229-35 edge in yardage and a 15-4 margin in first downs. For the game, the Dolphins, a ball-control team, rushed for 25 yards on 22 carries with 21 of those yards coming in the final quarter.

It was the fourth straight postseason game in which the Steelers had scored over 30 points. Bradshaw set a personal postseason record with 21 completions, and Franco Harris was the leading rusher for the 12th time in 15 postseason games increasing his all-time lead total to 1,357 yards and scored his 15th touchdown, another postseason record. The victory was the Steelers' 15th straight at home and sixth postseason win in a row at Three Rivers Stadium.

#### GAME SUMMARY

STEELERS			20	)	7	7	34
	TEAM	Q	PLAY			DRIVE	SCORE
	PIT	1	Thornton 1 run (Bahr kick)			13-62, 6:53	7-0
	PIT	1	Stallworth 17 pass from Brads	shaw (kick bl	ocked)	9-62, 1:55	13-0
	PIT	1	Swann 20 pass from Bradshaw (Bahr kick)			6-56, 2:28	20-0
	MIA	3	Harris 7 pass from Griese (Vo	on Schamann	kick)	2-11, 0:49	20-7
	PIT	3	Bleier 1 run (Bahr kick)			12-69, 3:53	27-7
	PIT	4	Harris 5 run (Bahr kick)			9-43, 5:08	34-7
	MIA	4	Csonka 1 run (Von Schamani	n kick)		13-76, 5:48	34-14

#### **TEAM STATISTICS**

Dolphine

	Dolphins	Steelers
First Downs	16 (2-11-3)	27 (14-12-1)
Third Downs	7-19 (36%)	11-14 (78%)
Total Net Yards	249	379
Plays-Avg.	65-3.8	72-5.3
Rushing Yards	25	159
AttAvg.	65-3.8	72-5.3
Passing Yards	224	220
PassAttComp	. 40-22-2	31-21-0
Punts-Avg.	4-36.3	2-29.5
Fumbles-Lost	0-0	3-3
Penalties-Yds.	4-35	8-41

#### **INDIVIDUAL STATISTICS**

11

RUSHING: Mia. - Csonka 10-20. 1 TD: Williams 8-1; Davis 2-12; Griese 1-1; Roberts 1-(-9). Pit. -Harris 21-83, 1 TD; Thornton 12-52, 1 TD; Bleier 4-13. 1 TD: Hawthorne 2-15: Anderson 1-(-4)

PASSING: Mia - Griese 26-14-1 118 1 TD: Strock 14-8-1, 125. Pit. - Bradshaw 31-21-0,

RECEIVING: Mia. - Williams 6-26; Moore 5-93; Harris 3-61 1 TD: Nathan 3-27: Davis 2-24: Hardy 2-12. Pit. - Stallworth 6-86, 1 TD; Smith 4-41; Harris 5-32; Swann 3-37, 1 TD; Thornton 3-34.

## 1979 AFC Championship

Pittsburgh 27, Houston 13 January 6, 1980 (50,475)

**PITTSBURGH** — The Steelers won their fourth AFC Championship in six years in a hard-fought, physical game over the Houston Oilers that was much closer than the 27-13 final score indicates, typifying the rivalry that exists between the AFC Central rivals.

Even though the statistics favored the Steelers, their last touchdown came in the final minute and the final score was their largest margin of the game.

Terry Bradshaw continued his spectacular postseason play, converting 13-of-19 third-down opportunities, and the defense did not allow a touchdown, holding the Oilers to just 24 yards rushing and Earl Campbell to 15 yards on 17 attempts.

Houston jumped in front when Vernon Perry stopped a promising drive with an interception which he returned 75 yards for a score. The teams traded field goals on back-to-back possessions.

Bradshaw guided his team to touchdowns on their next two chances which gave the Steelers a lead they never surrendered although it was seriously threatened late in the third quarter when the officials ruled Mike Renfro did not have possession on what appeared to be a tying touchdown pass. The Oilers settled for a field goal which the Steelers soon matched.

A fumble led to Pittsburgh's last score.

Bradshaw's two touchdown passes gave him a postseason career total of 26, an NFL record, increasing his yardage record to 3,199. Franco Harris was the leading rusher for the 13th time in 16 postseason games and increased his rushing yardage to 1,442, another NFL mark. The win was the Steelers 16th straight at home and seventh playoff win in a row at Three Rivers Stadium.

#### **GAME SUMMARY**

Oilers			7	3	0	3	13
STEELERS			3	14	0	10	27
TEAM	Q	PLAY				DRIVE	SCORE
HOU	1	Perry 75 interception	return (	(Fritsch kick)		_	0-7
PIT	1	Bahr 21 FG				7-36, 3:06	3-7
HOU	2	Fritsch 27 FG				8-72, 4:33	3-10
PIT	2	Cunningham 16 pas	s from B	radshaw (Bahr kic	k)	10-67, 4:31	10-10
PIT	2	Stallworth 20 pass fr	om Brad	dshaw (Bahr kick)		6-49, 3:22	17-10
HOU	4	Fritsch 23 FG				12-81, 6:42	17-13
PIT	4	Bahr 39 FG				11-55, 4:55	20-13
PIT	4	Bleier 4 run (Bahr ki	ck)			9-45, 4:52	27-13

#### **TEAM STATISTICS**

	Oilers	Steelers
First Downs	11 (2-7-2)	22 (9-13-0
Third Downs	3-11 (27%)	13-19 (68%
Total Net Yards	227	358
Plays-Avg.	52-4.4	69-5.2
Rushing Yards	24	16
AttAvg.	22-1.1	36-4.5
Passing Yards	203	197
PassAttComp	. 29-20-1	30-18-1
Punts-Avg.	4-30	3-5
Fumbles-Lost	4-2	1-1
Penalties-Yds.	2-10	5-34

#### INDIVIDUAL STATISTICS

RUSHING: Hou. - Campbell 17-15; Wilson 4-9; Caster 1-0. Pit. - Harris 21-85; Bleier 13-52, 1 TD; Bradshaw 1-25; Thornton 1-(-1).

**PASSING: Hou.** - Pastorini 28-19-1, 203, 1 TD; Nielsen 1-1-0, 9. **Pit.** - Bradshaw 30-18-1, 219, 2 TD

RECEIVING: Hou. - Wilson 7-60; Carpenter 5-23; Renfro 3-52; Coleman 2-46; Merkens 1-12; Campbell 1-11; Barber 1-8. Pit. - Harris 6-50, Swann 4-64; Stallworth 3-52, 1 TD; Bleier 3-39; Cunningham 2-14, 1 TD.

### 1982 AFC Wild Card Game

San Diego 31, Pittsburgh 28 January 9, 1983 (53,546)

**PITTSBURGH** — The Steelers ended their 50th season with one of their most bitter losses ever, a 31-28 defeat to the San Diego Chargers.

Dan Fouts threw two short touchdown passes to Kellen Winslow in the final nine minutes after the Steelers had taken an 11-point lead early in the fourth quarter.

Terry Bradshaw played one of the greatest games of his career, completing 25 of his first 28 passes, including 15 in a row, but threw two interceptions, which knocked the Steelers out of the playoffs.

The initial interception came on a first down play from the San Diego 29-yard line on the first play after the two-minute warning in the second quarter with the Steelers leading, 14-10. Bruce Laird returned the interception 35 yards and the Chargers drove 64 yards to take their first lead, 17-14.

The last and most costly interception came with 11 minutes to play and the Steelers holding a 28-17 margin. This one was returned by Jeff Allen to the Pittsburgh 29-yard line from where the Chargers scored on five plays plus an important holding penalty which nullified a Mel Blount interception.

After two Steelers first downs on the next series, John Goodson's 20-yard punt gave San Diego decent field position and they capitalized on the winning score.

The game started on a bizarre note when rookie Guy Ruff recovered James Brooks' fumble off the opening kickoff in the end zone to set an NFL record for the quickest score at the start of the game.

#### **GAME SUMMARY**

STEELERS				3 14	14 0	0 7	14 7	31 28	
		_	DI AV				DD11/E	22275	
	TEAM	Q	PLAY				DRIVE	SCORE	
	PIT	1	Ruff recovered Broo	oks fumb	le in end zone (A	nderson kid	ck) —	7-0	
	SD	1	Benirschke 25 FG				11-91, 4:21	7-3	
	PIT	1	Bradshaw 1 run (Anderson kick)				9-71, 5:06	14-3	
	SD	2	Brooks 18 run (Ben	irschke k	rick)		11-80, 4:53	14-10	
	SD	2	Sievers 10 pass fro	m Fouts	(Benirschke kick)		7-64, 1:18	14-17	
	PIT	3	Cunningham 2 pass	s from Br	adshaw (Anderso	on kick)	8-74, 4:40	21-17	
	PIT	4	Stallworth 9 pass fr	om Brads	shaw (Anderson I	kick)	10-86, 6:37	28-17	
	SD	4	Winslow 8 pass from	m Fouts (	(Benirschke kick)		5-29, 2:19	28-24	
	SD	4	Winslow 2 pass from	m Fouts (	(Benirschke kick)		8-64, 2:59	28-31	

#### **TEAM STATISTICS**

	Chargers	Steelers
First Downs	29 (6-19-4)	26 (6-19-1)
Third Downs	9-14 (64%)	6-12 (50%)
Total Net Yards	479	422
Plays-Avg.	71-6.7	62-6.8
Rushing Yards	146	97
AttAvg.	29-5.0	23-4.2
Passing Yards	333	325
PassAttComp	. 42-21-0	39-28-2
Punts-Avg.	1-48	2-32.5
Fumbles-Lost	3-2	1-0
Penalties-Yds.	6-51	6-54

#### **INDIVIDUAL STATISTICS**

RUSHING: S.D. - Muncie 25-126; Brooks 3-20, 1 TD; Cappelletti 1-0. Pit. - Harris 10-35; Pollard 9-47; Hawthorne 2-3; Bradshaw 2-12, 1 TD.

**PASSING: S.D.** - Fouts 42-27-0, 333, 3 TD. **Pit.** - Bradshaw 39-28-2, 325, 2 TD.

RECEIVING: S.D. - Chandler 9-124; Winslow 7-102, 2 TD; Joiner 5-68; Sievers 2-17, 1 TD; Muncie 1-12; Fitzkee 1-8; Brooks 1-4; Cappelletti 1-(-2). Pit. - Harris 11-71; Stallworth 8-116, 1 TD; Cunningham 5-55, 1 TD; Pollard 2-29; Smith 1-40; Swann 1-14.

## 1983 AFC Divisional Playoff

Los Angeles 38, Pittsburgh 10 January 1, 1984 (90,334)

LOS ANGELES — For the second straight year, the Steelers were eliminated in the first round of the playoffs, losing 38-10, to the Los Angeles Raiders. The defeat was their fifth in the last six games and their sixth straight to the Raiders.

After taking the lead on an impressive 78-yard drive, which produced three first downs, the Pittsburgh offense struggled for the balance of the game.

On their first scoring series, the Steelers elected to kick a field goal rather than try for a touchdown inches from the Raider goal line. The march was highlighted by a spectacular 44-yard reception by Wayne Capers. The Raiders took the lead the next time the Steelers had the ball when Lester Hayes stepped in front of a Cliff Stoudt to Calvin Sweeney sideline pass. Los Angeles scored on its next possession and added a field goal with six seconds remaining in the first half.

The Raiders scored the first three times they had the ball in the second half with drives of 72, 58, and 65 yards, while the Steelers settled for a 58-yard scoring pass from Stoudt to John Stallworth.

It was a record-tying 10th touchdown reception for Stallworth and the eighth straight playoff game in which he had scored to extend his own NFL mark.

The attendance of 90,334 was the largest postseason crowd in NFL history other than a Super Bowl and the second largest to ever see the Steelers play.

#### GAME SUMMARY

Raiders		7	10	21	0	38
TEAM	Q	PLAY			DRIVE	SCORE
PIT	1	Anderson 17 FG			8-78, 3:29	3-0
LA	1	Hayes 18 interception return (Bahr kick)			_	3-7
LA	2	Allen 4 run (Bahr kick)			9-80, 4:23	3-14
LA	2	Bahr 45 FG			7-43, 0:57	3-17
LA	3	King 9 run (Bahr kick)			9-72, 4:55	3-24
LA	3	Allen 49 run (Bahr kick)			2-58, 0:48	3-31
PIT	3	Stallworth 58 pass from S	Stoudt (An	nderson kick)	4-75, 1:19	10-31
LA	3	Hawkins 2 run (Bahr kick)	)		10-65, 4:41	10-38

#### **TEAM STATISTICS**

**STEELERS** 

	Steelers	Raiders
First Downs	17 (9-8-0	24 (13-9-2
Third Downs	4-14 (29%)	5-13 (38%)
Total Net Yards	331	413
Plays-Avg.	64-5.2	68-6.1
Rushing Yards	162	188
AttAvg.	32-5.1	33-5.7
Passing Yards	169	225
PassAttComp	. 27-13-1	34-21-0
Punts-Avg.	8-40.9	6-41.3
Fumbles-Lost	2-1	2-0
Penalties-Yds.	4-30	2-15

#### INDIVIDUAL STATISTICS

0

10

RUSHING: Pit. - Stoudt 9-50; Pollard 9-37; Abercrombie 6-36: F. Harris 6-33: Odom 1-4: T. Harris 1-2. L.A. - Allen 13-121, 2 TD; Hawkins 10-25, 1 TD; King 6-20, 1 TD; Plunkett 2-23; Guy 1-2: Wilson 1-(-3).

PASSING: Pit. - Stoudt 20-10-1. 187. 1 TD: Malone 7-3-0, 22. L.A. - Plunkett 34-21-0, 232.

RECEIVING: Pit. - F. Harris 4-31; Capers 2-54; Cunningham 2-32; Sweeney 2-24; Stallworth 1-58, 1 TD; Odom 1-6; Abercrombie 1-4. L.A. - Christensen 7-88; Branch 6-76; Allen 5-38; Barnwell 3-30.

## 1984 AFC Divisional Playoff

Pittsburgh 24, Denver 17 **December 30, 1984** (74,981)

**DENVER** — The Steelers overcame a near-disastrous start, a blocked punt and three missed field goals to earn their first postseason win since Super Bowl XIV. a 24-17 victory over Denver.

Eric Williams' interception and 28-yard return to the two-yard line with three and a half minutes to go set up the winning touchdown, scored on a gutty two-yard plunge by Frank Pollard. Twice the Steelers came back from seven point deficits and their three scoring drives prior to the final TD averaged almost 70 yards while the Broncos, meanwhile, never traveled more than 46 yards for their 17 points.

The game opened with Mark Malone losing two fumbles in Pittsburgh's first two possessions. However, Malone rebounded from his early miscues to complete six-of-eight passes on the Steelers' two scoring drives that gave them a halftime lead, 10-7.

A blocked punt on Pittsburgh's first second half possession gave Denver the ball on the four-yard line but for the second time inside their own 10, the Steeler defense stiffened and the Broncos had to settle for a field goal. The next time the Broncos had the ball they broke the 10-10 tie with their most impressive offensive series of the game with the touchdown coming on a John Elway bullet to Steve Watson, the Denver offensive hero with 11 receptions. After a 10-yard touchdown reception by Louis Lipps on which he broke several tackles, the Broncos managed only two first downs the rest

Two plays after a Gary Anderson missed field goal attempt, Williams turned the game around again with his big interception. Pollard with 99 yards and Abercrombie with 75 had postseason career highs rushing while Gary Dunn had his first career interception in the second quarter to end a Denver threat on the four-yard line.

#### **GAME SUMMARY**

STEELERS		0	10	7	7	24
Broncos		7	0	10	0	17
TEAM	Q	PLAY			DRIVE	SCORE
DEN	1	Wright 9 pass from	Elway (Karlis kid	k)	5-22, 8:30	0-7
PIT	2	Anderson 28 FG			12-62, 0:04	3-7
PIT	2	Pollard 1 run (Ande	erson kick)		8-78, 13:46	10-7
DEN	3	Karlis 21 FG			4-0, 2:50	10-10
DEN	3	Watson 20 pass from Elway (Karlis kick)			6-46, 7:45	10-17
PIT	3	Lipps 10 pass from Malone (Anderson kick)		7-66, 11:41	17-17	
PIT	4	Pollard 2 run (Anderson kick)			3-2, 13:01	17-24

#### **TEAM STATISTICS**

	Broncos	Steelers
First Downs	15 (4-11-0)	25 (12-13-0)
Third Downs	4-13 (31%)	5-13 (39%)
Total Net Yards	250	381
Plays-Avg.	64-3.9	70-5.4
Rushing Yards	51	169
AttAvg.	22-2.3	40-4.2
Passing Yards	199	212
PassAttComp	. 38-20-2	28-17-0
Punts-Avg.	4-42.3	3-28.3
Fumbles-Lost	2-0	3-2
Penalties-Yds.	1-5	4-30

#### INDIVIDUAL STATISTICS

RUSHING: Pit. - Pollard 16-99, 2 TD; Abercrombie 17-75; Veals 1-1; Lipps 1-0; Malone 5-(-6). Den. - Winder 15-37; Elway 4-16; Willhite 1-1: Parros 1-0: Watson 1-(-3).

PASSING: Pit. - Malone 28-17-0, 224 1 TD. Den. - Elway 37-19-2, 184 2 TD; Willhite

RECEIVING: Pit. - Lipps 5-86, 1 TD; Pollard 4-48; Stallworth 3-38; Abercrombie 3-18; Cunningham 1-19; Thompson 1-15. Den. -Watson 11-177, 1 TD; Winder 4-22; Wright 2-16, 1 TD; Willhite 2-12; Alexander 1-9.

## 1984 AFC Championship

Miami 45, Pittsburgh 28 January 6, 1985 (76,029)

**MIAMI** — Dan Marino set AFC Championship game records with 421 yards passing and four touchdowns to lead the Dolphins to a 45-28 victory over Pittsburgh.

Eleven of Marino's 21 completions were for 20 yards or more and three were at least 40 yards, as the Steelers secondary could not contain the ultra-quick Dolphin receivers and three of their touchdown drives took less than two minutes to complete.

The Steelers controlled the ball on the ground most of the first half but after they had taken a 14-10 lead on John Stallworth's NFL record 11th touchdown reception in postseason, the Dolphins scored two touchdowns in the last 2:52 of the half and added another one on their first possession of the second half.

Following the scoring barrage, the Steelers were forced to open up their offense and stray away from their ball-control game which was very effective in the first 30 minutes and had accounted for 123 yards rushing and a four-minute edge in possession time. If there was a turning point, it came with a minute and a half left in the first half and Miami holding a 17-14 lead when Mark Malone suffered his third interception which the Dolphins quickly converted into a touchdown and a 10-point margin.

From the end of the first half to their first series of the fourth quarter, the Dolphins scored on five straight possessions. The 1,024 total yards by both teams was an AFC title game record as was the 50 first downs. Stallworth added to his touchdown reception mark with a tumbling third-quarter touchdown reception that brought the Steelers to within 10 points. Marino answered with 80 and 66-yard drives to put the game out of reach. Malone had career-highs with 20 completions and 312 yards passing.

#### **GAME SUMMARY**

STEE! Dolph			7 17	7 14	7 7	28 45
TEAM	Q	PLAY			DRIVE	SCORE
MIA	1	Clayton 40 pass from Mari	no (von Schama	nn kick)	4-67, 7:15	0-7
PIT	1	Erenberg 7 run (Anderson	Erenberg 7 run (Anderson kick)			7-7
MIA	2	von Schamann 26 FG	von Schamann 26 FG			7-10
PIT	2	Stallworth 65 pass from Ma	alone (Anderson	kick)	3-71, 12:08	14-10
MIA	2	Duper 41 pass from Marino	o (von Schaman	n kick)	5-77, 13:30	14-17
MIA	2	Nathan 2 run (von Schama	ann kick)	,	5-35, 14:24	14-24
MIA	3	Duper 36 pass from Marino	Duper 36 pass from Marino (von Schamann kick)			14-31
PIT	3	Stallworth 19 pass from Malone (Anderson kick)		9-72, 7:05	21-31	
MIA	3	Bennett 1 run (von Schamann kick)		,	10-80, 13:20	21-38
MIA	4	Moore 6 pass from Marino (von Schamann kick)			9-66 3:55	21-45

#### **TEAM STATISTICS**

Capers 29 pass from Malone (Anderson kick)

PIT

	Dophins	Steelers
First Downs	28 (10-18-0)	22 (8-14-0)
Third Downs	4-11 (36%)	6-11 (54%)
Total Net Yards	569	455
Plays-Avg.	71-8.0	68-6.7
Rushing Yards	134	143
AttAvg.	38-3.5	32-4.5
Passing Yards	435	312
PassAttComp	p. 33-22-1	36-20-3
Punts-Avg.	2-42.5	3-43.7
Fumbles-Lost	1-1	2-1
Penalties-Yds.	3-25	3-30

#### **INDIVIDUAL STATISTICS**

5-84, 14:35

RUSHING: Pit. - Abercrombie 15-68; Pollard 11-48; Erenberg 6-27, 1 TD. Mia. - Nathan 19-64, 1 TD; Bennett 8-33, 1 TD; Johnson 10-39; Strock 1-(-2).

**PASSING: Pit.** Malone 36-20-3, 312, 3 TD. **Mia.** – Marino 32-21-1, 421, 4 TD; Nathan 1-1-0, 9.

**RECEIVING: Pit.** –Stallworth 4-111, 2 TD; Erenberg 5-59; Lipps 3-45; Sweeney 3-42; Pollard 3-13; Capers 1-29; Abercrombie 1-13. **Mia.** – Nathan 8-114; Duper 5-148, 2 TD; Clayton 4-95 1 TD; Moore 2-34, 1 TD; Hardy 2-16; Rose 1-28.

### 1989 AFC Wild Card Game

Pittsburgh 26, Houston 23 (OT)

December 31, 1989

(58,306)

**HOUSTON** — Houston attempted and missed a 55-yard field goal on their first possession and had a punt blocked by linebacker Jerry Olsavsky on their second to set up running back Tim Worley's nine-yard touchdown run which came on a fourth-and-one situation to set the tone for a 26-23 overtime win.

Both teams then added three field goals each before the Oilers staged a fourth-quarter comeback.

Quarterback Warren Moon hit wide receiver Ernest Givins with touchdown passes of 19 and nine yards to put Houston ahead 23-16 with 6:02 left in the game. The Steelers then marched 82 yards on 11 plays, including a 22-yard reverse by wide receiver Dwight Stone, to tie the score at 23-23 with 46 seconds remaining.

In overtime, Pittsburgh got the ball first but was forced to punt after three plays, giving Houston possession at their own 45-yard line. On the Oilers' first play, running back Lorenzo White ran left and fumbled when hit by cornerback Rod Woodson, who recovered the ball at the Houston 46. Five plays later, Gary Anderson booted a 50-yard field goal to end the game at 3:26 of overtime.

Anderson's field goal broke two Steelers postseason records, for most in a game (four) and longest. Running back Merril Hoge became the second Steelers running back to rush for 100 yards in a postseason game, while the Oilers' Givins finished with 11 receptions for 136 yards and two touchdowns.

#### **GAME SUMMARY**

10

Oilers		0 6	3	14	0	23
TEAM	Q	PLAY			DRIVE	SCORE
PIT	1	Worley 9 run (Anderson kick)			5-32, 12:07	7-0
HOU	2	Zendejas 26 FG			18-87, 5:53	7-3
HOU	2	Zendejas 35 FG			5-24, 8:50	7-6
PIT	2	Anderson 25 FG			8-78, 13:03	10-6
HOU	3	Zendejas 26 FG			4-6, 3:30	10-9
PIT	3	Anderson 30 FG			7-30, 11:55	13-9
PIT	4	Anderson 48 FG			9-33, 0:30	16-9
HOU	4	Givins 18 pass from Moon (Zendejas	kick)		10-80, 5:46	16-16
HOU	4	Givins 9 pass from Moon (Zendejas k	ick)		5-38, 8:58	16-23
PIT	4	Hoge 1 run (Anderson kick)			11-82, 14:14	23-23
PIT	5	Anderson 50 FG			5-14, 3:26	26-23

#### **TEAM STATISTICS**

**STEELERS** 

	Steelers	Oilers
First Downs	17 (8-9-0)	22 (2-18-2)
Third Downs	3-14 (21%)	8-18 (44%)
Total Net Yards	289	380
Plays-Avg.	64-4.5	73-5.2
Rushing Yards	177	65
AttAvg.	30-5.9	25-2.6
Passing Yards	112	315
PassAttComp	. 33-15-0	48-29-0
Punts-Avg.	6-25.3	4-33.0
Fumbles-Lost	1-1	3-2
Penalties-Yds.	5-40	8-45

#### INDIVIDUAL STATISTICS

26

**RUSHING:** Pit. - Hoge 17-100, 1 TD; Worley 11-54, 1 TD; Stone 1-22; Brister 1-1. **Hou**. - Pinkett 8-26; White 7-13; Rozier 5-12; Moon 3-12; Highsmith 2-2.

**PASSING: Pit.** - Brister 33-15-0 127. **Hou**. - Moon 48-29-0 315, 2 TD.

**RECEIVING:** Pit. - Worley 4-23; Mularkey 3-40; Hoge 3-26; Lipps 3-24; HIII 1-7; Stock 1-7. **Hou.** - Givins 11-136 2 TD; HiII 6-98; Pinkett 3-24; Highsmith 3-21; Jeffires 3-16; Duncan 2-15; Rozier 1-5.

1989 Divisional Playoff Denver 24, Pittsburgh 23 January 7, 1990 (75,868)

**DENVER** — The Steelers dominated Denver throughout the game before falling behind by one point with 2:27 remaining, and suffered a 24-23 loss. A fumbled snap from shotgun formation on third down led to the defeat and eliminated them from advancing to the AFC Championship game.

The Steelers produced a season-high 404 offensive yards including 180 total yards by running back Merril Hoge, but Denver marched 71 yards in nine plays on a fourth-quarter drive for the winning touchdown.

The Steelers had a lead throughout the game, opening with the first of Gary Anderson's three field goals. In the second quarter, Hoge swept left end untouched for a seven-yard touchdown run that extended the Steelers' lead to 10-0 and capped a 93-yard drive that began with a 45-yard run by Hoge.

The Broncos responded with a 12-play, 75-yard drive with running back Melvin Bratton scoring the first of his two one-yard touchdown runs

Wide receiver Louis Lipps gave Pittsburgh a 10-point lead again with a nine-yard touchdown catch from Bubby Brister, but the Broncos tied the score at 17-17 on wide receiver Vance Johnson's 37-yard reception. Anderson's 35- and 32-yard field goals extended the Steelers' lead to six before Bratton's touchdown and the PAT put Denver ahead, 24-23.

Hoge became the first Steelers player to have consecutive 100-yard rushing games in postseason as he ran 10 times for 100 yards in the first half. Anderson set a team record with his seventh consecutive field goal in postseason, while Brister's 65.5 percent completion rate (19 of 29) was the fourth highest in team history for a game.

#### **GAME SUMMARY**

Bronc		3 0	14 10	3 7	3 7	23 24	
TEAM	Q	PLAY			DRIVE	SCORE	
PIT	1	Anderson 32 FG			13-65	3-0	
PIT	2	Hoge 7 run (Anderson kick	<b>(</b> )		5-93	10-0	
DEN	2	Bratton 1 run (Treadwell kick)			12-75	10-7	
PIT	2	Lipps 9 pass from Brister (	Anderson k	ick)	12-77	17-7	
DEN	2	Treadwell 43 FG			3-41	17-10	
DEN	3	Johnson 37 pass from Elw	ay (Treadw	ell kick)	1-37	17-17	
PIT	3	Anderson 35 FG			10-62	20-17	
PIT	4	Anderson 32 FG			10-34	23-17	
DEN	4	Bratton 1 run (Treadwell kick)			9-71	23-24	

#### **TEAM STATISTICS**

	Steelers	Broncos
First Downs	19 (7-12-0)	19 (8-9-2)
Third Downs	9-15 (60%)	6-10 (60%)
Total Net Yards	404	364
Plays-Avg.	61-6.6	52-7.0
Rushing Yards	175	138
AttAvg.	32-5.5	31-4.5
Passing Yards	229	226
PassAttComp	. 29-19-0	20-12-1
Punts-Avg.	2-43.0	4-37.5
Fumbles-Lost	2-2	1-0
Penalties-Yds.	8-50	2-19

#### **INDIVIDUAL STATISTICS**

**RUSHING:** Pit. - Hoge 16-120, 1 TD; Worley 13-50; Brister 2-4; Lipps 1-1. **Den**. - Humphrey 18-85; Elway 7-44; Sewell 1-6; Bratton 4-3, 2 TD; Winder 1-0.

**PASSING: Pit.** - Brister 29-19-0 229, 1 TD. **Den**. - Elway 20-12-1 239, 1 TD.

**RECEIVING:** Pit. - Hoge 8-60; Lipps 3-29, 1 TD; Stone 3-18, Mularkey 2-36; Worley 1-33; Stock 1-30; Thompson 1-23. **Den**. - Jackson 5-111; Johnson 3-85, 1 TD; Young 2-22; Nattiel 1-15; Humphrey 1-6.

## 1992 AFC Divisional Playoff

Buffalo 24, Pittsburgh 3 January 9, 1993 (60,407)

**PITTSBURGH** — Ten years to the day since their last home playoff game, the Steelers fell victim to turnovers and a tough Buffalo defense in front of a then-Three Rivers Stadium-record crowd of 60,407, for a 24-3 loss.

Gary Anderson's 38-yard field goal on their first drive was the extent of Pittsburgh's scoring as Neil O'Donnell threw two interceptions, fumbled once and was sacked seven times in his first action since December 6.

The Bills' first touchdown came on a one-yard pass from Frank Reich to offensive lineman Mitch Frerotte while the Steelers lost two interceptions and a fumble in the first half to fall behind 7-3. Buffalo scored on their first three possessions of the second half while the Steelers punted twice, failed to convert a fourth-down attempt and gave the ball up on downs following an aborted field goal try on their four second-half drives.

A turning point in the game came in the middle of the third quarter when left cornerback Richard Shelton stepped in front of Don Beebe but was unable to make the interception with an open field in front of him. James Lofton caught a 17-yard scoring pass on the next play to give the Bills a 14-3 lead.

The Steelers got inside the Buffalo 20 only twice and got a field goal, but Buffalo capitalized with three touchdowns on three trips inside the Pittsburgh 20.

Thurman Thomas was held to 54 yards rushing although Kenneth Davis gained 104 yards on 10 carries. Barry Foster countered with 104 yards on 20 carries in his first postseason game.

#### **GAME SUMMARY**

Bills STEEL	ERS.	0 3	7 0	10 0	24 3	
TEAM	Q	PLAY			DRIVE	SCORE
PIT	1	Anderson 38 FG			9-33, 4:32	3-0
BUF	2	Frerotte 1 pass from F	Reich (Christie	kick)	9-59, 4:31	3-7
BUF	3	Lofton 17 pass from R	Lofton 17 pass from Reich (Christie kick)			3-14
BUF	4	Christie 43 FG (Christ	ie kick)		10-44, 5:49	3-17
BUF	4	Gardner 1 run (Christi	e kick)		8-86, 5:20	3-24

#### **TEAM STATISTICS**

	Bills	Steelers
First Downs	19 (7-11-1)	18 (7-10-1)
Third Downs	8-14 (57%)	6-12 (50%)
Total Net Yards	325	240
Plays-Avg.	63-5.2	63-3.8
Rushing Yards	169	129
AttAvg.	39-4.3	27-4.8
Passing Yards	156	111
PassAttComp	. 23-16-0	29-15-2
Punts-Avg.	4-42.3	3-37.3
Fumbles-Lost	0-0	4-1
Penalties-Yds.	4-33	2-23

#### **INDIVIDUAL STATISTICS**

**RUSHING: Pit.** – Foster 20-104; O'Donnell 4-26; Thompson1-3; Stone 1(-4); Royals 1-0. **Buf.** – Thomas 19-54; Gardner 7-22, 1 TD; Davis 10-104; Reed 1-(-8); Reich 2-(-3).

**PASSING:** Pit. – O'Donnell 29-15-2, 163. Buf. – Reich 23-16-0, 160, 2 TD.

RECEIVING: Pit. – Mills 8-93; Davenport 3-54; Stone 1-9; Foster 3-7. Buf. – Metzelaars 2-11; Beebe 6-72; Thomas 3-25; Frerotte1-1, 1 TD; Lofton 2-29 1 TD; McKeller 2-22.

1993 Wild Card Game Kansas City 27, Pittsburgh 24 (OT) January 8, 1994 (74,515)

KANSAS CITY — The Steelers never trailed until Nick Lowery's 32-yard field goal 11:03 into overtime clinched the 27-24 Kansas City win.

Scoring on their first drive, Pittsburgh held a 10-point lead at halftime before the Chiefs came back with 17 second-half points, tying the Steelers at 17-17 in the fourth quarter and at 24-24 with 1:43 left in the game.

The final tying touchdown was set up on a blocked punt by the Chiefs' Keith Cash, which was returned 31 yards by Fred Jones to the Pittsburgh nine-yard line.

From there, on fourth-and-goal, Joe Montana found Tim Barnett in the back of the end zone with his only touchdown pass.

The Steelers were then forced to punt again, and the Chiefs drove to the Pittsburgh 25 with an opportunity to take the lead, but Lowery's 43-yard field goal try was wide right with 12 seconds remaining.

In overtime, both teams punted on their first possession before Kansas City marched 66 yards in 11 plays to the Pittsburgh 14, setting up Lowery's game-winner.

Neil O'Donnell threw three touchdown passes, one each to tight ends Adrian Cooper and Eric Green as well as wide receiver Ernie Mills, while completing 23-of-42 attempts for 286 yards. Despite throwing incomplete on his first seven passes, Montana completed 28 of 42 for 276 yards and was sacked four times, three by Gerald

The Steelers converted nine of 19 third-down plays with a good mix of runs and passes, and had a possession advantage of 32:08 to 27:52 in regulation, but the Chiefs held the ball for 8:13 in overtime and limited the Steelers to just 2:50.

#### **GAME SUMMARY**

STEELERS 7 10 0 7				7	0	24				
Chiefs 7 0 3 14						3	27			
	TEAM	Q	PLAY					DRIVE	SCORE	
	PIT	1	Cooper 10	pass fro	m O'Donnell	(Anderson	kick)	9-66, 5:00	7-0	
	KC	1	Birden 23	pass fror	n Krieg (Low	ry kick)		7-75, 2:21	7-7	
	PIT	2	Anderson	30 FG				15-63, 7:05	10-7	
	PIT	2	Mills 26 fro	m O'Dor	nnell (Anders	on kick)		6-51, 0:37	17-7	
	KC	3	Lowery 23	FG				11-49, 5:11	17-10	
	KC	4	Allen 2 run	(Lowery	kick)			9-80, 5:18	17-17	
	PIT	4	Green 22	oass fron	n O'Donnell (	(Anderson ki	ck)	9-74, 4:47	24-17	
	KC	4	Barnett 7 p	ass from	n Montana (L	owery kick)		4-9, 0:46	24-24	
	KC	5	Lowery 32	FG				11-66, 5:59	24-27	

#### **TEAM STATISTICS**

	Steelers	Chiefs
First Downs	21 (5-15-1)	28 (7-19-2)
Third Downs	9-19 (47%)	4-13 (31%)
Total Net Yards	369	` 401
Plays-Avg.	80-4.6	81-5.0
Rushing Yards	97	125
AttAvg.	35-2.8	33-3.8
Passing Yards	272	276
PassAttComp	. 42-23-0	44-29-0
Punts-Avg.	7-38.3	6-44.8
Fumbles-Lost	1-0	0-0
Penalties-Yds.	5-40	5-25

#### **INDIVIDUAL STATISTICS**

RUSHING: Pit. - Thompson 25-60: Hoge 6-27: Stone 3-11; O'Donnell 1-(-1). K.C. - Allen 21-67 1 TD; Anders 5-27; Montana4-13; McNair 2-9;

PASSING: Pit. - O'Donnell 42-23-0. 286 3 TD. K.C. - Montana 43-28-0, 276 1 TD; Krieg 1-1-0, 23 1 TD.

RECEIVING: Pit. - Graham 7-96; Mills 4-60, 1 TD; Hoge 3-43; Stone 3-36; Thompson 3-4; Green 2-37, 1 TD; Cooper 1-10, 1 TD. K.C. -Cash 7-56; Birden 6-72, 1 TD; Allen 4-29; Anders 3-30; Barnett 3-30, TD; Davis 2-47; Hayes 2-11; Hughes 1-15; McNair 1-9.

## 1994 AFC Divisional Playoff

Pittsburgh 29, Cleveland 9 January 7, 1995 (58, 185)

**PITTSBURGH** — Pittsburgh scored on its first three possessions on drives of 65, 53 and 74 yards en route to a 29-9 victory at Three Rivers Stadium.

The Browns made it 17-3 with a 22-yard Matt Stover field goal. Pittsburgh got one more opportunity when Tim McKyer intercepted Vinny Testaverde on the Cleveland 27 yard-line and returned it to the six, with 46 seconds remaining in the half. Three plays later, Pittsburgh took a 24-3 halftime lead when Neil O'Donnell hit Yancey Thigpen for a nine-yard grab.

The Steelers added a 40-yard Anderson field goal in the third quarter and a safety by Carnell Lake in the fourth quarter.

Cleveland drove into Pittsburgh territory just three times in 12 possessions. The Steelers outgained Cleveland 424 yards to 186, 23 first downs to 10 and had 42:27 to 17:33 advantage in time of

The victory was Pittsburgh's first playoff win in five years.

#### **GAME SUMMARY**

STEELERS 3 21				3	2	29			
TEA	М (	Q	PLAY				DRIVE	SCORE	
PIT	1	1	Anderson 29 FG				13-65, 7:20	3-0	
PIT	2	2	Green 2 pass from O'Donnell (Anderson kick)				8-53, 4:37	10-0	
PIT	2	2	Williams 26 run (And	derson k	ick)		6-74, 3:10	17-0	
CLE	2	2	Stover 22 FG				6-25, 2:27	17-3	
PIT	2	2	Thigpen 9 pass from	O'Donr	nell (Anderson kicl	k)	3-6, 0:20	24-3	
PIT	3	3	Anderson 40 FG				14-72, 7:52	27-3	
CLE	4	4	McCardell 20 pass f	rom Test	taverde (pass faile	ed)	3-73, 0:43	27-9	
PIT	4	4	Testaverde sacked by Lake for a safety				_	29-9	

#### **TEAM STATISTICS**

**Browns** 

	Browns	Steelers
First Downs	10 (3-6-1)	23 (14-9-0)
Third Downs	2-11 (18%)	8-15 (53%)
Fourth Downs	1-2 (50%)	0-0 (0%)
Total Net Yards	186	424
Plays-Avg.	50-3.7	75-5.7
Rushing Yards	55	238
AttAvg.	17-3.2	51-4.7
Passing Yards	131	186
Sacked by Opp.	2-13	0-0
PassAttComp	. 31-13-2	23-16-0
Punts-Avg.	5-38	5-38.2
Penalties	2-17	4-50
Fumbles-Lost	0-0	2-1
Time of Poss.	17:33	42:27

#### INDIVIDUAL STATISTICS

RUSHING: Cle. - Byner 9-43: Hoard 3-8: Metcalf 5-4. Pit. - Foster 24-133; Morris 22-60; Williams 2-43, 1 TD; Tomczak 3-2.

PASSING: Cle. - Testaverde 31-13-2, 144, 1 TD. Pit. - O'Donnell 23-16-0, 186, 2 TD.

RECEIVING: Cle. - Jackson 3-47; McCardell 3-47. 1 TD: Metcalf 2-18: Carrier 2-8: Byner 1-14; Hoard 1-5; Kinchen 1-5. Pit. - Mills 5-117; Williams 4-20; Green 3-21, 1 TD; Hastings 2-18; Thigpen 2-10, 1 TD.

## 1994 AFC Championship

San Diego 17, Pittsburgh 13 January 15, 1995 (61,545)

**PITTSBURGH** — The Chargers used a goal-line stand in the final two minutes to deal Pittsburgh a heart-breaking 17-13 loss before a record crowd of 61,545 at Three Rivers Stadium.

Pittsburgh opened the game with a 13-play, 67-yard drive to take a 7-0 lead. Twice the Steelers advanced inside San Diego's 20-yard line but only came away with two Gary Anderson field goals.

Pittsburgh led 13-3 until midway through the third quarter when Chargers' quarterback Stan Humphries connected with Alfred Pupunu for a 43-yard score.

The Steelers, who nearly doubled San Diego's offensive output in all categories, didn't fall behind until there were less than six minutes remaining in the game. A San Diego false start penalty on Harry Swayne nullified a third-down defensive stand to give the Chargers one more chance. On third-down and in need of 14 yards, Humphries hit Tony Martin with a 43-yard score with Tim McKeyer in coverage to give the Chargers a 17-13 lead.

The Steelers began their final drive at their 17 yard-line to the Chargers' three. On fourth down and three yards, San Diego linebacker Dennis Gibson batted down the scoring strike intended for Barry Foster. San Diego controlled the clock for the game's final minute.

#### **GAME SUMMARY**

ERS	7 3	3	0	13	
Q	PLAY		DRIVE	SCORE	
1	Williams 16 run (Anderson kick)		13-67, 7:32	7-0	
2	Carney 20 FG		6-77, 3:11	7-3	
2	Anderson 39 FG		12-51, 3:32	10-3	
3	Anderson 23 FG		9-50, 3:22	13-3	
3	Pupunu 43 pass from Humphries (Carr	ney kick)	5-64, 2:34	13-10	
4	Martin 43 pass from Humphries (Carne	ey kick)	8-80, 4:44	13-17	
	<b>Q</b> 1 2 2 3 3	Q PLAY  Williams 16 run (Anderson kick)  Carney 20 FG  Anderson 39 FG  Anderson 23 FG  Pupunu 43 pass from Humphries (Can	Q PLAY  Williams 16 run (Anderson kick)  Carney 20 FG  Anderson 39 FG  Anderson 23 FG  Pupunu 43 pass from Humphries (Carney kick)	Q         PLAY         DRIVE           1         Williams 16 run (Anderson kick)         13-67, 7:32           2         Carney 20 FG         6-77, 3:11           2         Anderson 39 FG         12-51, 3:32           3         Anderson 23 FG         9-50, 3:22           3         Pupunu 43 pass from Humphries (Carney kick)         5-64, 2:34	Q         PLAY         DRIVE         SCORE           1         Williams 16 run (Anderson kick)         13-67, 7:32         7-0           2         Carney 20 FG         6-77, 3:11         7-3           2         Anderson 39 FG         12-51, 3:32         10-3           3         Anderson 23 FG         9-50, 3:22         13-3           3         Pupunu 43 pass from Humphries (Carney kick)         5-64, 2:34         13-10

#### **TEAM STATISTICS**

Chargers

	Chargers	Steelers
First Downs	13 (4-8-1)	22 (4-17-1)
Third Downs	3-11 (27%)	11-20 (55%)
Fourth Downs	0-0 (0%)	2-3 (67%)
Total Net Yards	226	415
Plays-Avg.	47-4.8	80-5.2
Rushing Yards	66	66
AttAvg.	24-2.8	26-2.5
Passing Yards	160	349
Sacked by Opp.	1-5	0-0
PassAttComp	. 22-11-1	54-32-0
Punts-Avg.	5-38.4	5-44.4
Penalties	3-15	8-111
Fumbles-Lost	0-0	3-1
Time of Poss.	22:47	37:13

#### INDIVIDUAL STATISTICS

7

17

Rille

RUSHING: S.D. - Means 20-69; Humphries 4-(-3). Pit. - Foster 20-47; Williams 3-16; Morris 2-2; O'Donnell 1-1.

**PASSING: S.D.** - Humphries 22-11-1, 165, 2 TD. **Pit.** - O'Donnell 54-32-0, 349, 1 TD.

**RECEIVING:** S.D. - Pupunu 4-76, 1 TD; Means 2-19; Jefferson 2-16; Martin 1-43, 1 TD; Mitchell 1-19; 1-(-8). **Pit.** - Mills 8-106; Williams 7-45, 1 TD; Hastings 5-55; Green 4-80; Thigpen 3-35; Foster 3-12; Hayes 1-16; Morris 1-0.

## 1995 AFC Divisional Playoff

Pittsburgh 40, Buffalo 21 January 6, 1996 (59,072)

**PITTSBURGH** — The Pittsburgh Steelers dealt the Buffalo Bills their worst postseason loss in non-Super Bowl play with a 40-21 defeat in Three Rivers Stadium.

Pittsburgh scored on five of their seven first-half possessions, including touchdowns by John L. Williams and Ernie Mills on their first two drives. Buffalo added a Thurman Thomas touchdown at 49 seconds before the half, but Pittsburgh closed the half with Norm Johnson's third field goal to take a 23-7 halftime lead.

It seemed the game might turn into a rout when Pittsburgh marched to the Bills' four yard-line on the first possession of the second half, but the drive ended with a Greg Evans interception.

The Steelers added a record (tied) fourth field goal by Norm Johnson in the third quarter to take a 19-point lead.

Buffalo battled back with a touchdown pass from Jim Kelly to Thurman Thomas to cut the lead to less than a touchdown with over 11 minutes remaining in the game. Pittsburgh responded with a 76-yard drive that included key third-down receptions by Yancey Thigpen for 21 yards and Andre Hastings for 17 yards. Bam Morris finished off the drive with a 13-yard touchdown run.

Interceptions by Jerry Olsavsky and Levon Kirkland ended the Bills' next two drives, the latter at the Bills' 17 yard-line. Four plays later, the Steelers added a second Bam Morris touchdown and gained a 40-21 advantage at the two-minute warning.

The 40 points scored tied a then Steelers postseason game high (40, Dec. 19, 1976 at Baltimore). The offense ran 78 plays, second most all-time postseason, and the line allowed no sacks for the 12th time in postseason history.

#### **GAME SUMMARY**

STEELERS		7	16	3	14	40	
SIEEL	.EKS	,	10	3	14	40	
TEAM	Q	PLAY			DRIVE	SCORE	
PIT	1	Williams 1 run (Johns	on kick)		9-76, 5:31	7-0	
PIT	2	Mills 10 pass from O'l	Donnell (Johns	on kick)	10-58, 5:23	14-0	
PIT	2	Johnson 45 FG			5-16, 1:14	17-0	
PIT	2	Johnson 38 FG			4-8, 1:43	20-0	
BUF	2	Thomas 1 run (Christi	e kick)		4-49, 0:55	20-7	
PIT	2	Johnson 34 FG			5-53, 0:38	23-7	
PIT	3	Johnson 39 FG			4-4, 0:56	26-7	
BUF	3	Cline 2 pass from Var	Pelt (Christie	kick)	4-42, 2:00	26-14	
BUF	4	Thomas 9 pass from I	Kelly (Christie	kick)	6-36, 2:46	26-21	
PIT	4	Morris 13 run (Johnso	n kick)		9-76, 5:07	33-21	
PIT	4	Morris 2 run (Johnson	kick)		4-23, 1:48	40-21	

#### **TEAM STATISTICS**

	Bills	Steelers
First Downs	18 (6-11-1)	23 (8-15-15)
Third Downs	3-12 (25%)	5-16 (31%)
Fourth Downs	0-0 (0%)	0-0 (0%)
Total Net Yards	250	409
Plays-Avg.	62-4.0	78-5.2
Rushing Yards	94	147
AttAvg.	21-4.5	43-3.4
Passing Yards	156	262
Sacked by Opp.	2-6	0-0
PassAttComp	. 39-18-3	35-19-2
Punts-Avg.	5-39.8	5-32.8
Penalties	5-25	5-41
Fumbles-Lost	3-1	1-0
Time of Poss.	21:56	38:04

#### INDIVIDUAL STATISTICS

21

RUSHING: Buf. - Thomas 13-46, 1 TD; Tasker 1-40; Holmes 4-14; Van Pelt 2-8; Mohr 1-(-14). Pit. - Morris 25-106, 2 TD; Pegram 8-33; Stewart 1-5; Williams 4-3, 1 TD; Mills 1-3; O'Donnell 4-(-3).

**PASSING:** Buf. - Kelly 29-14-3, 135, 1 TD; Van Pelt 10-4-1, 27, 1 TD. **Pit**. - O'Donnell 35-19-2, 262, 1 TD.

**RECEIVING: Buf.** - Johnson 5-28; Cline 3-36, 1 TD; Brooks 3-28; Thomas 3-12, 1 TD; Tasker 2-38; Reed 2-20. **Pit.** - Mills 5-66, 1 TD; Thigpen 3-77; Hastings 3-39; Stewart 2-27; Pegram 2-21; Morris 2-7; Hayes 1-17; Williams 1-8.

## 1995 AFC Championship

Pittsburgh 20, Indianapolis 16 January 14, 1996 (61,062)

**PITTSBURGH** — The Pittsburgh Steelers exorcised the demons of the 1994 AFC Championship game with a 20-16 heart-stopper over the Indianapolis Colts to advance to the Super Bowl.

For the second straight year it was a pass on the game's final play that determined Pittsburgh's Super Bowl future. A Hail Mary pass by Colts' quarterback Jim Harbaugh to Aaron Bailey was batted away by DB Randy Fuller to send the Steelers to Arizona.

The game was reminiscent of the 1995 AFC Championship game. The Steelers had a 10-6 advantage at halftime with a five-yard touchdown pass from Neil O'Donnell to Kordell Stewart in the closing seconds of the half and a first quarter Norm Johnson field goal.

The Colts' scoring came from the foot of kicker Cary Blanchard. Indianapolis added a third field goal on their opening drive in the third quarter to pull within one point.

The Steelers countered with a second Norm Johnson field goal, but found themselves behind 16-13 after Jim Harbaugh hit Floyd Turner for a 47-yard touchdown strike with 8:46 remaining in the game.

The Steelers and the Colts traded punts as the clock slipped to 3:03 and Pittsburgh took over the ball at their own 33 yard-line. After a fourth-down reception by Andre Hastings, O'Donnell hit Ernie Mills along the right sideline for a 37-yard gain to advance to the Colts' one-yard line. Two plays later, Bam Morris punched in the go-ahead touchdown.

However, the Colts weren't ready to be corralled. Starting at his own 16-yard line, Jim Harbaugh led Indianapolis to the Pittsburgh 29-yard line before throwing the "Hail Mary" pass with just five seconds left in the game.

#### **GAME SUMMARY**

Colts			3	3	3	7	16
STEE	LEF	RS	3	7	3	7	20
TEAM	Q	PLAY				DRIVE	SCORE
IND	1	Blanchard 34 FG				4-7, 1:58	0-3
PIT	1	Johnson 31 FG				11-40, 5:53	3-3
IND	2	Blanchard 36 FG				17-80, 7:27	3-6
PIT	2	Stewart 5 pass from	O'Donne	ll (Johnson kic	k)	10-61, 5:03	10-6
IND	3	Blanchard 37 FG				10-61, 5:03	10-9
PIT	3	Johnson 36 FG				7-44, 3:17	13-9
IND	4	Turner 47 pass from	Harbaugl	h (Blanchard k	ick)	4-70, 2:11	13-16
PIT	4	Morris 1 run (Johnso	n kick)			8-67, 1:29	20-16

#### **TEAM STATISTICS**

	Colts	Steelers
First Downs	16 (4-12-0)	21 (6-12-3)
Third Downs	5-15 (33%)	6-14 (43%)
Fourth Downs	1-1 (100%)	1-1 (100%)
Total Net Yards	186	285
Plays-Avg.	50-3.7	66-4.3
Rushing Yards	83	80
AttAvg.	23-3.6	24-4.3
Passing Yards	245	205
Sacked by Opp.	3-22	1-0
PassAttComp	. 34-21-0	41-25-1
Punts-Avg.	4-50	4-38.8
Penalties	5-57	4-25
Fumbles-Lost	1-0	0-0
Time of Poss.	30:36	29:24

#### INDIVIDUAL STATISTICS

RUSHING: Ind. - Warren 15-53; Harbaugh 6-29; Crockett 1-2; Humphrey 1-(-1). Pit. - Pegram 10-46; Stewart 4-12; Morris 7-9; Williams 1-6; Mills 1-5; O'Donnell 1-2.

**PASSING: Ind.** - Harbaugh 33-21, 267, 1 TD; Warren 1-0-0. **Pit.** - O'Donnell 41-25-1, 205, 1 TD.

RECEIVING: Ind. - Dawkins 7-96; Warren 7-37; Turner 3-73; Crockett 2-22; Dilger 1-30; Bailey 1-9. Pit. - Thigpen 6-65; Williams 4-21; Morris 4-11; Mills 3-52; Hastings 3-21; Stewart 2-18; Holliday 1-8; Bruener 1-6; Pegram 1-3.

### 1996 AFC Wild Card Game

Pittsburgh 42, Indianpolis 14 December 29, 1996 (61,062)

**PITTSBURGH** — The Steelers overcame two first-half turnovers to score the most points in Steelers playoff history and the team's most decisive postseason win in 18 years with a 42-14 victory against Indianapolis.

The team scored the game's first 13 points and final 29 with a ground attack that ranked fourth in Steelers postseason history.

The Steelers took a 10-0 lead with Norm Johnson field goal and Kordell Stewart's one-yard touchdown scamper that was set up by a Jahine Arnold 31-yard punt return. Pittsburgh added a 50-yard Johnson field goal to start the second quarter.

Indianapolis responded with 14 unanswered points for a 14-13 halftime lead.

Pittsburgh regained the momentum on the opening drive of the second half. Starting from their own nine-yard line, the Steelers marched 91 yards in 16 plays while running 9:30 off the clock. The drive ended with a Jerome Bettis touchdown and a Stewart to John Farquhar two-point conversion.

The Steelers offense churned out 228 yards in the second half, while the defense held the Colts to 22 second-half yards and two first downs. Included in the Steelers three fourth-quarter touchdowns was Witman's 31-yard rushing touchdown which was his first NFL touchdown and second-longest postseason touchdown run in Steelers' history.

Five rushing touchdowns was a single-game postseason record. It was the fourth time in a Steeler playoff history they had a 100-yard rusher and 100-yard receiver in a game. The Steelers' 42 points was their highest point total in the postseason.

#### **GAME SUMMARY**

	Colts			0	14	0	0	14	
STEELERS 10 3				8	21	42			
	TEAM	Q	PLAY				DRIVE	SCORE	
	PIT	1	Johnson 29 FG				8-51, 3:26	3-0	
	PIT	1	Stewart 1 run (Johnso	on kick)			4-31, 1:39	10-0	
	PIT	2	Johnson 50 FG				7-26, 2:25	13-0	
	IND	2	Daniels 59 interception	n return (l	Blanchard kick)		-	13-7	
	IND	2	Bailey 9 pass from Ha	arbaugh (E	Blanchard kick)		4-60, 1:50	13-14	
	PIT	3	Bettis 1 run (Stewart pass to Farguhar)				16-91, 9:30	21-14	
	PIT	4	Bettis 1 run (Johnson	kick)			5-18, 2:13	28-14	
	PIT	4	Witman 31 run (Johns	son kick)			5-71, 2:39	34-14	
	PIT	4	Stewart 3 run (Johnso	on kick)			7-40. 3:14	42-14	

#### **TEAM STATISTICS**

	Colts	Steelers
First Downs	8 (0-7-1)	24 (16-7-1)
Third Downs	5-15 (33%)	6-12 (50%)
Fourth Downs	0-1 (0%)	0-0 (0%)
Total Net Yards	146	407
Plays-Avg.	52-2.8	73-5.6
Rushing Yards	41	231
AttAvg.	15-2.7	51-4.5
Passing Yards	105	176
Sacked by Opp.	4-35	0-0
Pass AttComp.	33-13-1	22-14-2
Punts-Avg.	8-42.4	2-41.5
Penalties	6-30	3-19
Fumbles-Lost	1-1	2-1
Time of Poss.	22:24	37:36

#### INDIVIDUAL STATISTICS

RUSHING: Ind. – Faulk 9-25; Groce 2-11; Harbaugh 3-6; Warren 1-(-1). Pit. – Bettis 25-102, 2 TD; Stewart 9-48, 2 TD; Witman 7-48; 1 TD; McAfee 5-21; Hastings 2-7; Mills 1-4; Lester 1-2; Tomczak 1-(-1).

**PASSING:** Ind. - Harbaugh 32-12-1, 134, 1 TD; Justin 1-1-0, 6. **Pit.** - Tomczak 21-13-2, 176; Stewart 1-1-0, 0.

**RECEIVING: Ind.** – Harrison 3-71; Stablein 3-28; Faulk 3-10; Dawkins 2-18; Baily 1-9, 1 TD; Dilger 1-4. **Pit.** – Johnson 5-109; Hastings 3-30; Botkin 2-26; Lester 2-7; Bettis 1-4; McAfee 1-0.

## 1996 AFC Divisional Playoff

New England 28, Pittsburgh 3 January 5, 1997 (60,188)

**FOXBORO**, **Mass**. — The Steelers playoff hopes ended on a fog enshrouded field in Foxboro and a 28-3 defeat.

It was a game of big plays from the opening drive. Unfortunately, the Patriots made them and scored on three of their first four possessions.

Quarterback Drew Bledsoe hit Terry Glenn for a 53-yard gain against Rod Woodson on New England's first play from scrimmage. One play later, Curtis Martin made the score, 7-0.

The Steelers second possession ended with their second punt. New England used a short field to gain a 14-0 lead with a Bledsoe to Keith Byars 34-yard touchdown reception.

New England added an exclamation point when Martin broke a 78-yard touchdown run to open the second quarter. Pittsburgh's struggling offense gained just 29 yards in 13 plays in three first-quarter possessions. They fared no better in the second quarter, converting just one of seven third-down plays.

Jerome Bettis, despite two pulled groin muscles, tried to carry the ground attack. The Steelers turned a Chad Brown interception into a Norm Johnson field goal, giving them their only points of the day. But two second-half interceptions, including one that led to a third Martin touchdown, kept the Steelers from making a rally.

#### **GAME SUMMARY**

EKS	14	7	0	7	28
Q	PLAY			DRIVE	SCORE
1	Martin 2 run (Vinatieri ki	ick)		2-55, 0:51	0-7
1	Byars 34 pass from Ble	dsoe (Vinatie	eri kick)	4-59, 1:59	0-14
2	Martin 78 run (Vinatieri	kick)		1-78, 0:12	0-21
3	Johnson 29 FG			5-26, 2:50	3-21
4	Martin 23 run (Vinatieri	kick)		6-61, 3:49	3-28
	Q 1 1 2 3	Q PLAY 1 Martin 2 run (Vinatieri ki 1 Byars 34 pass from Ble 2 Martin 78 run (Vinatieri 3 Johnson 29 FG	PLAY Martin 2 run (Vinatieri kick) Byars 34 pass from Bledsoe (Vinatie Martin 78 run (Vinatieri kick) Johnson 29 FG	Q PLAY 1 Martin 2 run (Vinatieri kick) 1 Byars 34 pass from Bledsoe (Vinatieri kick) 2 Martin 78 run (Vinatieri kick) 3 Johnson 29 FG	Q     PLAY     DRIVE       1     Martin 2 run (Vinatieri kick)     2-55, 0:51       1     Byars 34 pass from Bledsoe (Vinatieri kick)     4-59, 1:59       2     Martin 78 run (Vinatieri kick)     1-78, 0:12       3     Johnson 29 FG     5-26, 2:50

#### **TEAM STATISTICS**

	Steelers	Patriots
First Downs	12 (7-5-0)	17 (9-6-2)
Third Downs	3-18 (17%)	5-13 (38%)
Fourth Downs	2-4 (50%)	0-1 (0%)
Total Net Yards	213	346
Plays-Avg.	69-3.1	60-5.8
Rushing Yards	123	194
AttAvg.	27-4.6	32-6.1
Passing Yards	90	152
Sacked by Opp.	3-20	2-15
PassAttComp	. 39-16-2	26-15-2
Punts-Avg.	9-42	7-43.6
Penalties	3-15	2-21
Fumbles-Lost	0-0	0-0
Time of Poss.	28:39	31:21

#### **INDIVIDUAL STATISTICS**

RUSHING: Pit. - Bettis 13-43; McAfee 5-30; Tomczak 2-20; Stewart 4-19; Witman 3-11. N.E. - Martin 19-166, 3 TD; Meggett 2-18; Byars 2-8; Greier 5-7; Zolak 3-(-4); Bledsoe 1(-2)

**PASSING:** Pit. - Tomczak 29-16-2, 110; Stewart 10-0-0. **N.E.** - Bledsoe 24-14-2, 164, 1 TD; Zolak 2-1-0, 3.

**RECEIVING:** Pit. - Hastings 5-35; Botkin 2-20; Arnold 2-16; Mills 2-15; McAfee 2-7; Bettis 2-(-1); Witman 1-(-2). **N.E.** - Byars 4-53, 1 TD; Glenn 3-69; Coates 3-18; Jefferson 3-18; Martin 2-9.

## 1997 AFC Divisional Playoff

Pittsburgh 7, New England 6 January 3, 1998 (61,228)

**PITTSBURGH** — The Steelers defeated the New England Patriots for the second time in three weeks, 7-6, in the AFC Divisional Playoff.

Pittsburgh forced four turnovers, including two in the final 1:44 of the game, and advanced to the AFC Championship for the third time in four years.

The Steelers struck early when Kordell Stewart scampered around left end and raced 40 yards for a touchdown on the team's opening possession with 9:49 left in the first quarter. The drive began when rookie cornerback Chad Scott intercepted quarterback Drew Bledsoe and returned it 27 yards to the Steelers 38.

New England was limited to a pair of short field goals by Adam Vinatieri and fell two games short of a return to the Super Bowl.

Linebacker Jason Gildon recovered a pair of fumbles for the Steelers. The second recovery came after backup left end Mike Vrabel stripped Bledsoe of the ball, and Gildon pounced on it at the Pittsburgh 34 with 1:44 to play.

The Patriots got back the ball in the final seconds before linebacker Levon Kirkland intercepted a long pass by Bledsoe to seal the win.

#### **GAME SUMMARY**

STEELERS		7	0	0	0	6 7
TEAM	Q	PLAY			DRIVE	SCORE
PIT	1	Stewart 40 run (Johns	on kick)		8-62, 3:41	7-0
NE	2	Vinatieri 31 FG			10-65, 3:37	7-3
NE	4	Vinatieri 46 FG			10-52, 4:44	7-6

#### **TEAM STATISTICS**

	<b>Patriots</b>	Steelers
First Downs	15 (1-14-0)	16 (6-8-2)
Third Downs	6-15 (40%)	8-18 (44%)
Fourth Downs	0-0 (0%)	0-1 (0%)
Total Net Yards	280	279
Plays-Avg.	65-4.3	70-4.0
Rushing Yards	36	145
AttAvg.	19-1.9	37-3.9
Passing Yards	244	134
Sacked by Opp.	2-20	2-0
Pass AttComp.	44-23-2	31-14-1
Punts-Avg.	7-42	9-32.7
Penalties	7-68	5-41
Fumbles-Lost	2-2	0-0
Time of Poss.	24:23	35:37

#### **INDIVIDUAL STATISTICS**

**RUSHING: Pit.** – Stewart 11-68 1 TD; Bettis 25-67; McAfee 1-10. **N.E.** – Shaw 10-22; Cullors 7-18; Bledsoe 2(-4).

**PASSING: Pit.** - Stewart 31-14-1, 134. **N.E.** - Bledsoe 44-23-2, 264.

RECEIVING: Pit. – Hawkins 4-28; Thigpen 3-54; Johnson 3-28; Lester 2-3; Blackwell 1-14; Bettis 1-7. N.E. – Jefferson 9-104; Glenn 5-96; Brisby 3-37; Byars 2-1; Shaw 1-13; Brown 1-6; Gash 1-6; Cullors 1-1.

### 1997 AFC Championship Denver 24, Pittsburgh 21

Denver 24, Pittsburgh 21 January 11, 1998 (61,382)

**PITTSBURGH** — John Elway passed for two touchdowns in the final 1:47 of the first half to help Denver build a 24-14 lead, while the Broncos defense forced four turnovers by Pittsburgh quarterback Kordell Stewart to propel Denver to a 24-21 victory against the Steelers in the AFC Championship Game.

The Steelers, who were hosting the AFC Championship for the third time in four years under coach Bill Cowher, had a 14-7 lead after a Kordell Stewart 33-yard touchdown run in the first quarter.

Stewart was 6-of-17 for 69 yards with two interceptions in the first half. He finished 18-of-36 for 201 yards with three interceptions and a fumble.

The only score of the second half was a 15-yard touchdown pass from Stewart to Charles Johnson that pulled the Steelers within 24-21 with 2:46 left in the fourth quarter. The touchdown capped a 10-play, 79-yard drive in just 2:57.

Because Pittsburgh had all three timeouts left, Cowher opted not to attempt an on-side kick. But just after the two-minute warning on a third-and-six play, Elway drilled an 18-yard pass to tight end Shannon Sharpe to the Denver 33 with Jason Gildon in coverage. On the next play, Elway rolled right and flipped a 10-yard pass to Ed McCaffrey. Davis then broke off a 19-yard run with less than 50 seconds remaining to seal the win.

#### **GAME SUMMARY**

STEELERS			RS 7	7	0	7	21	
TE	:AM	Q	PLAY			DRIVE	SCORE	
DE	N.	1	Davis 8 run (Elam kick)			6-72, 3:15	0-7	
PIT	Γ	1	Stewart 33 run (Johnson kick)			6-65, 3:02	7-7	
PIT	Γ	2	Bettis 1 run (Johnson kick)			11-68, 4:46	14-7	
DE	N	2	Elam 43 FG			11-45, 4:22	14-10	
DE	N	2	Griffith 15 pass from Elway (Elam ki	ck)		5-80, 2:53	14-17	
DE	N	2	McCaffrey 1 pass from Elway (Elam	kick)		4-54, 0:30	14-24	
PIT	Γ	4	C. Johnson 14 pass from Stewart (J	ohnson kick)		10-79, 2:57	21-24	

#### **TEAM STATISTICS**

Broncos	Steelers
23 (6-15-2)	23 (8-13-2)
8-14 (57%)	6-11 (55%)
0-0 (0%)	0- (0%)
345	354
63-5.5	66-5.4
150	161
30-5.0	27-6.0
195	193
2-15	3-8
. 31-18-1	36-18-3
5-31.4	4-42
4-21	4-71
2-1	1-1
30:01	29:59
	23 (6-15-2) 8-14 (57%) 0-0 (0%) 345 63-5.5 150 30-5.0 195 2-15 31-18-1 5-31.4 4-21 2-1

#### INDIVIDUAL STATISTICS

**RUSHING: Pit.** – Bettis 23-104, 1 TD; Stewart 3-44, 1 TD; McAfee 1-12. **Den.** – Davis 26-139, 1 TD; Elway 2-9; Hebron 2-2.

**PASSING: Pit.** – Stewart 36-18-3, 201, 1 TD. **Den.** – Elway 31-18-1, 210, 3 TD.

RECEIVING: Pit. – Thigpen 6-92; Hawkins 4-30; Johnson 3-34; Blackwell 2-19; Bruener 1-16; Lester 1-7; Bettis 1-3. Den. – Smith 6-87; McCaffery 5-37, 1 TD; Sharpe 3-49; Griffith 2-26, 1 TD: Hebron 1-9: Davis 1-2.

## 2001 AFC Divisional Playoff

Pittsburgh 27, Baltimore 10 January 20, 2002 (63,976)

**PITTSBURGH** — The Steelers advanced to the AFC Championship Game by dominating the Baltimore Ravens during a 27-10 victory at Heinz Field.

Starting running back Jerome Bettis missed the game due to an adverse reaction to pain medication that he received prior to the game.

However, the Steelers' defense dominated the game, limiting Baltimore to only 22 yards rushing and 150 yards total, while intercepting Ravens quarterback Elvis Grbac three times, including two interceptions in the end zone by free safety Brent Alexander.

Steelers' cornerback Chad Scott intercepted Grbac's first pass of the game to set up Kris Brown's 21-yard field goal that gave Pittsburgh a 3-0 first quarter lead.

Pittsburgh extended their lead to 10-0 later in the quarter when running back Amos Zereoue capped a 51-yard drive with a one-yard touchdown run.

Zereoue's second touchdown, also from one yard out, increased the Steelers' lead to 17-0 midway through the second quarter. Brown's 46-yard field goal on Pittsburgh's next drive gave the Steelers a 20-0 advantage with 3:46 left in the first half.

A 26-yard field goal by Baltimore kicker Matt Stover made the score 20-3 at halftime. Jermaine Lewis' 88-yard punt return for a touchdown in the third quarter pulled the Ravens to within 20-10.

Pittsburgh made the final score 27-10 when quarterback Kordell Stewart completed a 32-yard touchdown pass to wide receiver Plaxico Burress early in the fourth quarter.

#### **GAME SUMMARY**

STEELERS			10 10 0	7	27
TEAM	ı Q	TIME	PLAY	DRIVE	SCORE
PIT	1	9:07	Brown 21 FG	7-40; 4:16	7-0
PIT	1	3:49	Zereoue 1 run (Brown kick)	7-51; 3:13	10-0
PIT	2	5:43	Zereoue 1 run (Brown kick)	6-43; 3:27	17-0
PIT	2	3:46	Brown 46 FG	4-6; 1:33	20-0
BAL	2	0:51	Stover 26 FG	11-57; 2:55	20-3
BAL	3	7:18	J. Lewis 88 punt return (Stover kick)	—; —	20-10
PIT	4	14:11	Burress 32 pass from Stewart (Brown kick)	12-83; 5:54	27-10

#### **TEAM STATISTICS**

Payone

	Ravens	Steelers
1st Downs	7 (0-6-1)	21 (11-8-2)
3rd Downs	1-12 (8%)	7-16 (44%)
4 <sup>th</sup> Downs	1-1 (100%)	0-0 (0%)
Total Net Yards	150	297
Plays-Avg.	51-2.9	73-4.1
Rushing Yards	22	154
AttAvg.	11-2.0	49-3.1
Passing Yards	128	143
Sacked by Opp.	3-25	2-11
Pass-AttComp.	37-18-3	22-12-1
Punts-Avg.	8-37.4	5-41.6
Penalties	6-70	6-40.3
Fumbles-Lost	1-1	3-0
Time of Poss.	19:15	40:45

#### **INDIVIDUAL STATISTICS**

4٨

RUSHING: Bal. — Allen 4-11; Brookins 4-6; Williams 3-5. Pit. — Zereoue 24-63, 2 TD; Fuamatu-Ma'afala 12-30; Stewart 10-30; Edwards 1-23; Ward 1-6; Witman 1-2.

**PASSING: Bal.** — Grbac 37-18-3, 153. **Pit.** — Stewart 22-12-1, 154, 1 TD.

**RECEIVING: Bal.** — Sharpe 5-56; Taylor 4-27; Williams 4-24; Allen 3-11; Stokley 1-27; Ismail 1-8. **Pit.** — Burress 5-84, 1 TD; Ward 3-37; Zereoue 2-13; Shaw 1-14; Edwards 1-6.

## 2001 AFC Championship Game

New England 24, Pittsburgh 17 January 27, 2002 (64,704)

**PITTSBURGH** — After trailing 21-3 in the third quarter, a Steelers' comeback fell short as Pittsburgh was defeated by the Patriots, 24-17, ending their Super Bowl hopes.

Despite the anticipated return of running back Jerome Bettis, the Steelers ground game never got rolling against a Patriots defense that held Pittsburgh's league leading rushing attack to a season-low 58 yards.

New England jumped out to a 7-0 lead after a penalty nullified a 64-yard Josh Miller punt and Troy Brown returned the second kick 55 yards for a touchdown in the first quarter. The Steelers responded with a 10-play, 65-yard drive that ended with Kris Brown booting a 30-yard field goal to cut the Patriots' lead to 7-3.

With two minutes left in the first half, New England quarterback Tom Brady was forced out of the game with an ankle injury after completing a 28-yard pass to Troy Brown on a key third-down play. Drew Bledsoe came in and moved the offense 40-yards in four plays, capped by an 11-yard touchdown pass to David Patten, giving the Patriots to take a 14-3 halftime lead.

Things continued to look glum for Pittsburgh when Kris Brown's 34-yard field goal attempt was blocked by defensive lineman Brian Mitchell and recovered by Troy Brown who lateraled the ball to Antwan Harris for a 49-yard return for a touchdown to give New England a 21-3 advantage.

The Steelers offense then found their rhythm, scoring on the next two possessions with touchdown runs (1, 11) by Jerome Bettis and Amos Zereoue, respectively, pulling Pittsburgh within 21-17 through three quarters.

New England kicker Adam Vinatieri's 44-yard field goal early in the fourth quarter put the Patriots up 24-17 with 11:12 left. The Steelers were forced to punt on the ensuing drive and Kordell Stewart was intercepted in their final two possessions.

#### **GAME SUMMARY**

Patriots				7 7	7	3	24	
STEELERS			RS	0 3 1	4	0	17	
	TEAM	Q	TIME	PLAY		DRIVE	SCORE	
	N.E.	1	3:42	T. Brown 55 punt return		—; —	7-0	
	PIT	2	13:33	K. Brown 30 FG		10-65; 5:09	7-3	
	N.E.	2	0:58	Patten 11 pass from Bledsoe (Vinatieri kid	ck)	7-70; 1:44	14-3	
	N.E.	3	8:51	Harris 49 return of blocked FG (Vinatieri I	kick)	—; —	21-3	
	PIT	3	5:11	Bettis 1 run (Brown kick)		8-79; 3:40	21-10	
	PIT	3	1:29	Zereoue 11 run (Brown kick)		5-32; 1:41	21-17	
	N.E.	4	11:12	Vinatieri 44 FG		11-45; 5:17	24-17	

#### **TEAM STATISTICS**

ILA	VI STATI	31103
	Patriots	Steelers
1st Downs	15 (4-11-0)	23 (4-14-5)
3rd Downs	6-17 (35%)	4-14 (29%)
4 <sup>th</sup> Downs	0-1 (0%)	0-0 (0%)
Total Net Yards	259	306
Plays-Avg.	68-3.8	67-4.6
Rushing Yards	67	58
AttAvg.	25-2.7	22-2.6
Passing Yards	192	248
Sacked by Opp.	4-25	3-7
Pass-AttComp.	39-22-0	42-24-3
Punts-Avg.	7-39.1	6-43.0
Penalties	12-87	3-25
Fumbles-Lost	0-0	2-1
Time of Poss.	30:55	29:05

#### INDIVIDUAL STATISTICS

RUSHING: N.E. - Smith 15-47; Redmond 3-13; Brady 2-3; Edwards 1-3; Bledsoe 4-1. Pit. - Stewart 8-41; Zereoue 4-11, 1 TD; Bettis 9-8, 1 TD; Ward 1-(-2).

**PASSING: N.E.** - Bledsoe 21-10-0, 102, 1 TD; Brady 18-12-0, 115. **Pit.** - Stewart 42-24-3, 255.

RECEIVING: N.E. - Brown 8-121; Patten 4-39, 1 TD; Edwards 4-26; Johnson 2-22; Wiggins 2-7; Redmond 2-2. Pit. - Ward 6-64; Burress 5-67; Zereoue 4-50; Bettis 2-23; Edwards 2-16; Kreider 2-13; Cushing 1-10; Shaw 1-9; Tuman 1-3.

### 2002 AFC Wild Card Game

Pittsburgh 36, Cleveland 33 January 5, 2003 (63,976)

**PITTSBURGH** — The Steelers rallied from a 13-point, fourth-quarter deficit to defeat the Cleveland Browns, 36-33, in one of the most thrilling games in team history.

The Steelers overcame three early turnovers and several big plays by Cleveland to register the come-from-behind victory. Pittsburgh trailed 24-7 in the third quarter and 33-21 in the fourth before scoring two touchdowns in the final 3:06 to win.

The Browns led 14-0 after a touchdown run by RB William Green and a 32-yard TD pass by QB Kelly Holcomb to WR Dennis Northcutt.

Steelers' rookie WR Antwaan Randle El muffed a punt earlier that set up a Browns' score, but he rebounded to return his next punt 66 yards for a touchdown to make the score, 14-7. It was the longest postseason punt return in Steelers' history and the first punt return for a touchdown in the postseason by a Steeler.

The Browns increased their lead to 24-7 on a 31-yard field goal by K Phil Dawson and a 15-yard touchdown pass.

Steelers QB Tommy Maddox, who threw for a team postseason-record 367 yards and three touchdowns, connected with WR Plaxico Burress for a six-yard touchdown pass with 3:50 left in the third quarter to close the score to 24-14.

A 22-yard touchdown pass by Holcomb increased Cleveland's lead to 33-21 after a failed two-point conversion attempt.

Maddox led Pittsburgh on a 10-play, 77-yard drive, capped off by a five-yard TD pass to WR Hines Ward to pull within five, 33-28.

Pittsburgh forced the Browns to punt and then drove 61 yards in 1:41, culminating with a three-yard touchdown run by RB Chris Fuamatu-Ma'afala. Randle El then completed a pass to Tuman for the two-point conversion to give the Steelers a 36-33 lead.

## GAME SUMMARY

STEELERS			RS	0	7	7	22	36	
	TEAM	Q	TIME	PLAY			DRIVE	SCORE	
	CLE	1	13:44	Green 1 run (Daws	son kick)		1:16	0-7	
	CLE	2	14:38	Northcutt 32 pass	from Holcomb (E	awson kick)	1-32; 0:06	0-14	
	PIT	2	9:35	Randle El 66 punt	return (Reed kic	k)	—; —	7-14	
	CLE	2	0:49	Dawson 31 FG			10-45; 4:24	7-17	
	CLE	3	12:11	Northcutt 15 pass	from Holcomb (E	awson kick)	3-14; 0:49	7-24	
	PIT	3	3:50	Burress 6 pass fro	m Maddox (Reed	d kick)	10-71; 3:45	14-24	
	CLE	4	14:52	Dawson 24 FG			8-64; 3:58	14-27	
	PIT	4	12:28	Tuman 3 pass from	n Maddox (Reed	kick)	6-65; 2-24	21-27	
	CLE	4	10:17	Andre Davis 22 pa	ass from Holcomb	(pass failed)	5-61; 2:11	21-33	
	PIT	4	3:06	Ward 5 pass from	Maddox (Reed k	ick)	10-77; 2:24	28-33	
	PIT	4	0:54	Fuamatu-Ma'afala	3 run (Randle E	l-Tuman pass)	6-61; 1:41	36-33	

#### **TEAM STATISTICS**

Browns

	Browns	Steelers
1st Downs	21 (2-18-1)	30 (3-24-3)
3rd Downs	8-17 (47%)	3-10 (30%)
4th Downs	0-0 (0%)	0-0 (0%)
Total Net Yards	447	432
Plays-Avg.	73-6.1	71-6.1
Rushing Yards	38	89
AttAvg.	28-1.4	20-4.5
Passing Yards	409	343
Sacked by Opp.	2-20	3-24
Pass-AttComp.	43-26-1	48-30-2
Punts-Avg.	7-38.6	6-35.3
Penalties	9-75	4-35
Fumbles-Lost	0-0	1-1
Time of Poss.	33:02	26:58

#### **INDIVIDUAL STATISTICS**

22

RUSHING: Cle. - Green 25-30, 1 TD; Northcutt 1-5; Holcomb 2-3. Pit. - Zereoue 13-73; Maddox 2-7; Fuamatu-Ma'afala 2-4, 1 TD; Ward 1-4; Randle El 1-3; Bettis 1- (-2).

**PASSING: Cle.** - Holcomb 43-26-1, 429, 3 TD; Johnson 0-0-0, 0. **Pit.** - Maddox 48-30-2, 367, 3 TD.

**RECEIVING: Cle. -** Northcutt 6-92, 2 TD; White 5-45; Johnson 4-140; Campbell 3-31; Andre Davis 2-65, 1 TD; Morgan 2-30; Green 2-8; King 1-16; Sanders 1-2. **Pit. -** Ward 11-104, 1 TD; Burress 6-100, 1 TD; Randle El 5-85; Mathis 3-40; Tuman 3-18, 1 TD; Fuamatu-Ma'afala 2-20.

### 2002 AFC Divisional Playoff

Tennessee 34, Pittsburgh 31 (OT) January 11, 2003 (68,809)

**NASHVILLE** — The Steelers lost a hard-fought game against the Tennessee Titans in overtime, 34-31.

The Titans jumped out to a 14-0 first-quarter lead, but the Steelers scored 20 straight points by early in the third quarter.

QB Tommy Maddox led Pittsburgh on an eight-play, 61-yard drive at the end of the second quarter and Reed's 39-yard field goal made the score 14-13 at the half.

On Tennessee's first play from scrimmage in the second half, Steelers NT Casey Hampton tackled George for a two-yard loss, forcing a fumble that was recovered by DE Aaron Smith. George received a concussion and did not return to the game.

Pittsburgh capitalized on the fumble when RB Amos Zereoue broke several tackles and raced 31 yards for a touchdown on the first play, which put it ahead 20-14.

Two Tennessee scores made it 28-20 before Maddox connected with Ward for a 21-yard touchdown pass in the fourth quarter to make the score 28-26. Ward tied the game with a pass to Plaxico Burress for the two-point conversion.

Reed's 40-yard field goal and a 42-yard kick by Tennessee K Joe Nedney made the score 31-31 in the fourth quarter. Nedney missed a 48-yard attempt at the end of regulation.

Tennessee got the ball in overtime and McNair completed two passes to WR Justin McCareins to put the Titans in field-goal position. Nedney missed a 31-yard attempt, but Steelers CB Dewayne Washington was flagged for running into the kicker. Nedney then converted a 26-yarder to give the Titans a 34-31 victory.

#### **GAME SUMMARY**

STEEL Titans		RS	0 14	13 0	7 14	11 3	0 3	31 34
TEAM	Q	TIME	PLAY				DRIVE	SCORE
TEN	1	11:01	McNair 8	run (Nedne	y kick)		7-52; 3:19	0-7
TEN	1	0:17	George 1	run (Nedne	ey kick)		16-76; 9:03	0-14
PIT	2	9:29	Ward 8 pa	ss from Ma	addox (Reed	kick)	2-8; 9:03	7-14
PIT	2	6:47	Reed 30 F	G			5-47; 1:53	10-14
PIT	2	0:00	Reed 39 F	G			8-61; 1:35	13-14
PIT	3	14:37	Zereoue 3	1 run (Ree	d kick)		1-31: 0:08	20-14
TEN	3	9:37	Wycheck	7 pass from	n McNair (Ne	dney kick)	8-63; 5:00	20-21
TEN	3	4:38	Kinney 2	ass from M	AcNair (Nedn	ey kick)	8-58; 4:04	20-28
PIT	4	10:09	Ward 21 p	ass from M	laddox (Ward	d-Burress pa	ss) 6-65; 2:07	28-28
PIT	4	8:30	Reed 40 F	G			5-35; 1:24	31-28
TEN	4	5:40	Nedney 4	2 FG			7-34; 2:50	31-31
TEN	OT	12:45	Nedney 2	6 FG			5-61; 2:15	31-34

#### **TEAM STATISTICS**

I LAM O IA NO 1100						
Steelers	Titans					
21 (4-12-5)	29 (10-18-1)					
4-14 (29%)	12-18 (67%)					
0-0 (0%)	1-1 (100%)					
324	430					
63-5.1	82-5.2					
67	99					
20-3.4	36-2.8					
257	331					
1-9	1-7					
42-21-1	45-27-2					
6-31.8	4-28.8					
6-41	8-92					
0-0	2-2					
24:33	37:32					
	Steelers 21 (4-12-5) 4-14 (29%) 0-0 (0%) 324 63-5.1 67 20-3.4 257 1-9 42-21-1 6-31.8 6-41 0-0					

### INDIVIDUAL STATISTICS

**RUSHING:** Pit. – Zereoue 14-49, 1 TD; Randle EI 1-11; Bettis 3-6; Ward 2-1. **Ten.** – George 15-33, 1 TD; McNair 8-29, 1 TD; Mason 2-20; Holcombe 11-17.

**PASSING:** Pit. – Maddox 41-21-1, 266, 2 TD; Randle El 1-0-0, 0. **Ten.** – McNair 44-27-2, 338, 2 TD; O'Donnell 1-0-0, 0.

**RECEIVING: Pit.** –Ward 7-82, 2 TD; Randle EI 4-53, Mathis 3-40; Burress 2-62; Kreider 2-14; Zereoue 2-10; Fuamatu-Ma'afala 1-5. **Ten.** – Wycheck 10-123, 1 TD; Bennett 7-85; Mason 5-47; McCareins 2-53; Kinney 2-20; Holcombe 1-10.

# 2004 AFC Divisional Playoff Pittsburgh 20, New York Jets 17 (OT)

ittsburgh 20, New York Jets 17 (OT) January 15, 2005 (64,917)

**PITTSBURGH** — A 33-yard field goal by K Jeff Reed allowed the Steelers to pull out a thrilling, 20-17, overtime victory against the New York Jets at Heinz Field.

The Steelers nearly saw their Super Bowl dreams end twice in the fourth quarter, but Jets K Doug Brien missed field goals of 47 and 43 yards in the final 2:02, sending the game into overtime tied at 17-17.

Pittsburgh took a 3-0 lead in the first quarter on a 45-yard field goal by Reed. Steelers' SS Troy Polamalu intercepted Pennington's next pass and returned it 14 yards to the Jets 25-yard line, setting up a three-yard touchdown run by RB Jerome Bettis for a 10-0 Pittsburgh lead.

The Jets tied the game in the second quarter on a field goal (42) by Brien and a 75-yard punt return by Santana Moss.

The game remained tied until late in the third quarter when Steelers QB Ben Roethlisberger was intercepted by Jets SS Reggie Tongue, who returned the ball 86 yards for a touchdown and a 17-10 New York lead.

The Jets held the lead until Roethlisberger completed a four-yard shovel pass to WR Hines Ward, tying the game at 17-17, with six minutes left in regulation.

Brien missed a 47-yard field-goal attempt with 2:02 left in regulation, but Roethlisberger was intercepted by Jets CB David Barrett, who returned it 24 yards to the Pittsburgh 37. Brien, however, missed a 43-yard attempt at the end of regulation to send the game into overtime.

After the Jets were forced to punt on their first drive in overtime, Pittsburgh regained possession at their own 13-yard line and moved the ball 72 yards on 13 plays, to the New York 15-yard line. After a New York timeout, Reed booted his 33-yard field goal to win the game.

#### **GAME SUMMARY**

STEELERS		10 0 0 7		3	20					
	TEAM	Q	TIME	PLAY				DRIVE	SCORE	
	PIT	1	5:18	Reed 45 F	=G			7-37; 3:20	3-0	
	PIT	1	1:58	Bettis 3 ru	ın (Reed kick	:)		5-25; 2:18	10-0	
	NYJ	2	10:33	Brien 42 F	G			11-38; 6:25	10-3	
	NYJ	2	3:00	Moss 75 p	ount return (B	Brien kick)		—; —	10-10	
	NYJ	3	3:52	Tongue 86	3 interception	return (Brie	n kick)	—; —	10-17	
	PIT	4	6:00	Ward 4 pa	ass from Roe	thlisberger (I	Reed kick)	12-66; 6:41	17-17	
	PIT	5	3:56	Reed 33 F	=G			14-72; 8:19	20-17	

#### **TEAM STATISTICS**

	Jets	Steelers
1st Downs	17 (4-11-2)	23 (10-13-0)
3rd Downs	3-12 (25%)	8-15 (53%)
4th Downs	0-0 (0%)	0-0 (0%)
Total Net Yards	275	364
Plays-Avg.	63-4.4	74-4.9
Rushing Yards	110	193
AttAvg.	27-4.1	43-4.5
Passing Yards	165	171
Sacked by Opp.	3-17	1-10
Pass-AttComp.	33-21-1	30-17-2
Punts-Avg.	6-38.5	5-39.6
Penalties	4-35	6-45
Fumbles-Lost	0-0	1-1
Time of Poss.	31:22	39:42

#### **INDIVIDUAL STATISTICS**

RUSHING: N.Y.J. – Martin 19-77; Jordan 5-30; Pennington 2-3; Cotchery 1-0. Pit. – Bettis 27-101, 1 TD; Staley 11-54; Roethlisberger 4-30; Haynes 1-8.

**PASSING: N.Y.J.** – Pennington 33-21-1, 182. **Pit.** – Roethlisberger 30-17-2, 181, 1 TD.

**RECEIVING:** N.Y.J. – McCareins 5-82; Moss 4-31; Martin 4-29; Sowell 3-11; Becht 2-15; Baker 2-8; Jordan 1-6. **Pit.** – Ward 10-105, 1 TD; Burress 2-28; Mays 2-19; Bettis 1-21; Randle El 1-6; Haynes 1-2.

## 2004 AFC Championship Game

New England 41, Pittsburgh 27 January 23, 2005 (65,242)

**PITTSBURGH** — The Steelers dreams of advancing to the Super Bowl ended as they lost a disappointing 41-27 loss to New England in the AFC Championship Game at Heinz Field.

Three first-half Steelers' turnovers were converted into 17 New England points as the Patriots jumped out to a 24-3 lead at halftime, despite controlling the ball for only 10:19.

Steelers rookie QB Ben Roethlisberger suffered his first career loss as a starter. His first pass of the game was intercepted by New England, setting up a 48-yard Adam Vinatieri field goal.

New England capitalized on its next possession when QB Tom Brady hit WR Deion Branch for a 60-yard touchdown score.

Pittsburgh cut the lead to 10-3 on a 43-yard field goal by K Jeff Reed. The Patriots extended their lead to 17-3 on a nine-yard TD pass to WR David Givens.

The Steelers were ready to answer on their next drive, moving the ball to the New England 19. But Roethlisberger's pass was picked off by S Rodney Harrison and returned 87 yards for a touchdown.

Steelers RB Jerome Bettis scored on a five-yard touchdown run to bring Pittsburgh within 24-10 in the third. On the next drive, though, the Patriots increased the lead to 31-10 on a 25-yard touchdown run by Corey Dillon.

A 30-yard touchdown pass to WR Hines Ward and a 20-yard field goal by Jeff Reed trimmed the lead to 31-17.

Vinatieri's 31-yard field goal and a 23-yard touchdown pass to Branch extended the Patriots lead to 41-20.

Pittsburgh scored its final touchdown on a seven-yard pass to Burress, but New England ran out the clock for the victory.

#### **GAME SUMMARY**

STEELERS			3 0	14	10	27
TEAM	Q	TIME	PLAY		DRIVE	SCORE
NE	1	11:20	Vinatieri 48 FG		5-18; 2:13	0-3
NE	1	6:49	Branch 60 pass from Brady (Vin	atieri kick)	1-60; 0:09	0-10
PIT	1	1:22	Reed 43 FG		5-23; 2:10	3-10
NE	2	7:08	Givens 9 pass Brady (Vinatieri k	(ick)	5-70; 2:52	3-17
NE	2	2:14	Harrison 87 interception return		—; —	3-24
PIT	3	10:54	Bettis 5 run (Reed kick)		5-56; 2:39	10-24
NE	3	7:27	Dillon 25 run (Vinatieri kick)		7-69; 3:27	10-31
PIT	3	2:35	Ward 30 pass from Roethlisberg	ger (Reed kick)	10-60; 4:52	17-31
PIT	4	13:29	Reed 20 FG		6-53; 2:14	20-31
NE	4	8:03	Vinatieri 31 FG		10-49; 5:26	20-34
NE	4	2:23	Branch 23 run (Vinatieri kick)		10-55; 5:06	20-41
PIT	4	0:52	Burress 7 pass from Roethlisbe	rger (Reed kick)	6-61; 1:31	27-41

#### **TEAM STATISTICS**

**Patriots** 

	Patriots	Steelers
1st Downs	18 (7-9-2)	19 (8-11-0)
3rd Downs	5-12 (42%)	4-12 (33%)
4th Downs	1-1 (100%)	1-2 (50%)
Total Net Yards	322	388
Plays-Avg.	55-5.9	62-6.3
Rushing Yards	126	163
AttAvg.	32-3.9	37-4.4
Passing Yards	196	225
Sacked by Opp.	2-11	1-1
Pass-AttComp.	21-14-0	24-14-3
Punts-Avg.	4-40.3	3-43.0
Penalties	1-5	2-20
Fumbles-Lost	1-0	2-1
Time of Poss.	28:29	31:31

#### INDIVIDUAL STATISTICS

10

41

RUSHING: N.E. – 24-73, 1 TD; Branch 2-37, 1 TD; Faulk 3-20, 1 TD; Brady 2-(-2); Givens 1-(-2). Pit. – Bettis 17-64, 1 TD; Roethlisberger 5-45; Haynes 5-28; Staley 10-26.

**PASSING: N.E.** – Brady 21-14-0, 207, 2 TD. **Pit.** – Roethlisberger 24-14-3, 226, 2 TD.

**RECEIVING: N.E.** – Givens 5-59, 1 TD; Branch 4-116, 1 TD; Brown 1-11; Fauria 1-9; Patten 1-8; Dillon 1-5; Graham 1-(-1). **Pit.** – Ward 5-109, 1 TD; Randle El 3-52; Burress 3-37; Haynes 1-14; Tuman 1-8; Rasby 1-6.

### 2005 AFC Wild Card Game

Pittsburgh 31, Cincinnati 17 January 8, 2006 (65,870)

**CINCINNATI** — Pittsburgh scored 24 unanswered points to turn a 17-7 deficit into a 31-17 victory over Cincinnati in the AFC Wild Card Game at Paul Brown Stadium. The win marked the first road playoff victory for head coach Bill Cowher.

The Pittsburgh offense compiled 346 total yards led by QB Ben Roethlisberger, who tossed three touchdowns and finished with a QB rating of 148.7. RB Jerome Bettis ran for 52 yards on 10 carries (5.2 avg.) and one touchdown. WR Cedrick Wilson caught three passes for 104 yards (34.7 avg.), with one touchdown.

The Steelers defense recorded four sacks and two interceptions while holding the Bengals to just 84 yards rushing.

Cincinnati was dealt an early blow when starting QB Carson Palmer suffered a torn ACL on the first offensive play of the game. The Bengals jumped out to a 10-0 lead with a 23-yard field goal by K Shavne Graham and a 20-yard touchdown run by RB Rudi Johnson.

Pittsburgh got on the board when RB Willie Parker took a screen pass 19 yards for a touchdown, the first postseason touchdown catch by a Steelers' running back since Rocky Bleier in Super Bowl XIII (Jan. 21, 1979).

Backup QB Jon Kitna gave the Bengals another 10-point lead after he hit WR T.J. Houshmandzadeh for a seven-yard score.

Pittsburgh responded with four straight scores. Roethlisberger completed a five-yard touchdown pass to WR Hines Ward for the final score of the first half. Ward extended his streak to five consecutive postseason games with at least one touchdown and the Steelers trailed, 17-14, at halftime.

The Steelers scored on their opening drive of the second half with a five-yard touchdown run by Bettis to give Pittsburgh its first lead at 21-17. Pittsburgh extended its lead with a trick play. WR Antwaan Randle El took a direct snap and ran to his right. He stopped and threw the ball across the field to Roethlisberger, who then threw a 43-yard touchdown strike to Wilson.

James Farrior ended the next Bengals' possession by intercepting a Kitna pass. The turnover led to a 21-yard field goal by K Jeff Reed to complete the scoring. SS Troy Polamalu also intercepted a Kitna pass.

#### **GAME SUMMARY**

STEELERS Bengals			₹5	0	14	14	3	31	
				10 7 0		0	0	17	
	<b>TEAM</b>	Q	TIME	PLAY			DRIVE	SCORE	
	CIN	1	6:54	Graham 23 FG			9-84; 4:25	0-3	
	CIN	1	1:09	Johnson 20 run (Graham ki	ick)		7-76; 3:26	0-10	
	PIT	2	13:11	Parker 19 pass from Roeth	lisberger	(Reed kick)	8-60; 2:58	7-10	
	CIN	2	6:13	Houshmandzadeh 7 pass f	rom Kitn	a (Graham kicl	()	14-57; 6:58	,
	7-17			•					
	PIT	2	3:48	Ward 5 pass from Roethlish	berger (F	Reed kick)	6-76; 2:25	14-17	
	PIT	3	5:12	Bettis 5 run (Reed kick)			8-66; 4:39	21-17	
	PIT	3	1.13	Wilson 43 nass from Roeth	lisherae	r (Reed kick)	3-50: 1:25	28-17	

#### **TEAM STATISTICS**

	Steelers	Bengals
1st Downs	19 (9-8-2)	19 (4-13-2)
3rd Downs	6-11 (55%)	9-16 (56%)
4th Downs	0-0 (0%)	0-1 (0%)
<b>Total Net Yards</b>	346	327
Plays-Avg.	56-6.2	65-5.0
Rushing Yards	144	84
Rush AttAvg.	34-4.2	20-4.2
Passing Yards	202	243
Sacks	4-20	1-6
AttCompInt.	21-14-0	41-25-2
Punts-Avg.	3-47.0	3-43.7
Penalties	6-39	7-90
Fumbles-Lost	0-0	2-0
Time of Poss.	28:57	31:03

#### **INDIVIDUAL STATISTICS**

**RUSHING:** Pit. – Bettis 10-52, 1 TD; Haynes 3-46; Parker 16-38; Randle El 1-5; Roethlisberger 4-3. **Cin.** – Johnson 13-56, 1 TD; Kitna 4-25; Perry 2-3; Larson 1-0.

**PASSING:** Pit. – Roethlisberger 19-14-0, 208, 3 TDs; Bettis 1-0-0, 0; Randle 1-0-0, 0. **Cin.** – Kitna 40-24-2, 197, 1 TD; Palmer 1-1-0, 66.

**RECEIVING:** Pit. – Wilson 3-104, 1 TD; Parker 3-41, 1 TD; Miller 2-15; Randle El 2-15; Ward 2-10, 1 TD; Haynes 1-14; Tuman 1-9. Cin. – Perry 6-11; Walter 5-73; C. Johnson 4-59; Houshmandzadeh 4-25, 1 TD; R. Johnson 2-14; Schobel 2-11; Henry 1-66; Kelly 1-4.

### 2005 AFC Divisional Playoff

Pittsburgh 21, Indianapolis 18 Jan. 15, 2006 RCA Dome (57,449)

**INDIANAPOLIS** — Pittsburgh advanced to its second straight AFC Championship Game with a dramatic 21-18 victory over the Indianapolis Colts at the RCA Dome. The win propelled the Steelers to their sixth appearance in the conference title game during Bill Cowher's 14 seasons as head coach for Pittsburgh and it also marked the first time a six seed advanced to the conference championship in league history.

Avenging an earlier-season setback to the Colts, Pittsburgh came out of the gates on fire by scoring on a 10-play, 84-yard drive to open the game that culminated with a six-yard touchdown pass from QB Ben Roethlisberger to WR Antwaan Randle El.

The Steelers upped their lead to 14-0 in the first quarter after Roethlisberger connected with rookie TE Heath Miller on a seven-yard score.

Pittsburgh's defense, which kept the high-scoring Indianapolis offense in check for most of the game, allowed just a field goal in the first half as they entered the half with a 14-3 advantage.

The Steelers stretched the lead to 21-3 with under two minutes remaining in the third quarter as RB Jerome Bettis dove in from one yard out. It was his eighth career postseason rushing touchdown and the fourth straight game with a rushing score.

Indianapolis finally posted a touchdown as Peyton Manning hit Dallas Clark for a 50-yard strike early in the fourth quarter, pulling the Colts to within 21-10

Pittsburgh took over with eight minutes off the clock but came up empty on their next offensive drive. Indianapolis then used a three-yard rushing touchdown by Edgerrin James and a successful two-point conversion to make the game 21-18 with 4:24 remaining.

After punting the ball back to the Colts with 2:31 left in the game, Pittsburgh's defense appeared to have sealed the victory by pressuring Indianapolis to minus-16 yards while giving the ball back to its' offense on the two-yard line.

However, on the first play Bettis uncharacteristically fumbled and Nick Harper picked up the ball and darted to the Colts' 42-yard line before Roethlisberger made a shoestring tackle. Five plays later, Mike Vanderjagt's potential game-tying 46-yard field goal sailed wide right with 21 seconds remaining.

Pittsburgh posted five sacks on the day, including 2.5 by LB James Farrior. It limited the Colts to just 58 yards rushing.

Roethlisberger became the first quarterback in NFL history to reach the conference championship game in each of his first two seasons as he finished 14-of-24 for 197 yards and two touchdowns and one interception.

#### **GAME SUMMARY**

Colts		13	0	3	0	15	18	
TEAM	Q	TIME	PLAY			DRIVE	SCORE	
PIT	1	9:25	Randle El 6 pass fror	m Roethlisberge	er (Reed kick)	10-84; 5:35	7-0	
PIT	1	3:12	Miller 7 pass from Ro	ethlisberger (R	eed kick)	7-72; 2:53	14-0	
IND	2	1:20	Vanderjagt 20 FG			15-96; 9:39	14-3	
PIT	3	1:26	Bettis 1 run (Reed kid	ck)		6-30; 3:21	21-3	
IND	4	14:09	Clark 50 pass from M	lanning (Vande	rjagt kick)	6-72; 2:17	21-10	
IND	4	4:24	James 3 run (Mannin	g to Wayne pas	ss)	6-80; 1:39	21-18	

TEAM STATISTICS					
	Steelers	Colts			
1st Downs	21 (10-8-3)	15 (4-11-0)			
3rd Downs	6-14 (43%)	3-13 (23%)			
4th Downs	2-2 (100%)	1-2 (50%)			
<b>Total Net Yards</b>	295	305			
Plays-Avg.	68-4.3	57-5.4			
<b>Rushing Yards</b>	112	58			
Rush AttAvg.	42-2.7	14-4.1			
Passing Yards	183	247			
Sacks	5-43	2-14			
AttCompInt.	24-14-1	38-22-0			
Punts-Avg.	5-41.6	6-45.3			
Penalties	2-8	9-67			
Fumbles-Lost	1-1	1-0			
Time of Poss.	34:52	25:08			

STEEL ERS

#### INDIVIDUAL STATISTICS

**RUSHING: Pit.** – Parker 17-59; Bettis 17-46, 1 TD; Haynes 2-8; Kreider 1-2; Roethlisberger 5-(-3). **Ind.** – James 13-56, 1 TD; Rhodes 1-2.

**PASSING: Pit.** – Roethlisberger 24-14-1, 197, 2 TDs. **Ind.** – Manning 38-22-1, 290, 1 TD.

**RECEIVING: Pit.** – Ward 3-68; Miller 3-61, 1 TD; Randle El 3-30, 1 TD; Parker 3-19; Tuman 1-19; Haynes 1-0. **Ind.** – Wayne 7-97; James 5-26; Clark 4-84, 1 TD; Harrison 3-52; Fletcher 2-18; Stokley 1-13.

### 2005 AFC Championship

Pittsburgh 34, Denver 17 Jan. 22, 2006 INVESCO Field at Mile High (76,174)

**DENVER** — Pittsburgh advanced to its first Super Bowl in 10 years as it defeated the Denver Broncos, 34-17, at INVESCO Field at Mile High. The Steelers, who won their seventh straight game overall, became the first team in NFL history to win three straight road playoff games and became the first sixth seed to play in the Super Bowl.

Pittsburgh QB Ben Roethlisberger continued his outstanding postseason play as he finished 21-of-29 for 275 yards with two touchdowns and no interceptions for a passer rating of 124.9. He also added a four-yard rushing touchdown late in the game.

The Steelers jumped out to a 3-0 lead in the first quarter as K Jeff Reed booted a 47-yard field goal with 4:11 left. It was the longest postseason field goal for Pittsburgh since Norm Johnson had a 50-yarder in the 1996 AFC Wild Card Game.

Roethlisberger then hit WR Cedrick Wilson on a 12-yard touchdown pass on the first play of the second quarter to up the lead to 10-0.

After a Jason Elam field goal pulled the Broncos to within 10-3, Pittsburgh scored two times in the final two minutes of the first half to take a 24-3 halftime lead. RB Jerome Bettis scored from three yards out and WR Hines Ward hauled in a 17-yard pass from Roethlisberger with seven seconds left.

Denver used a 30-yard pass from Jake Plummer to Ashley Lelie with 3:36 left in the third quarter to trim the Steelers' advantage to 24-10. However, Reed came right back with a 42-yard field goal on the next possession to make it a 27-10 lead with 13:38 left in the game.

Mike Anderson scored on a three-yard run with just under eight minutes left to bring Denver to within 10 points (27-17), but Roethlisberger's four-yard touchdown sealed the victory for Pittsburgh.

Wilson finished with a game-high five catches for 92 yards while Ward added five receptions for 59 yards. WR Antwaan Randle El also pulled in four catches for 52 yards.

Pittsburgh held the ball for 36:07 but was outgained on the ground 97-90. The Steelers finished with 358 total yards to the Broncos' 308.

CB Ike Taylor and LB Larry Foote each collected an interception for the Pittsburgh defense, while DE Brett Keisel posted two sacks. LB Joey Porter added one sack and also forced a fumble by Plummer.

The Steelers finished the game with an astounding 63 percent (10 of 16) conversion rate on third down.

#### **GAME SUMMARY**

.05	•	0 3 7	,	17
I Q	TIME	PLAY	DRIVE	SCORE
1	4:11	Reed 47 FG	12-62; 6:29	3-0
2	14:54	Wilson 12 pass from Roethlisberger (Reed kick)	5-39; 2:53	10-0
2	9:23	Elam 23 FG	12-55; 5:31	10-3
2	1:55	Bettis 3 run (Reed kick)	14-80; 7:28	17-3
2	0:07	Ward 17 pass from Roethlisberger (Reed kick)	5-38; 1:41	24-3
3	3:36	Lelie 30 pass from Plummer (Elam kick)	5-80; 2:24	24-10
4	13:38	Reed 42 FG	8-47; 4:58	27-10
4	7:52	Anderson 3 run (Elam kick)	7-72; 3:47	27-17
4	2:59	Roethlisberger 4 run (Reed kick)	5-17; 1:53	34-17
	1 Q 1 2 2 2 2 2 3 4	1 4:11 2 14:54 2 9:23 2 1:55 2 0:07 3 3:36 4 13:38 4 7:52	1 Q TIME PLAY 1 4:11 Reed 47 FG 2 14:54 Wilson 12 pass from Roethlisberger (Reed kick) 2 9:23 Elam 23 FG 2 1:55 Bettis 3 run (Reed kick) 2 0:07 Ward 17 pass from Roethlisberger (Reed kick) 4 13:38 Reed 42 FG 4 7:52 Anderson 3 run (Elam kick)	I Q         TIME         PLAY         DRIVE           1         4:11         Reed 47 FG         12-62; 6:29           2         14:54         Wilson 12 pass from Roethlisberger (Reed kick)         5-39; 2:53           2         9:23         Elam 23 FG         12-55; 5:31           2         1:55         Bettis 3 run (Reed kick)         14-80; 7:28           2         0:07         Ward 17 pass from Roethlisberger (Reed kick)         5-38; 1:41           3         3:36         Lelie 30 pass from Plummer (Elam kick)         5-80; 2:24           4         13:38         Reed 42 FG         8-47; 4:58           4         7:52         Anderson 3 run (Elam kick)         7-72; 3:47

#### **TEAM STATISTICS**

**STEELERS** 

	Steelers	Broncos
1st Downs	20 (5-15-0)	16 (5-8-3)
3rd Downs	10-16 (63%)	5-11 (45%)
4th Downs	0-0 (0%)	2-3 (67%)
<b>Total Net Yards</b>	358	308
Plays-Avg.	64-5.6	54-5.7
<b>Rushing Yards</b>	90	97
Rush AttAvg.	33-2.7	21-4.6
<b>Passing Yards</b>	268	211
Sacks	3-12	2-7
AttCompInt.	29-21-0	30-18-2
Punts-Avg.	4-37.0	2-43.5
Penalties	8-61	4-20
Fumbles-Lost	1-0	2-2
Time of Poss.	36:07	23:53

#### **INDIVIDUAL STATISTICS**

**RUSHING:** Pit. – Bettis 15-39, 1 TD; Parker 14-35; Roethlisberger 3-12, 1 TD; Ward 1-4. **Den.** – Anderson 9-36, 1 TD; Bell 5-31; Plummer 7-30.

**PASSING: Pit.** – Roethlisberger 29-21-0, 275, 2 TDs. **Den.** – Plummer 30-18-2, 223, 1 TD.

**RECEIVING:** Pit. – Wilson 5-92, 1 TD; Ward 5-59, 1 TD; Randle El 4-52; Parker 3-20; Miller 2-31; Washington 1-13; Haynes 1-8. **Den.** – Bell 5-28; Smith 4-61; Putzier 4-55; Anderson 3-11; Lelie 2-68. 1 TD.

### 2007 AFC Wild Card Game

Jacksonville 31, Pittsburgh 29 Jan. 5, 2008 Heinz Field (63,629)

**PITTSBURGH** — The Steelers came back from an 18-point deficit in the fourth quarter but eventually fell to the visiting Jacksonville Jaguars, 31-29, in the AFC Wild Card Game at Heinz Field. The loss snapped a four-game postseason winning streak for Pittsburgh and it marked the fourth straight loss to the Jaguars overall.

Pittsburgh jumped out to a 7-0 lead on its first drive as RB Najeh Davenport ran for his first of two one-yard touchdowns on the night. However, on the ensuing kickoff the Jaguars' RB Maurice Jones-Drew returned it 96 yards to the Steelers' three and RB Fred Taylor scored one play later to knot the score at 7-7

Three first-half interceptions by QB Ben Roethlisberger dug Pittsburgh into a 21-7 halftime deficit. The Steelers would then fall behind 28-10 entering the fourth quarter before igniting the rally.

Roethlisberger found WR Santonio Holmes for a 37-yard touchdown pass on the first play of the final quarter to cut the lead to 28-17.

After a three-and-out by Jacksonville, Roethlisberger again engineered a scoring drive on the next possession as he hit TE Heath Miller for a 14-yard touchdown with 10:25 remaining in the game. A failed two-point conversion made the score 28-23.

CB lke Taylor then intercepted a David Garrard pass on the second play of the ensuing Jaguars possession before Davenport pushed his way into the end zone for his second score of the night at the 6:21 mark of the fourth quarter

Both teams were unable to score on the next two drives, which gave Jacksonville the ball back with 2:38 to go in the game. The Jaguars eventually marched down to the Steelers' seven-yard line, thanks in large part to a 32-yard run by Garrard on a fourth-and-two play earlier in the drive. K Josh Scobee booted the game-winning 25-yard field goal with 37 seconds left in the contest.

WR Hines Ward had a standout game for the Steelers by catching 10 passes for a playoff career-high 135 yards (13.5 avg.). Miller added eight catches for 85 yards and a touchdown.

Rookie LB LaMarr Woodley posted a team-high two sacks as the Steelers held Jacksonville to just 239 yards of total offense.

#### **GAME SUMMARY**

STEELERS				<u>'</u>	14	,	40	31	
	SIEE	LEF	3	1	0	3	19	29	
	TEAM	Q	TIME	PLAY			DRIVE	SCORE	
	PIT	1	10:03	Davenport 1 run (Reed kie	ck)		10-80; 4:57	7-0	
	JAC	1	9:39	Taylor 1 run (Scobee kick)	)		1-1; 0:24	7-7	
	JAC	2	10:19	Mathis 63 interception reti	urn (Scobe	e kick)	—; —	7-14	
	JAC	2	8:34	Jones-Drew 43 yard pass f	rom Garrad	(Scobee kick)	3-46; 0:56	7-21	
	PIT	3	9:24	Reed 28 FG			8-33; 4:45	10-21	
	JAC	3	4:39	Jones-Drew 10 run (Scob	ee kick)		8-82; 4:45	10-28	
	PIT	4	14:53	Holmes 37 pass from Roe	thlisberger	(Reed kick)	10-69; 4:46	17-28	
	PIT	4	10:25	Miller 14 pass from Roethlis	berger (2-pt	. attempt failed)	10-69; 3:49	23-28	
	PIT	4	6:21	Davenport 1 run (2-pt. atte	empt failed	)	7-16; 2:29	29-28	
	JAC	4	0:37	Scobee 25 FG			8-44; 2:01	29-31	

#### **TEAM STATISTICS**

	Jaguars	Steelers
1st Downs	14 (8-5-1)	24 (5-17-2)
3rd Downs	4-11 (36%)	7-14 (50%)
4th Downs	1-1 (100%)	1-1 (100%)
<b>Total Net Yards</b>	239	340
Plays-Avg.	54-4.4	74-4.6
<b>Rushing Yards</b>	135	43
Rush AttAvg.	29-4.7	26-1.7
Passing Yards	104	297
AttCompInt.	21-9-2	42-29-3
Sacks By	6-40	4-36
Punts-Avg.	4-50.0	4-44.3
Penalties	6-40	5-50
Fumbles-Lost	0-0	1-1
Time of Poss.	27:01	32:59

#### **INDIVIDUAL STATISTICS**

RUSHING: Jac. – Garrard 5-58; Taylor 16-48, 1 TD; Jones-Drew 8-29, 1 TD. Pit. – Davenport 16-25, 2 TDs; Roethlisberger 4-13; Davis 3-3; Russell 3-2.

**PASSING: Jac.** – Garrard 21-9-2, 140, 1 TD. **Pit.** – Roethlisberger 42-29-3, 337, 2 TDs.

RECEIVING: Jac. – Wilford 2-39; Williams 2-23; Lewis 2-16; Jones-Drew 1-43, 1 TD; Northcutt 1-17; Taylor 1-2. Pit. – Ward 10-135; Miller 8-85, 1 TD; Holmes 3-49, 1 TD; Davenport 2-23; Davis 2-14; Wilson 1-10; Washington 1-8; Spaeth 1-7; Russell 1-6.

### 2008 AFC Divisional Playoff Game

Pittsburgh 35, San Diego 24 Jan. 11, 2009 Heinz Field (63,899)

**PITTSBURGH** — The Steelers advanced to their fourth AFC Championship Game in eight seasons as they defeated the San Diego Chargers 35-24 in an AFC Divisional contest at Heinz Field. Pittsburgh advanced to its 14th career AFC Championship Game with the win.

San Diego struck first on the opening possession of the game, covering 75 yards in only four plays, taking barely two minutes off the game clock. WR Vincent Jackson got behind Steelers' CB lke Taylor and hauled in a 41-yard touchdown reception to give the Chargers a 7-0 lead.

Steelers' WR Santonio Holmes evened the score when he returned a punt 67 yards for a score. San Diego retook the lead, 10-7, courtesy of a 42-yard field goal by K Nate Kaeding.

RB Willie Parker gave the Steelers a 14-10 lead that they would never relinquish with 40 seconds remaining in the first half when he ran into the end zone around left end on a three-yard touchdown scamper.

The Steelers stretched that lead to 21-10 as they drove 77 yards in 13 plays, taking 7:56 off the clock with their opening possession of the third quarter. QB Ben Roethlisberger found TE Heath Miller on an eight-yard touchdown reception to cap the drive.

RB Gary Russell swelled the lead to 28-10 when he plunged across the goal-line from one-yard out in the beginning of the fourth quarter.

San Diego scored two touchdowns, a four-yard reception by WR Legedu Naanee and a 62-yard reception by RB Darren Sproles, sandwiched around a 16-yard touchdown run by Parker, his second score of the evening, to conclude the scoring in favor of the Steelers, 35-24.

Roethlisberger had a very efficient game, completing 17-of-26 passes for 181 yards with one touchdown and a passer rating of 98.4. He improved to 6-2 (.750 pct.) in the playoffs. Parker recorded his first career 100-yard rushing performance in the postseason with 146 yards on 27 attempts (5.4 avg.) with two touchdowns. WR Hines Ward had another big postseason performance with four receptions for 70 yards (17.5 avg.), including a long reception of 41 yards.

Defensively, the Steelers sacked Rivers four times, with LB LaMarr Woodley leading the charge with two sacks. LB James Harrison and DE Brett Keisel had the other two Steelers' sacks. LB Larry Foote had a third-quarter interception, the second of his postseason career.

### **GAME SUMMARY**

Charg	gers	S	7	3	0	14	24
STEE	LE	RS	7	7	7	14	35
TEAM	Q	TIME	PLAY			DRIVE	SCORE
SD	1	12:59	Jackson 41 pass from R	ivers (Kae	ding kick)	4-75; 2:01	0-7
PIT	1	7:41	Holmes 67 punt return (F	Holmes 67 punt return (Reed kick)			7-7
SD	2	1:56	Kaeding 42 FG			7-20; 3:09	7-10
PIT	2	0:40	Parker 3 run (Reed kick)			7-66; 1:16	14-10
PIT	3	7:04	Miller 8 pass from Roeth	lisberger (	Reed kick)	13-77; 7:56	21-10
PIT	4	12:52	Russell 1 run (Reed kick	:)		2-49; 0:49	28-10
SD	4	9:09	Naanee 4 pass from Rivers (Kaeding kick)			10-73; 3:43	28-17
PIT	4	4:11	Parker 16 run (Reed kick)			9-73; 4:58	35-17
SD	4	1:53	Sproles 62 pass from Rivers (Kaeding kick)			4-79; 0:50	35-24

#### **TEAM STATISTICS**

	Chargers	Steelers
1st Downs	15 (1-13-1)	22 (12-8-2)
3rd Downs	5-12 (42%)	6-14 (43%)
4th Downs	0-0 (0%)	0-2 (0%)
Total Net Yards	290	342
Plays-Avg.	51-5.7	70-4.9
Rushing Yards	15	165
Rush AttAvg.	12-1.3	42-3.9
Passing Yards	275	177
AttCompInt.	35-21-1	27-17-0
Sacks By	1-4	4-33
Punts-Avg.	6-47.2	5-43.4
Penalties	8-104	7-44
Fumbles-Lost	1-1	0-0
Time of Poss.	23:30	36:30

#### **INDIVIDUAL STATISTICS**

**RUSHING:** S.D. – Sproles 11-15; Bennett 1-0. **Pit.** – Parker 27-146, 2 TDs; Moore 3-13; Holmes 2-7; Russell 4-5, 1 TD; Davis 1-0; Leftwich 4-(-2); Clark 1-(-4).

**PASSING: S.D.** – Rivers 35-21-1, 308, 3 TDs. **Pit.** – Roethlisberger 26-17-0, 181, 1 TD; Leftwich 1-0-0 0

**RECEIVING: S.D.** – Sproles 5-91, 1 TD; Gates 5-59; Chambers 4-72; Jackson 2-49, 1 TD; Hester 2-13; Manumaleuna 1-14; Bennett 1-6; Naanee 1-4, 1 TD. **Pit.** – Ward 4-70; Miller 3-37, 1 TD; Washington 3-30; Davis 3-7; Holmes 2-25; Moore 2-12.

## 2008 AFC Championship Game

Pittsburgh 23, Baltimore 14 Jan. 18, 2009 Heinz Field (65,350)

**PITTSBURGH** — The Steelers put themselves in position to become the first NFL franchise to win six Vince Lombardi Trophies when they face the Arizona Cardinals in Super Bowl XLIII on February 1. Pittsburgh earned their second trip to the Super Bowl in four seasons by defeating the Baltimore Ravens 23-14 in the AFC Championship Game at Heinz Field.

Pittsburgh struck first following the opening kickoff, covering 50 yards in seven plays, the key play being a 45-yard pass from QB Ben Roethlisberger to WR Hines Ward. K Jeff Reed connected from 34 yards out to make it 3-0 in favor of Pittsburgh.

Reed would increase the Pittsburgh lead to 6-0 when he nailed his second field goal, this time a 42-yarder, following an interception by Steelers' CB Deshea Townsend.

The Steelers faced a third-and-nine situation from their own 36-yard line barely a minute into the second quarter when Roethlisberger and WR Santonio Holmes teamed up on a 65-yard scoring strike that put the Steelers ahead 13-0

Baltimore got on the scoreboard with 2:40 remaining in the first half when RB Willis McGahee ran into the end zone from three yards out to cut the Pittsburgh lead to 13-7.

Reed converted his third field goal of the afternoon, a 46-yarder, with 3:38 left to play in the third quarter to increase the Steelers' lead to 16-7. McGahee's one-yard run with 9:29 to play in regulation allowed Baltimore to creep within two points of the lead, 16-14.

Steelers' S Troy Polamalu ended any thoughts Baltimore had of completing the comeback when he intercepted a QB Joe Flacco pass and took it 40 yard into the end zone to clinch a 23-14 Steelers' victory.

Roethlisberger led the Steelers offensively, completing 16-of-33 passes for 255 yards with one touchdown for a passer rating of 84.8. RB Willie Parker rushed 24 times for 47 yards (2.0 avg.). Holmes caught two passes for 70 yards (35.0 avg.) and one touchdown.

Defensively, the Steelers sacked Flacco three times, including two by LB LaMarr Woodley, his third consecutive postseason game with two-sacks, and one by DE Aaron Smith. Along with Polamalu and Townsend, S Tyrone Carter had the Steelers' other interception. S Ryan Clark forced a fumble near the end of regulation which was recovered by LB Lawrence Timmons.

#### **GAME SUMMARY**

Raver	าร		0	7	0	7	14	
STEE	LEI	RS	6	7	3	7	23	
TE 4 14	_	T1845	DI AV			DDIVE	00005	
TEAM	Q	TIME	PLAY			DRIVE	SCORE	
PIT	1	11:22	Reed 34 FG			7-50; 3:38	3-0	
PIT	1	6:11	Reed 42 FG			7-11; 1:19	6-0	
PIT	2	13:58	Holmes 65 pass from Roe	thlisberg	er (Reed kick)	3-66; 1:37	13-0	
BAL	2	2:40	McGahee 3 run (Stover kie	ck)		3-17; 0:57	13-7	
PIT	3	3:38	Reed 46 FG			11-51; 5:29	16-7	
BAL	4	9:29	McGahee 1 run (Stover kie	ck)		6-58; 3:09	16-14	
PIT	4	4:24	Polamalu 40 interception r	eturn (R	eed kick)	-;-	23-14	

#### **TEAM STATISTICS**

	Ravens	Steelers
1st Downs	13 (5-6-2)	11 (1-9-1)
3rd Downs	3-13 (23%)	7-18 (39%)
4th Downs	0-1 (0%)	0-0 (0%)
<b>Total Net Yards</b>	198	275
Plays-Avg.	58-3.4	65-4.2
<b>Rushing Yards</b>	73	52
Rush AttAvg.	25-2.9	28-1.9
Passing Yards	125	223
AttCompInt.	30-13-3	33-16-0
Sacks By	4-32	3-16
Punts-Avg.	7-40.9	7-37.7
Penalties	6-53	6-67
Fumbles-Lost	3-1	2-1
Time of Poss.	26:51	33:09

#### INDIVIDUAL STATISTICS

RUSHING: Bal. – McGahee 20-60, 2 TDs; Clayton 1-16; McClain 1-3; Rice 1-2; Flacco 2-(-8). Pit. – Parker 24-47; Moore 1-6; Washington 1-1; Roethlisberger 2-(-2).

**PASSING: Bal.** – Flacco 30-13-3, 141. **Pit.** – Roethlisberger 33-16-0, 255, 1 TD.

**RECEIVING: Bal.** – Rice 3-43; Mason 3-41; Heap 3-26; Clayton 2-18; McGahee 2-13. **Pit.** – Miller 3-62; Ward 3-55; Washington 3-21; Holmes 2-70, 1 TD; Sweed 2-20; Davis 1-20; Moore 1-9; Parker 1-(-2).

### 2010 AFC Divisional Playoff Game

Pittsburgh 31, Baltimore 24 Jan. 15, 2011 Heinz Field (64,879)

**PITTSBURGH** — Down 14 points at halftime, the Steelers rallied to score 24 second-half points to beat the Baltimore Ravens in the AFC Divisional Playoff Game. With the victory, Pittsburgh improved to 3-0 all-time against the Ravens in the postseason. The Steelers advanced to their 15th AFC Championship game since 1970 and for the fifth time since 2001.

The Steelers got off to a hot start as **RB Rashard Mendenhall** scored from one-yard out on the Steelers' first drive of the game. It was Mendenhall's first career postseason rushing touchdown. The Ravens responded with a 10-play drive that was capped off with a 14-yard touchdown run by RB Ray Rice

The Ravens went up 14-7 when DE Cory Redding returned **QB Ben Roethlisberger's** fumble 13 yards for a touchdown. And following another Steelers' turnover, QB Joe Flacco found TE Todd Heap for a four-yard touchdown and a 21-7 Ravens' lead at halftime.

Early in the third quarter the Steelers defense took over the game, forcing turnovers on three consecutive Ravens' possessions. After a fumble by Rice, Roethlisberger found **TE Heath Miller** for a nine-yard score to cut the lead 21-14. **S Ryan Clark** then posted his first career postseason interception, picking off Flacco to set the Steelers up in Ravens' territory. Roethlisberger then found **WR Hines Ward** for an eight-yard touchdown and the game was tied 21-21. Roethlisberger finished the game with 226 yards passing with two touchdowns and no interceptions.

Another Ravens fumble led to **K Shaun Suisham's** 35-yard field goal, which gave the Steelers a 24-21 lead. But the Ravens tied the game on K Billy Cundiff's 24-yard field goal late in the fourth quarter. The Steelers took over with less than four minutes left in the game, and they faced a third-and-19 from their own 38-yard line. Roethlisberger found rookie **WR Antonio Brown** streaking down the sideline for a 58-yard completion to set up Mendenhall's game-winning one-yard touchdown run, his second of the game.

The Steelers defense limited the Ravens to just 126 yards, the secondlowest total in team postseason history. The defense had five sacks, including three by **LB James Harrison**, forced three turnovers and held the Ravens to just 28 yards in the second half.

#### **GAME SUMMARY**

Ravens				14	1	U	3	24
STEELERS			RS	7	0	14	10	31
	TEAM	Q	TIME	PLAY			DRIVE	SCORE
	PIT	1	6:18	Mendenhall 1 run (Suishar	m kick)		10-80; 6:04	7-0
	BAL	1	1:20	Rice 14 run (Cundiff kick)			10-69: 4:58	7-7
	BAL	1	0:53	Redding 13 fumble return	(Cundif	f kick)	—; —	7-14
	BAL	2	5:43	Heap 4 pass from Flacco (	Cundiff	kick)	6-16; 3:02	7-21
	PIT	3	9:11	Miller 9 pass from Roethlis	berger	(Suisham kick)	2-23; 0:53	14-21
	PIT	3	1:21	Ward 8 pass from Roethlis	berger	(Suisham kick)	4-25; 2:17	21-21
	PIT	4	12:15	Suisham 35 FG		8-6; 3:49	24-21	
	BAL	4	3:54	Cundiff 24 FG			5-23; 2:01	24-24
	PIT	4	1:33	Mendenhall 2 run (Suishar	11-65; 2:21	31-24		

#### **TEAM STATISTICS**

	Ravens	Steelers
1st Downs	12 (2-8-2)	21 (7-11-3)
3rd Downs	5-12 (42%)	7-14 (50%)
4th Downs	0-1 (0%)	1-1 (100%)
<b>Total Net Yards</b>	126	263
Plays-Avg.	53-2.4	69-3.8
Rushing Yards	35	71
Rush AttAvg.	18-1.9	31-2.3
Passing Yards	91	192
AttCompInt.	30-16-1	32-19-0
Sacks By	6-34	5-34
Punts-Avg.	4-53.8	4-48.5
Penalties	6-74	9-93
Fumbles-Lost	2-2	2-2
Time of Poss.	25:32	34:28

#### **INDIVIDUAL STATISTICS**

RUSHING: Bal. – Rice 12-32, 1 TD; McGahee 4-4; Flacco 2-(-1). Pit. – Mendenhall 20-46, 2 TDs; Moore 2-12; Roethlisberger 6-11; Redman 1-4; Wallce 2-(-2).

**PASSING:** Bal. – Flacco 30-16-1, 125, 1 TD. **Pit.** – Roethlisberger 32-19-0, 226, 2 TDs.

**RECEIVING:** Bal. — Rice 7-32; Heap 3-43, 1 TD; Houshmandzadeh 3-38; McGahee 2-14; Boldin 1-(-2). Pit. — Miller 5-39, 1 TD; Sanders 4-54; Brown 3-75; Ward 3-25, 1 TD; Wallace 3-20; Mendenhall 1-13.

### 2010 AFC Championship Game

Pittsburgh 24, New York Jets 19 Jan. 23, 2011 Heinz Field (66,662)

PITTSBURGH — The Pittsburgh Steelers advanced to their eighth Super Bowl with a 24-19 victory over the New York Jets in the AFC Championship at Heinz Field. The eight trips to the Super Bowl are tied for the most in NFL history with the Dallas Cowboys, and the Steelers' eight wins in an AFC Championship Game are the most in conference history.

The Steelers grabbed a 7-0 lead on the opening drive of the game as RB Rashard Mendenhall capped off the 15-play drive with a one-yard rushing touchdown. Mendenhall finished with a game-high 121 yards rushing, which is the sixth-most in team postseason history.

K Shaun Suisham added to the Steelers' lead with his 20-yard field goal in the second quarter to make it 10-0, and with two minutes left in the half, QB Ben Roethlisberger scored on a two-yard touchdown run to give the Steelers a 17-0 lead. It was Roethlisberger's third career postseason rushing

On the Jets' ensuing drive, CB Ike Taylor posted a sack and forced fumble, both career firsts in the postseason, and CB William Gay returned the fumble 19 yards to make it 24-0. It was Gay's first career postseason touchdown and the first defensive touchdown for Pittsburgh in the postseason since LB James Harrison's 100-yard interception return for touchdown in Super Bowl XLIII.

The Jets got on the board just prior to halftime when K Nick Folk connected from 42 yards out to trim the lead to 24-3. On the Jets' first drive of the second half. QB Mark Sanchez found WR Santonio Holmes for a 45-vard touchdown pass to cut the lead to 24-10. Following a goal-line stand by the Steelers' defense, Roethlisberger fumbled the first snap and was tackled in the end zone for a safety.

On the Jets' next drive, Sanchez found WR Jericho Cotchery for a fouryard touchdown to make it 24-19 with three minutes left in the game. The Steelers converted on two key third-downs on their ensuing drive, including the game-winning first down reception by WR Antonio Brown to seal their second AFC Championship in the last three seasons.

Pittsburgh improved to 5-1 in the postseason under Head Coach Mike Tomlin with the victory. Tomlin joined Hall of Famer Joe Gibbs as the only head coaches to reach two Super Bowls in their first four seasons as a head

#### **GAME SUMMARY**

STEELERS			7	17	0	0	24	
TEAM	Q	TIME	PLAY			DRIVE	SCORE	
PIT	1	5:54	Mendenhall 1 run (Suisha	m kick)		15-66; 9:06	7-0	
PIT	2	6:51	Suisham 20 FG			8-60; 3:41	10-0	
PIT	2	2:00	Roethlisberger 2 run (Suis	sham kick)		7-66; 3:57	17-0	
PIT	2	1:13	Gay 19 fumble return (Sui	sham kick	()	—; —	24-0	
NYJ	2	0:09	Folk 42 FG			7-44; 1:04	24-3	
NYJ	3	12:13	Holmes 45 pass from San	chez (Foll	k kick)	5-90; 2:47	24-10	
NYJ	4	7:38	Safety (Roethlisberger tac	kled in en	d zone)	—; —	24-12	
NYJ	4	3:06	Cotchery 4 pass from San	chez (Foll	k kick)	10-58; 4:32	24-19	

#### **TEAM STATISTICS**

	Jets	Steelers
1st Downs	17 (2-12-3)	23 (10-9-4)
3rd Downs	5-14 (36%)	6-11 (55%)
4th Downs	2-3 (67%)	0-1 (0%)
<b>Total Net Yards</b>	289	287
Plays-Avg.	57-5.1	64-4.5
Rushing Yards	70	166
Rush AttAvg.	22-3.2	43-3.9
Passing Yards	219	121
AttCompInt.	33-20-0	19-10-2
Sacks By	2-12	2-14
Punts-Avg.	4-36.5	1-38.0
Penalties	6-50	4-25
Fumbles-Lost	2-1	3-0
Time of Poss.	25:19	34:41

#### INDIVIDUAL STATISTICS

RUSHING: N.Y. - Greene 9-52; Tomlinson 9-16; Sanchez 3-6; Cotchery 1-(-4). Pit. -Mendenhall 27-121, 1 TD; Redman 4-27; Roethlisberger 11-21, 1 TD; Moore 1-(-3).

PASSING: N.Y. - Sanchez 33-20-0, 233, 2 TDs. Pit. - Roethlisberger 19-10-2, 133.

RECEIVING: N.Y. - Keller 8-64; Cotchery 5-33, 1 TD; Edwards 3-50; Holmes 2-61, 1 TD; Smith 2-25. Pit. - Miller 2-38; Mendenhall 2-32; Ward 2-14; Sanders 1-20; Brown 1-14; Moore 1-9; Wallace 1-6.

### 2011 AFC Wild Card Game

Denver 29, Pittsburgh 23 (OT) Jan. 8, 2012 Sports Authority Field at Mile High (75,970)

**DENVER** — QB Tim Tebow and WR Demaryius Thomas connected on an 80-yard touchdown on the first play in overtime to beat the Pittsburgh Steelers 29-23 in the AFC Wild Card Game. It was the fasted ending in NFL history for any overtime game

The Steelers got off to a fast start, moving the football into Denver territory on their first two possessions. But they had to settle for two field goals. K Shaun Suisham connected on a 45-yarder to give the Steelers a 3-0 lead, and with less than a minute remaining in the first quarter, Suisham connected on a 38-yard field goal to put the Steelers up 6-0.

But the Broncos would score 20 unanswered points. Tebow found WR Eddie Royal for a 30-yard touchdown to give the Broncos a 7-6 lead. Tebow then scored on an eight-yard run less than three minutes later to give the Broncos a 14-6 lead. K Matt Prater connected on two field goals of 20 and 28 yards before halftime to give the Broncos a 20-6 lead going into the break.

The Steelers though would mount a comeback. WR Mike Wallace scored on a one-yard run midway through the third quarter to cut the lead 20-13. Prater added a 35-yard field goal to give the Broncos a 23-13 lead but the Steelers answered with another Suisham field goal.

Trailing 23-16, the Steelers defense forced RB Willis McGahee to fumble, giving QB Ben Roethlisberger a short field. Roethlisberger found WR Jerricho Cotchery for a 31-yard touchdown to tie the game 23-23.

The Steelers had a chance to win the game in regulation, but Roethlisberger was sacked on two of the team's final three plays, forcing overtime. After Suisham's kickoff sailed through the uprights, the Broncos took over at their own 20-yard line. Tebow threw the touchdown to Thomas on the very next play.

Despite the loss, the Steelers held each Bronco running back to less than 100 yards rushing. The Steelers have not allowed a single running back to rush for more than 100 yards in 18-consecutive postseason games, the longest current streak in the NFL.

Roethlisberger became just the second player in team history to throw for more than 3,000 yards in the postseason.

#### **GAME SUMMARY**

Broncos		Ö	20	0	3	6	29		
Т	EAM	Q	TIME	PLAY			DRIVE	SC	ORE
Р	ΊΤ	1	11:14	Suisham 45 y	d. FG		8-53; 3:46		3-0
Р	ΊΤ	1	0:23	Suisham 38 y	d. FG		12-47; 5:50		6-0
D	EN	2	13:24	Royal 30 yd. p	pass from Tebov	w (Prater kick)	5-80; 1:59		6-7
D	EN	2	10:36	Tebow 8 yd. re	un (Prater kick)		4-73; 2:18		6-14
D	EN	2	7:30	Prater 20 yd.	FG		4-16; 1:44		6-17
D	EN	2	1:05	Prater 28 yd.	Prater 28 yd. FG				6-20
Р	ΊΤ	3	4:29	Wallace 1 yd.	run (Suisham k	ick)	11-87; 5:56		13-20
D	EN	4	13:10	Prater 35 yd.	FG	•	12-63; 6:19		13-23
Р	ΊΤ	4	9:59	Suisham 37 y	d. FG		7-61; 3:11		16-23
Р	ΊΤ	4	3:48	Cotchery 31 y	d. pass from Re	oethlisberger (S	uisham kick)	7-55	3:47
2	3-23				•	• ,	,		
D	EN	5	14:49	Thomas 80 yo	d. pass from Tel	oow	1-80; 0:11	2	23-29

#### **TEAM STATISTICS**

0-0

40-22-1

4-460

6-61

31:06

2-0

**STEELERS** 

Sacks

Att.-Comp.-Int.

**Fumbles-Lost** 

Time of Poss.

Punts-Avg.

**Penalties** 

#### INDIVIDUAL STATISTICS

23

	Steelers	Broncos	RUSHING: Pit Redman 17-121; Brown 1-18;
1st Downs	21 (9-11-1)	18 (6-9-3)	Roethlisberger 3-15; Clay 1-1; Wallace 1-1, 1 TD.
3rd Downs	7-16 (44%)	3-10 (30%)	<b>Den.</b> – McGahee 19-61; Tebow 10-50, 1 TD; Ball
4th Downs	0-1 (0%)	0-0 (0%)	4-11; Decker 1-9.
<b>Total Net Yards</b>	400	447	
Plays-Avg.	68-5.9	55-8.1	PASSING: Pit Roethlisberger 40-22-1, 289,
Rushing Yards	156	131	1 TD. <b>Den.</b> – Tebow 21-10-0, 316, 2 TDs.
Rush AttAvg.	23-6.8	34-3.9	
Passing Yards	289	316	RECEIVING: Pit Sanders 6-81; Brown 5-70;

5-45

21-10-0

4-41.0 5-30

2-1

29:05

RECEIVING: Pit. - Sanders 6-81; Brown 5-70; Miller 5-60; Wallace 3-26; Redman 2-21; Cotchery 1-31, 1 TD. Den. - Thomas 4-204; 1 TD; Royal 3-49, 1 TD; Fells 2-57; Ball 1-6.

### 2014 AFC Wild Card Game

Baltimore 30, Pittsburgh 17 Jan. 3, 2015 Heinz Field (62,780)

**PITTSBURGH** – QB Joe Flacco's 21-yard touchdown pass to TE Crockett Gillmore midway through the fourth quarter sealed the victory for Baltimore in the AFC Wild Card Game at Heinz Field.

Pittsburgh moved the ball well in the first half but only managed to come away with three field goals by **K Shaun Suisham** (45, 22 and 47). Baltimore RB Bernard Pierce scored on a five-yard run and K Justin Tucker connected on a 28-yard field goal to give Baltimore its 10 points of the first half, and the Ravens led 10-9 at the break.

Tucker connected from 45 yards early in the third quarter to put Baltimore up 13-9. Flacco threw an 11-yard touchdown pass to WR Torrey Smith midway through the third quarter to give the Ravens a 20-9 advantage.

The Steelers got a splash play from their defense early in the fourth quarter when rookie **DE Stephon Tuitt** recovered a Ravens' fumble. **QB Ben Roethlisberger** then connected with **WR Antonio Brown** for a 44-yard gain and rookie **WR Martavis Bryant** for a six-yard touchdown to cut the lead to 20-15.

Baltimore responded with a 52-yard field goal by Tucker to increase the Ravens' lead to 23-15. On the Steelers' ensuing drive, Roethlisberger was picked off by LB Terrell Suggs. On Baltimore's next play, Flacco hit Gillmore for the game-deciding touchdown.

The Steelers tried to rally but Roethlisberger was picked off in the end zone. A blocked punt for a safety by **S Shamarko Thomas** cut the Ravens' lead to 30-17.

Trailing by 13, Pittsburgh took over with less than two minutes remaining. **TE Heath Miller** fumbled and the Ravens secured the football and took over at the Pittsburgh 38-yard line. Baltimore then went into its victory formation.

**RB Le'Veon Bell**, the team's MVP, wasn't able to suit up due to a knee injury.

#### **GAME SUMMARY**

Ravens			0 10	10	10	30	
STEELERS			3 6	0	8	17	
TEAM	Q	TIME	PLAY		DRIVE	SCORE	
PIT	1	1:29	Suisham 45 yd. FG		9-33; 5:36	3-0	
BAL	2	12:28	Pierce 5 yd. run (Tucker kick	)	8-80; 4:01	3-7	
PIT	2	5:40	Suisham 22 yd. FG		12-82; 6:48	6-7	
BAL	2	2:41	Tucker 28 yd. FG		10-70; 2:59	6-10	
PIT	2	0:37	Suisham 47 yd. FG		9-53; 2:04	9-10	
BAL	3	10:06	Tucker 45 yd. FG		9-57; 4:54	9-13	
BAL	3	4:13	T. Smith 11 yd. pass from Fla	cco (Tucker kick)	6-69; 3:25	9-20	
PIT	4	11:01	Bryant 6 yd. pass from Roethlis	berger (Pass failed)	2-45; 0:50	15-20	
BAL	4	8:47	Tucker 52 yd. FG		7-29; 2:14	15-23	
BAL	4	7:56	Gilmore 21 yd. pass from Fla	cco (Tucker kick)	1-21; 0:07	15-30	
PIT	4	1:56	Punt block by S. Thomas out of	end zone for safety		17-30	

TEAM STATISTICS	INDIVIDUAL STATISTICS

	Ravens	Steelers	RUSHING: Bal Forsett 16-40; Flacco	•
1st Downs	19	22	8-8; Pierce 1-5, 1 TD. Pit Harris 9-25; Tate	;
3rd Downs	4-11 (36%)	5-16 (31%)	5-19; Roethlisberger 2-16; Bryant 1-6; Johnson	4
4th Downs	1-1 (100%)	2-3 (67%)	1-3; Archer 1-(-1).	
Total Net Yard	ls 299	387	PASSING: Bal Flacco 29-18-0, 259, 2	
Plays-Avg.	55-5.4	72-5.4	TDs. <b>Pit.</b> – Roethlisberger 45-31-2, 334, 1 TD;	
<b>Rushing Yard</b>	<b>s</b> 53	68	Gradkowski 3-2-0, 22.	
Rush AttAvg	25-2.1	19-3.6	RECEIVING: Bal Smith Sr. 5-101;	
Passing Yards	s 246	319	Daniels 4-70; T. Smith 2-28, 1 TD; Juszczyk 2-16;	ı
AttCompIn	<b>t.</b> 29-18-0	348-33-2	Gilmore 1-21, 1 TD; Brown 1-9; Forsett 1-7; Aiken	1
Sacks By	5-37	1-13	1-4; Jones 1-3. Pit. – Brown 9-117; Miller 6-76;	;
Punts-Avg.	2-24.5	3-38.3	Wheaton 5-66; Bryant 5-61, 1 TD; Archer 3-15;	ı
Penalties	2-14	8-114	Tate 2-9; Harris 2-6; Heyward-Bey 1-6.	ı
Fumbles-Lost	2-1	2-1		
Time of Poss.	24:43	35:17		

### 2015 AFC Wild Card Game Pittsburgh 18, Cincinnati 16 Jan. 9, 2016 Paul Brown Stadium (63,257)

**CINCINNATI, Ohio – K Chris Boswell** connected on a game-winning 35-yard field goal with 14 seconds remaining in the game to beat the Bengals, 18-16, in the AFC Wild Card Game at Paul Brown Stadium.

Pittsburgh led 15-0 after three quarters, thanks to three Boswell field goals and a 10-yard touchdown pass from **QB Ben Roethlisberger** to **WR Martavis Bryant**.

The Steelers defense also forced three turnovers (one interception and two fumbles) in the first three quarters to help give Pittsburgh the 15-point advantage.

On the final play of the third quarter, Roethlisberger injured his shoulder, and he was taken to the locker room to be evaluated. On Cincinnati's ensuing possession, RB Jeremy Hill scored on a one-yard run to cut the lead to 15-7.

After a Steelers' punt, the Bengals marched into Steelers' territory where K Mike Nugent made a 36-yard field goal to cut Pittsburgh's lead to 15-10.

Shortly after the two-minute warning, Cincinnati took a 16-15 lead when QB AJ McCarron threw a 25-yard touchdown pass to WR A.J. Green. On Pittsburgh's ensuing drive, **QB Landry Jones**, filling in for Roethlisberger, was picked off by LB Vontaze Burfict.

**LB Ryan Shazier** though would force a fumble on Hill, which was recovered by **CB Ross Cockrell**, giving the Steelers one more chance. Roethlisberger came back into the game and led the team on a nine-play, 74-yard drive that was capped off by Boswell's game-winning 35-yarder.

#### **GAME SUMMARY**

SIEE	ᄔ	RS		U	6	9	3	18
Benga	als			0	0	0	16	16
TEAM	Q	TIME	PLAY				DRIVE	SCORE
PIT	2	2:27	Boswell 39	yd. FG			6-20; 2:30	3-0
PIT	2	0:33	Boswell 30	yd. FG			9-63; 1:16	6-0
PIT	3	10:09	Boswell 34	yd. FG			5-47; 2:04	9-0
PIT	3	5:02	Bryant 10 yd	l. pass fror	m Roethlisberger	(Pass failed)	6-82; 3:29	15-0
CIN	4	13:57	Hill 1 yd. ru	un (Nuge	ent kick)		3-46; 0:50	15-7
CIN	4	5:12	Nugent 36	yd. FG			13-70; 5:59	9 15-10
CIN	4	1:50	Green 25	yd. pass	from McCarroi	n (Run failed)	7-45; 1:38	15-16
CIN	4	0:14	Boswell 35	yd. FG			9-74; 1:09	18-16

#### **TEAM STATISTICS**

	Steelers	Bengals
1st Downs	21	19
3rd Downs 2	2-13 (15%)	5-15 (33%)
4th Downs	1-1 (100%)	1-1 (100%)
Total Net Yards	s 369	279
Plays-Avg.	69-5.3	68-4.1
Rushing Yards	167	91
Rush AttAvg.	29-5.8	24-3.8
Passing Yards	202	188
AttCompInt.	. 36-20-1	41-23-1
Sacks By	3-24	4-38
Punts-Avg.	7-41.9	6-42.5
Penalties	10-142	8-79
Fumbles-Lost	2-1	5-3
Time of Poss.	30:37	29:23

#### **INDIVIDUAL STATISTICS**

RUSHING: Pit. - Todman 11-65; Toussaint 17-58; Bryant 1-44. Cin. - Hill 12-50, 1 TD; Bernard 6-28; McCarron 5-9; Burkhead 1-4.

**PASSING: Pit.** - Roethlisberger 31-18-0, 229, 1 TD; Jones 5-2-1, 11. **Cin.** - McCarron 41-23-1, 212, 1 TD.

**RECEIVING: Pit.** - Brown 7-119; Bryant 5-29, 1 TD; Toussaint 4-60; Wheaton 2-23; Miller 2-9. **Cin.** - Green 5-71, 1 TD; Eifert 5-58; Jones 4-32; Hill 3-27; Sanu 3-17; Bernard 2-2; Burkhead 1-5.

2015 AFC Divisional Playoff
Denver 23, Pittsburgh 16
Jan. 17, 2016
Sports Authority Field at Mile High (79,956)

**DENVER** – The Broncos beat the Steelers 23-16 in the 2015 AFC Divisional Playoff at Sports Authority Field at Mile High.

Denver K Brandon McManus connected on two first quarter field goals to give the Broncos an early 6-0 lead. Pittsburgh took a 7-6 lead late in the first quarter on **RB Fitzgerald Toussaint**'s one-yard touchdown run.

**K Chris Boswell** made a 43-yard field goal early in the second quarter to extend the Steelers' lead to 10-6. McManus' 51-yard field goal as time expired in the first half cut Pittsburgh's lead to 10-9 at the break.

Teams exchanged field goals in the third quarter, and the Steelers led 13-12 heading into the final period. Pittsburgh traveled to Denver's 34-yard line early in the fourth quarter, but CB Bradley Roby forced a fumble on Toussaint that was recovered by DE DeMarcus Ware.

QB Peyton Manning then led Denver on a 13-play drive that was capped off by RB C.J. Anderson's one-yard run. After a successful two-point conversion, Denver led 20-13.

The Broncos held the Steelers on fourth down. McManus made a 45-yard field goal to extend Denver's lead to 23-13. Boswell made a 47-yard field goal with 19 seconds remaining in the game to cut the lead to 23-16 but Pittsburgh's onside kick attempt was recovered by Denver, ending the game.

#### **GAME SUMMARY**

STEELERS			RS	7	3	3	3	16
Broncos				6	3	3	11	23
	TEAM	Q	TIME	PLAY			DRIVE	SCORE
	DEN	1	11:21	McManus 28 yd. FG			5-20; 1:57	0-3
	DEN	1	3:40	McManus 41 yd. FG			4-8; 1:26	0-6
	PIT	1	1:22	Toussaint 1 yd. run (E	Boswell kid	k)	5-80; 2:18	7-6
	PIT	2	10:19	Boswell 43 yd. FG			7-60; 3:53	10-6
	DEN	2	0:00	McManus 51 yd. FG			11-62; 3:14	10-9
	PIT	3	9:32	Boswell 28 yd. FG			8-69; 2:19	13-9
	DEN	3	2:45	McManus 41 yd. FG			7-30; 3:08	13-12
	DEN	4	3:00	Anderson 1 yd. run (F	Pass to Th	omas)	13-65; 6:52	2 13-20
	DEN	4	0:53	McManus 45 yd. FG			4-3; 0:56	13-23
	PIT	4	0:19	Boswell 47 yd. FG			4-51; 0:34	16-23

#### **TEAM STATISTICS**

	Steelers	Broncos
1st Downs	16	19
3rd Downs 2	-12 (17%)	3-15 (20%)
4th Downs	0-2 (0%)	0-1 (0%)
Total Net Yards	396	324
Plays-Avg.	59-6.7	71-4.6
Rushing Yards	85	109
Rush AttAvg.	19-4.5	33-3.3
Passing Yards	311	215
AttCompInt.	37-24-0	37-21-0
Sacks By	1-7	3-28
Punts-Avg.	6-39.7	6-47.0
Penalties	5-38	4-49
Fumbles-Lost	2-1	1-0
Time of Poss.	28:27	31:33

### INDIVIDUAL STATISTICS

RUSHING: Pit. - Bryant 2-40; Toussaint 12-39, 1 TD; Todman 5-6. Den. - Anderson 15-72, 1 TD; Hillman 16-38; Manning 2-(-1).

**PASSING: Pit. -** Roethlisberger 37-24-0, 339. **Den. -** Manning 37-21-0, 222.

RECEIVING: Pit. - Bryant 9-154; Wheaton 5-30; Toussaint 3-2; Heyward-Bey 2-64; Coates 2-61; James 1-22; Miller 1-5; Spaeth 1-1. Den. - Sanders 5-85; Thomas 4-40; Fowler 2-35; Latimer 2-18; Green 2-14; Anderson 2-11; Daniels 2-10; Norwood 1-10; Caldwell 1-(-1).

### 2016 AFC Wild Card Game Pittsburgh 30, Miami 12 Jan. 8, 2017 Heinz Field (62,726)

**PITTSBURGH - RB Le'Veon Bell** set the team's singlegame postseason rushing record as he recorded 167 yards, helping lift the Steelers to a 30-12 victory over the Miami Dolphins in the AFC Wild Card Game.

Pittsburgh raced to an early lead thanks to two touchdown passes from **QB Ben Roethlisberger** to **WR Antonio Brown**. The two connected on a 50-yard score and then on a 62-yard score to give the Steelers a 14-0 lead midway through the first quarter. K Dustin Franks got the Dolphins on the board late in the first quarter.

Early in the second quarter, Bell scored on a one-yard run to give Pittsburgh a 20-3 lead. Franks made a 47-yard field goal late in the second quarter, and the Steelers led 20-6 at the break

The Steelers scored 10 points in the third quarter to seal the victory. **K Chris Boswell** made a 34-yard field goal, and Bell scored his second rushing touchdown of the game to make it 30-6. Miami got a late touchdown on QB Mat Moore's four-yard touchdown to RB Damien Williams.

Pittsburgh's defense forced three turnovers and recorded 5.0 sacks, which are tied for the most sacks in team history in a single game since sacks became an official statistic in 1982.

#### **GAME SUMMARY**

Dolphins			3 3	0	6	12
STEELERS			14 6 1	10	0	30
TEAM	Q	TIME	PLAY		DRIVE	SCORE
PIT	1	12:15	Brown 50 yd. pass from Roethlisberger (B	oswell kick)	5-85; 2:45	7-0
PIT	1	6:50	Brown 62 yd. pass from Roethlisberger (B	oswell kick)	6-90; 3:10	14-0
MIA	1	3:06	Franks 38 yd. FG		7-39; 3:44	14-3
PIT	2	12:39	Bell 1 yd. run (Missed PAT)		10-83; 5:27	20-3
MIA	2	4:52	Franks 47 yd. FG		12-39; 7:47	20-6
PIT	3	6:32	Boswell 34 yd. FG		8-43; 4:16	23-6
PIT	3	2:05	Bell 8 yd. run (Boswell kick)		7-25; 4:18	30-6
MIA	4	5:57	Williams 4 yd. pass from Moore (Pass fa	ailed)	9-70; 4:20	30-12

#### **TEAM STATISTICS**

	Dolphins	Steelers
1st Downs	18 (1-16-1)	19 (9-7-3)
3rd Downs	6-14 (43%)	4-9 (44%)
4th Downs	2-4 (50%)	0-0 (0%)
<b>Total Net Ya</b>	rds 305	367
Plays-Avg.	62-4.9	54-6.8
Rushing Ya	<b>rds</b> 52	179
Rush AttA	<b>vg.</b> 21-2.5	35-5.1
Net Passing	253	188
AttComp	<b>Int</b> . 36-29-1	18-13-2
Sacks By	1-9	5-36
Punts-Avg.	2-51.0	2-39.5
Penalties	6-64	6-60
Fumbles-Lo	st 3-2	0-0
Time of Pos	ss. 32:02	27:58

#### **INDIVIDUAL STATISTICS**

RUSHING: Mia. – Ajayi 16-33; Williams 3-14; Thomas 1-3; Moore 1-2. Pit. – Bell 29-167, 2 TDs; Roethlisberger 4-10; D. Williams 2-2. PASSING: Mia. – Moore 36-29-1, 289, 1 TD. Pit. – Roethlisberger 18-13-2, 197, 2 TDs.

**RECEIVING: Mia.** – Landry 11-102; Stills 5-82; Sims 5-34; Parker 4-55; Ajayi 3-12; Williams 1-4, 1 TD. **Pit.** – Brown 5-124, 2 TDs; Ayers 2-21; Bell 2-7; Rogers 1-19; Heyward-Bey 1-10; Hamilton 1-10; James 1-6.

2016 AFC Divisional Playoff Pittsburgh 18, Kansas City 16 Jan. 15, 2017 Arrowhead Stadium (75,678)

KANSAS CITY - K Chris Boswell made an NFL singlegame postseason record six field goals, and RB Le'Veon **Bell** set the team's single postseason game rushing record, recording 170 yards, as they helped lift the Steelers to an 18-16 victory over the Kansas City Chiefs at Arrowhead

Boswell's 22-yard field goal gave Pittsburgh the early 3-0 lead. Kansas City took its only lead of the game on QB Alex Smith's five yard touchdown pass to WR Albert Wilson.

Boswell made three field goals, 38 yards, 36 yards and 45 yards, to give Pittsburgh a 12-7 lead at halftime. Boswell's 43-yard field goal early in the third quarter increased Pittsburgh's lead to 15-7.

K Cairo Santos connected on a 43-yard field goal late in the third quarter to cut the Steelers' lead to 15-10. Boswell's final field goal of the game gave the Steelers an eight-point advantage, 18-10, early in the fourth quarter.

With less than three minutes remaining in the game, Chiefs' RB Spencer Ware scored on a one-yard run. Pittsburgh's

defense stopped the Chiefs' two point try. **QB Ben Roethlisberger**'s first-down completion to **WR** Antonio Brown after the two-minute warning, sealed the victory for Pittsburgh.

2016 AFC Championship Game New England 26, Pittsburgh 17 Jan. 22, 2017 Gillette Stadium (66,829)

FOXBOROUGH - QB Tom Brady threw for 384 yards with three touchdowns to help lift the Patriots to a 36-17 victory over the Steelers in the AFC Championship Game.

New England led 10-0 at the end of the first quarter. K Stephen Gostkowski made a 31-yard field goal on the Patriots' opening drive, and Brady threw a 16-yard touchdown to WR Chris Hogan.

Early in the second guarter, RB DeAngelo Williams scored on a five-yard run to cut the lead to 10-6. But it would be the closest Pittsburgh would get the rest of the game.

Midway through the second quarter, Brady connected with Hogan again, this time for a 34-yard touchdown. **K Chris Boswell** made a 23-yard field goal late in the second quarter. New England led 17-9 at halftime.

The Patriots scored 19 unanswered points to put the game out of reach. Gostkowski made a 47-yard field goal. RB LeGarrette Blount scored on a one-yard run. Brady threw a 10-yard touchdown pass to WR Julian Edelman. And Gostkowski connected on a 26-yard field goal.

Pittsburgh's final points of the game came on a 30-yard touchdown pass from QB Ben Roethlisberger to WR Cobi Hamilton.

#### **GAME SUMMARY**

STEELERS			6	6	3	3	18
Kansas City			7	0	3	6	16
TEAM	Q	TIME	PLAY			DRIVE	SCORE
PIT	1	9:38	Boswell 22 yd. FG			11-66; 5:22	3-0
KC	1	6:09	Wilson 5 yd. pass from Smi	th (Sa	ntos kick)	6-55; 3:29	3-7
PIT	1	3:51	Boswell 38 yd. FG			7-55; 2:18	6-7
PIT	2	9:18	Boswell 36 yd. FG			14-53; 6:30	9-7
PIT	2	0:55	Boswell 45 yd. FG			9-28; 4:08	12-7
PIT	3	10:06	Boswell 43 yd. FG			7-49; 3:42	15-7
KC	3	0:10	Santos 48 yd. FG			7-16; 2:50	15-10
PIT	4	9:49	Boswell 43 yd. FG			10-45; 5:21	18-10
KC	4	2:43	Ware 1 yd. run (Pass failed	)		13-75; 7:06	18-16

#### **GAME SUMMARY**

STEE	LEI	RS (13	-6) 0	9	0	8	17
Patrio	ts	(16-2)	10	7	16	3	36
TEAM	Q	TIME	PLAY			DRIVE	SCORE
NE	1	13:08	Gostkowski 31 yd	l. FG		6-62; 1:52	0-3
NE	1	2:47	Hogan 16 yd. pas	s from Brady (G	iostkowski kick)	11-80; 4:36	0-10
PIT	2	11:31	D. Williams 5 yd.	run (Kick failed)		13-84; 6:16	6-10
NE	2	7:43	Hogan 34 yd. pas	s from Brady (G	iostkowski kick)	9-82; 3:48	6-17
PIT	2	1:39	Boswell 23 yd. FC	3		15-70; 6:04	9-17
NE	3	9:59	Gostkowski 47 yd	l. FG		9-55; 3:11	9-20
NE	3	2:44	Blount 1 yd. run (6	Gostkowski kick	)	8-88; 3:52	9-27
NE	3	1:35	Edelman 10 yd. p	ass from Brady	(Kick failed)	4-28; 1:01	9-33
NE	4	6:24	Gostkowski 26 yd	l. FG		8-24; 3:50	9-36
PIT	4	3:36	Hamilton 30 yd. pass	from Roethlisberge	r (Pass to D. William	s) 9-75; 2:48	17-36
	Patrice TEAM NE NE PIT NE PIT NE NE NE NE NE NE NE	Patriots  TEAM Q NE 1 NE 1 PIT 2 NE 2 PIT 2 NE 2 PIT 2 NE 3 NE 3 NE 3 NE 4	Patri-bs (16-2)  TEAM Q TIME NE 1 13:08 NE 1 2:47 PIT 2 11:31 NE 2 7:43 PIT 2 1:39 NE 3 9:59 NE 3 2:44 NE 3 1:35 NE 4 6:24	TEAM Q TIME PLAY  NE 1 13:08 Gostkowski 31 yc NE 1 2:47 Hogan 16 yd. pas PIT 2 11:31 D. Williams 5 yd.  NE 2 7:43 Hogan 34 yd. pas PIT 2 1:39 Boswell 23 yd. FC  NE 3 9:59 Gostkowski 47 yc NE 3 2:44 Blount 1 yd. run ( NE 3 1:35 Edelman 10 yd. p  NE 4 6:24 Gostkowski 26 yc	Patriots (16-2)         10         7           TEAM         Q         TIME         PLAY           NE         1         13:08         Gostkowski 31 yd. FG           NE         1         2:47         Hogan 16 yd. pass from Brady (G           PIT         2         1:31         D. Williams 5 yd. run (Kick failed)           NE         2         7:43         Hogan 34 yd. pass from Brady (G           PIT         2         1:39         Boswell 23 yd. FG           NE         3         9:59         Gostkowski 47 yd. FG           NE         3         2:44         Blount 1 yd. run (Gostkowski kick           NE         3         1:35         Edelman 10 yd. pass from Brady           NE         4         6:24         Gostkowski 26 yd. FG	Patriots (16-2)         10         7         16           TEAM         Q         TIME         PLAY           NE         1         13:08         Gostkowski 31 yd. FG           NE         1         2:47         Hogan 16 yd. pass from Brady (Gostkowski kick)           PIT         2         1:31         D. Williams 5 yd. run (Kick failed)           NE         2         7:43         Hogan 34 yd. pass from Brady (Gostkowski kick)           PIT         2         1:39         Boswell 23 yd. FG           NE         3         9:59         Gostkowski 47 yd. FG           NE         3         2:44         Blount 1 yd. run (Gostkowski kick)           NE         3         1:35         Edelman 10 yd. pass from Brady (Kick failed)           NE         4         6:24         Gostkowski 26 yd. FG	Patriots (16-2)         10         7         16         3           TEAM         Q         TIME         PLAY         DRIVE           NE         1         13:08         Gostkowski 31 yd. FG         6-62; 1:52           NE         1         2:47         Hogan 16 yd. pass from Brady (Gostkowski kick)         11-80; 4:36           PIT         2         11:31         D. Williams 5 yd. run (Kick failed)         13-84; 6:16           NE         2         7:43         Hogan 34 yd. pass from Brady (Gostkowski kick)         9-82; 3:48           PIT         2         1:39         Boswell 23 yd. FG         15-70; 6:04           NE         3         9:59         Gostkowski 47 yd. FG         9-55; 3:11           NE         3         2:44         Blount 1 yd. run (Gostkowski kick)         8-88; 3:52           NE         3         1:35         Edelman 10 yd. pass from Brady (Kick failed)         4-228; 1:01           NE         3         6:62         Gostkowski 26 yd. FG         6-62; 1:52

### **TEAM STATISTICS**

171

1-6

1-35.0

4-53

34:13

0-0

**Net Passing** 

Sacks By

Punts-Avg.

**Fumbles-Lost** 

Time of Poss.

Penalties

**Rushing Yards** 

Rush Att.-Avg. 34-5.0

Att.-Comp.-Int. 31-20-1

#### **INDIVIDUAL STATISTICS**

Stee	elers C	hiefs	RUSHING: Pit Bell 30-170;
1st Downs 20 (10	-10-0) 16	(4-9-3) R	oethlisberger 4-1. K.C Ware
<b>3rd Downs</b> 7-15	(47%) 2-9	(220/)	-35, 1 TD; Hill 3-18; Smith 2-9; West
4th Downs 0-0	0 (0%) 2-	2 (0%)	-(-1).
<b>Total Net Yards</b>	389	227	· /
Plays-Avg.	66-5.9	49-4.6	PASSING: Pit. – Roethlisberger

61

166

1-6

4-45.8

6-60

25.47

14-4.4

34-20-1

30-21-1, 224. K.C. - Smith 34-20-1,

RECEIVING: Pit. - Brown 6-108; James 5-83; Rogers 5-27; Bell 2-(-4); Ayers 1-6; Hamilton 1-4. K.C. - Kelce 5-77; Hill 4-77; Maclin 2-28; Conley 2-19; West 2-14; Wilson 2-3, 1 TD; Ware 2-1; Sherman 1-3.

#### **TEAM STATISTICS**

	Steelers	<b>Patriots</b>
1st Downs	22 (3-18-1)	26 (8-17-1)
3rd Downs	9-15 (60%)	11-17 (65%)
4th Downs	0-1 (0%)	0-0 (0%)
<b>Total Net Ya</b>	<b>rds</b> 368	431
Plays-Avg.	67-5.5	71-6.1
Rushing Yar	<b>'ds</b> 54	57
Rush AttAv	<b>/g.</b> 20-2.7	27-2.1
<b>Net Passing</b>	314	374
AttCompI	<b>nt.</b> 47-31-1	42-32-0
Sacks By	2-10	0-0
Punts-Avg.	4-38.5	2-48.5
Penalties	3-19	2-10
Fumbles-Lo	<b>st</b> 1-1	0-0
Time of Pos	<b>s.</b> 28:34	31:26

### **INDIVIDUAL STATISTICS**

RUSHING: Pit. - D. Williams 14-34, 1 TD; Bell 6-20. N.E. - Blount 16-47, 1 TD; Lewis 6-11; White 1-0; Brady 4-(-1).

PASSING: Pit. - Roethlisberger 47-31-1, 314, 1 TD. N.E. - 42-32-0, 384. 3 TDs.

RECEIVING: Pit. - Brown 7-77; Rogers 7-66; D. Williams 7-51; James 5-48; Hamilton 2-37, 1 TD; Coates 2-34; Johnson 1-1. N.E. - Hogan 9-180, 2 TDs; Edelman 8-118, 1 TD; Bennett 5-32; White 3-8; Amendola 2-12; Lewis 2-8; Develin 1-13; Blount 1-8; Mitchell 1-5.

### 2017 AFC Divisional Playoff Jacksonville 45, Pittsburgh 42 Jan. 14, 2018 Heinz Field (64,524)

**PITTSBURGH** – The Steelers were unable to overcome a 21-point deficit in their 45-42 AFC Divisional Playoff loss to the Jacksonville Jaguars at Heinz Field.

Three straight rushing touchdowns gave Jacksonville a 21-0 lead early in the second quarter.

Pittsburgh rallied with a 23-yard touchdown pass from QB Ben Roethlisberger to WR Antonio Brown, but a Steelers' fumble recovered by Jacksonville and returned for a touchdown on the following Pittsburgh drive allowed the Jacuars to maintain their 21-point lead

Jaguars to maintain their 21-point lead.

The Steelers responded with 14 straight points off of Roethlisberger touchdown passes, first to **WR Martavis**Bryant, then to RB Le'Veon Bell.

Éach team added seven more points early in the fourth quarter, Jacksonville with a touchdown run from RB Leonard Fournette and Pittsburgh with a second touchdown reception from Brown.

With less than five minutes remaining, Jaguars QB Blake Bortles connected with FB Tommy Bohanon on a 14-yard touchdown pass. The Steelers cut their deficit back to seven with an 8-yard touchdown run by Bell.

With just 1:45 remaining, Jacksonville K Josh Lambo converted a 45-yard field goal that increased the score to 45-42

Roethlisberger recorded his fifth touchdown pass of the day, finding **WR JuJu Smith-Schuster** in the end zone for a 4-yard score, but the Steelers came up short as time expired.

#### **GAME SUMMARY**

Jagua	rs		14 ′	14	0	17	45
STEE	LEF	RS	0	14	7	21	42
TEAM	Q	TIME	PLAY			DRIVE	SCORE
JAX	1	10:40	Fournette 1 yd. run (Lamb	o kick)		8-66; 4:20	7-0
JAX	1	5:26	Fournette 18 yd. run (Lam	bo kick)		1-18; 0:05	14-0
JAX	2	11:31	Yeldon 4 yd. run (Lambo k	(ick)		11-75; 4:36	21-0
PIT	2	8:20	Brown 23 yd. pass from Ro	ethlisberger (	Boswell kick)	6-64; 3:11	21-7
JAX	2	2:20	Smith 50 yd. fumble return	ı (Lambo kick	()		28-7
PIT	2	0:25	Bryant 36 yd. pass from Ro	ethlisberger (	Boswell kick)	7-51; 1:55	28-14
PIT	3	9:09	Bell 19 yd. pass from Roef	thlisberger (E	soswell kick)	10-77; 5:51	28-21
JAX	4	10:34	Fournette 3 yd. run (Lamb	o kick)		5-61; 2:10	35-21
PIT	4	9:05	Brown 43 yd. pass from Ro	ethlisberger (	Boswell kick)	5-75; 1:29	35-28
JAX	4	4:19	Bohanon 14 yd. pass from	Bortles (Lan	nbo kick)	8-75; 4:46	42-28
PIT	4	2:18	Bell 8 yd. run (Boswell kick	k) .		12-75; 2:01	42-35
JAX	4	1:45	Lambo 45 yd. Field Goal			4-9; 0:33	45-35
PIT	4	0:01	Smith-Schuster 4 yd. pass from	n Roethlisberger	(Boswell kick)	10-75; 1:44	45-42

#### **TEAM STATISTICS**

#### **INDIVIDUAL STATISTICS**

	Jaguars	Steelers
1st Downs	22	28
3rd Downs	8-14 (57%)	7-16 (44%)
4th Downs	1-1 (100%)	4-6 (67%)
<b>Total Net Yai</b>	r <b>ds</b> 378	545
Plays-Avg.	61-6.2	78-7.0
<b>Rushing Yar</b>	<b>ds</b> 164	83
Rush AttAv	<b>'g.</b> 35-4.7	18-4.6
<b>Net Passing</b>	212	462
AttCompI	<b>nt.</b> 26-14-0	58-37-1
Sacks By	2/7	0/0
Punts-Avg.	4-32.8	2-39.5
Penalties	3-40	4-25
Fumbles-Los	<b>st</b> 1-0	1-1
Time of Pos	<b>s.</b> 28:50	31:10

**RUSHING: Jax.** – Fournette 25-109, 3 TD; Bortles 5-35; Yeldon 5-20, TD. **Pit.** – Bell 16-67, TD; Roethlisberger 2-16.

**PASSING:** Jax. – Bortles 24-14-0, 214, TD. **Pit.** – Roethlisberger 58-37-1, 469, 5 TD.

RECEIVING: Jax. – Yeldon 3-57; Lee 3-28; Fournette 2-10; Cole 1-45; Koyack 1-21; O'Shaughnessy 1-19; Bohanon 1-14, TD; Hurns 1-12; Westbrook 1-8. Pit. – McDonald 10-112; Bell 9-88, TD; Brown 7-132, 2 TD; Smith-Schuster 3-5, TD; Bryant 2-78, TD; James 1-12.

Super Bowl IX
Pittsburgh 16, Minnesota 6
January 12, 1975
(80,997)

**NEW ORLEANS** — The Steelers made their first appearance in the Super Bowl and captured their first NFL Championship with a 16-6 victory.

The veteran Vikings, meanwhile, had been to the Super Bowl twice before. The Vikings had a savvy leader in quarterback Fran Tarkenton. The Steelers had a strong defense but their quarterback, Terry Bradshaw, was unproven.

The first half was dominated by both defenses. Pittsburgh concentrated on the middle of the Minnesota defensive line. One defensive tackle, Ernie Holmes, played over Vikings' center Mick Tingelhoff, while the other tackle, Joe Greene, lined up at an angle pointed directly at Tingelhoff. Holmes sometimes took on the Vikings' center directly, allowing Greene to knife through and pursue Tarkenton. At other times, Greene would smash into Tingelhoff while Holmes looped behind him.

The only score in the first half was a safety registered by the Pittsburgh Steelers. Fran Tarkenton fumbled a handoff to Dave Osborn, scrambled to recover the ball in the end zone, and was downed by Pittsburgh defensive end Dwight White.

Leading 2-0, Pittsburgh kicked to Minnesota to open the second half and the Vikings' Bill Brown fumbled and Marv Kellum recovered for Pittsburgh at the Minnesota 30. The Steelers took four plays to go the distance, with Franco Harris taking the ball in from the 9.

Harris was named game MVP. He ran for 158 yards on 34 tries, both new highs for the Super Bowl, and Rocky Bleier added 65 yards on 17 carries. Minnesota, meanwhile, managed only 17 yards rushing.

Denied on the ground, the Vikings weren't much better in the air. Tarkenton, under constant pressure from Greene, Holmes, White, and L.C. Greenwood, completed only 11-of-26 attempts for 102 yards—an average of fewer than four yards per pass.

Despite their dominance, Pittsburgh's 9-0 lead was far from safe, and it narrowed to 9-6 in the final quarter when Matt Blair blocked Bobby Walden's punt, and Terry Brown recovered in the end zone.

After that touchdown, Pittsburgh put the game on ice with a drive that began on its 34. The big play of the drive was a 30-yard toss from Bradshaw to Larry Brown, who later scored the final TD.

Soon after the ensuing kickoff, Pittsburgh's Mike Wagner intercepted a Tarkenton pass, and the Steelers held possession until the game was nearly over.

#### **GAME SUMMARY**

16

**STEELERS** 

Vikings		0	0	0	6	6
TEAM	Q	PLAY			DRIVE	SCORE
PIT	2	Safety (White downed Tarkenton in e	nd zone)		_	2-0
PIT	3	Harris 9 run (Gerela kick)			4-30, 1:24	9-0
MIN	4	Brown Recovered blocked punt (kick	failed)		_	9-6
PIT	4	Brown 4 pass from Bradshaw (Gerela	a kick)		11-66, 6:47	16-6

#### **TEAM STATISTICS**


	Steelers	Vikings
First Downs	17 (11-5-1)	9 (2-5-2)
Third Downs	7-18	5-12
Fourth Downs	0-0 (0%)	0-0 (0%)
Total Net Yards	333	119
Plays-Avg.	73-4.6	47-2.5
Rushing Yards	249	17
AttAvg.	57-4.4	21-0.8
Passing Yards	84	102
Sacked by Opp.	2-12	0-0
PassAttComp	. 14-9-0	26-11-3
Punts-Avg.	7-34.7	6-37.2
Penalties	8-122	4-18
Fumbles-Lost	4-2	3-2
Time of Poss.	30:36	29:24

#### **INDIVIDUAL STATISTICS**

**RUSHING:** Pit. - Harris 34-158, 1 TD; Bleier 17-65; Bradshaw 5-33; Swann 1-(-7). **Min**. - Foreman 12-18; Tarkenton 1-0; Osborn 8-(-1).

**PASSING: Pit.** - Bradshaw 14-9-0, 96, 1 TD. **Min**. - Tarkenton 26-11-3, 102.

**RECEIVING: Pit.** - Brown 3-49, 1 TD; Stallworth 3-24; Bleier 2-11; Lewis 1-12. **Min.** - Foreman 5-50; Voigt 2-31; Osborn 2-7; Gilliam 1-16; Reed 1-(-2-9.



The Steelers celebrate their safety against Vikings' quarterback Fran Tarkenton in Super Bowl IX.

Super Bowl X Pittsburgh 21, Dallas 17 January 18, 1976 (80, 197)

MIAMI — What were, at the time, the two most popular teams in the NFL met in Super Bowl X, and the contrast between their styles was as great as the hue of their iersevs.

The glitzy, white-clad Dallas Cowboys—"America's Team" combined a high-tech offense and a state-of-the-art Flex Defense to put on a dazzling show each Sunday. They were easy to like, and for once, they even had something of an underdog aura, having reached the Super Bowl as a Wild Card team. The black-clad Pittsburgh Steelers, out to defend their Super Bowl victory of the year before, lived by a Steel-hard defense occasionally spelled by a grind-it-out running attack that would have been at home in the NFL of the 1930s.

The Cowboys struck first when Roger Staubach zeroed in on Drew Pearson for a 29-yard touchdown pass.

Before the end of the guarter, Pittsburgh evened the score on a seven-yard pass from Terry Bradshaw to tight end Randy Grossman. Setting up the score was a 32-yard pass to Lynn Swann, whose health was questionable because of a concussion he had suffered in the AFC Championship Game. Swann outleaped a Dallas defender, then magically kept both feet inside the sideline to make his catch.

Dallas reclaimed the lead at 10-7 only 15 seconds into the second quarter when Toni Fritsch booted a 36-yard field goal.

Later, Pittsburgh's Roy Gerela, playing at less than 100 percent because of a cracked rib he suffered making a tackle on the opening kickoff, shanked a field-goal try and Dallas went to the locker room with a 10-7 lead.

Defense continued to dominate in the scoreless third quarter. Pittsburgh sacked Staubach seven times during the game and forced him to scramble on numerous occasions. Moreover, they pressured him into an uncharacteristic 3 interceptions.

One of the interceptions set up another field-goal try by Gerela, but he pulled it left from 33 yards. Dallas safety Cliff Harris mockingly patted him on the helmet, only to be unceremoniously dumped on his hip pads by irate Pittsburgh linebacker Jack Lambert. The inspired Steelers dominated after that.

In the fourth quarter, Steelers reserve fullback Reggie Harrison blocked Mitch Hoopes's punt. The ball rolled through the end zone for a safety to cut the Cowboys' lead to 10-9. Gerela, who'd donned a corset to protect his ribs, regained his kicking touch with field goals of 36 and 18 yards to put the Steelers in front 15-10.

With 3:02 left in the game, Bradshaw lofted a long pass to game MVP Swann, who caught the ball at the five and took it over the goal line to complete a 64-yard lightning strike. Swann finished the day with 161 yards on four catches, a 40.3 average-per-catch. Gerela missed the extra point.

It took Staubach only 1:14 to get the touchdown back, completing a drive with a 34-yard bulls-eye to Percy Howard—the only pass Howard caught during his entire career.

Terry Hanratty replaced Bradshaw, still woozy from the hit suffered after his touchdown pass to Swann, but the Steelers were stalled on a fourth-and-9 at the Dallas 41 with almost a minute and a half to go. Coach Noll feared a blocked kick and called for a Rocky Bleier run that gained only 2 yards. Noll was gambling that his defense could stop the Cowboys.

Trailing only 21-17, Staubach had the ball back with more time than he usually needed to negotiate 61 yards. The Cowboys reached Pittsburgh's 38. With five seconds left, Staubach launched his final pass into the end zone. Steelers Mike Wagner batted the ball, which was caught by the Steelers, Glen Edwards and the Steelers had their second consecutive Super Bowl victory.

#### **GAME SUMMARY**

COWDOYS	1 3		U		17
STEELERS	7	0	0	14	21
TEAM Q PLAY				SCORE	

DAL	1	D. Pearson 29 pass from Staubach (Fritsch kick)	0-7
PIT	1	Grossman 7 pass from Bradshaw (Gerela kick)	7-7
DAL	2	Fritsch 36 FG	7-10
PIT	4	Safety, Harrison blocks kick	9-10
PIT	4	Gerela 36 FG	12-10
PIT	4	Gerela 18 FG	15-10
PIT	4	Swann 64 pass from Bradshaw (kick failed)	21-10

67-5.1

46-3.2

19-9-0

4-39.8

4-0

149

209

### **TEAM STATISTICS** Cowboys

14 (6-8-0)

4-15 (27%)

270

108

162

7-35

4-0

2-20

62-4.4

31-3.5

24-15-3

First Downs

Third Downs

Plays-Avg.

Att.-Avg.

Punts-Avg.

Fumbles-Lost

Penalties-Yds.

**Total Net Yards** 

Rushing Yards

Passing Yards

Pass.-Att.-Comp.

Steelers	RUSHING: Dal Newhouse 16-56; Staubach
13 (7-6-0)	5-22; Dennison 5-16; Pearson 5-14. Pit Harris
8-21 (38%)	27-82; Bleier 15-51; Bradshaw 4-16.
339	

PASSING: Dal. - Staubach 24-15-3 204, 2 TD. Pit. - Bradshaw 19-9-0 209, 2 TD.

RECEIVING: Dal. - P. Pearson 5-53; Young 3-31, 1 TD; D. Pearson 2-59, 1 TD; Newhouse 2-12; Howard 1-34, 1 TD; Fugett 1-9; Dennison 1-6. Pit. - Swann 4-161, 1 TD; Stallworth 2-8: Harris 1-26; Grossman 1-7, 1 TD; Brown 1-7.

INDIVIDUAL STATISTICS



Pittsburgh's "Steel Curtain" defense forced Cowboys' guarterback Roger Staubach into throwing three interceptions in the Steelers' Super Bowl X

Super Bowl XIII Pittsburgh 35, Dallas 31 January 21, 1979 (78,656)

**MIAMI** — This was more than just the first rematch in Super Bowl history: It re-staged what many still consider the most enjoyable and dramatic Super Bowl battle to that point. Opportunity—recognizing it and capitalizing on it—was the theme. Failure to embrace it would play a hand too. It was the Steelers, though, who managed a 35-31 victory.

Dallas had its chances. The Cowboys took a 14-7 lead in the second quarter when linebacker Mike Hegman simply took the ball away from Steelers quarterback Terry Bradshaw and ran 37 yards to score. But Bradshaw countered immediately with a 75-yard touchdown strike to John Stallworth.

In the third quarter, trailing 21-14, Dallas marched from its 42 to the Steelers' 10. On third-and-three, Cowboys quarterback Roger Staubach saw tight end Jackie Smith alone in the end zone. Smith slipped and fell reaching for Staubach's pass and Dallas settled for a 27-yard field goal.

Pittsburgh scored two touchdowns early in the fourth quarter—a 22-yard run by Franco Harris and an 18-yard pass from Bradshaw to Swann. Harris' score followed a pass-interference call against Dallas cornerback Benny Barnes, who was covering Swann. The mistake cost the Cowboys 33 yards. Dallas did score touchdowns with 2:27 and 22 seconds to play, on passes from Staubach to tight end Billy Joe Dupree and wide receiver Butch Johnson, but Pittsburgh held on to win, 35-31.

With the victory, the Steelers became the first team to win three Super Bowls. The two teams set a Super Bowl record for points scored.

#### STEELERS 7 14 0 14 35 Cowboys 7 7 3 14 31

TEAM	Q	PLAY	SCORE
PIT	1	Stallworth 28 pass from Bradshaw (Gerela kick)	7-0
DAL	1	Hill 39 pass from Staubach (Septien kick)	7-7
DAL	2	Hegman 37 fumble recovery return (Septian kick)	7-14
PIT	2	Stallworth 75 pass from Bradshaw (Gerela kick)	14-14
PIT	2	Bleier 7 pass from Bradshaw (Gerela kick)	21-14
DAL	3	Septien 27 FG	21-17
PIT	4	Harris 22 run (Gerela kick)	28-17
PIT	4	Swann 18 pass from Bradshaw (Gerela kick)	35-17
DAL	4	DuPree 7 pass from Staubach (Septien kick)	35-24
DAL	4	Johnson 4 pass from Staubach (Septien kick)	35-31

#### **TEAM STATISTICS**

	Steelers	Cowboys
First Downs	19 (2-15-2)	20 (6-13-1)
Third Downs	9-15 (60%)	9-16 (56%)
Total Net Yards	357	317
Plays-Avg.	58-6.2	67-4.7
Rushing Yards	66	141
AttAvg.	24-2.8	32-4.4
Passing Yards	291	176
PassAttComp	. 30-17-1	30-17-1
Punts-Avg.	3-43.0	5-39.6
Fumbles-Lost	2-2	3-2
Penalties-Yds.	5-35	9-89

#### **INDIVIDUAL STATISTICS**

RUSHING: Pit. - Harris 20-68, 1 TD; Bleier 2-3; Bradshaw 2-(-5). Dal. - Dorsett 15-96; Newhouse 8-3; Pearson 1-(-13); Staubach 4-37; Pearson 1-6; Laidlaw 3-12.

**PASSING: Pit.** - Bradshaw 30-17-1, 318, 4 TD. **Dal.** - Staubach 30-17-1, 228, 3 TD.

**RECEIVING:** Pit. - Swann 7-154, 1 TD; Stallworth 3-115, 2 TDs; Grossman 3-29; Harris 1-22; Bleier 1-7, 1 TD; Bell 2-21. **Dal.** - Dorsett 5-44; D. Pearson 4-73; Hill 2-49, 1 TD; Johnson 2-30, 1 TD; Dupree 2-17, 1 TD; P. Pearson 2-15.



Steeler's quarterback Terry Bradshaw threw for 318 yards and four touchdowns in the 35-31 victory over Dallas in Super Bowl XIII.

Rams

**STEELERS** 

# Super Bowl XIV Pittsburgh 31, Los Angeles 19 January 20, 1980 (103,985)

**PASADENA, Calif.** — There was a moment of heroism and self-sacrifice when an old warrior, Los Angeles Rams defensive end Jack Youngblood, announced his intention to play in his team's first Super Bowl despite a fractured leg.

There was a rush of "What if?" euphoria as the underdog Rams took a 19-17 lead into the fourth quarter.

And there was cold reality: Pittsburgh, a team with as much patience as talent, struck quickly and surely for two touchdowns in the fourth quarter and it was over. The 31-19 victory was the Steelers' fourth in the Super Bowl in only six seasons.

The signature image of Super Bowl XIV is of Steelers wide receiver John Stallworth at the Rams' 32, looking back over his head for a lofty Terry Bradshaw pass, catching it in stride just over the outstretched arms of Rams cornerback Rod Perry, and continuing into the end zone for a 73-yard touchdown.

The Steelers had taken the lead and then surrendered it in the third quarter. Bradshaw hit wide receiver Lynn Swann over the middle for a 47-yard score. The Rams came back with a 24-yard halfback pass from Lawrence McCutcheon to Ron Smith that made it 19-17 before Bradshaw-to-Stallworth put Pittsburgh ahead for good.

Los Angeles intercepted Bradshaw three times, but it was the Steelers' lone interception—by Jack Lambert—that punctuated the ending. With the score 24-19 and the Rams driving, Lambert intercepted a pass from quarterback Vince Ferragamo at the Pittsburgh 14.

For the second year in a row, Bradshaw was named the game's most valuable player after passing for 309 yards and 2 touchdowns.

#### **GAME SUMMARY**

TEAM	Q	PLAY	SCORE
PIT	1	Bahr 41 FG	3-0
LA	1	Bryant 1 run (Corral kick)	3-7
PIT	2	Harris 1 run (Bahr kick)	10-7
LA	2	Corral 31 FG	10-10
LA	2	Corral 45 FG	10-13
PIT	3	Swann 47 pass from Bradshaw (Bahr kick)	17-13
LA	3	Smith 24 pass from McCutcheon (kick failed)	17-19
PIT	4	Stallworth 73 pass from Bradshaw (Bahr kick)	24-19

#### **TEAM STATISTICS**

	Rams	Steelers
First Downs	16 (6-9-1)	19 (8-10-1)
Third Downs	6-16 (38%)	9-14 (64%)
Total Net Yards	301	393
Plays-Avg.	59-5.1	58-6.8
Rushing Yards	107	84
AttAvg.	29-3.7	37-2.3
Passing Yards	194	309
PassAttComp	. 26-16-1	21-14-3
Punts-Avg.	5-44.0	2-42.5
Fumbles-Lost	0-0	0-0
Penalties-Yds.	2-26	6-65

#### INDIVIDUAL STATISTICS

19

31

RUSHING: L.A. – Tyler 17-60; Bryant 6-30, 1 TD; McCutcheon 5-10; Ferragamo 1-7. Pit. – Harris 20-46, 2 TD; Bleier 10-25; Bradshaw 3-9; Thornton 4-4.

**PASSING:** L.A. – Ferragamo 25-15-1, 212; McCutcheon 1-1-0, 24, 1 TD. **Pit.** – Bradshaw 21-14-3, 309, 2 TD.

**RECEIVING:** L.A. – Waddy 3-75; Bryant 3-21; Tyler 3-20; Dennard 2-32; Nelson 2-20; Hill 1-28; Smith 1-24, 1 TD; McCutcheon 1-16. **Pit.** –Swann 5-79, 1 TD; Stallworth 3-121, 1 TD; Harris 3-66; Cunningham 2-21; Thornton 1-22.



Steelers' running back Franco Harris ran for two touchdowns, including the game's final score, as Pittsburgh recorded a 31-19 win over the Los Angeles Rams in Super Bowl XIV.

Cowboys

Super Bowl XXX Dallas 27, Pittsburgh 17 January 28, 1996 (76,347)

TEMPE, Ariz. — After producing 10 lopsided outcomes in its last 12 editions, the Super Bowl was due for some drama. Pittsburgh was up to the task and made a game of it, but the game turned on two interceptions by the game's Most Valuable Player, Dallas cornerback Larry Brown as the Steelers fell to the Cowboys, 27-17.

The first of Brown's interceptions came midway through the third quarter. No Steelers receiver was within 10 yards when Brown accepted Neil O'Donnell's misfired pass at the Cowboys' 38 and returned it 44 yards to the Steelers' 18. Troy Aikman's pass to Michael Irvin took Dallas to the one, and Emmitt Smith scored to give the Cowboys a 20-7 lead.

The Steelers made it 20-10 with Norm Johnson's 46-yard field goal, and then recovered an onside kick. They reduced the gap to 20-17 when Bam Morris scored from the one with 6:36 to play. With 4:15 left, Pittsburgh had the ball again at its 32 after forcing Dallas to punt.

Two plays later, Brown intercepted O'Donnell at the Steelers' 39 and returned it to the six. Smith scored from the four two plays later, and the Cowboys had locked up their record-tying fifth Super Bowl. The Steelers never led, and Dallas scored on its first three possessions—a three-yard pass from Aikman to tight end Jay Novacek and two field goals by Chris Boniol—for a 13-0 lead. Shortly before halftime, the Steelers made it 13-7 when O'Donnell threw a six-yard touchdown pass to Yancey Thigpen.

The statistical irony of the day was that O'Donnell entered the game as the NFL's career leader in fewest interceptions per pass attempt. On the game's final play, he was intercepted for the third time.

### **GAME SUMMARY** 3

10

STEELERS		0	7	0	10	17	
TEAM	Q	PLAY			DRIVE	SCORE	
DAL	1	Boniol 42 FG			7-47, 2:55	0-3	
DAL	1	Novacek 3 pass from A	kikman (Bonic	ol kick)	8-75, 4:35	0-10	
DAL	2	Boniol 35 FG			14-62, 8:44	0-13	
PIT	2	Thigpen 6 pass from O	'Donnell		13-54, 3:39	7-13	
DAL	3	Smith 1 run (Boniol kic	k)		2-18, 0:36	7-20	
PIT	4	Johnson 46 FG			11-52; 4:13	10-20	
PIT	4	Morris 1 run (Johnson	kick)		9-52, 4:44	17-20	

#### **TEAM STATISTICS**

Cowboys	Steelers
15 (5-10-0)	25 (9-15-1)
2-10 (20%)	9-19 (47%)
254	310
50-5.1	84-3.7
56	103
25-2.2	31-3.3
198	207
. 23-15-0	49-28-3
5-38.2	4-44.8
0-0	2-0
5-25	2-15
	15 (5-10-0) 2-10 (20%) 254 50-5.1 56 25-2.2 198 23-15-0 5-38.2 0-0

#### INDIVIDUAL STATISTICS

27

RUSHING: Dal. - Smith 18-49, 2 TD; Johnston 2-8; Williams 1-2; Aikman 4-(-3). Pit. - Morris 19-73, 1 TD; Pegram 6-15; Stewart 4-15; O'Donnell 1-0: Williams 1-0.

PASSING: Dal. - Aikman 23-15-0, 209, 1 TD. Pit. - O'Donnell 49-28-3, 239, 1 TD.

RECEIVING: Dal. - Irvin 5-76; Novacek 5-50; Williams 2-29; Sanders 1-47; Johnston 1-4; Smith 1-3. Pit. - Hastings 10-98; Mills 8-78; Thigpen 3-19, 1 TD; Morris 3-18; Holliday 2-19; Williams 2-7.



Pittsburgh's defense limited Dallas to just 56 rushing yards in their Super Bowl XXX matchup.

Seahawks

**STEELERS** 

Super Bowl XL Pittsburgh 21, Seattle 10 Feb. 5, 2006 Ford Field (68,206)

**DETROIT** — Pittsburgh won its fifth Super Bowl title and its first in 26 years as it captured a 21-10 victory over the Seattle Seahawks at Ford Field. The Steelers' fifth title matched the most in NFL history, tying the San Francisco 49ers and Dallas Cowboys.

Backed by predominantly a Pittsburgh crowd, the Steelers were led by Super Bowl MVP Hines Ward, who finished with a game-high 123 receiving yards on five catches (24.6 avg.) with one touchdown.

Pittsburgh struggled offensively in the first quarter as it did not gain a single first down, but found itself down only 3-0 after Seattle's Josh Brown booted a 47-yard field goal with 22 seconds remaining in the opening period.

The Steelers' offense came to life briefly on their first drive of the second quarter, including a 18-yard end-around run by Ward, but it was stalled as QB Ben Roethlisberger was picked off by the Seahawks' S Michael Boulware.

However, Pittsburgh's defense, which gave up just three points in both of its two previous games in the first half, continued to buckle down and halt any Seattle chances of extending its lead.

The Steelers finally got on the board late in the second quarter as Roethlisberger followed a block by RB Jerome Bettis and dove into the end zone for a one-yard touchdown run, giving Pittsburgh a 7-3 halftime lead. It was his second postseason rushing touchdown and the first-ever by a Steelers' quarterback in a Super Bowl.

Pittsburgh came out of halftime and stretched its lead to 14-3 on the second play of the half as RB Willie Parker darted 75 yards for a score, just 22 seconds into the third quarter. The 75-yard run was the longest in Super Bowl history, surpassing L.A. Raider Marcus Allen's 74-yard run against Washington in Super Bowl XVIII.

After a missed field goal by Brown on Seattle's first drive of the second half, the Steelers appeared on the verge of breaking the game open as they drove down to the Seahawks' seven-yard line on the ensuing drive. However, Roethlisberger threw an interception at the four-yard line to Kelly Herndon, which he returned 76 yards to the Pittsburgh 20. Three plays later Seattle scored on a 16-yard pass from QB Matt Hasselbeck to TE Jerramy Stephens to cut the lead to 14-10.

The Seahawks had an opportunity to take the lead early in the fourth quarter before Hasselbeck was picked off by CB lke Taylor at the Steelers' five-yard line. Taylor finished with a team-best seven tackles.

Pittsburgh all but sealed the game four plays later on a gadget play, which became a part of the Steelers' arsenal throughout the season. WR Antwaan Randle El took a reverse handoff from Parker and threw a 43-yard strike to Ward, pushing the Pittsburgh lead to 21-10 with just under nine minutes remaining in the game. Randle El became the first wide receiver in Super Bowl history to throw for a touchdown.

The Steelers' defense clamped down on the final two Seattle possessions while the offense milked the clock for over four minutes in the final minutes of the game to post the victory.

Roethlisberger became the youngest starting quarterback to win a Super Bowl and finished 9-of-21 for 123 yards. Parker finished with a team-high 93 yards on 10 carries, while Bettis added 43 yards on 14 rushes.

Pittsburgh's defense racked up three sacks, including one each from CB Deshea Townsend, LB Clark Haggans and NT Casey Hampton.

## 3 0 7 0 10

<b>TEAM</b>	Q	TIME	PLAY	DRIVE	SCORE
SEA	1	0:22	Brown 47 FG	7-22; 3:39	0-3
PIT	2	1:55	Roethlisberger 1 run (Reed kick)	11-59; 6:20	7-3
PIT	3	14:38	Parker 75 run (Reed kick)	2-75; 0:22	14-3
SEA	3	6:45	Stevens 16 pass from Hasselbeck (Brown kick)	3-20; 0:53	14-10
PIT	4	8:56	Ward 43 pass from Randle El (Reed kick)	4-56; 1:50	21-10

#### **TEAM STATISTICS**

	Seahawks	Steelers
1st Downs	20 (5-15-0)	14 (6-8-0)
3rd Downs	5-17 (29%)	8-15 (53%)
4th Downs	1-2 (50%)	0-0 (0%)
Total Net Yards	396	339
Plays-Avg.	77-5.1	56-6.1
Rushing Yards	137	181
Rush AttAvg.	25-5.5	33-5.5
Passing Yards	259	158
Sacks	1-8	3-14
AttCompInt.	49-26-1	22-10-2
Punts-Avg.	6-50.2	6-48.7
Penalties	7-70	3-20
Fumbles-Lost	0-0	0-0
Time of Poss.	33:02	26:58


#### INDIVIDUAL STATISTICS

21

RUSHING: Sea. – Alexander 20-95; Hasselbeck 3-35; Strong 2-7. Pit. – Parker 10-93, 1 TD; Bettis 14-43; Roethlisberger 7-25, 1 TD; Ward 1-18; Haynes 1-2.

**PASSING: Sea.** – Hasselbeck 49-26-1, 273, 1 TD. **Pit.** – Roethlisberger 21-9-2, 123, 0 TDs; Randle El 1-1-0, 43, 1 TD.

**RECEIVING: Sea.** – Engram 6-70; Jurevicius 5-93; Jackson 5-50; Stevens 3-25, 1 TD; Strong 2-15; Hannam 2-12; Alexander 2-2; Morris 1-6. **Pit.** – Ward 5-123, 1 TD; Randle El 3-22; Wilson 1-20; Parker 1-1.



Pittsburgh's **Deshea Townsend** had one of three sacks in the Steelers' 21-10 victory over the Seattle Seahawks in Super Bowl XL.

**STEELERS** 

# Super Bowl XLIII Pittsburgh 27, Arizona 23 Feb. 1, 2009 Raymond James Stadium (70,774)

**TAMPA** — Trailing by three points with only 2:30 left in the fourth quarter, QB Ben Roethlisberger led the Steelers on an eight -play, 78-yard scoring drive, punctuated by a six-yard touchdown pass to WR Santonio Holmes to clinch the Steelers' NFL record sixth Lombardi Trophy with a 27-23 victory over the Arizona Cardinals in Super Bowl XLIII.

Pittsburgh, which led most of the evening, struck first after Arizona deferred the opening kick. Roethlisberger and WR Hines Ward connected for a 38-yard gain on the Steelers' second play from scrimmage, setting up an eventual 18-yard field goal by K Jeff Reed to make it 3-0.

RB Gary Russell increased that lead to double digits, 10-0, when he plunged in from one-yard out early in the second quarter. Arizona quickly answered that score as QB Kurt Warner hit TE Ben Patrick in the back of the end zone on a one-yard scoring strike to cut the Pittsburgh lead to 10-7.

Arizona appeared as though they were going to take their first lead as the first half was set to expire, but LB James Harrison swung momentum back into Pittsburgh's favor by intercepting Warner at the goal-line, racing 100 yards behind several outstanding blocks by his teammates, and diving into the end zone with two Cardinals on his back for the longest play in Super Bowl history, and a 17-7 Steelers advantage at the half.

A 21-yard field goal by Reed capped a 16-play, 79-yard drive which took 8:39 off the third quarter clock, upping the Steelers' lead to 20-7

Arizona got back onto the scoreboard midway through the fourth quarter as Warner tossed another one-yard score, this time to WR Larry Fitzgerald, cutting the Steelers' lead to 20-14. A costly holding penalty in the end zone against Steelers' C Justin Hartwig gave the Cardinals a safety, further decreasing the Steelers' advantage to 20-16

On the second play following the ensuing free kick, Warner found Fitzgerald on a 64-yard scoring strike through the middle of the Steelers' defense to give Arizona its first lead of the night, 23-20.

Roethlisberger and the Steelers were down, but not out. Backed up to their own 12-yard line following a holding call, Roethlisberger promptly completed four-of-six passes, three to Holmes, including a 40-yarder that moved the ball to the Arizona six. On second-and-goal, Roethlisberger scrambled to his right and threaded a perfect pass through three defenders, where Holmes kept his toes in bounds for a six-yard touchdown reception and a 27-23 Steelers' lead with 42 seconds remaining.

Arizona had one more chance, but LB LaMarr Woodley sacked Warner, forcing a fumble recovered by DE Brett Keisel, and the Steelers had their second championship in four seasons.

Holmes was named the game's MVP after catching nine passes for 131 yards (14.6 avg.) and the game-winning touchdown reception. He caught four passes for 73 yards on the winning drive. Roethlisberger finished 21-of-30 for 256 yards with one touchdown and one interception for a passer rating of 93.2.TE Heath Miller caught five passes for 57 yards (11.4 avg.).

Defensively, Woodley recorded both Steelers' sacks, giving him two sacks in each of his four postseason games, an NFL record.

#### **GAME SUMMARY**

Cardii	nais	5	U		1	U	16	23	
TEAM	Q	TIME	PLAY				DRIVE	SCOR	Е
PIT	1	9:45	Reed 18 FG				9-71; 5:15	3-0	
PIT	2	14:01	Russell 1 run (Ree	d kick)			11-69; 7:12	10-0	
ARI	2	8:34	Patrick 1 pass from	n Warner	(Rackers	kick)	9-83; 5:27	10-7	
PIT	2	0:00	Harrison 100 interc	eption re	turn (Ree	d kick)	—; —	17-7	
PIT	3	2:11	Reed 21 FG				16-79; 8:39	20-7	
ARI	4	7:33	Fitzgerald 1 pass fi	rom Warn	er (Racke	ers kick)	8-87; 3:57	20-14	
ARI	4	2:58	Safety (Hartwig Ho	lding in E	nd Zone)		—; —	20-16	
ARI	4	2:37	Fitzgerald 64 pass	from War	rner (Racl	kers kick)	2-64; 0:21	20-23	

#### **TEAM STATISTICS**

	Steelers	Cardinals
1st Downs	20 (4-12-4)	23 (2-20-1)
3rd Downs	4-10 (40%)	3-8 (38%)
4th Downs	0-0 (0%)	0-0 (0%)
Total Net Yards	292	407
Plays-Avg.	58-5.0	57-7.1
Rushing Yards	58	33
Rush AttAvg.	26-2.2	12-2.8
Passing Yards	234	374
Sacks	2-3	2-22
AttCompInt.	30-21-1	43-31-1
Punts-Avg.	3-46.3	5-36.0
Penalties	7-56	11-106
Fumbles-Lost	0-0	2-1
Time of Poss.	33:01	26:59

#### INDIVIDUAL STATISTICS

27

RUSHING: Pit. – Parker 19-53; Moore 1-6; Roethlisberger 4-2; Russell 2-(-3), 1 TD. Ari. – James 9-33; Warner 1-0; Hightower 1-0; Arrington 1-0.

**PASSING: Pit.** – Roethlisberger 30-21-1, 256, 1 TD. **Ari.** – Warner 43-31-1, 377, 3 TDs.

RECEIVING: Pit. – Holmes 9-131, 1 TD; Miller 5-57; Ward 2-43; Washington 1-11; Davis 1-6; Spaeth 1-6; Moore 1-4; Parker 1-(-2). Ari. – Boldin 8-84; Fitzgerald 7-127, 2 TDs; Breaston 6-71; James 4-28; Arrington 2-35; Hightower 2-13; Urban 1-18; Patrick 1-1, 1 TD.



WR Santonio Holmes catches the game-winning six-yard touchdown pass from QB Ben Roethlisberger to seal the Steelers' victory in Super Bowl XLIII.

**STEELERS** 

Super Bowl XLV Green Bay 31, Pittsburgh 25 Feb. 6, 2011 Cowboys Stadium (103,219)

**ARLINGTON, Texas** — The Steelers could not overcome an early 18-point deficit and fell short in their quest for their seventh Super Bowl victory, losing to the Green Bay Packers 31-25 in Super Bowl XLV.

The Packers struck first when QB Aaron Rodgers found WR Jordy Nelson for a 29-yard touchdown pass late in the first quarter to give Green Bay the 7-0 lead. Only 24 seconds later, Steelers' **QB Ben Roethlisberger** was picked off by S Nick Collins, who returned it 37 yards for a touchdown to give the Packers a 14-0 lead at the end of the first quarter.

The Steelers got on the board early in the second quarter when **K Shaun Suisham** connected from 33 yards to cut the Packers' lead to 14-3. On the Steelers' next possession, Roethlisberger was picked off again. On the Packers' ensuing drive, Rodgers found WR Greg Jennings for a 21-yard touchdown to put Green Bay ahead 21-3.

The Steelers though would cut the lead to 21-10 when **WR Hines Ward** caught an eight-yard touchdown pass from Roethlisberger late in the first half. Ward finished the game with seven catches for 78 yards and one touchdown.

Pittsburgh cut the lead to 21-17 in the third quarter when **RB Rashard Mendenhall** scored from eight yards. Mendenhall finished with a game-high 63 yards rushing and one touchdown.

The Steelers' defense forced the Packers to punt on every third-quarter possession, and the offense looked to take the lead. However, on the first play of the fourth quarter, Mendenhall fumbled, the Packers marched down the field, and Rodgers found Jennings again, this time for an eight-yard score, increasing their lead to 28-17.

The Steelers, however, responded on their ensuing posession as Roethlisberger found **WR Mike Wallace** for a 25-yard touchdown pass, and with a two-point conversion, the Steelers were only down 28-25.

On the Packers' next drive, K Mason Crosby connected from 23 yards out to give Green Bay a six-point lead. The Steelers still had time, taking over with two minutes left in the game, but they failed to convert a fourth-and-five from their own 33-yard line.

# 0 10 7 8

Packers			14	7	0	10	31
TEAM	Q	TIME	PLAY			DRIVE	SCORE
GB	1	3:44	Nelson 29 pass fro	m Rodgers (Cro	sby kick)	9-80; 4:33	0-7
GB	1	3:20	Collins 37 intercep	tion return (Cros	by kick)	—; —	0-14
PIT	2	11:08	Suisham 33 FG			13-49; 7:12	3-14
GB	2	2:24	Jennings 21 pass t	from Rodgers (C	rosby kick)	4-53; 2:04	3-21
PIT	2	0:39	Ward 8 pass from	Roethlisberger (	Suisham kick)	7-77; 1:45	10-21
PIT	3	10:19	Mendenhall 8 run (	Suisham kick)		5-50; 2:20	17-21
GB	4	11:57	Jennings 8 pass fro	om Rodgers (Cro	sby kick)	8-55; 2:53	17-28
PIT	4	7:34	Wallace 25 pass fro	m Roethlisberger	(Suisham kick)	7-66; 4:23	25-28
GB	4	2:07	Crosby 23 FG			10-70; 5:27	25-31

#### **TEAM STATISTICS**

	Steelers	Packers
1st Downs	19 (8-11-0)	15 (4-11-0)
3rd Downs	7-13 (54%)	6-13 (46%)
4th Downs	0-1 (0%)	0-0 (0%)
<b>Total Net Yards</b>	387	338
Plays-Avg.	64-6.0	55-6.1
Rushing Yards	126	50
Rush AttAvg.	23-5.5	13-3.8
Passing Yards	261	288
AttCompInt.	40-25-2	39-24-0
Sacks By	3-16	1-2
Punts-Avg.	3-51.0	6-40.5
Penalties	6-55	7-67
Fumbles-Lost	1-1	1-0
Time of Poss.	33:25	26:35

#### INDIVIDUAL STATISTICS

25

RUSHING: Pit. – Mendenhall 14-63, 1 TD; Roethlisberger 4-31; Redman 2-19; Moore 3-13. G.B. – Starks 11-52; Rodgers 2-(-1).

**PASSING: Pit.** – Roethlisberger 40-25-2, 263, 2 TDs. **G.B.** – Rodgers 39-24-0, 304, 3 TDs.

**RECEIVING:** Pit. – Wallace 9-89, 1 TD; Ward 7-78, 1 TD; Randle El 2-50; Sanders 2-17; Miller 2-12; Spaeth 1-9; Mendenhall 1-7; Brown 1-1. **G.B.** – Nelson 9-140, 1 TD; Jones 5-50; Jennings 4-64, 2 TDs; Driver 2-28; Jackson 1-14; Quarless 1-5; Hall 1-2; Crabtree 101.



**WR Mike Wallace** finished with nine catches for 89 yards and a touchdown in Super Bowl XLV.